

4th February, 2024

National Stock Exchange of India Ltd 'Exchange Plaza', C-1, Block – G Bandra – Kurla Complex Bandra (E), Mumbai 400 051

Code: IFGLEXPOR

Dear Sirs,

BSE Limited Phiroze Jeejeebhoy Towers Dalal Street Mumbai 400 001

Code: 540774

Re: Disclosure under Regulation 30 of SEBI (Listing Obligations and Disclosure Requirements) Regulations, 2015

In compliance of above, please find enclosed herewith copy of an Investors Presentation on Q3FY24 unaudited Financial Results. Copy of this is being hosted on Company's Website: https://ifglgroup.com/ and shall be available at link https://ifglgroup.com/investor/investor-presentation/

Thanking you,

Yours faithfully, For IFGL Refractories Ltd.

(Mansi Damani) Company Secretary

E Mail: mansi.damani@ifgl.in

Encl: As above

www.ifglgroup.com

Head & Corporate Office: McLeod House 3 Netaji Subhas Road, Kolkata 700 001, India **Tel:** +91 33 4010 6100 | **Email:** ifgl.ho@ifgl.in

Registered Office: Sector B, Kalunga Industrial Estate P.O. Kalunga, Dist. Sundergarh, Odisha 770 031, India Tel: +91 661 266 0195 | Email: ifgl.works@ifgl.in

CIN: L51909OR2007PLC027954





IFGL Refractories Limited











Investor Presentation Q3FY24 - February 2024

Safe Harbor



This presentation and the accompanying slides (the "Presentation"), which have been prepared by **IFGL Refractories Limited (the "Company"),** have been prepared solely for information purposes and do not constitute any offer, recommendation or invitation to purchase or subscribe for any securities, and shall not form the basis or be relied on in connection with any contract or binding commitment whatsoever. No offering of securities of the Company will be made except by means of a statutory offering document containing detailed information about the Company.

This Presentation has been prepared by the Company based on information and data which the Company considers reliable, but the Company makes no representation or warranty, express or implied, whatsoever, and no reliance shall be placed on, the truth, accuracy, completeness, fairness and reasonableness of the contents of this Presentation. This Presentation may not be all inclusive and may not contain all of the information that you may consider material. Any liability in respect of the contents of, or any omission from, this Presentation is expressly excluded.

This presentation contains certain forward looking statements concerning the Company's future business prospects and business profitability, which are subject to a number of risks and uncertainties and the actual results could materially differ from those in such forward looking statements. The risks and uncertainties relating to these statements include, but are not limited to, risks and uncertainties regarding fluctuations in earnings, our ability to manage growth, competition (both domestic and international), economic growth in India and abroad, ability to attract and retain highly skilled professionals, time and cost over runs on contracts, our ability to manage our international operations, government policies and actions regulations, interest and other fiscal costs generally prevailing in the economy. The Company does not undertake to make any announcement in case any of these forward looking statements become materially incorrect in future or update any forward looking statements made from time to time by or on behalf of the Company.

Table of Contents



Q3 & 9MFY24 Performance Highlights

02 IFGL Refractories at a Glance

Agenda

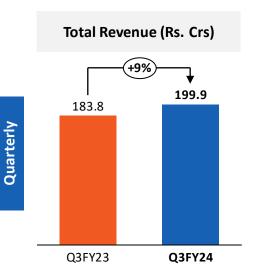
Historical Performance Highlights

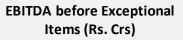
04

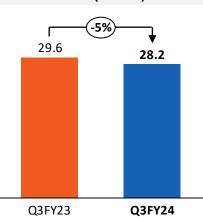
Annexure

Standalone Performance Highlights

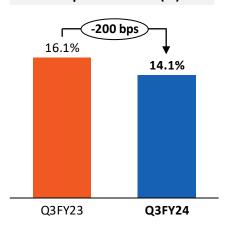


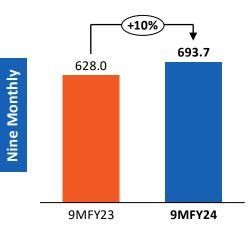


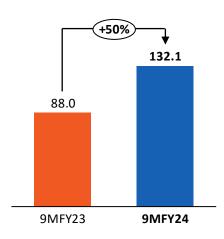


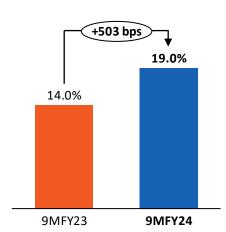


EBITDA Margin before Exceptional Items (%)





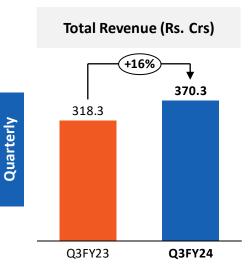


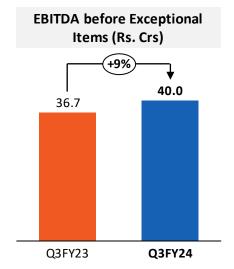


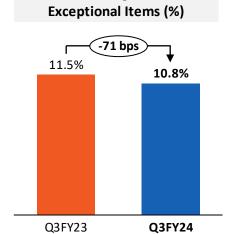
- ✓ Revenue for Q3FY24 grew by 9% Y-o-Y and stood at Rs. 200 crs & for 9MFY24 revenues grew by 10% on a Y-o-Y basis
- ✓ EBITDA before exception item for Q3FY24 **degrew by 5% Y-o-Y** with EBITDA margins of 14.1%.
- ✓ EBITDA before exception item for 9MFY24 grew by 50% Y-o-Y with EBITDA margins of 19.0%.
- ✓ Exception item of Rs. 38.5 crs on account provision for doubtful debts provided for a customer opting for preventive restructuring under laws of Czech Republic
- ✓ As a precautionary and prudent measure, the Company has made provisions as follows:
 - Trade receivables amounting to Rs.
 31.7 crs,
 - Inventories totaling Rs. 8.3 crs and
 - Reversal of sales commission aggregating to Rs. 1.5 crs

Consolidated Performance Highlights

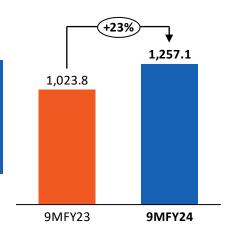




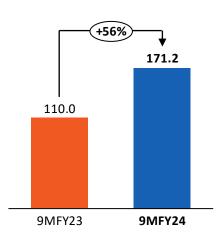


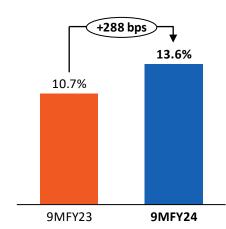


EBITDA Margin before



Nine Monthly





- ✓ Revenue for Q3FY24 grew by 16% Y-o-Y and stood at Rs. 370 crs & for 9MFY24 revenues grew by 23% on a Y-o-Y basis
- ✓ EBITDA before exception item for Q3FY24 grew by 9% Y-o-Y with EBITDA margins of 10.8%.
- ✓ EBITDA before exception item for 9MFY24 grew by 56% Y-o-Y with EBITDA margins of 13.6%.
- ✓ Exception item of Rs. 40.1 crs on account provision for doubtful debts provided for a customer opting for preventive restructuring under laws of Czech Republic
- ✓ As a precautionary and prudent measure, the Company has made provisions as follows:
 - Trade receivables amounting to Rs.
 33.3 crs,
 - Inventories totaling Rs. 8.3 crs and
 - Reversal of sales commission aggregating to Rs. 1.5 crs

Management Commentary





James McIntosh
Managing Director

Commenting on the Q3 & 9MFY24 performance of the company Mr. James McIntosh, Managing Director for IFGL Refractories Limited Said,

"We are pleased to announce our revenue stood at Rs 370 crores in Q3FY24, representing a **16% Y-o-Y growth**. Our EBITDA for the quarter excluding exceptional items witnessed a growth of **9% Y-o-Y**, with EBITDA margins at 10.8% for Q3FY24. Our revenues for the 9MFY24 amounted to Rs 1,257 crores, **reflecting a 23% Y-o-Y growth**, while EBITDA margins excluding exceptional items stood strong **at 13.6%**.

Throughout the quarter, we observed slowdowns in European region, impacting exports, while our domestic operations experienced growth. We are continuously monitoring the on-ground situations with strict vigilance on related costs. We believe as the economy stabilized, we will be able to capture higher market share on the back of diversified product portfolio and geographical presence.

During the same period, one of our customers opted for preventive restructuring under the laws of the Czech Republic. As a precautionary and prudent measure, the Company has made provisions totaling approximately **Rs.** ~40 Crores. While we anticipate receiving these funds in the future, we have taken a cautious approach for providing the same.

Despite encountering hurdles, particularly in overseas markets, during the quarter, we remain optimistic about maintaining this momentum moving forward. We will continue to focus on expanding our product offering and market share both domestically and internationally."

Standalone Profit & Loss Statement



Profit & Loss [Rs. Crs.]	Q3FY24	Q3FY23	Y-o-Y%	9MFY24	9MFY23	Y-o-Y%
Total Income	199.9	183.8	9%	693.7	628.0	10%
Raw Material	108.5	98.4		351.1	346.2	
Gross Profit	91.4	85.4	7%	342.6	281.7	22%
Gross Profit Margins	45.7%	46.5%		49.4%	44.9%	
Employee Expenses	19.0	15.8		53.6	46.1	
Other Expenses	44.2	40.0		156.9	147.7	
EBITDA before Exceptional Item	28.2	29.6	-5%	132.1	88.0	50%
EBITDA Margins before Exceptional Item	14.1%	16.1%		19.0%	14.0%	
Exceptional Item (Provision for Doubtful Debt)	38.5	0.0		38.5	0.0	
Reported EBITDA	-10.3	29.6	-	93.6	88.0	6%
Depreciation	4.7	3.9		14.2	11.5	
Goodwill written off	6.7	6.7		20.1	20.1	
Finance Cost	2.6	1.3		7.0	3.8	
Profit before Tax	-24.2	17.7	-	52.3	52.6	-1%
Tax	-21.1	5.3		2.7	14.3	
Profit after Tax	-3.1	12.3	-	49.6	38.2	30%
PAT Margins	-1.5%	6.7%		7.1%	6.1%	

Consolidated Profit & Loss Statement



Profit & Loss [Rs. Crs.]	Q3FY24	Q3FY23	Y-o-Y%	9MFY24	9MFY23	Y-o-Y%
Total Income	370.3	318.3	16%	1,257.1	1,023.8	23%
Raw Material	189.0	163.5		627.5	533.7	
Gross Profit	181.3	154.8	17%	629.6	490.1	28%
Gross Profit Margins	49.0%	48.6%		50.1%	47.9%	
Employee Expenses	62.5	50.7		185.8	145.0	
Other Expenses	78.8	67.4		272.7	235.1	
EBITDA before Exceptional Item	40.0	36.7	9%	171.2	110.0	56%
EBITDA Margins before Exceptional Item	10.8%	11.5%		13.6%	10.7%	
Exceptional Item (Provision for Doubtful Debt)	40.1	0.0		40.1	0.0	
Reported EBITDA	0.0	36.7	-	131.1	110.0	19%
Depreciation	9.0	6.7		26.7	19.6	
Goodwill written off	6.7	6.7		20.1	20.1	
Finance Cost	2.7	1.3		7.7	4.2	
Profit before Tax	-18.4	22.0	-	76.6	66.1	16%
Tax	-20.0	6.2		7.5	16.3	
Profit after Tax	1.5	15.8	-90%	69.1	49.8	39%
PAT Margins	0.4%	5.0%		5.5%	4.9%	

Table of Content



Q3 & 9MFY24 Performance Highlights

1 IFGL Refractories at a Glance

Agenda

Historical Performance Highlights

04

Annexure

IFGL Refractories at a Glance (1/3)



About IFGL Refractories

- ❖ IFGL is one of the fastest growing brands in **the global refractory industry**. We offer a wide range of specialised refractory products and operating systems for our products to our customers worldwide.
- * With 10 strategically located manufacturing units across Asia, Europe and North America, IFGL serves over 50+ countries worldwide. We have a diverse workforce of close to 2,000 employees across geographies and cultures who understand the growing demand of refractories in the Iron & Steel industry, supporting Infrastructural development of the future.
- Our expertise lies in the Iron Making, Steelmaking and Continuous Casting areas with particular emphasis in Slide Gate Systems, Purging Systems, Ladle Lining & Ladle Refractories, Tundish Furniture's & Tundish Refractories, and others.



IFGL Refractories at a Glance (2/3)



About IFGL Refractories

- * We have a diverse technical workforce, a large pool of trained engineers and application specialists who understand the importance of their roles in ensuring that our company delivers success to customers through state-of-the-art technology.
- ❖ With a focus on innovative solutions pertaining to the ever-evolving industry demands & beyond, we engineer sustainable products & services that can lay the foundations of the present and the future.



10 Production Facilities



50+ Countries Served



40+ Years of Industry Expertise



2000+ Total Workforce



300+ Customers Worldwide



Group
Companies

IFGL Refractories at a Glance (3/3)





IFGL is committed to taking the refractory industry forward by setting new benchmarks in metallurgical excellence.

Adhering to ethical manufacturing practices and sustainable and safe operations, we continuously innovate with a skilled team guided by able leadership. Our focus is on the highest quality to ensure complete customer satisfaction.







To position ourselves as a cutting-edge global player in the worldwide refractory sector, we adhere to the latest quality standards, industry specifications & best practices, thus ensuring optimal satisfaction for stakeholders.

Staying true to our value-driven approach, we are consistently reinventing the scale & scope of our operations and thus establishing a culture of trust, integrity and transparency.

Our Core Values



Health & Safety

A safe working environment absent of risks is one of our high held priorities, which we never compromise on.



The compilation of our knowledge, skills and experience brings forth benefits for our colleagues and customers alike, thereby attaining results beyond speculations.

Ownership

Everyone at IFGL has a positive attitude and assumes personal accountability for all tasks and executes them at the highest possible level.



Reliability

We pride ourselves in acquiring high-quality innovative products and maintaining unparalleled quality.

Ambition

We aspire for all our stakeholders to unleash their full potential in order to bring out the best in them individually, and collectively in the company.

Professionalism

Meeting the parameters of competency to diligent delivery of our goods – we deal in every aspect with utmost professionalism.

Integrity

We believe in exercising honesty and sincerity both individually and collectively.

About Group Companies



Our group companies comprise **IFGL Refractories and its 4 subsidiaries**, all operating in specialised refractories and operating-systems segment. With manufacturing capability across **10 locations across Asia, Europe and North America**, we enjoy strategic supply edge to cater to **customers across 50+countries worldwide**. We primarily operate in the Iron & Steel and Foundry industry.

Established in 1979, **IFGL** today is a global brand in the refractory Industry. With 10 strategically located manufacturing units across Asia, Europe and North America, IFGL delivers specialised refractories and operating-systems to customers worldwide. With a diverse technical workforce, large pool of trained engineers and application specialists, IFGL designs, engineers, and delivers solutions to leading steel manufacturers globally.



Founded in 1973, Monocon International Refractories Ltd (MIRL), a subsidiary of IFGL Refractories, is a leading manufacturer of Monolithic Metallurgical Lances for Desulfurization, Argon Stirring in Steel Ladle, and Oxy-lances for steel pre-heating. The company also has Clay Graphite Stoppers and Nozzle for Iron and Steel Foundries. With research-backed refractory manufacturing capabilities.



About Group Companies



hofmann CERAMiC GmbH was founded in 1937. For over 9 decades, the company has been laying down the benchmark in high-quality ceramic manufacturing. Skilled workforce, latest technologies, and quality adherence to design, manufacturing & installation of products, as per the exact specifications of customers, the company proudly serves the European market through its facilities in Germany and Czech Republic. Continuous improvement and upgrading of quality is a key hallmark of Hofmann Ceramic. Hofmann was acquired by IFGL in 2008.



El Ceramics (EIC) was established in 2002. The company specialises in the design, manufacture and supply of quality-optimised continuous casting products and accessories. Based out of Ohio, United States, the company offers a full range of high-performance engineered ceramic solutions, including tundish nozzles, ladle shrouds, stopper rods, gaskets & more. The technical competence and infrastructural excellence of EIC help it in meeting precise buyer requirements. EIC was acquired by IFGL in 2010.



Sheffield Refractories Limited (SRL) is a leading manufacturer and installer of advanced, high-quality monolithic refractory products. The company specialises in blast furnace casthouse products, shotcreting materials, and an extensive range of other specialist monolithic products, that are used in the Iron & Steel, Cement, Incineration, and Waste-to-Energy industries. SRL's manufacturing unit is located at Sheffield, UK and was acquired in 2023.



Global Presence



From state-of-the-art Manufacturing Facilities at **10 global locations to Sales & Marketing network across 50+ countries**, IFGL enjoys global recognition as a provider of quality refractory solutions to our customers. Our strategic presence across the world creates a valuable competitive edge towards pricing and delivery time.



Board of Directors



Shishir Kumar Bajoria

Chairman

Shishir Kumar Bajoria, son of Late B P Bajoria, fondly known as SKB, is a well-known Indian industrialist. He is the Promoter of S K Bajoria Group and is engaged in diversified business activities like manufacturing of Specialised Refractories for the Iron & Steel Industry, Composite Insurance Broking, Third Party Administration for Health, and Travel Insurance. SKB leads the group from the front and has been a key decision-maker for IFGL.

In the past, he has been the President of the Indian Chamber of Commerce (ICC), Director of West Bengal Industrial Development Corporation (WBIDC) and Industrial Promotion & Investment Corporation of Odisha (IPICOL). He has been decorated by Knighthood from Denmark and Italy.



Board of Directors





James McIntosh

Managing Director

James McIntosh, holder of a Master's Degree in Technological Marketing, has experience of more than three decades in the Refractory industry, particularly manufacturing and marketing of high quality Isostatically pressed flow control Refractories for the Iron and Steel industry.

Prior to his appointment as Managing Director of the Company, he has been President of the Company's step-down subsidiary, El Ceramics LLC based in OHIO, USA.



Kamal Sarda

Director & CEO India

Kamal Sarda is a Fellow Member of the Institute of Chartered Accountants of India and a law graduate with more than 30 years of experience in the field of Finance, Accounts, Commercial & Operations.

He has more than 25 years of hands-on working experience in the refractory industry as well. He was the Chief Operating Officer of IFGL Refractories Limited. He is also past Chairman of Indian Refractory Makers Association.



Rajesh Agarwal

Director - General Counsel

Rajesh Agarwal is Fellow Member of The Institute of Company Secretaries of India. He has been Company Secretary of erstwhile Indo Flogates Limited and IFGL Refractories Limited, and the company prior to being appointed as Whole-time Director and designated as Director – General Counsel of the Company.

He has experience of more than three decades in Corporate Laws, Taxation and Legal matters.



Debal Kumar Banerji

Board Member

Debal Kumar Banerji is a Senior Advocate, practising in Hon'ble Supreme Court of India in field of Civil and Commercial Laws.

He is the elder son of former Attorney General of India, Late Milon Kumar Banerji. His mother Late Prof. Anita Banerji was Head of the Department of Economics, Jadavpur University.

Board of Directors





Sudhamoy Khasnobis

Board Member

Sudhamoy Khasnobis, an Engineering Graduate, is a career banker with broad and diversified experience in development banking and project finance, structured finance, investment banking and loan origination, stressed assets management and workouts.

He last held the position of Managing Director & CEO of Asset Reconstruction Company of (India) Limited, the pioneer Asset Reconstruction Company (ARC) in India for 5 years.



D G Rajan

Board Member

D.G. Rajan is a Fellow of the Institute of Chartered Accountants in England & Wales and of India. He was a Partner of Lovelock & Lewes, Chartered Accountants from 1967 and retired as a Senior Partner in 1990. He was also President of the Management Consultants Association of India, Chairman of the Southern Region of the Indian Paint Association, Chairman of Direct Tax Committee of Southern India Chamber of Commerce, Member of Board of Governors of The Doon School.



Gaurav Swarup

Board Member

Gaurav Swarup is a qualified engineer and holds an MBA degree from Harvard University.

He is an industrialist of repute and is presently Chairman and Managing Director of Industrial and Prudential Investment Company Limited, a Listed Company. He is also Co-Chairman and Managing Director of Paharpur Cooling Towers Ltd. He is Director of several other public and private companies and member/chairman of Board Committees of such Companies.



Anita Gupta

Board Member

Anita Gupta is a Global Media & Communications Executive. She serves as Head of Global Media Relations & Regional Head of CSB Americas, Leadership & Communication strategy at Deutsche Post DHL. She started her career in the Consumer Industry with Bata International. Later she transitioned to the financial services industry & joined American Express Bank & later Citibank India. She has over 30 years of Executive Leadership experience and is an expert in designing & executing global media strategies for major organizations & brands.

Embarking on Capex Journey...

New Project expansion in Odisha



Playing a new role in Aatmanirbhar Bharat Campaign



Setting up a new manufacturing facility in Odisha

- Creating more Opportunities for future growth..
- This expansion will help us to Improve our overall margins
- High quality refractories backed by upcoming our new technology centre

The project costs will be in the region of Rs. 150 crores - funded by internal accruals and term loans

This new plant is part of our overall growth strategy to the meet the expected growth of the domestic Indian steel sector.

New manufacturing facility is for Continuous Casting Refractories with an installed capacity of 240,000 pieces per annum.

The expected start date for construction subject to timely allotment of land will be around March 2024 with a commercial production target of March 2026.

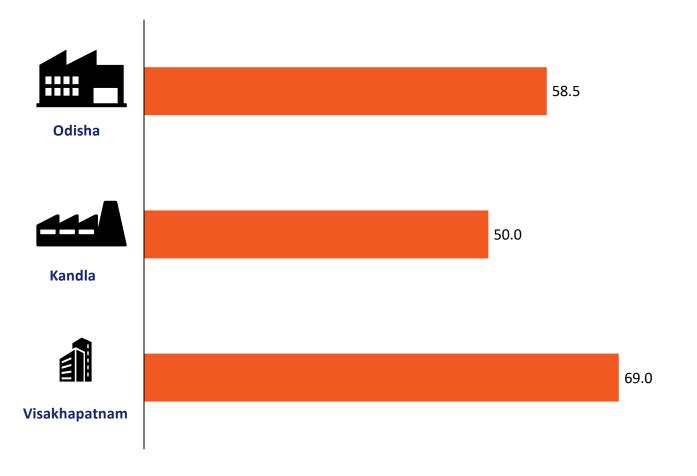
As per the NSP 2017 India's steel industry is set to witness significant growth of 300 million tonnes by 2030-31. Projections indicate that the steel industry in Odisha, currently at around 30 Million Tonnes, is expected to surge to an impressive 130 Million Tonnes by 2030 – 2031. This growth is further bolstered by Odisha's abundant mineral wealth, excellent infrastructure, a well-trained workforce, and a promising future with a high concentration of steel manufacturing.



Capacity expansion & other improvements



Plant wise Capex amount distribution in FY23 & FY24 (Rs.in Crs)





Research & Technology Centre at Kalunga, Odisha was Inaugurated in the Q3 FY24.

The total expected capex cost was Rs 177.5 crores.

In Odisha, around 70% of the capex has been utilized to date. In Kandla, we have utilized 90% of the planned capex. In Visakhapatnam, approximately 75% of the planned capex has been utilized thus far. The capex is expected to be completed by Q1FY25.

These **enhanced capacities and new product capabilities**, we expect to **improve the scale of the business** which will lead to scale benefits and **operating leverage playing out in the long term for the company.**

A Global Player in Refractories..

Key Product Portfolio





Tap Hole Sleeve & Block



Tap Hole Mass



Hot Patching Mass



Pre Tap Plugs



Precast Roof





Slag Dart Refractories



Tap hole ramming mass



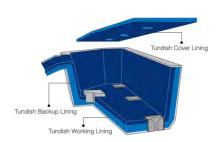
Slag Dart Machines & Dart Machine Accessories




EBT Tap Hole Sleeve & Block



Delta Castable




Tundish Lining



Tundish



Slide Gate Refractories



Tundish Flow Modifiers

Key Product Portfolio





Coil Coating Mass



Neutral Ramming Mass



Purging Refractories



Sub Entry Nozzle / Shroud



Tundish Covering Compound



Casting Flux



Precast Hearth and Skid Blocks



Burner Blocks



EBT Filling Mass



Tundish Metering Nozzle



Ladle Well Filler



Precast Skid Pipe Cladding

Solutions Offerings - Foundry



Foundry

With more than seventy years of experience our group company Hofmann Ceramic GmbH provides innovative solutions and technical ceramics products related to the foundry industry, and is the specialist in the field of mold filling and solidification.

We support customers in calculating, designing, constructing, and simulating casting systems. We use precise simulation software to analyze casting systems in order to discover potential areas of improvement during mold filling and solidification and optimize the casting system early on in the development phase. This lets our customers benefit from shorter development times and lower costs, as well as consistent product and process quality.

Round Hole Filters



Hipercast



EXHOF feeder heads



SiC-DC casting



A Responsible Corporate..

Sustainability



As a responsible corporate entity, IFGL constantly strives to drive sustainability through a holistic approach. From understanding the true essence of sustainable actions, to establishing the tiers of responsibility and integrating justifiable elements at every stage, sustainability is a multifaceted process for us. Responsible Care is the mantra that keeps IFGL going.

What Does Sustainability Mean For Us?

Holistic development is the cornerstone of each and every sustainability policy implemented at IFGL. We believe that, it is only through adoption of a just, equitable and inclusive organisational culture, that we can do our bit to keep our ecosystem healthy and vibrant. We understand sustainability as an amalgamation of four key considerations, which are:

The Importance Of Giving Back To The Planet

Replenishing the resources of Mother Earth is a key point of concern for everyone at IFGL. Through efficient product management, agile & conscious manufacturing standards, and diligent waste management modules, we build cleaner, greener chemistries – for a world where everyone can breathe easy.



A Focus On Socio-Economic Betterment

From starting medical clinics and arranging for free beds at hospitals, to providing school aids, setting up public toilets & more – IFGL constantly endeavours to work towards the greater good of the world. We also conduct a series of CSR activities, in our bid to create better opportunities for people, and foster mutually rewarding collaborations.



Caring For The Environment

At IFGL, we acknowledge and appreciate the fact that each of our activities touch the environment in some way or the other. That is precisely why we strive to ensure that ecological sustainability is maintained at all times, through responsible environmental transactions and payloads. Every little step matters – this is the belief that drives IFGL.



Sustainability



Ensuring The Welfare Of All Stakeholders

Through the implementation of the latest safety protocols, production parameters and efficient processes, IFGL ensures that the health & well-being of our employees or our esteemed customers are never put at any risk. The robust safety culture, together with seamless communications and talent recognition drives, establishes an ecosystem of all-inclusive growth.



Leveraging the Potential Of Renewable Energy Resource

The potential of renewable energy for transforming operations and ensuring sustainability is immense. At IFGL, we understand this – and that's precisely why we have set up solar panels and a photovoltaic (PV) system at our production units in the UK, Germany and Vizag. As an ecologically responsible organisation, we plan to become more self-reliant and energy-efficient in future.



Sustainability at IFGL: 5 Strategic Pillars

Energy Efficiency

The dedicated energy management team at IFGL ensures efficient resource optimisation and energy efficiency. Energy wastage is kept at minimal levels at all times, and the efficacy of each process is reviewed periodically.

Product Stewardship

At IFGL, all environmental, health and safety policies are regularly upgraded, to rule out any probable risks to people, and/or the processes Business environment. properly objectives are balanced with social commitments, so that inclusive growth is facilitated.

Social Development

Taking concrete steps to foster societal relationships and welfare features prominently on the IFGL roster. Through targeted programs, drives and surveys, we try to find out the exact requirements of people. Social development campaigns are framed accordingly.

Health & Safety Management

At regular intervals, special initiatives are conducted by IFGL to identify and resolve potential health & safety risks at the workplace. There are emergency support systems in place too, to handle all possible safety & security issues promptly and in the most effective manner.

Environmental Conservation

From water recycling and waste management, to energy conservation and carbon footprint minimisation, IFGL strives to make all its activities uniformly eco-friendly. Our focus is squarely on maintaining the 'greenness' of the environment, that would usher in better tomorrows.

Social Responsibility



Maintaining a seamless balance between business, sustainability, and growth has always been a priority at IFGL. Through nurturing the latent potential of our people, and ensuring smooth integration with Mother Nature, we have established mutual exclusivity of the two. As a responsible corporate entity, IFGL has an unwavering commitment towards its social duties, and is constantly on the lookout to add value to all its actions & operations.

From health & safety and education, to sanitation, afforestation and more, our ambit of social responsibilities is extensive in the truest sense of the word. Sharing below a glimpse of some activities we carry out in and around the communities we impact.



Parent's Teacher Meeting on 21/04/2023 at Priyadarshini UP School, Kalunga



Supporting the Kalunga Silpanchala Bidyalaya



Operating a Free Allopathy Clinic at Panposh Chowk, Rourkela in Odisha, India



Supporting the Priyadarshini UP School, Kalunga (Co-educational, Classes VI to VIII)



Supporting the KASEZ School at Kandla

Table of Content



Q3 & 9MFY24 Performance Highlights

1FGL Refractories at a Glance

Agenda

Historical Performance Highlights

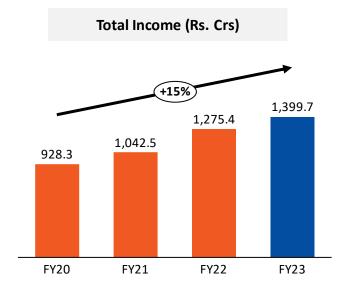
04

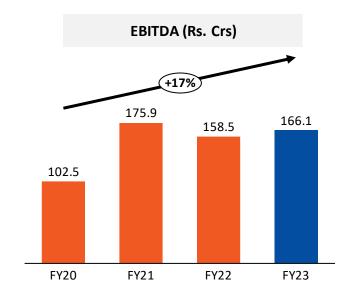
Annexure

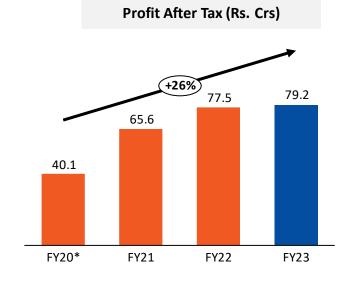
Consolidated Historical Financial Highlights



32





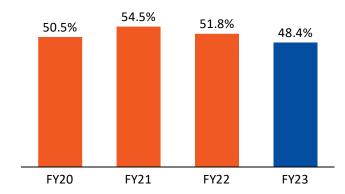


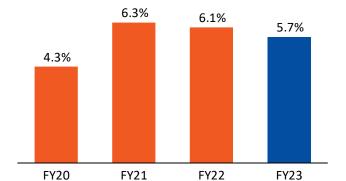




EBITDA Margins (%)







* Including exceptional items

Consolidated Historical Profit & Loss Statement



Particulars [Rs. Crs.]	FY23	FY22	FY21	FY20
Total Income	1,399.7	1,275.4	1,042.5	928.3
Materials consumed	722.8	614.6	474.0	459.1
Employee Expenses	194.8	173.9	151.8	150.5
Other Expenses	316.0	328.4	240.8	216.2
EBITDA	166.1	158.5	175.9	102.5
EBITDA %	11.9%	12.4%	16.9%	11.0%
Depreciation & Amortization	28.8	24.3	21.8	21.5
Goodwill amortized*	26.8	26.8	26.8	26.8
Finance Cost	4.8	3.4	3.1	3.6
Profit before Tax before Exceptional Items	105.7	103.9	124.2	50.6
Exceptional Item#	-	-	-	-20.6
Profit before Tax	105.7	103.9	124.2	30.0
Tax	26.5	26.5	58.6	10.5
Profit after Tax	79.2	77.5	65.6	19.5
One-time deferred tax adjustment (Goodwill)	-	-	20.2	-
Adjusted Profit after Tax **	79.2	77.5	85.8	40.1

^{*}Goodwill on account of Merger is being amortized over a period of 10 years.

^{**} Adjusted PAT is after adding back exceptional loss and one-time deferred tax adjustment on account of goodwill

^{*}Exceptional Item is the Impairment of Goodwill pertaining to German operations

Consolidated Historical Balance Sheet Statement



Assets (in Rs. Crs.)	Mar-23	Mar-22	Mar-21	Mar-20	Equity & Liabilities (in Rs. Crs.)	Mar-23	Mar-22	Mar-21	Mar-20
Non-Current Assets	589.8	480.9	456.4	461.6	Equity	1005.0	934.0	890.5	809.0
Fixed Assets					Share Capital	36.0	36.0	36.0	36.0
Property Plant & Equipment	258.9	180.4	147.6	152.3	Other Equity	969.0	898.0	854.5	772.9
Right to Use Asset	23.1	21.7	20.3	22.0					
Capital WIP	45.6	25.0	22.1	6.9					
Goodwill (on Consolidation)	113.0	110.5	111.9	103.6					
Goodwill (Other)	84.7	106.8	133.5	160.2					
Intangible assets	20.3	2.5	2.2	2.3	Non-Current Liabilities	111.9	66.6	67.7	36.1
Financial Assets					Financial Liabilities				
Investments	19.4	19.4	6.2	1.5	Lease Liabilities	10.4	10.1	9.9	13.5
Loans & Deposits	-	-	-	2.2	Other Borrowings	49.6	8.7	11.9	10.9
Others	6.4	2.3	5.5	-	Deferred Tax Liabilities (net)	51.8	47.8	45.8	11.7
Deferred Tax Assets (net)	-	-	-	5.6					
Income Tax Assets (net)	10.5	4.8	3.8	3.0					
Other Non current Assets	7.8	7.6	3.3	1.9					
Current Assets	836.1	805.2	727.5	567.6	Current Liabilities	309.0	285.4	225.8	184.1
Inventories	302.0	259.4	167.8	141.8	Financial Liabilities				
Financial Assets					Borrowings	98.9	78.4	39.6	35.1
Investments	113.0	115.5	121.7	92.2	Lease Liabilities	1.2	1.8	2.2	2.0
Loans & Deposits	-	-	-	0.7	Trade Payables	186.2	187.2	155.1	124.2
Trade Receivables	349.8	272.0	228.2	210.5	Other Financial Labilities	11.5	9.1	8.3	8.0
Cash & cash equivalents	56.8	119.0	147.6	109.7	Income Tax Liabilities	1.6	1.8	2.0	0.5
Bank Balances	1.2	8.8	43.3	1.1	Other Current Liabilities	9.2	6.8	18.3	14.1
Other Financial Assets	1.5	9.0	3.9	2.1	Provisions	0.4	0.3	0.3	0.3
Other Current Assets	11.8	21.4	15.1	9.7					
Total Assets	1,425.9	1,286.1	1,183.9	1,029.2	Total Equity & Liabilities	1,425.9	1,286.1	1,183.9	1,029.2

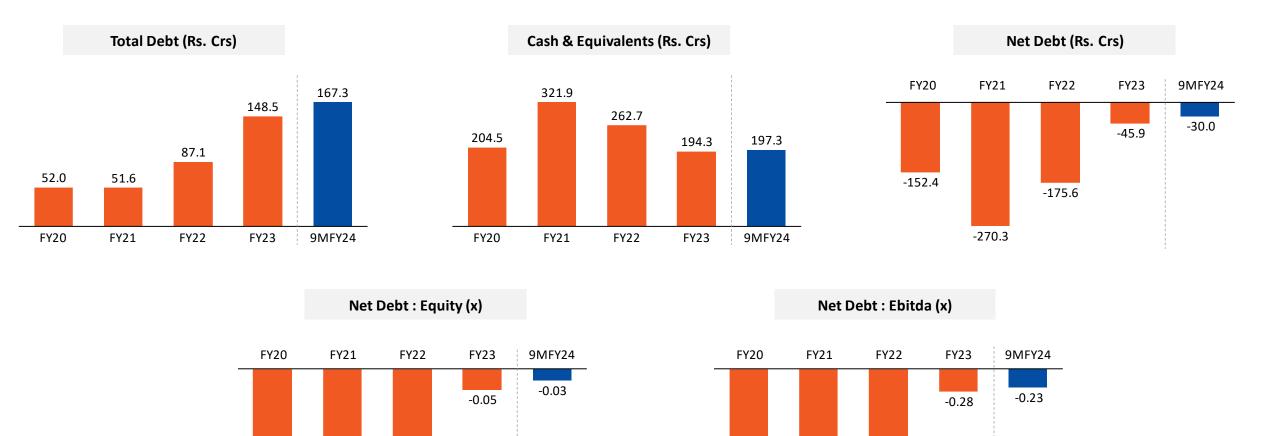
Creating sustainable value for Shareholders

-0.19

-0.30

-0.19





We are a net cash company from FY19 with our cash & equivalents improving from 134.2 Crs in FY19 to 197.3 Crs in 9MFY24 while our net debt position as on 31st Dec-23 stood at 29.9 Crs

-1.49

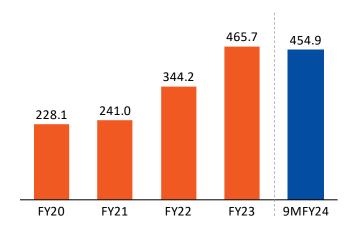
-1.54

-1.11

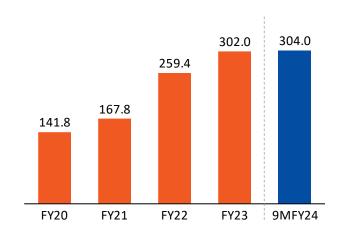
Key Consolidated Historical Ratios



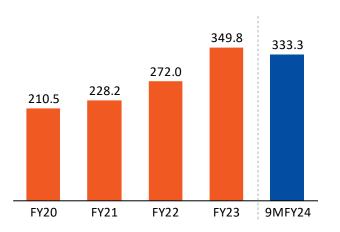




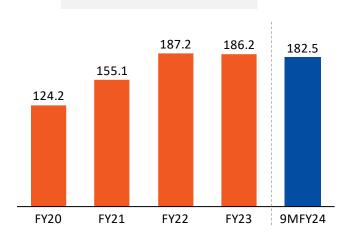
Inventories (Rs. Crs)



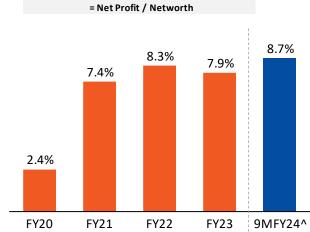
Receivables (Rs. Crs)



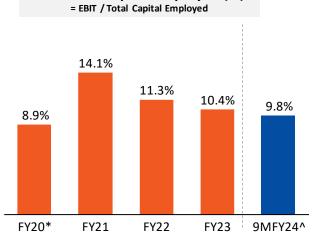
Payables (Rs. Crs)



Return on Equity (%)

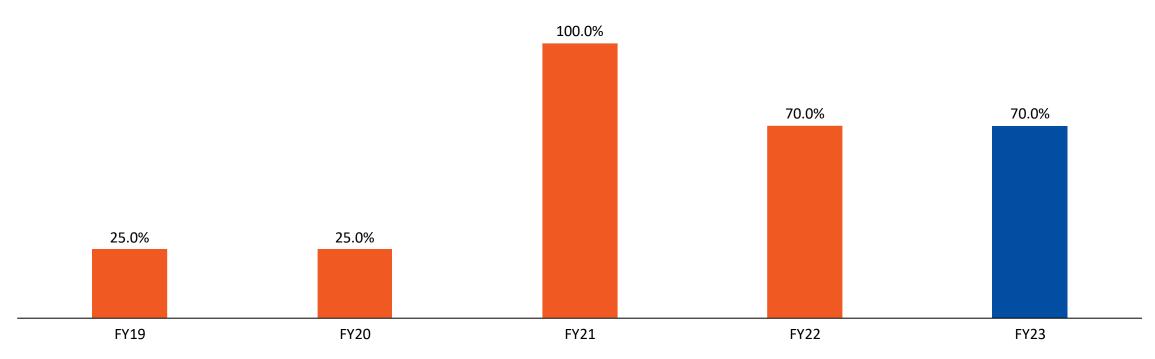


Return on Capital Employed (%)



Consistent Dividend Payout





Particulars (Rs.)	FY19	FY20	FY21 #	FY22	FY23
Consolidated Book Value Per Share	220.5	224.5	247.1	259.2	278.9
Consolidated Earning Per Share	14.0	11.1*	23.8*	21.5	21.9
Dividend Per Share	2.50	2.50	10.0#	7.0	7.0

^{*} EPS Adjusted for exceptional item and one time deferred tax liability on account of goodwill

^{*}Includes Special Dividend of Rs. 6 per share

Table of Content



IFGL Refractories at a Glance

02

Q4 & FY23 Performance Highlights

Agenda

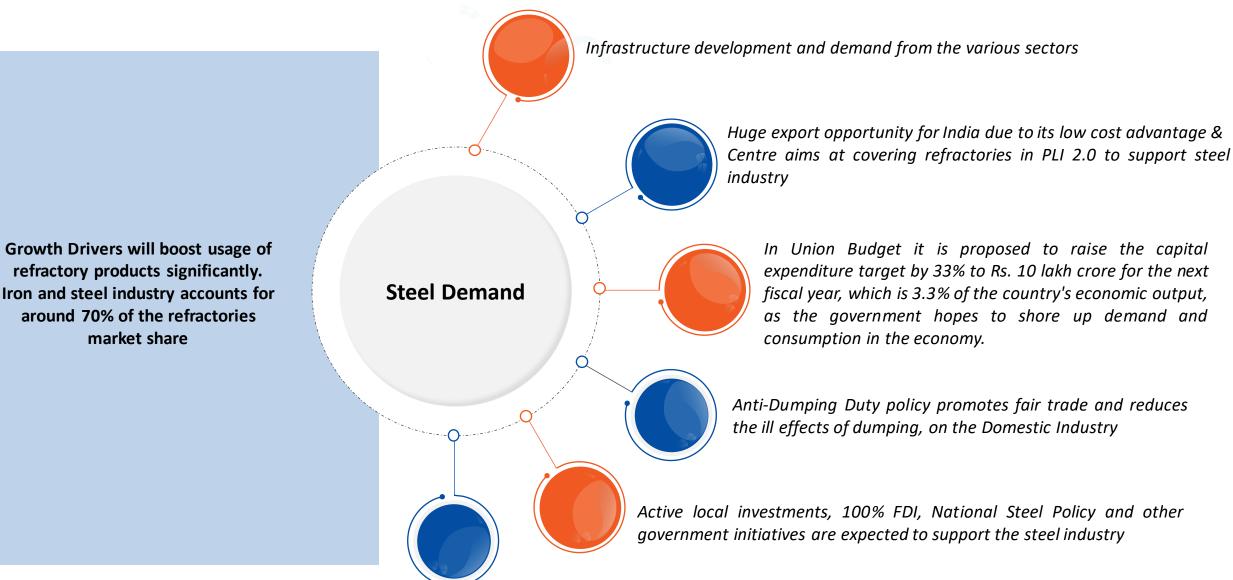
Historical Performance Highlights

04

Annexure

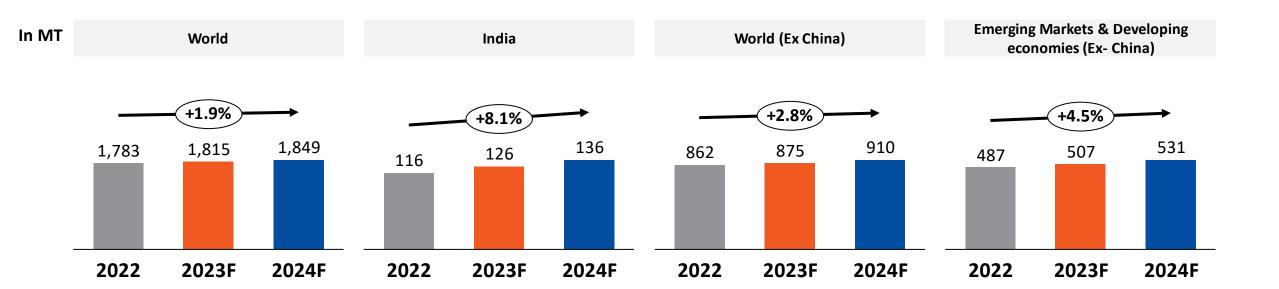
Growth drivers of Indian Steel industry





Global Steel Demand Outlook





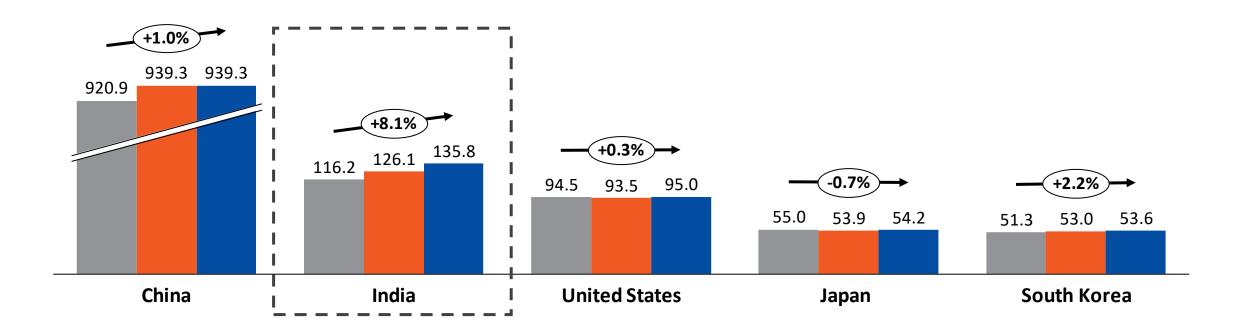
➢ Global outlook:

- As per WSA, steel demand will grow by 1.8% in 2023 and reach 1,814.5 Mt after contracting by 3.3% in 2022. In 2024, steel demand will see a further increase of 1.9% to 1,849.1 Mt.
- The Indian economy remains stable against the pressure of the high interest rate environment, and India's steel demand is expected to continue its high growth momentum. Growth in India's construction sector is driven by government spending on infrastructure and recovery in private investment. Infrastructure investment will also support the capital goods sector growth. Steel demand is expected to show healthy growth

Top 5 Steel Consuming Countries







India's steel demand will show healthy growth on the back of strong urban consumption and infrastructure spending, which will also drive demand for capital goods and automobiles among other things.

Thank You

Company:



IFGL Refractories Ltd.

CIN - L51909OR2007PLC027954

Mrs. Mansi Damani

mansi.damani@ifgl.in

www.ifglgroup.com

Investor Relations Advisor:

SGA Strategic Growth Advisors

Strategic Growth Advisors Pvt. Ltd.

CIN - U74140MH2010PTC204285

Mr. Sagar Shroff / Mr. Vatsal Shah

sagar.shroff@sgapl.net / vatsal.shah@sgapl.net

+91 98205 19303 / +91 88796 59884

www.sgapl.net