

May 15, 2024

To, Listing/ Compliance Department BSE LTD. Phiroze Jeejeebhoy Towers, Dalal Street, Mumbai - 400 001

**SCRIP CODE: 543748** 

Dear Sir/Madam,

To, Listing/ Compliance Department National Stock Exchange of India Limited "Exchange Plaza", Plot No. C/1, G Block, Bandra Kurla Complex, Bandra (E), Mumbai – 400 051

**SYMBOL: AARTIPHARM** 

**Sub: Results Presentation** 

Ref: Regulation 30 of the SEBI (LODR)

Regulations 2015

Please find enclosed herewith the Q4-FY24/ FY24 Results Presentation of the Company for your records.

The same is also being uploaded on the Company's website <a href="www.aartipharmalabs.com/">www.aartipharmalabs.com/</a> presentation

Please take the same on your records.

Thanking you,

Yours faithfully,
For AARTI PHARMALABS LIMITED

NIKHIL NATU
COMPANY SECRETARY
ICSI M. NO. A27738

Encl. a/a.





# INVESTOR PRESENTATION

MAY 2024

# **SNAPSHOT**



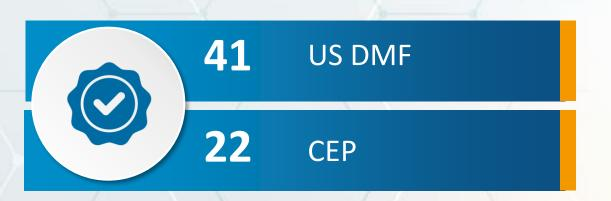




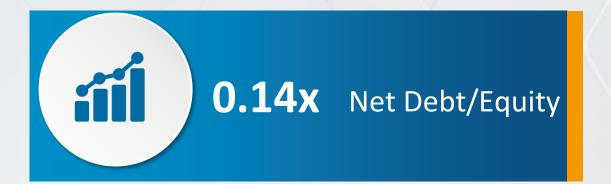
















COMPANY

BUSINESS
OVERVIEW

3 STRATEGIC OVERVIEW FINANCIAL
OVERVIEW

# **COMPANY OVERVIEW**

- Aarti Pharmalabs Limited (APL) formerly known as Aarti Organics was established in 1984 as a wholly owned subsidiary of renowned Aarti Industries Limited. Got demerged in October 2022 into a separately listed entity (effective July 2021)
- Part of the Aarti group a diversified chemical conglomerate with turnover of INR 134 bn (FY23)
- Established, internationally recognized manufacturer of generic Active Pharmaceutical Ingredients (API) & Intermediates, Xanthine derivatives and offers CDMO/CMO services.
- Received accreditation from several agencies, including USFDA, EU GMP, EDQM (European Pharmacopoeia), KFDA (Korea), and COFEPRIS (Mexico).
- Over the years, demonstrated strong expertise in development of robust & cost-effective process for rapid scale up and commercial production.
- Focused on backward integration of intermediates for a majority of the API's that it manufactures.
- Strategically located in western India with proximity to ports
- Preferred partner for beverages, nutraceuticals, and pharmaceutical industries globally.

#### **HIGHLIGHTS**



One of the leading small molecule CDMO/CMO company in India.



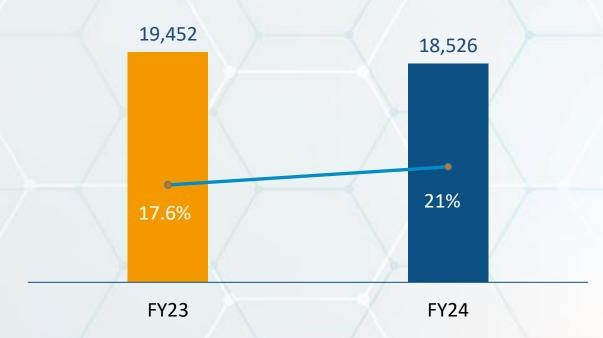
Regulatory focused operations with expertise in novel chemistries;



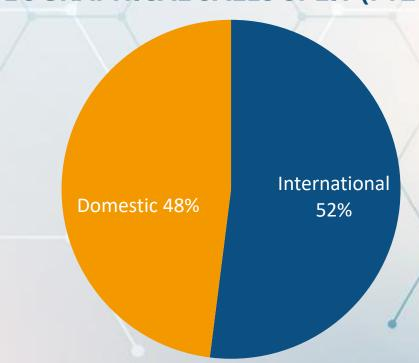
Largest manufacturer of Xanthine Derivatives in India



# CONSOLIDATED REVENUE (INR Mn) & EBITDA MARGINS (%)



#### **GEOGRAPHICAL SALES SPLIT (FY24)**

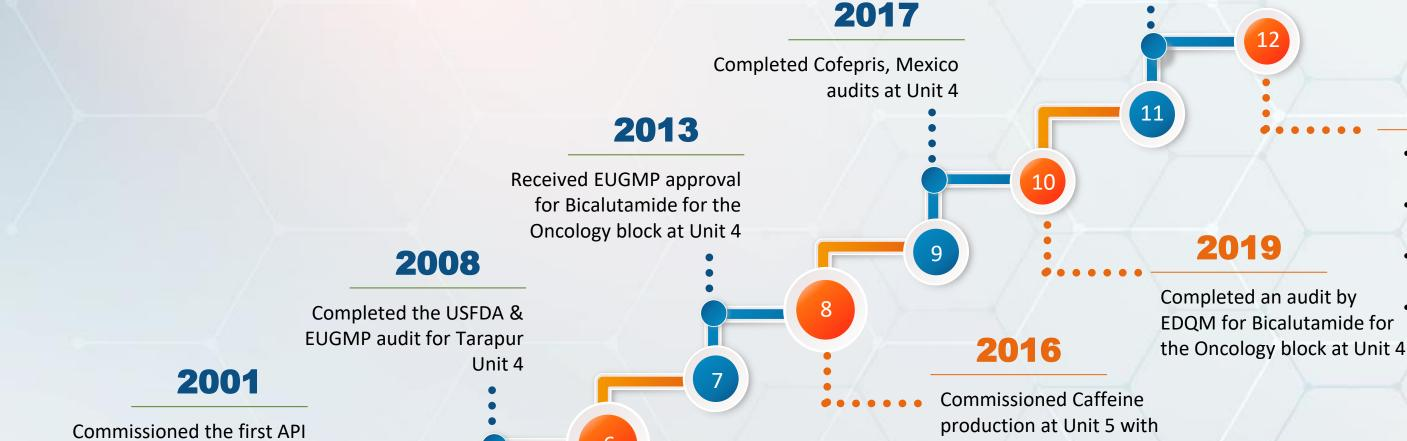


# KEY MILESTONES

#### 2022

- Expanded block for CSD in Vapi and API in Tarapur units
  - Acquired land at Atali for future growth
  - Demerged the pharmaceutical business of Aarti Industries Limited to Aarti Pharmalabs Limited





2005

Commissioned the first

API manufacturing unit in Tarapur for Regulated

Markets (Unit 4)

a capacity of 100 Metric

Tons (MT) per month

Operationalized third

2023

- R&D center
- Secured USFDA approval for Dombivli Unit
- Commercialized Block V at Tarapur Unit 4
  - **Enhanced Xanthine** capacity to 5,000 TPA

1984

Aarti Organic **Private Limited was** incorporated

1992

manufacturing unit in

the Xanthine unit

Dombivli (Unit 1) and started

Aarti Industries was listed on NSE and BSE

Completed the USFDA audit at the Intermediate facility (CSD) in Vapi

2009

### **BOARD OF DIRECTORS**



Shri Rashesh C. Gogri Chairman

Shri Rashesh Gogri was appointed as the Chairman of the company in 2022. A production engineer from Mumbai University, he has played a key role in the growth of various strategic business units in the chemical, pharma, and personal care segments.



Smt. Hetal Gogri Gala Vice Chairperson & MD

Graduate in electronics engineering from Mumbai University, Smt. Hetal Gogri Gala is the Vice Chairperson & Managing Director of the company since 2022. She has completed MEP from IIM-Ahmedabad. With rich experience in procurement & marketing functions, she oversees the commercial domain at the company



Shri Narendra Salvi Managing Director

Shri Narendra Salvi is vastly experienced in the chemicals and pharma industry with an experience spanning over three decades. He is presently helming the quality system and projects and operations of the company.



Shri Rajendra V. Gogri Non-Executive Director

Shri Rajendra V. Gogri has been associated with the company since its inception. A rank holder from UDCT, Mumbai, he possesses a master's degree in chemical engineering from the USA. He possesses a keen understanding of the financial and commercial aspects of the business



Shri Parimal H. Desai Non-Executive Director

A chemical engineer from UDCT, Mumbai, Shri Parimal H. Desai has more than 34 years of experience in development and project implementation in the chemical and pharma industry.



Smt Nehal Garewal
Non-Executive Director\*

With 30+ years of work experience, Smt Nehal Garewal has worked in Pharma, Social & Education sector, security safety and risk management industries - gaining extensive knowledge of commercial strategy, planning, execution and innovation.



Prof. Vilas Gaikar Independent Director

Prof. Vilas Gaikar holds a Ph.D. degree in Chemical Engineering from Institute of Chemical Technology (ICT). He is a recipient of numerous awards and has published more than 190 publications in referred International Journals.



Shri Bhavesh Vora Independent Director

Shri Bhavesh Vora is a practicing Chartered Accountant, with more than 24 years of experience in the field of stock brokers' audits, compliances, derivatives, futures and options, accounting standards and internal management audit.



Shri Vinay Nayak Independent Director

A pharmaceutical professional, Shri Vinay Nayak has worked with organizations such as Cipla, Lupin, Watson, Marksans, Alembic and Emcure pharmaceuticals for 32+ years. He specializes in the areas of manufacturing, quality, R&D, compliance and regulatory affairs, for API & formulation



Smt. Jeenal Savla Independent Director

Smt. Jeenal Savla is a Chartered Accountant by qualification and has 14 plus years of experience in the areas of Internal Audit and Risk Management.



Smt. Rupal Vora Independent Director

Smt. Rupal Vora is a Commerce and Law graduate from Government College, Mumbai University. She is a practicing advocate with 30+ years of experience and having specialization in direct taxation



Shri Pradeep Thakur Independent Director\*

Shri Pradeep Thakur is a postgraduate in chemistry from Mumbai University. In 30+ years of experience with firms like Cipla, Dr Reddy, Bayer India, Aceto Pharma, he has extensively worked in areas of process development, quality control, business development etc

# GEOGRAPHICAL PRESENCE





# MANUFACTURING PRESENCE







**HEAD OFFICE** 



**R&D CENTER** 



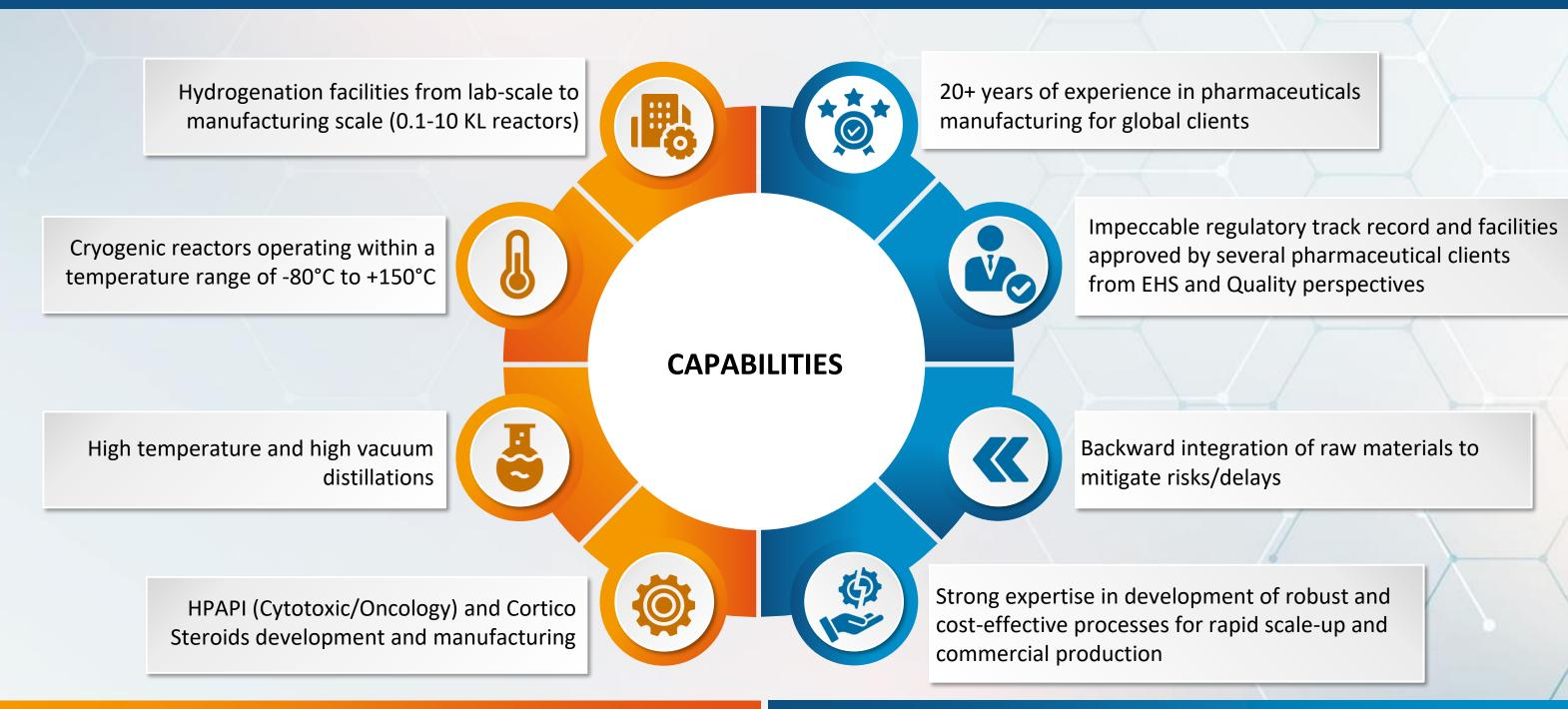
MANUFACTURING UNIT

LOCATION	MANUFACTURING UNITS	CERTIFICATIONS & AUDIT DATE
Dombivali	Unit - I (API, Intermediates, CDMO)	USFDA - Jun 2022
Vapi	Unit - II (API, Intermediates, CDMO) Custom Synthesis Division	USFDA - Sep 2009, Aug 2017
= 1	Unit – III (Xanthine Unit)	
Tarapur	Unit – IV (API, CDMO-API)	USFDA – Mar 2008, Sep 2011, Mar 2015, Dec 2016, Feb 2020 EUGMP – Apr 2008, May 2012, Aug 2013, Jan 2015 EDQM – Sep 2019, KFDA – Nov 2017, COFEPRIS – Apr 2017, May 2017
	Unit - V (Xanthine Unit)	
	Unit - VI (Intermediate unit of Xanthine, speciality & allied products)	
Atali	New unit under construction ((CDMO, Intermediates)	

# MANUFACTURING CAPABILITIES



#### **END TO END CAPABILITIES UNDER ONE UMBRELLA**



TECHNICAL CAPABILITIES | MANUFACTURING CAPABILITIES

# RESEARCH & DEVELOPMENT

3

State of the art R&D Centers at Maharashtra & Gujarat 150+

Process for more than 150 intermediates developed and manufactured on kilolab scale

100+

New products to be developed in next few years

6%

R&D Spend (as a percent of API & CDMO sales) in FY24

7

PhDs

70+

Scientists

43 Cr

R&D Spend in FY24

50+

APIs commercialized

56

**Process Patents Filed** 

**25** 

Patents Granted





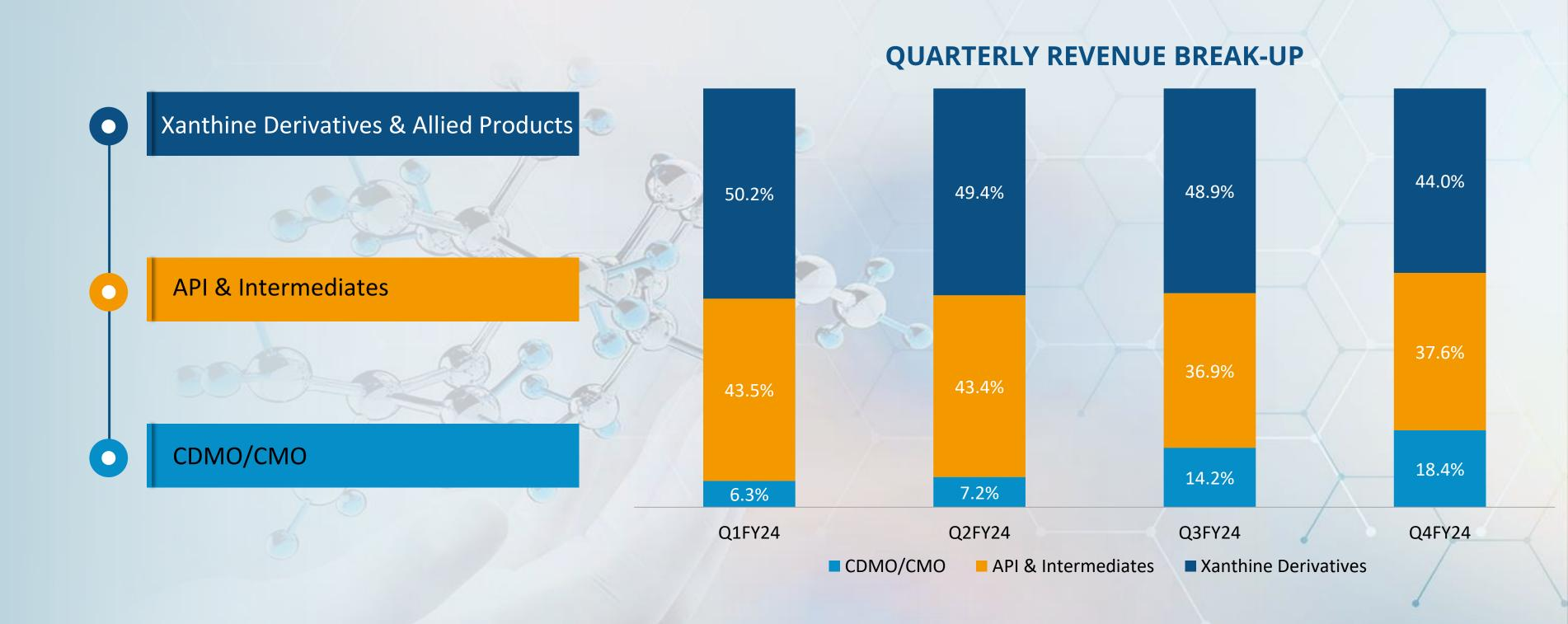
COMPANY

BUSINESS
OVERVIEW

3 STRATEGIC OVERVIEW FINANCIAL OVERVIEW

# KEY BUSINESS SEGMENTS





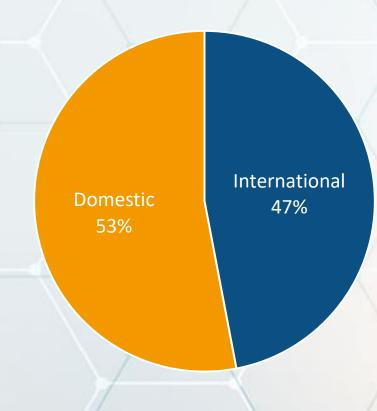
# XANTHINE DERIVATIVES & ALLIED PRODUCTS

AARTI

- Aarti Pharmalabs is the largest Indian manufacturer of Xanthine Derivatives, including Caffeine, Theophylline Anhydrous, Aminophylline, Etophylline, and Theophylline that find applications in beverages, nutraceuticals, and pharmaceutical industries.
- Largest manufacturing capacity in India for the flagship product 'caffeine'.
- Non-Chinese dependent and an integrated manufacturer of Xanthine derivatives, positioning them advantageously amidst trends like "China + 1" strategy.
- Xanthine derivatives are frequently used as mild stimulants and bronchodilators, particularly in managing symptoms associated with Asthma or Influenza.
- Operates two dedicated plants with a combined capacity of about 5,000 MTPA for producing Xanthine Derivatives.
- With a global market share of 15-20%, APL holds a significant presence in the global Xanthine derivatives industry.

# END USE CERTIFICATIONS CERTIFICATIONS Cola Drinks Energy Drinks Pharmaceutical Nutraceutical CERTIFICATIONS Nutraceutical Nutraceutical

#### **GEOGRAPHICAL SALES SPLIT (FY24)**



## API & INTERMEDIATES

- Aarti Pharmalabs specializes in the development and manufacturing of Highly Potent Active Pharmaceutical Ingredients (HPAPIs), catering to the demand for critical drugs used in oncology, corticosteroids, and cytotoxic medicines.
- Backward integrated for most Active Pharmaceutical Ingredients (APIs), giving them control over the entire production value chain and ensuring high-quality intermediates.
- Operates USFDA approved manufacturing facilities, ensuring stringent compliance and quality standards.
- Enjoys a distinct advantage over competition in having dedicated US, EU, and Japan approvals in place.
- One of the preferred partners in regulated markets led by robust regulatory documentation and IPR support required for such markets.

**CALCIMIMETIC** 

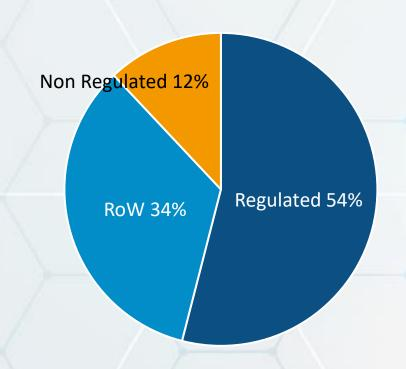
# APIs Commercialized by APL since it entered the pharma business in year 2000 New APIs are under development at API dedicated R&D facility/validation for pharmaceuticals US DMF Approvals obtained across multiple therapeutic areas for APIs & intermediates CEP Approvals available for sale in European Union across multiple therapeutic areas Generic Intermediates are available at R&D, Pilot And Commercial Scales

# THERAPEUTIC SEGMENT CARDIOVASCULAR ANTI ASTHAMATIC ANTI CANCER OPTHALMOLOGY OVERACTIVE BLADDER OVERACTIVE BLADDER

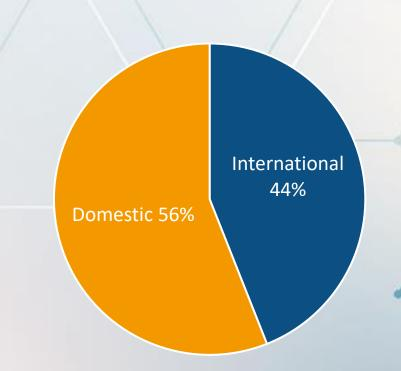
**DECONGESTANT ANTI THALASSAEMIC** 



#### **MARKET SEGMENTATION (FY24)**



#### **GEOGRAPHICAL SALES SPLIT (FY24)**



# CDMO / CMO



- Aarti Pharmalabs is one of the leading small molecule Contract Development and Manufacturing Organization (CDMO/CMO) in India.
- Offers services for drug substance projects including NCEs, APIs, RSMs, and Intermediates to global innovative pharmaceutical and biotech companies, Currently working with 16 innovator and big Pharma companies.
- Provides end-to-end services for small molecule NCEs drug development programs from lab scales to pilot and manufacturing scales focusing on clinical phases(Ph-I/II/III), launch, and commercial phase projects.
- CRAMS activity is primarily centered around the research and manufacturing services for active pharmaceutical ingredients (APIs) and intermediates with stringent intellectual property protection on the services offered. Dedicated R&D and pilot facilities focusing on CDMO.
- Successfully commercialized 21 products with 19 more products at different stages of under development at customers' end



#### **SERVICES OFFERED**



End-to-end solutions from synthetic route design to commercial manufacturing, specializing in HPAPIs, cryogenic reaction & hydrogenation



Comprehensive services like
1) Robust process development
(DoE & QbD studies)
2)Process validation and
3)Analytical method
development & validation



Drug substance manufacturing for Pre-Clinical, Clinical, Launch & Commercial manufacturing



Strong CMC documentation expertise to ensure smooth regulatory approvals.



COMPANY

BUSINESS
OVERVIEW

STRATEGIC OVERVIEW

FINANCIAL
OVERVIEW

# **GROWTH DRIVERS**



Increasing capacities of existing products and, adding 100+ new value-added products in next few years

Developing and exploring more opportunities of CDMO & CMO with innovators for APIs and Intermediates





Increasing presence in regulated markets

Ongoing Capex for the Atali project
Adding 400+ KL reactor volume in
Phase 1, with plans for further
expansions. Commercialization
expected in Q4FY25



GROWTH DRIVERS



Setting up a solar power plant facility; Estimated to generate over one-third of our power requirements

# **FUTURE GROWTH STRATEGY**



#### **FUTURE OUTLOOK**







Expect EBITDA growth of approximately 10-12% in FY25



Aim to achieve long-term goal of 15%+ annual growth in next 3 years





#### **ENVIRONMENT**

- ISO 14001: 2015 certification
- All plants are Zero Liquid Discharge (ZLD)
- ~50% of total water consumed is recycled
- Green chemistry principles incorporated during product development stage
- Recycle & reuse of solvents and safe disposal of Hazardous waste
- Initiated GHG accounting following the GHG Protocol across all three scopes.
- Installing a solar-based electricity generation plant, to further minimize our carbon footprint

- Hazard Identification and Risk
   Assessment (HIRA), Hazardous
   Area Classification (HAC) and work
   permit system in place
- Safety Trainings Induction, On the job, Classroom, Demos
- Incident management "Safety Alert", Learning from Incidents, Root cause analysis and Global CAPA Implementation
- Industrial Hygiene study conducted
- Strengthened HR policies and procedures - considering UN Global Compact, International Labor Organization's (ILO) Declaration and Sexual Harassment of Women at Workplace Act, 2013 etc.

#### **SOCIAL**











#### **GOVERNANCE**

- Robust Compliance Monitoring
   Framework implemented PWC's
   GRC tool to track & regularly monitor various governance aspects
- Internal monitoring and control systems for anti - corruption, bribery and anti - competitive practices
- Core Business Process digitized on a robust SAP ERP backbone
- Environment, Health, Safety & Quality processes digitized on Intelex Cloud platform
- Plan to release sustainability report for FY24 to showcase our integration of ESG principles in business & decision making





COMPANY
OVERVIEW

BUSINESS
OVERVIEW

3 STRATEGIC OVERVIEW FINANCIAL OVERVIEW

# QUARTERLY CONSOLIDATED INCOME STATEMENT



PARTICULARS (INR Mn)	Q4-FY24	Q3-FY24	Q-o-Q	Q4-FY23	Y-o-Y
Operational Revenue	5,058	4,487	12.7%	4,851	4.3%
Operating Expenses	3,882	3,530	10.0%	4,051	(4.2)%
EBITDA	1,176	957	22.9%	800	47.0%
EBITDA Margin (%)	23.25%	21.33%	192 Bps	16.49%	676 Bps
Depreciation and amortisation	191	188	1.6%	160	19.4%
Finance costs	47	45	4.4%	59	(20.3)%
Other Income	20	14	42.9%	7	NA
PBT	958	738	29.8%	588	62.9%
Tax Expense	305	210	45.2%	159	91.8%
PAT	653	528	23.7%	429	52.2%
PAT Margin (%)	12.91%	11.77%	114 Bps	8.84%	407 Bps
Other Comprehensive Income	(9)	3	NA	(51)	82.4%
Total Comprehensive Income	644	531	21.3%	378	70.4%
Diluted EPS	7.20	5.82	23.7%	4.73	52.2%

# ANNUAL CONSOLIDATED INCOME STATEMENT



PARTICULARS (INR Mn)	FY24	FY23	Y-o-Y
Operational Revenue	18,526	19,452	(4.8)%
Total Expenses	14,666	16,031	(8.5)%
EBITDA	3,860	3,421	12.8%
EBITDA Margins (%)	20.84%	17.59%	325 Bps
Other Income	49	23	NA
Depreciation	732	625	17.1%
Finance Cost	172	211	(18.5)%
РВТ	3,005	2,608	15.2%
Tax	836	673	24.2%
PAT	2,169	1,935	12.1%
PAT Margins (%)	11.71%	9.95%	176 Bps
Other Comprehensive Income	(4)	(35)	(88.6)%
Total Comprehensive Income	2,165	1,900	13.9%
Diluted EPS (INR)	23.93	21.35	12.1%

# CONSOLIDATED BALANCE SHEET



ASSETS (INR Mn)	FY24	FY23
Non-current assets		
Property, plant and equipment	9,942	9,227
Capital work-in-progress	785	622
Right-to-use assets	205	11
Goodwill	18	18
Other Intangible assets	169	2
Intangible assets under development	584	397
Financial assets		7
Investments (others)	368	355
Loans	59	59
Other Financial Assets	113	94
Other non-current assets	122	25
Total of Non-current assets	12,365	10,810
Current assets		
Inventories	6,429	6,020
Financial assets		
Investments	704	510
Trade receivables	5,193	4,501
Cash and cash equivalents	236	121
Bank balances other than above	4	1
Loans	13	13
Other financial assets	63	51
Other current assets	780	413
Current Tax Assets (Net)	34	-
Total Current assets	13,456	11,630
Total Assets	25,821	22,440

		. / '
EQUITY & LIABILITIES (INR Mn)	FY24	FY23
Equity share capital	453	453
Equity Share Capital Pending allotment		
Other equity	17,117	15,132
Total Equity	17,570	15,585
Liabilities		
Non-current liabilities		
Financial liabilities		
Borrowings	0	2
Lease liabilities	167	5
Provisions	61	54
Deferred Tax Liabilities (Net)	1,079	788
Total of Non-current liabilities	1,307	849
Current liabilities		1
Financial liabilities	1//	
Borrowings	2,641	2,142
Lease liabilities	45	4
Trade Payables	3,783	3,396
Other financial liabilities	302	247
Provisions	63	55
Current Tax Liabilities (Net)	/ -	35
Other Current Liabilities	110	127
Total of Current liabilities	6,944	6,006
Total Liabilities	8,251	6,855
Total Equity & Liabilities	25,821	22,440

# QUARTERLY STANDALONE INCOME STATEMENT



PARTICULARS (INR Mn)	Q4-FY24	Q3-FY24	Q-o-Q	Q4-FY23	Y-o-Y
Operational Revenue	4,148	3,730	11.2%	3,743	10.8%
Operating Expenses	3,075	2,848	8.0%	2,975	3.4%
EBITDA	1,073	882	21.7%	768	39.7%
EBITDA Margin (%)	25.87%	23.65%	222 Bps	20.52%	535 Bps
Depreciation and amortisation	173	169	2.4%	143	21.0%
Finance costs	44	44	0.0%	58	-24.1%
Other Income	57	5	NA	0	NA
PBT	913	674	35.5%	567	61.0%
Tax Expense	283	192	47.4%	167	69.5%
PAT	630	482	30.7%	400	57.5%
PAT Margin (%)	15.19%	12.92%	227 Bps	10.69%	450 Bps
Other Comprehensive Income	(11)	7	NA	(6)	83.3%
Total Comprehensive Income	619	489	26.6%	394	57.1%
Diluted EPS	6.95	5.32	30.6%	4.41	57.6%

# ANNUAL STANDALONE INCOME STATEMENT



PARTICULARS (INR Mn)	FY24	FY23	Y-o-Y
Operational Revenue	15,021	15,112	(0.6)%
Total Expenses	11,560	12,028	(3.9)%
EBITDA	3,461	3,084	12.2%
EBITDA Margins (%)	23.04%	20.41%	263 Bps
Other Income	110	13	NA
Depreciation	660	558	18.3%
Finance Cost	166	205	(19.0)%
РВТ	2,745	2,334	17.6%
Tax	738	617	19.6%
PAT	2,007	1,717	16.9%
PAT Margins (%)	13.36%	11.36%	200 Bps
Other Comprehensive Income	1	(7)	NA
Total Comprehensive Income	2,008	1,710	17.4%
Diluted EPS (INR)	22.14	18.95	16.8%

# STANDALONE BALANCE SHEET



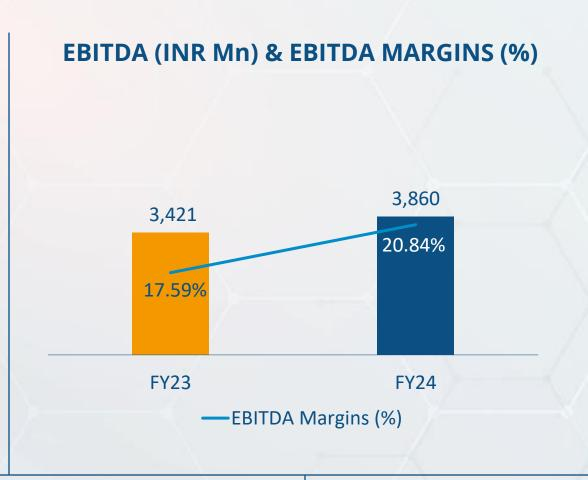
ASSETS (INR Mn)	FY24	FY23
Assets		- ,/*
Non-current assets		/
Property, plant and equipment	9,160	8,471
Capital work-in-progress	785	622
Right-to-use assets	205	11
Other Intangible assets	169	2
Intangible assets under development	584	397
Financial assets		/
Investment in Subsidary & Joint Control	135	135
Investments (others)	303	292
Loan	59	59
Other Financial Assets	107	88
Other non-current assets	122	25
Total of Non-current assets	11,629	10,102
Current assets		
Inventories	5,822	5,377
Financial assets		
Trade receivables	4,488	3,717
Cash and cash equivalents	218	131
Bank balances other than above	4	1
Loans	9	10
Other financial assets	63	51
Other current assets	706	375
Current Tax Assets (Net)	30	0
Total of Current assets	11,340	9,662
Total Assets	22,969	19,764

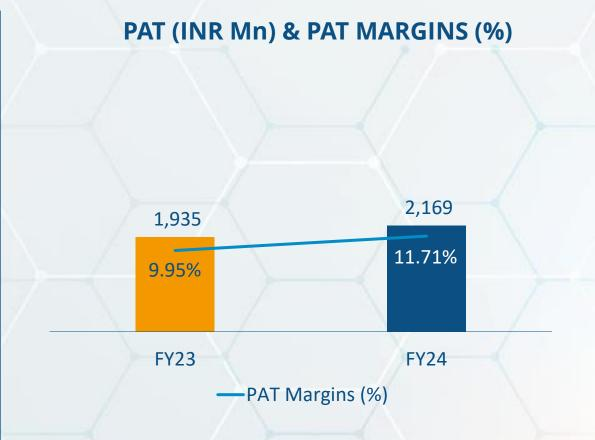
LIABILITIES (INR Mn)	FY24	FY23
Equity & Liabilities	1. 1.	
Equity share capital	453	453
Equity Share Capital Pending allotment	<i>/</i> -	
Other equity	15,762	13,933
Total equity attributable to equity holders	16,215	14,386
Liabilities		
Non-current liabilities		
Financial liabilities		
Lease liabilities	167	5
Provisions	53	47
Deferred Tax Liabilities (Net)	979	688
Total of Non-current liabilities	1,199	740
Current liabilities		
Financial liabilities	<del>}</del>	
Borrowings	2,508	2,067
Lease liabilities	45	4
Trade Payables	2,548	2,125
Other financial liabilities	284	231
Provisions	62	54
Current Tax Liabilities (Net)	/ \-	29
Other Current Liabilities	108	128
Total of Current liabilities	5,555	4,638
Total Liabilities	6,755	5,378
Total Equity & Liabilities	22,969	19,764

# CONSOLIDATED FINANCIAL HIGHLIGHTS

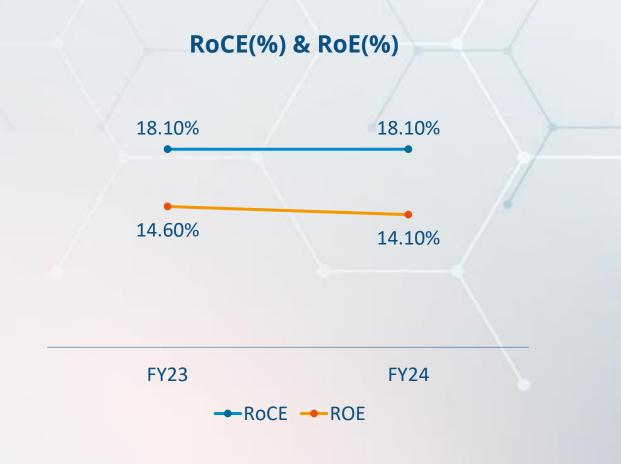








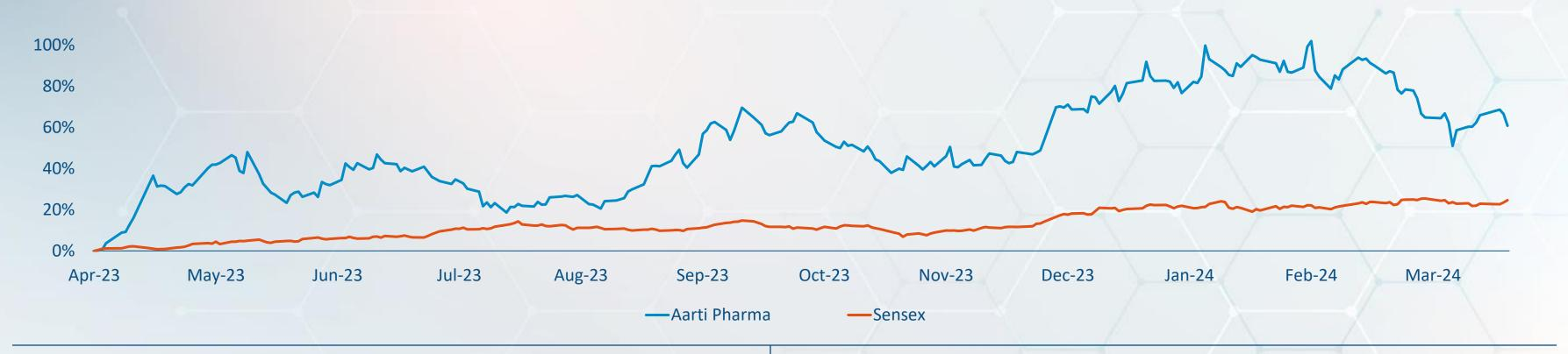




# CAPITAL MARKETS INFORMATION

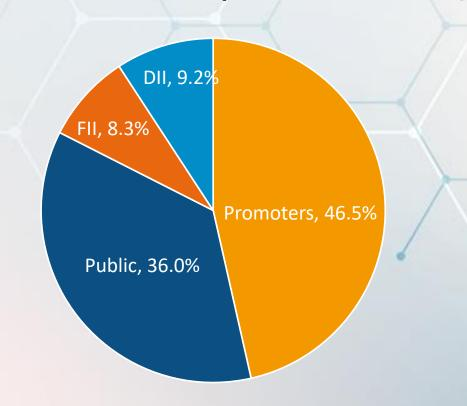


#### **SHARE PRICE PERFORMANCE UP TO 31<sup>ST</sup> March, 2024**



MARKET DATA (AS ON 31 <sup>ST</sup> March, 2024)	INR
Face Value	5.0
Market Price	435.0
52 Week H/L	594.9/275.6
Market Cap (Mn)	39,422.3
Equity Shares Outstanding (Mn)	90.6
1 Year Avg Trading Volume ('000)	283.6

#### **SHAREHOLDING PATTERN (AS ON 31<sup>ST</sup> March, 2024)**



### DISCLAIMER



#### **Aarti Pharmalabs Limited**

No representation or warranty, express or implied, is made as to, and no reliance should be placed on, the fairness, accuracy, completeness or correctness of the information or opinions contained in this presentation. Such information and opinions are in all events not current after the date of this presentation. Certain statements made in this presentation may not be based on historical information or facts and may be "forward looking statements" based on the currently held beliefs and assumptions of the management of Aarti Pharmalabs Ltd. (Company), which are expressed in good faith and in their opinion reasonable, including those relating to the Company's general business plans and strategy, its future financial condition and growth prospects and future developments in its industry and its competitive and regulatory environment.

Forward-looking statements involve known and unknown risks, uncertainties and other factors, which may cause the actual results, financial condition, performance or achievements of the Company or industry results to differ materially from the results, financial condition, performance or achievements expressed or implied by such forward-looking statements, including future changes or developments in the Company's business, its competitive environment and political, economic, legal and social conditions. Further, past performance is not necessarily indicative of future results. Given these risks, uncertainties and other factors, viewers of this presentation are cautioned not to place undue reliance on these forward-looking statements. The Company disclaims any obligation to update these forward-looking statements to reflect future events or developments.

This presentation is confidential and may not be copied or disseminated, in whole or in part, and in any manner.

#### Valorem Advisors Disclaimer:

Valorem Advisors is an Independent Investor Relations Management Service company. This Presentation has been prepared by Valorem Advisors based on information and data which the Company considers reliable, but Valorem Advisors and the Company makes no representation or warranty, express or implied, whatsoever, and no reliance shall be placed on, the truth, accuracy, completeness, fairness and reasonableness of the contents of this Presentation. This Presentation may not be all inclusive and may not contain all of the information that you may consider material. Any liability in respect of the contents of, or any omission from, this Presentation is expressly excluded. Valorem Advisors also hereby certifies that the directors or employees of Valorem Advisors do not own any stock in personal or company capacity of the Company under review.

For further details, please feel free to contact our Investor Relations Representatives:



Mr. Anuj Sonpal Valorem Advisors Tel: +91-22-4903 9500

Email: aarti@valoremadvisors.com



AARTI PHARMALABS LIMITED