

CIN: L31901HP2009PLC031083

Corporate Office: INOXGFL Towers, Plot No.17, Sector-16A, Noida-201301, Uttar Pradesh, India.

Fax: +91-120-6149610 | www.inoxwind.com

Tel: +91-120-6149600 | contact@inoxwind.com

INOX Wind Limited

3rd May, 2024

The Secretary	The Secretary
BSE Limited	National Stock Exchange of India Limited
Phiroze Jeejeebhoy Towers	Exchange Plaza, Bandra Kurla Complex
Dalal Street,	Bandra (E),
Mumbai 400 001	Mumbai 400 051

Scrip code: 539083

Scrip code: INOXWIND

Sub: Disclosure of Material Event/ Information under Regulation 30 of SEBI (Listing **Obligations** and Disclosure **Requirements)** Regulations, 2015-Earnings Presentation

Dear Sir/ Madam,

Pursuant to the Regulation 30 of the Securities and Exchange Board of India (Listing Obligations and Disclosure Requirements) Regulations, 2015, please find enclosed a copy of the Earnings Presentation on the Standalone and Consolidated Audited Financial Results of the Company for the Financial Year ended 31st March, 2024. The said Earnings Presentation is also being uploaded on the Company's website, www.inoxwind.com.

Please take the above on record.

Thanking You

Yours faithfully, For Inox Wind Limited

nc Ö **Deepak Banga Company Secretary**

Encl: a/a





INO

GFL

INOX WIND LIMITED Q4 & FY24 RESULTS PRESENTATION MAY 2024

CONTENTS



1. KEY HIGHLIGHTS FOR THE QUARTER

- 2. GROUP OVERVIEW
- 3. INOX WIND COMPANY OVERVIEW
- 4. IGESL WIND O&M BUSINESS STABILITY WITH GROWTH
- 5. MACRO ENVIRONMENT ENTAILS SIGNIFICANT WIND CAPACITY ADDITION OVER THE NEXT DECADE

at all

6. Q4 & FY24 EARNINGS UPDATE

INO



KEY HIGHLIGHTS OF THE QUARTER

✓ 3 MW WTG execution boosts Inox Wind's EBITDA to Rs 140 cr and profit after tax to Rs 38 cr

- ✓ 129 MW execution in Q4 FY24
- ✓ Bagged the single largest contract awarded to an Indian Wind OEM till date from CESC for 1,500 MW in Feb'24
- ✓ Received an order for 210 MW, a repeat order from Hero Future Energies in Apr′24
- ✓ Total unexecuted orderbook stands at 2,656 MW
- ✓ Signed landmark technology agreement for the launch of 4.X MW wind turbines in India
- ✓ Interest expense includes one time charges of ~ Rs 17 cr. Q4 FY24 exit quarterly net finance cost run rate is ~ Rs 35 cr
- ✓ Net external interest bearing debt stands at Rs 655 cr as of 31st March 2024 (refer to slide 21 for details)

Particulars (Rs cr)	Q4 FY24	Q4 FY23	YoY %	FY24	FY23	YoY %
Consolidated Revenue	563	194	190%	1799	754	139%
Consolidated EBITDA (incl. discontinued ops)	140	-25	NA	344	-242	NA
Profit / Loss after tax	38	-115	NA	-51	-697	NA
Cash PAT*	81	(89)	NA	73	(598)	NA
Execution (MW)	129	52	148%	376	104	262%

Massive turnaround year with very high visibility of growth and profitability in the coming years

* Cash PAT = PAT + Depreciation + Exceptional items





GROUP OVERVIEW

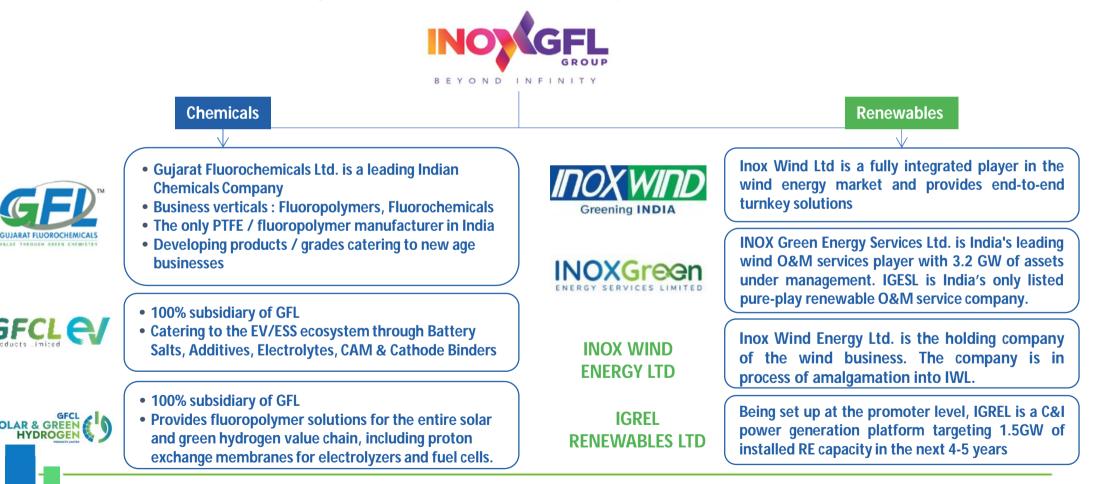




INOXGFL GROUP – A US\$ 8 BN INDIAN CONGLOMERATE

GFCL

INOXGFL Group, with a legacy of over 90 years, is one of the largest business Groups in India. It is a forerunner in diversified business segments comprising fluoropolymer, fluorochemicals, battery chemicals, wind turbines and renewables. The Group currently with 4 listed entities has a market capitalization of ~ US\$ 8 bn.







INOX WIND – COMPANY OVERVIEW





A COMPLETE WIND SOLUTIONS PROVIDER

Fully integrated wind energy player providing end-to-end solutions – from conception to commissioning to O&M

Strong operational track record of ~13 years and manufacturing capacity of >2.5GW across 4 facilities

Amongst the select few wind OEMs in India offering plug & play turnkey solutions and post commissioning O&M services; Product portfolio includes 2MW & 3MW WTGs (under production) & 4MW (license secured)

Robust order book of ~ 2.7 GW with a large order pipeline

Owns 61%* in Inox Green, one of India's leading wind O&M services player, with a portfolio of > 3.2 GW

Well positioned to capture a large market share in one of the fastest growing sector in India; India's Wind sector is set to add 100GW of capacity over the next decade over 45 GW of current wind capacity

Sizeable holding (53%) by a strong promoter group and good mix of marquee global and domestic investors

Manufacturing - IWL

- Among the largest WTG manufacturers in India
- Exclusive licenses and agreements in place across multiple turbine technologies
- ✓ 4 plants to manufacture nacelles & hubs, blades and towers
- Sufficient land bank to install ~5000 MW capacity

EPC – IWL

- End-to-end services leading up to turbine installation
- Constructing sub-stations for power evacuation, high grid availability and minimum power losses

Healthy Balance sheet

Technologically ready for the next decade

Operations ramped up

Strong Revenue visibility / Order book

High Value Project Development Pipeline

O&M - IGESL

- Retains O&M contracts for almost all project sites
- Contracts with third-party suppliers for spares
- ✓ In-house manufactured inventory maintained at sites/ warehouses
- Skilled O&M team with regular trainings







WHAT SETS US APART – 5 PILLARS OF STRENGTH

Strong Group	Robust	Exceptional Turnkey	Diversified	Technological
Pedigree	creditworthiness	Capabilities	Orderbook	Prowess
 Strong backing of the US\$ 8 bn INOXGFL Group Promoter holding of ~53% in IWL Synergies among the Group companies result in additional opportunities 	 One of the strongest balance sheet amongst Wind OEMs Comfortable net external debt position Strong relationships with all banks Rated 'A-/Stable' for long term and 'A2+' for short term bank facilities by CRISIL 	 One of India's largest Wind turnkey solutions provider, with high value project development pipeline Massive project site inventory of > 5,000 MW Plug & play common infrastructure is a strong moat for IWL Smartly building common infra at additional sites across the country 	 Robust orderbook of ~ 2.7 GW Secured the single largest wind project order of 1,500 MW Orderbook is diversified across all customer segments – PSU, IPPs, C&I and retail Healthy mix of turnkey and equipment supplies Multiple orders expected across PSUs, IPPs and C&I 	 Manufacturing & operating 2 MW & 3 MW WTG platforms with multiple variants 3 MW platform to be the workhorse going forward Launched 4.X MW WTG platform; will secure IWL on the technological front over the next decade Exclusive license agreements in place Manufacturing Capacity of >2.5GW

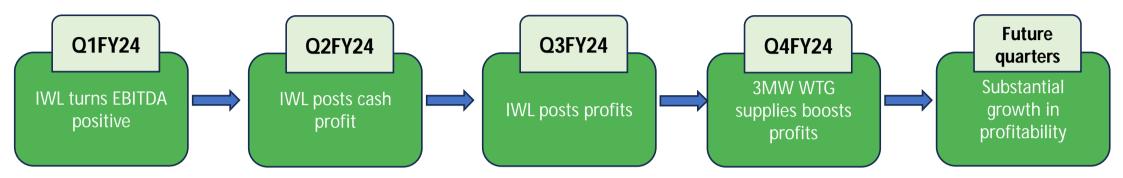


INO

BEYOND INFINITY



FY24 – A YEAR OF TURNAROUND





Raised ~ Rs 1,300 cr from marquee global equity investors



Secured >2 GW of orders across customers; multiple orders at advanced stages of closure



Completed divestment of 50 MW non-core asset for ~ Rs 300 cr



O&M portfolio crosses 3.2 GW; Value added services to increase profitability



Secured supply chain and significantly ramped up operations



Manufacturing and supplies of 3 MW turbines are in full swing



Balance sheet strengthened through operational ramp-up and significant deleveraging



Significant change in institutional shareholding







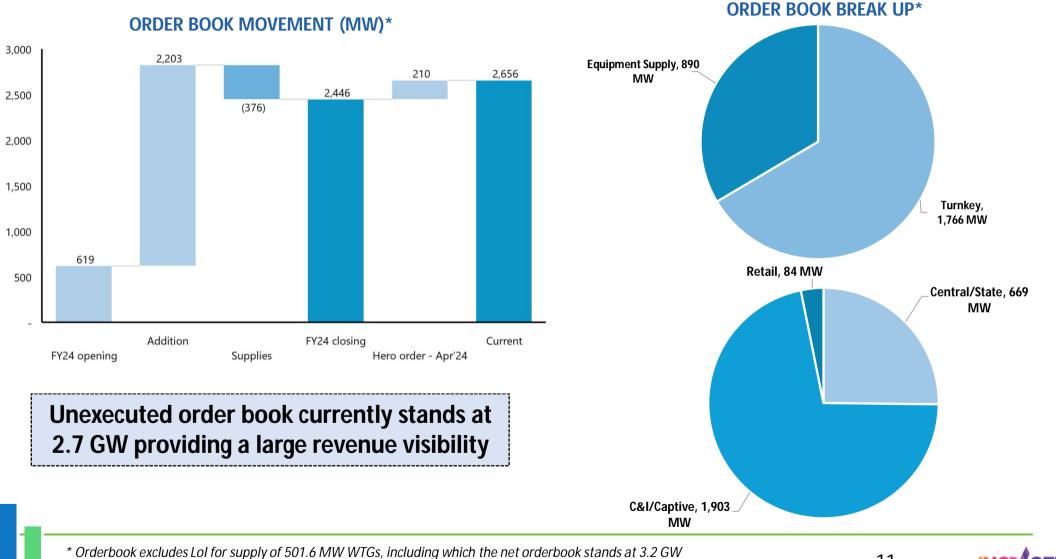
2024 & BEYOND – SUPERLATIVE GROWTH OPPORTUNITIES

Macro: Government's wind capacity addition plans of ~ 100GW over the next decade – a massive opportunity				
Order intake: Multiple order inflows expected across PSUs, IPPs and C&I customers Bidding in large PSU orders Multiple IPP & C&I orders in the pipeline and at advanced stages of closure 				
Order execution: Significant uptick on the back of large orderbook				
3MW WTGs: To be the key product offering to customers over the next several years				
Future technological readiness: Commercial launch of 4.X MW WTG platform				
Profitability: Substantial improvement in margins and profitability				
Net-debt free status: Target to achieve net-debt free status for consolidated IWL in the next few months				
O&M profitability: Inox Green's O&M portfolio to increase significantly through organic capacity addition and acquisitions; Value-added services to add to profitability				





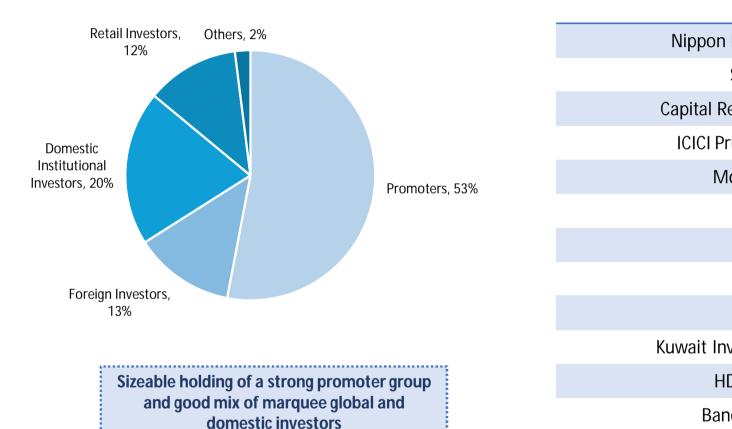
ROBUST UNEXECUTED WTG ORDER BOOK OF 2.7GW







SHAREHOLDING PATTERN – INOX WIND



List of top Institutional Shareholders Name

Nippon Life India Mutual Fund

Samena Green

Capital Research Global Investors

ICICI Prudential Mutual Fund

Motilal Oswal AMC

Vanguard

Okoworld

Blackrock

Matthews

Kuwait Investment Authority Fund

HDFC Mutual Fund

Bandhan Mutual Fund

As of 31st March 2024







IGESL – WIND O&M BUSINESS – STABILITY WITH GROWTH

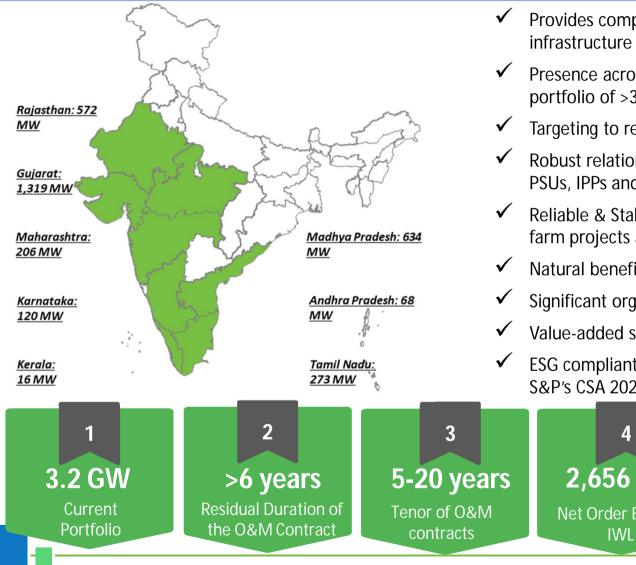








IGESL – A COMPELLING GROWTH STORY



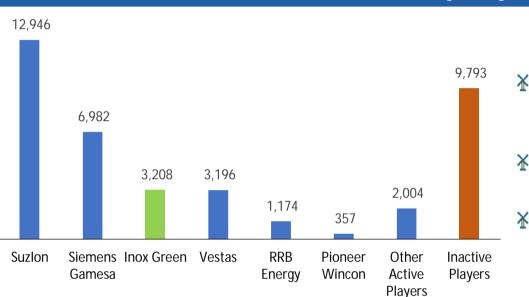
- Provides comprehensive O&M Solutions for WTG and common infrastructure O&M through long-term contracts of 5-20 years
- Presence across India with an established track record of >10 years and portfolio of >3.2 GW of O&M assets
- Targeting to reach 6 GW portfolio by FY26
- Robust relationships with wind farm asset owners customers across PSUs, IPPs and private investors
- Reliable & Stable Cash Flows through long-term O&M services for wind farm projects as well as value added services
- Natural beneficiary of the WTG business of parent lnox Wind Ltd
- Significant organic and inorganic growth opportunities
- Value-added services to be another revenue growth area
- ESG compliant; independently assured by Ernst & Young; participated in S&P's CSA 2023







IGESL – O&M BUSINESS POISED FOR GROWTH



Inorganic growth prospects#

- 6 O&M business of inactive/stressed players maintaining ~10GW of capacity provides a significant opportunity for IGESL's inorganic growth. Majority of this fleet is across retail customers
- Leveraging both company's own and group's existing customer base & relationships
- The Company targets to reach a portfolio of 6 GW of FY26

Organic growth prospects


- Growing portfolio through new long-term O&M contracts with customers who purchase IWL's WTGs
- ✗ Revision/Reset of Shared Services O&M contracts
- ✗ Value added services

Source: Industry Report. Inactive players include turbines supplied by players which do not offer equipment or services as of fiscal 2021 * Player-wise data as per Crisil report published in 2022 and Inox data updated as on Mar'24.





MACRO ENVIRONMENT ENTAILS SIGNIFICANT WIND CAPACITY ADDITION OVER THE NEXT DECADE





RENEWABLE ENERGY IN INDIA – AT AN INFLECTION POINT

India's Renewable Energy installed capacity target by 2032 as per NEP 596 GW	Capex required for ~ 440 GW of RE capacity addition over 2022-32
India Solar Installed Capacity target by 2032 as per the NEP 365 GW	Capex required for ~ 311 GW of Solar capacity addition over ~ Rs 15 trn 2022-32
India Wind Installed Capacity target by 2032 as per the NEP ~125 GW	Capex required for ~ 89 GW of Wind capacity ~ Rs 6 trn addition over 2022-32
India BESS Installed Capacity arget by 2032 as per the NEP 236 GWh	Capex required for BESS capacity addition over ~ Rs 3.5 trn 2022-32

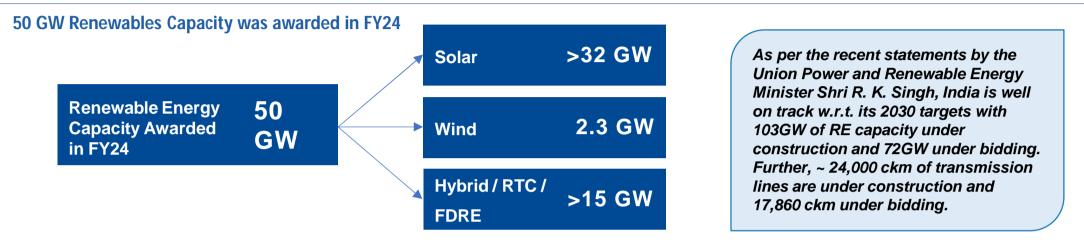
- Government of India has a clear focus on 'clean' and 'green' energy Driven by the PM's vision and initiatives as visible through India's commitments in COP conferences, International Solar Alliance, Focus on Green Energy in every bilateral / multilateral discussions, Government's 2032 targets, supportive policies
- Strong power demand trajectory requires capacity addition India's power demand growth is expected to increase by at least a 5-6% CAGR over the next decade and beyond, as peak demand is projected to reach >366GW by 2032
- Renewables: Cheapest source of power with low gestation RE power tariffs today stand at a substantial differential compared to tariffs from new conventional power projects and India's APPC, with a significantly shorter gestation period

Source: National Electricity Plan – Generation, CEA, Mar'23

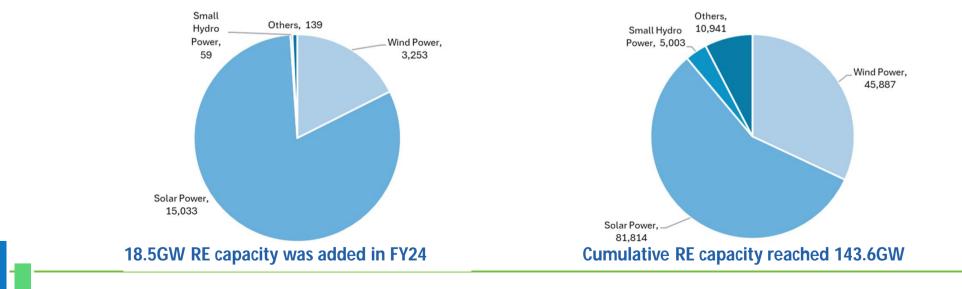





INDIA IS ON TRACK TO REACH ITS 2030 RENEWABLES TARGETS



3.25 GW Wind Capacity was added in FY24 (up 43% YoY); All-India RE capacity (ex-large hydro of 47GW) reached 144 GW in Mar'24







IWL – Q4 & FY24 FINANCIALS





KEY FINANCIALS - AUDITED CONSOLIDED INCOME STATEMENT

				Figure	s in Rs crores
Dorticuloro	Quarter Ended			Financial Year Ended	
Particulars	3/31/2024	12/31/2023	3/31/2023	3/31/2024	3/31/2023
a) Revenue from operation (net of taxes)	528	503	191	1,743	733
b) Other Income	35	3	3	56	2'
Total Income from operations (net)	563	507	194	1,799	754
Expenses					
a) Cost of materials consumed	328	284	117	1,038	512
b) Changes in inventories of finished goods,	(36)	10	(17)	(7)	(22
c) Erection, Procurement & Commissioning Cost	44	55	52	186	152
d) Employee benefits expense	31	27	24	109	89
e) Finance costs	57	63	65	248	32
f) Depreciation and amortization expense	30	28	26	110	98
g) Other expenses	60	35	45	148	30
Total Expenses (a to g)	512	501	312	1,833	1,456
Less: Expenditure capitalised	-	-	4	-	33
Net Expenditure	513	501	309	1,833	1,423
Profit/(Loss) before & tax	51	5	(115)	(33)	(669
Exceptional items	14	-	-	14	
Profit from ordinary activities before tax (3-4)	37	5	(115)	(47)	(669
Total Provision for Taxation	(1)	2	0	4	28
Profit/(Loss) after tax from continuing operations	38	4	(115)	(51)	(697





KEY FINANCIALS - AUDITED CONSOLIDED BALANCE SHEET

Figures in Rs crores

Particulars	As at 31 March 2024 (Audited)	As at 31 March 2023 (Audited)
ASSETS		
(1) Non-current assets		
(a) Property, Plant and Equipment	1,494	1,521
(b) Capital work-in-progress	266	123
(c) Goodwill	10	10
(d) Intangible assets	262	39
(e) Right-of-use-assets	46	49
(f) Financial Assets	-	-
(i) Investments	-	
(ii) Loans	-	
(iii) Other non- current financial assets	687	507
(g) Deferred tax assets (Net)	553	560
(h) Income tax assets (net)	22	15
(i) Other non-current assets	115	129
Total Non - Current Assets (I)	3,456	2,953
(2) Current assets		
(a) Inventories	1,245	1,130
(b) Financial Assets	-	
(i) Investments	-	1
(ii) Trade receivables	1,137	827
(iii) Cash and cash equivalents	12	21
(iv) Bank Balances other than (iii) above	42	249
(v) Loans	4	29
(vi) Other current financial assets	100	74
(c) Income tax assets (net)	8	5
(d) Other current assets	510	751
(e) Assets classified as held for sale	280	
Total Current Assets (II)	3,339	3,087
Total Assets (I+II)	6,795	6,041

	J		
Particulars	As at 31 March 2024 (Audited)	As at 31 March 2023 (Audited)	
Equity	(Audited)	(Audited)	
(a) Equity Share capital	326	326	
(b) Investments entirely equity in nature	520	520	
(c) Other Equity	1,371	1,387	
(d) Non Controlling Interest	494	507	
Total equity (I)	2,192	2,220	
	2,172		
Non-current liabilities			
(a) Financial Liabilities			
(i) Borrowings	258	888	
(ia) Lease liabilities	10	1(
(ii) Other non-current financial liabilities	2		
(b) Provisions	12	1	
(c) Deferred tax liabilities (Net)	-		
(c) Other non-current liabilities	60	7'	
Total Non – Current Liabilities (II)	342	98	
Current liabilities			
(a) Financial Liabilities			
(i) Borrowings	2,979	1,51	
a) Lease liabilities	1		
(ii) Trade payables	-		
a) total outstanding dues of MSMEs	2		
b) total outstanding dues of creditors other than MSMEs	603	61	
(iii) Other current financial liabilities	205	29	
(b) Other current liabilities	2		
(c) Provisions	300	41	
(d) Current Tax Liabilities (Net)	-		
(e) Liabilities classified as held for sale	170		
Total Current Liabilities (III)	4,261	2,84	
Total Equity and Liabilities (I+II+III)	6,795	6,04	

Inox Wind's Debt Profile	Amount (Rs Cr)
Gross Debt as on Mar'24	3,237
Less: Cash & bank balances as on Mar'24 (including non-current FDs)	281
Net Debt as on Mar'24	2,956
Less: Promoter Debt	2,030
Less: Suppliers Credit	271
Net interest bearing debt as on Mar'24	655





THANK YOU

Investor Relations Contact No: +91 120 614 9600 Email : Investors.iwl@inoxwind.com

Follow us on Social Media:

This presentation and the related discussions may contain "forward looking statements" by Inox Wind Limited ("IWL" or "the Company") th ingstatements, which may include statements relating to future state of affairs, results of operations, financial condition, business prospects, plans and objectives, are based on the ions of the management of IWL about the bu iness, industry

and markets in which IWL operates. These statements are not guarantees of future performance, and are subject to known a achievements to differ materially from those in the forward looking statem Such statements are not, and should not be construed, as a representation as to future performate actual performance or achievements of IWL may vary significantly from such statements.

Accordingly, this presentation is subject to disclaimer and qualified in its entirety, by assumptions and qualifications and therefore, the readers and participants are cautioned not to place undue reliance on forward looking statements as a number of factors could cause assumptions, actual future results and events can differ materially from those expressed in the forward looking stateme

ertainties, and other factors, some

evements of IWL. In particular, such statements sl



ond IWL's control and difficult to predict, that could cause actual results, performa

not be regarded as a projection of future performance of IWL. It should be noted that

