

Talk: +91 161 5039999 Fax: +91 161 5038800 Visit: tridentindia.com

TRIDENT/CS/2024 February 14, 2024

National Stock Exchange of India Limited

Exchange Plaza, Plot No. C/1, G Block Bandra Kurla Complex, Bandra (E), Mumbai – 400 051 Scrip Code: TRIDENT

BSE Limited

Phiroze Jeejeebhoy Towers Dalal Street, Mumbai - 400 001 Scrip Code: 521064

Sub: Earnings' Presentation

Dear Sir/ Madam,

In compliance of SEBI (Listing Obligations and Disclosure Requirements) Regulations, 2015, please find attached herewith copy of Earnings' Presentation with respect to the performance of the Company for the Quarter and Nine Months ended December 31, 2023.

The same is also available on the website of the Company i.e. www.tridentindia.com

Date and time of occurrence of event: February 14, 2024 | 09:00 IST

Thanking you

Yours faithfully For Trident Limited

[Matta Aravind Kumar] **Company Secretary**

Encl: As above

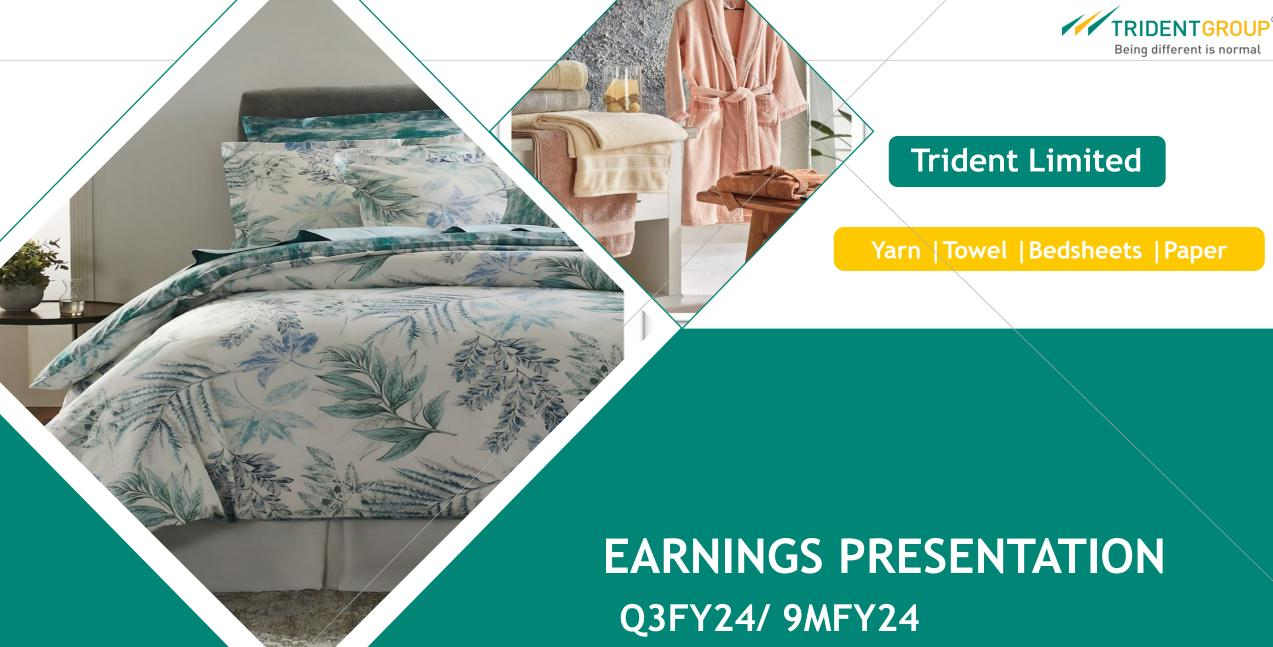
Disclaimer: - The details of the authorised signatories are uploaded on the official website of the Company. You may authenticate the authority of the signatory before relying upon the contents of this communication by visiting https://www.tridentindia.com/authority-matrix/ or may write to us on corp@tridentindia.com.

14/02/2024 TL/2024/044837

Trident Limited, Regd. Office: Trident Group, Sanghera, Barnala-148101

CIN L99999PB1990PLC010307

corp@tridentindia.com



Safe Harbour



This presentation has been prepared by Trident Limited (the "Company") for general information purposes only, without regard to any specific objectives, suitability, financial situations and needs of any particular person and does not constitute any recommendation or form part of any offer or invitation, directly or indirectly, in any manner, or inducement to sell or issue, or any solicitation of any offer to purchase or subscribe for, any securities of the Company, nor shall it or any part of it or the fact of its distribution form the basis of, or be relied on in connection with, any contract or commitment therefor. This presentation does not solicit any action based on the material contained herein. Nothing in this presentation is intended by the Company to be construed as legal, accounting or tax advice.

This presentation has been prepared by the Company based upon information available in the public domain. This presentation has not been approved and will not or may not be reviewed or approved by any statutory or regulatory authority in India or by any Stock Exchange in India. This presentation may include statements which may constitute forward-looking statements. The actual results could differ materially from those projected in any such forward-looking statements because of various factors. The Company assumes no responsibility to publicly amend, modify or revise any forward-looking statements, on the basis of any subsequent developments, information or events, or otherwise.

This presentation contains certain forward-looking statements relating to the business, financial performance, strategy and results of the Company and/ or the industry in which it operates. Forward-looking statements are statements concerning future circumstances and results, and any other statements that are not historical facts, sometimes identified by the words including, without limitation "believes", "expects", "predicts", "intends", "projects", "plans", "estimates", "aims", "foresees", "anticipates", "targets", and similar expressions. The forward-looking statements, including those cited from third party sources, contained in this presentation are based on numerous assumptions and are uncertain and subject to risks. A multitude of factors including, but not limited to, changes in demand, competition and technology, can cause actual events, performance or results to differ significantly from any anticipated development. Neither the Company nor its affiliates or advisors or representatives nor any of its or their parent or subsidiary undertakings or any such person's officers or employees guarantees that the assumptions underlying such forward-looking statements are free from errors nor does either accept any responsibility for the future accurrence of the forward-looking statements contained in this presentation or the actual occurrence of the forecasted developments. Forward-looking statements speak only as of the date of this presentation and are not guarantees of future performance. As a result, the Company expressly disclaims any obligation or undertaking to release any update or revisions to any forward-looking statements in this presentation as a result of any change in expectations or any change in events, conditions, assumptions or circumstances on which these forward-looking statements are based. Given these uncertainties and other factors, viewers of this presentation are cautioned not to place undue reliance on these forward-looking statements.

The information contained in these materials has not been independently verified. None of the Company, its directors, promoter or affiliates, nor any of its or their respective employees, advisers or representatives or any other person accepts any responsibility or liability whatsoever, whether arising in tort, contract or otherwise, for any errors, omissions or inaccuracies in such information or opinions or for any loss, cost or damage suffered or incurred howsoever arising, directly or indirectly, from any use of this presentation or its contents or otherwise in connection with this presentation, and makes no representation or warranty, express or implied, for the contents of this presentation including its accuracy, fairness, completeness or verification or for any other statement made or purported to be made by any of them, or on behalf of them, and nothing in this presentation or at this presentation shall be relied upon as a promise or representation in this respect, whether as to the past or the future. Past performance is not a guide for future performance. The information contained in this presentation is current, and if not stated otherwise, made as of the date of this presentation. The Company undertakes no obligation to update or revise any information in this presentation as a result of new information, future events or otherwise. Any person/ party intending to provide finance/ invest in the shares/ businesses of the Company shall do so after seeking their own professional advice and after carrying out their own due diligence procedure to ensure that they are making an informed decision.

This presentation is not a prospectus, a statement in lieu of a prospectus, an offering circular, an advertisement or an offer document under the Companies Act, 2013, as amended, the Securities and Exchange Board of India (Issue of Capital and Disclosure Requirements) Regulations, 2009, as amended, or any other applicable law in India.

This presentation is strictly confidential and may not be copied or disseminated, in whole or in part, and in any manner or for any purpose. No person is authorized to give any information or to make any representation not contained in or inconsistent with this presentation and if given or made, such information or representation must not be relied upon as having been authorized by any person. Failure to comply with this restriction may constitute a violation of the applicable securities laws. Neither this document nor any part or copy of it may be distributed, directly or indirectly, in the United States. The distribution of this document in certain jurisdictions may be restricted by law and persons in to whose possession this presentation comes should inform themselves about and observe any such restrictions. By reviewing this presentation, you agree to be bound by the foregoing limitations. You further represent and agree that you are located outside the USA, and you are permitted under the laws of your jurisdiction to receive this presentation.

This presentation is not an offer to sell or a solicitation of any offer to buy the securities of the Company in the United States or in any other jurisdiction where such offer or sale would be unlawful. Securities may not be offered, sold, resold, pledged, delivered, distributed or transferred, directly or indirectly, in to or within the United States absent registration under the Securities Act, except pursuant to an exemption from, or in a transaction not subject to, the registration requirements of the Securities Act and in compliance with any applicable securities laws of any state or other jurisdiction of the United States. The Company's securities have not been and will not be registered under the United States Securities Act of 1933, as amended.

Index





01

COMPANY OVERVIEW

INDUSTRY OVERVIEW

02

03

QUARTERLY & OPERATIONAL OVERVIEW

SUMMARY OF FINANCIAL STATEMENTS

04

05

COMMITTED TO ESG & WOMEN EMPOWERMENT

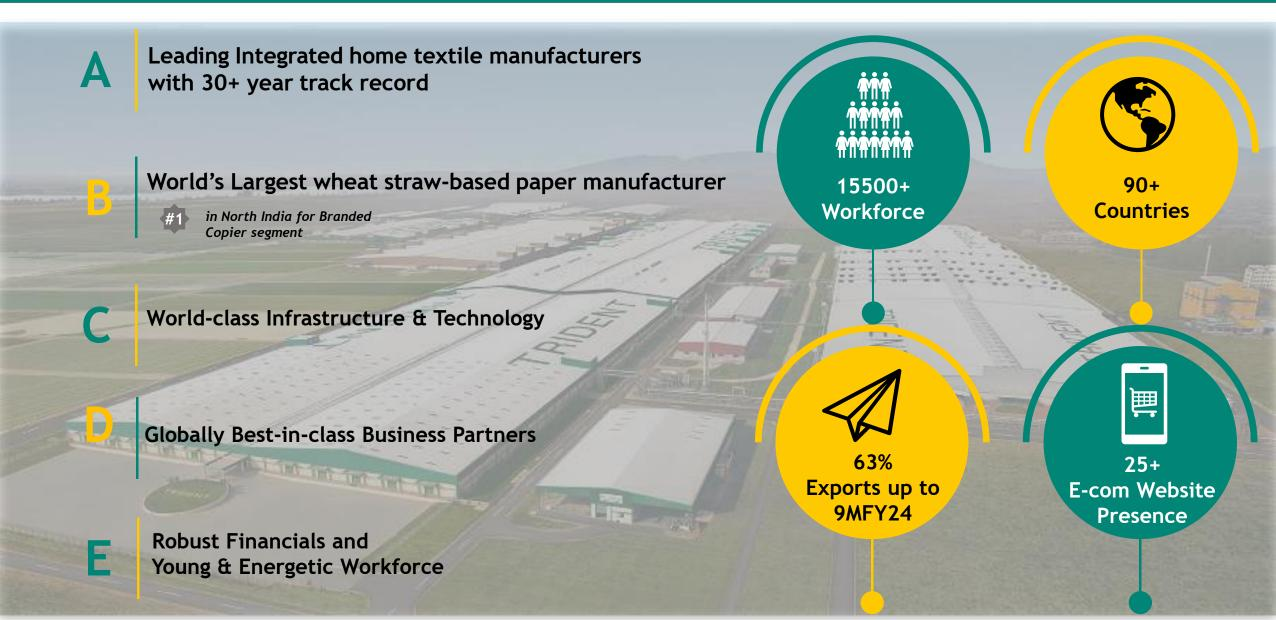


COMPANY OVERVIEW



Trident's - A distinctive Entity





Trident's Transformation Journey





Going Forward



Make Trident a National Brand

- E-commerce Website
- · Retail Outlets
- Social Media Presence
- Diversified products

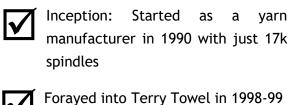


Digital Trident -Completing **Industry 4.0 Journey**

- E-sourcing
- Real time performance monitoring
- · AI enabled Projects
- Digitalization of products
- Virtual showrooms
- Secured 4 additional patents

2020-2025





Commodity Player

Started as a



Transition & **Diversification Phase**

Entered Paper, Chemical & Energy segment

Enhanced capacity expansion in Yarn and Terry towel

1990-2000

2000-2010



2010-

2020

Value Addition & **Consolidation Phase**



Horizontal diversification into segments such as Bed Linen



Strengthened presence in E-commerce and domestic market



Secured 10 patents

Awards & Recognition





APEX INDIA FOUNDATION **Apex India**

Fire & Safety Award 2023

GOLD AWARD

Trident Limited Dhaula, Barnala, Punjab

























Owned Brand Across the spectrum



International home textile brands

Committed to holistic approach of adding value, our product portfolio comprises of an extensive range of in-house brand making us a one-stop solution for home textile.

MACARON.













Trident's home textile brands are across a range of luxury, premium, essentials, exclusive and gifting products

Prospering globally with our clientele



Our products are loved across the world and our lasting partnerships have been nurtured over the decades through our international offices in US, UK, Gulf and India.



Snapshot Q3 FY24

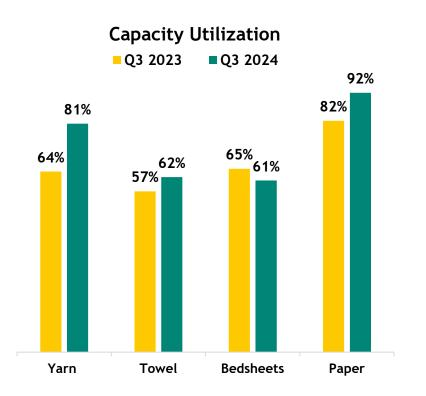


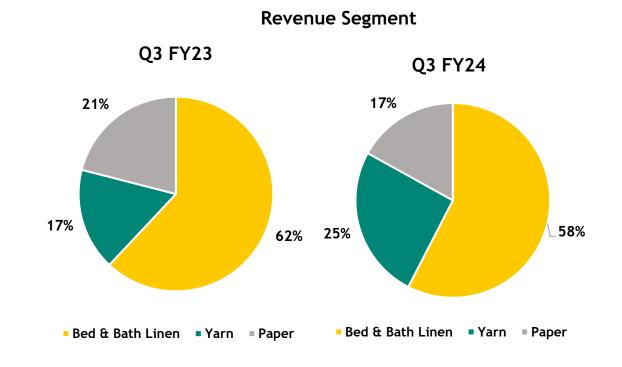












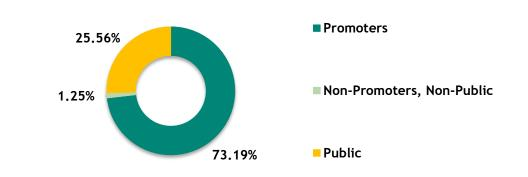
Shareholding and Dividend Payout



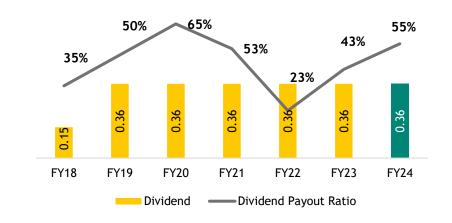
Key Market Statistics (31st Dec 2023) (INR)	
BSE Ticker	521064
NSE Ticker	Trident
Bloomberg code	TRID: IN
Reuters	TRIE.NS
Market Price	36.28
Market Cap (in million)	184,883
Outstanding shares (in million)	5096
Face value per share	1
52 week low/high	25.10/43.75

Stock price movement 38.7 37.7 36.5 36.3 34.3 33.2 28.0 Dec-21 Mar-22 Jun-22 Sep-22 Dec-22 Mar-23 Jun-23 Sep-23 Sep-21 Dec-23

Shareholding Pattern (31st Dec 2023)



Dividend



Competitive Advantage



Competitive cost of production



- Competitive labor, power and raw material cost
- Access to advanced technology under textile upgradation fund

Textiles: A dominant industry

- Employs 45 million people across the value chain
- Strong government support to industry



Favorable Government Policies

- Focus on 'Make in India'
- Export enhancement
- Scheme of setup of Mega Textile Parks

Cotton quality and availability

- Largest producer of cotton
- Surplus available for export



India geography of choice for Home Textiles

Backward Integration with yarn

- Lower variance in profitability
- Hedge against raw material price fluctuations
- Maintenance of high-quality standards
- Traceability of origin
- Consistent delivery of products



Qualified and skilled manpower

- Large, young and talented workforce
- Competitive though increasing cost of labor




Global friendly environment

- Stable democracy and comfort with global languages
- Evolving practices in line with MNCs







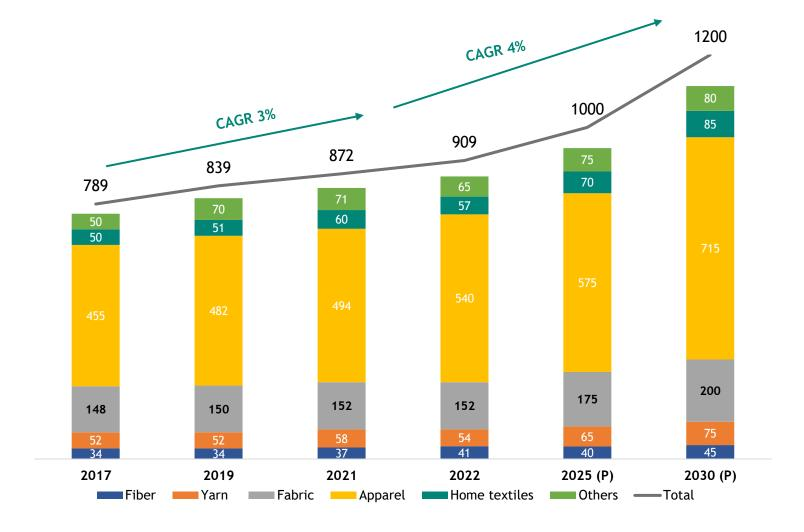
INDUSTRY OVERVIEW

Global Industry Overview



In 2022, the global textile and apparel trade was US\$ 909 bn. having grown at approx. 3% CAGR since 2017.

It is expected to reach US\$ 1.2 trillion by 2030 growing at a CAGR of 4%.



Data Source: UN Comtrade and Wazir Analysis

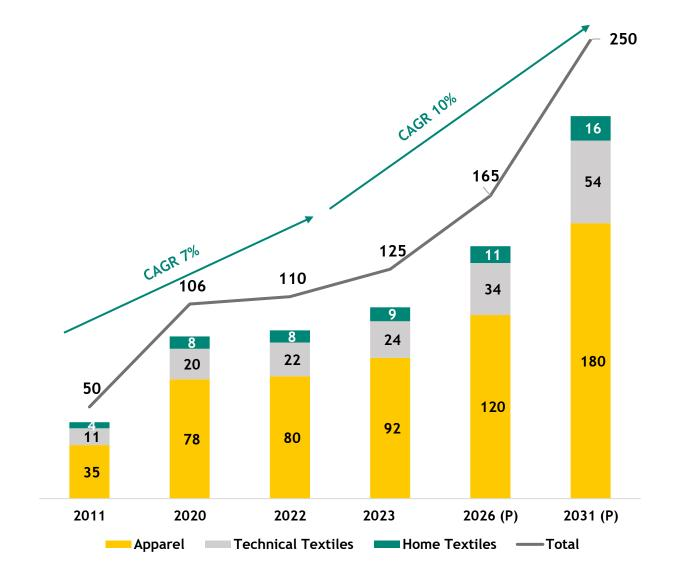
India's Domestic Industry Overview





India's domestic textile & apparel has grown from US\$ 50 bn in 2010-11 to US\$ 110 bn in 2022, registering a growth of 7% CAGR.

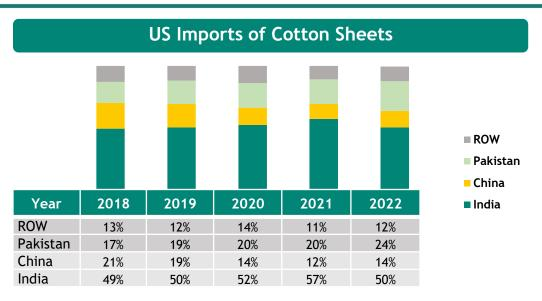
The market is further expected to grow at 10% CAGR from 2021-22 to reach US\$ 250 bn. by 2030-31.



Data Source: Wazir Analysis

INDIA's share in US Market

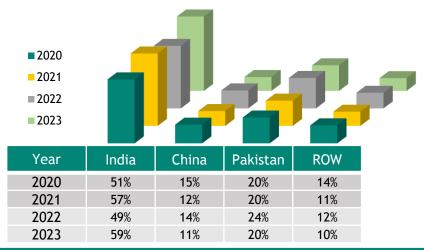




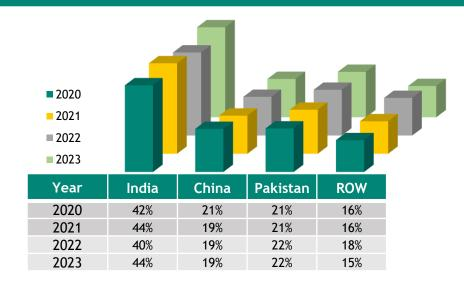
US Imports of Terry Towels ■ ROW Pakistan China ■ India Year 2018 2019 2020 2021 2022 ROW 16% 16% 16% 16% 18% Pakistan 22% 20% 21% 21% 21% China 25% 24% 21% 19% 19% India 39% 39% 41% 42% 44%

Source: OTEXA, US Imports

Y-o-Y comparison on US Cotton Sheets Imports for Jan-Nov



Y-o-Y comparison on US Terry Towel Imports for Jan-Nov









Quarterly Highlights (P&L)



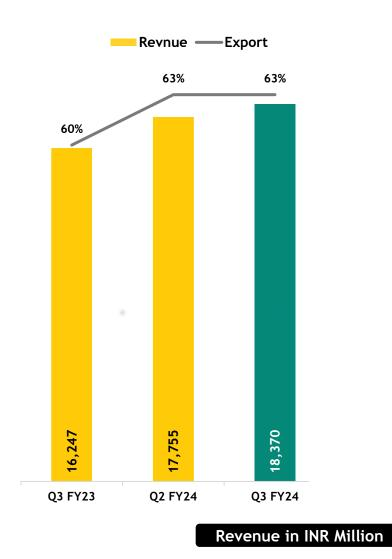
				Figures in INR Milli	on except EPS
Particulars	Q3 FY24	Q3 FY23	Y-o-Y Change	Q2 FY24	Q-o-Q Change
Total Income	18,370	16,247	13.07%	17,755	3.46%
EBITDA	2,732	2,790	-2.08%	2,540	7.56%
Depreciation	893	777	14.93%	881	1.36%
Finance Cost	400	180	122.22%	342	16.96%
Profit before tax *	1,439	1,833	-21.49%	1,678	-14.24%
Net Profit	1,074	1,420	-24.37%	1,277	-15.90%
Cash Profit	1,967	2,198	-10.51%	2,158	-8.85%
EPS	0.21	0.28	-25.00%	0.25	-16.00%

^{*} Profit before tax includes exceptional item (gain) of INR 360.50 million in Q2 FY24

Quarterly Margins (P&L)







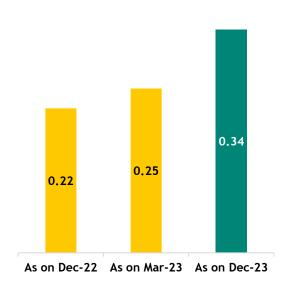


Quarterly Highlights (B/S)

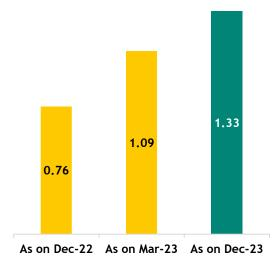


Particulars	As on Dec-23	As on Dec-22	As on Mar-23
Net Worth	42,484	39,280	41,258
Short Term Loans	6,238	6,370	5,519
Long Term Loans	12,820	6,097	8,222
Gross Debt	19,057	12,567	13,741
Cash & Cash Equivalents	4,493	4,001	3,516
Net Debt	14,564	8,466	10,225
Total Assets	74,029	62,005	67,132

NET DEBT/ EQUITY (in times)



NET DEBT/ EBITDA (in times)



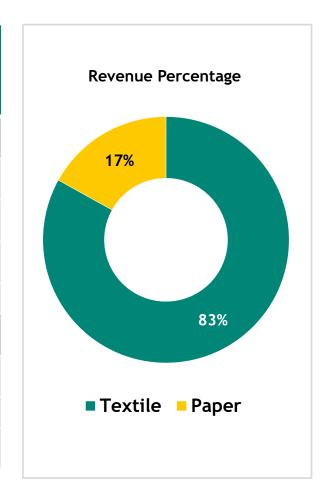
Figures in INR Million

Net Debt/ EBITDA - are computed on trailing twelve month basis

Segment Highlights (P&L)



Particulars	Q3 FY24	Q3 FY23	Y-o-Y Change	9MFY24	9MFY23	Y-o-Y Change
Textile						
Revenue	15,143	12,792	18.38%	41,860	37,000	13.14%
EBIT	1,098	1238	-11.34%	3,390	2,289	48.08%
EBIT Margin	7.2%	9.7%	-243 Bps	8.1%	6.2%	191 Bps
Paper						
Revenue	3,089	3,392	-8.93%	8,653	10,041	-13.87%
EBIT	741	1,006	-26.31%	2,198	2,959	-25.71%
EBIT Margin	24.0%	29.7%	-566 Bps	25.4%	29.5%	-405 Bps



Figures in INR Million





SUMMARY OF FINANCIAL STATEMENTS

Historical P&L Statement



Particulars	FY20	FY21	FY22	FY23	9MFY24
Total Income	47,240	45,353	69,415	62,913	50,907
EBITDA	8,653	8,270	15,100	9,418	7,665
Depreciation	3,333	3,365	3326	3,102	2,648
EBIT	5,320	4,905	11,774	6,316	5,377
Finance cost	1,108	720	857	773	1,056
Profit before tax	4,212	4,451	10,917	5,543	4,321
Tax	794	994	2,767	1,324	1,067
Profit after tax	3,418	3,457	8,150	4,219	3,254
EPS (Actuals)	0.67	0.68	1.63	0.84	0.65
Cash Profit	6,751	6,822	11,224	7,321	5,902

Recent performance and growth

- ✓ Total Revenue for the 9MFY24 stood at INR 50,907 Mn with sales growth of 7.8 % as compared to 9MFY23 owing to primarily the increase in demand.
- ✓ PBT has increased by 8.4 % Y-o-Y in 9MFY24 due to decrease in input prices & demand scenario.
- ✓ EBITDA Margin stood at 15.1 % in 9MFY24.
- ✓ EPS has increased by 6.6 % in 9MFY24.

Margin improvement initiatives

- ✓ Developing new differentiated and innovative products leveraging consumer sentiments and behavior to earn premium.
- ✓ Catering to luxury, fashion accents, & sports segments.
- ✓ Increasing capacity utilization of plants through digitization of processes and adopting lean practices.

Figures in INR Million

Historical Balance Sheet

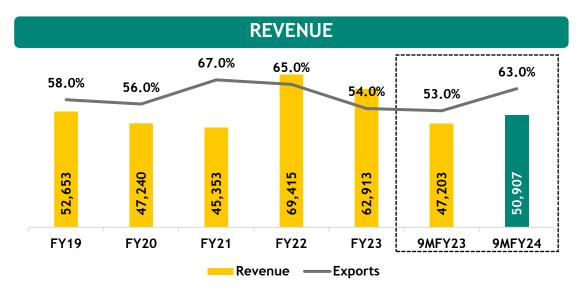


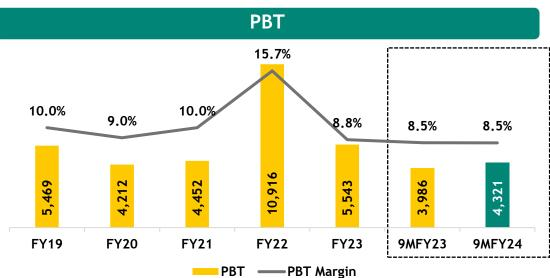
Particulars	As on March 31, 2020	As on March 31, 2021	As on March 31, 2022	As on March 31, 2023	As on December 31, 2023
CAPITAL AND LIABILITIES					
Capital	5,096	5,096	5,096	5,096	5,096
Reserves and surplus	24,573	28,070	32,876	36,162	37,383
Borrowings	19,518	15,355	15,706	13,741	18,655
Deferred tax liabilities	3,367	3,208	3,039	3,003	3,037
Other liabilities and provisions	4,630	5,813	7,590	9,130	9,859
TOTAL	57,184	57,542	64,307	67,132	74,030
ASSETS					
Cash and cash equivalents	3,183	984	2,520	1,134	1,000
Balances with bank	190	139	214	2,383	3,493
Inventory	9,120	10,083	12,904	10,343	12,451
Trade receivables	2,785	4,545	5,285	2,720	4,904
Property, plant & equipment	35,734	36,979	36,202	39,638	44,788
Other assets	6,172	4,812	7,182	10,914	7,39
TOTAL	57,184	57,542	64,307	67,132	74,030

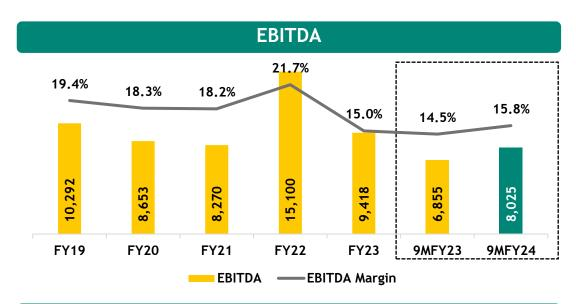
Figures in INR Million

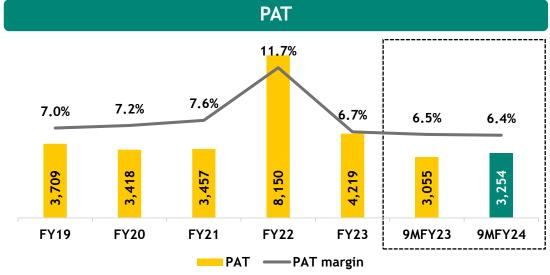
Financial Performance











Ratios Summary



Туре	Parameters	FY20	FY22	FY22	FY23	9MFY24
	Net Debt/Equity	0.54	0.34	0.34	0.25	0.34
Solvency Ratios	Net Debt/EBITDA	1.87	0.86	0.86	1.09	1.33
	Interest Coverage Ratio	7.81	17.62	17.62	12.17	8.60
Operational Ratios	Current ratio	1.04	1.25	1.25	1.35	1.56
	Fixed asset turnover	1.30	1.89	1.89	1.44	1.45
	Inventory days	71	68	68	60	69
	Debtor days	22	28	28	16	27
Return Ratios	ROE	11.5%	21.5%	21.5%	10.2%	10.5%
	ROCE	10.8%	21.9%	21.9%	11.5%	11.6%

Net Debt/ $\ensuremath{\mathsf{EBITDA}}$, $\ensuremath{\mathsf{ROE}}$ & $\ensuremath{\mathsf{ROCE}}$ - are computed on trailing twelve month basis

Segment Overview



Textiles

Paper

Largest Player in terms of Terry Towel Capacity & One of the largest players in Home Textile Space in India



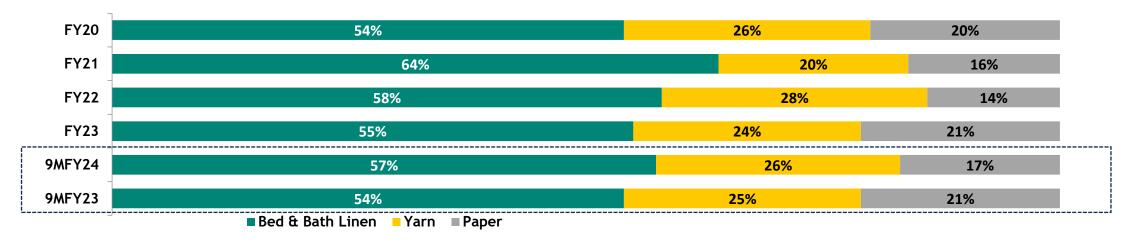




Highest Operating Margin among Key Listed Players in India



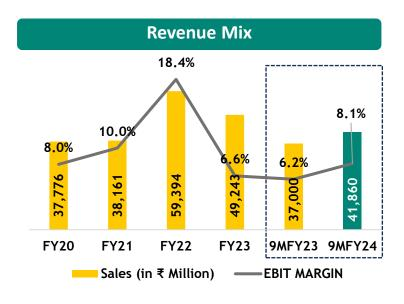
Revenue Split between segments

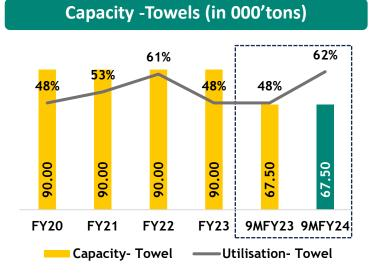


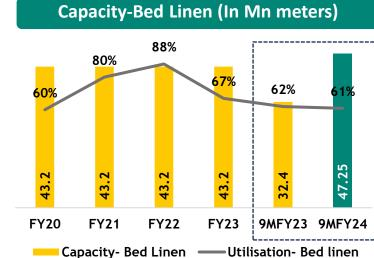
Segmental Performance Annual



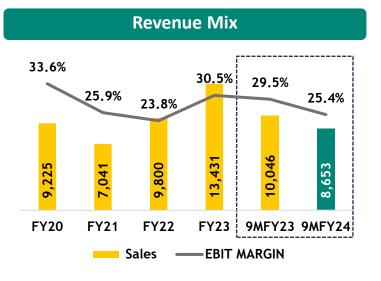
Textiles

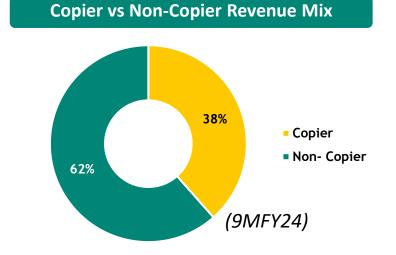


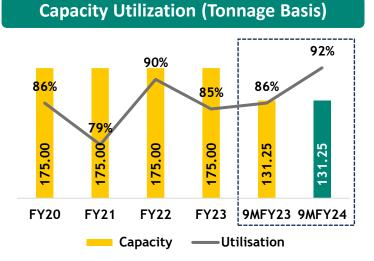




Paper













Environment Friendly Entity



Zero liquid discharge

- Around 95% Water Recovery, and 15% less water consumption than benchmark of 50 meter/cubic per ton in Paper business.
- Recovery of 2,800+ million liters of water annually.

Trees

• 8100+ trees are saved on daily basis by using Agro Waste (wheat straw & sugarcane waste).

CO2 Emission

 Certified by Carbon Footprint for releasing Approx. 58% less emission of Co2/kg with use of wheat straw paper vs wood pulp.



Water

 Cleaning of Narmada river every quarter in order to provide clean water and area to the locals resulting removal of 100 MT waste over period of 3 years.

Energy

Having capacity of 28.4 MW Solar Power Plant.
Proposed to increase this capacity by 12.5 MW.

Green Belt

- Over 1 Million trees planted to reduce the impact of climate change.
- Endeavoring to take the number of trees planted to 1.5 Million trees by 2025

Committed towards Social Cause



Uplifting the differently abled

- Impacting 10,000+ youths through short/long term skill development through Takshashila Academy.
- Sponsored education of 900+ students and supply of books provided to more than 10,000 children.

Opportunities for Farmers

- Motivated farmers to sell wheat straw waste and prevented it from burning in open fields.
- Village cluster adoption 200 Villages & More than 26,500 hectares of land and 17,400+ farmers impacted

Women Empowerment

- Impacted 11k+ women through health & hygiene initiatives.
- Sewing centers in 5 villages providing handicraft training and impacting **280+ families** through our Hastkala initiative.

Promoting healthy lifestyle

- Refuse single use plastic awareness to 5,000+ families.
- **Build toilets for 2,000+ individuals** to discourage open defecation and in couple of **Government Schools**.
- Provision of drinking water facilities to 18,500+ people

Medical Facilities

- Mega Medical Camps & Mobile dispensaries covering 3 lakh+ members.
- Madhuban Hospital providing affordable healthcare services to 18,000+ families.
- 13,000+ patients provided with ophthalmologist services.



Initiatives towards Society







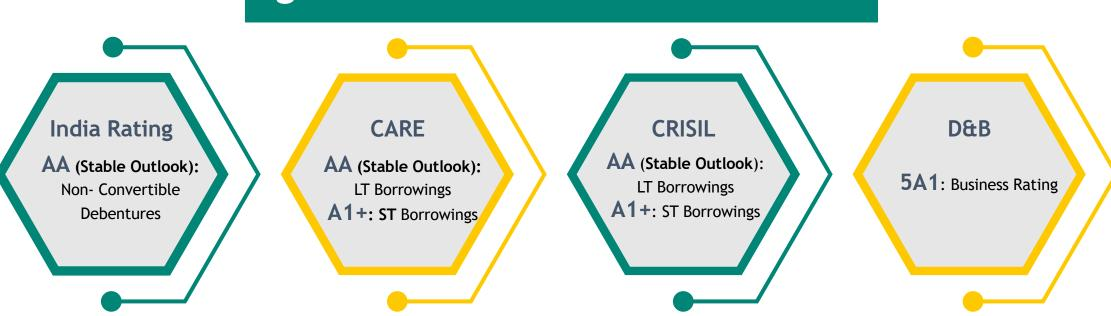
Efficient Corporate Governance



National Award for Excellence in Corporate Governance

2 times stood among the Top 25 Indian Corporates adopting Good Corporate Governance

3 times National Recognition for Good Corporate Governance





THANK YOU



GET IN TOUCH

Investor Relations, Trident Limited

Tel: +91 161 5039 999 Fax: +91 161 5039 900

Email: corp.relations@tridentindia.com

Visit us @ www.tridentindia.com







