Pitti Engineering Limited

(Formerly Pitti Laminations Limited) ISO 9001:2015 ISO 14001:2015 www.pitti.in



February 14, 2023

To BSE Ltd Floor 25, P J Towers, Dalal Street Mumbai – 400 001 To National Stock Exchange of India Limited Exchange Plaza, Bandra Kurla Complex Bandra (E), Mumbai – 400 051

Scrip Code: 513519

Scrip Code: PITTIENG

Dear Sirs,

Sub: Investor Presentation - Financial Results for the quarter and nine-months ended December 31, 2022

We enclose a copy of the Investor Presentation with regard to the Company's Unaudited Financial Results for the quarter and nine-months ended December 31, 2022.

Thanking you,

Yours faithfully, For Pitti Engineering Limited

Mary Monica Braganza Company Secretary & Compliance Officer FCS:5532

CIN: L29253TG1983PLC004141

Registered Office

6-3-648/401, 4th Floor Padmaja Landmark, Somajiguda Hyderabad – 500 082 Telangana, India T: +91 40 2331 2774 / 2331 2770 F: +91 40 2339 3985 info@pitti.in



Pitti Engineering Limited

INVESTOR PRESENTATION

Q3 - FY23

Disclaimer

This presentation has been prepared by the Company based on information and data which the Company considers reliable, but the Company makes no representation or warranty, express or implied, whatsoever, and no reliance shall be placed on, the truth, accuracy, completeness, fairness and reasonableness of the contents of this Presentation.

Certain matters discussed in this presentation may contain statements regarding the Company's market opportunity and business prospects that are individually and collectively forward-looking statements. Such forward looking statements are not guarantees for future performance and or subject to known and unknown risks, uncertainties, and assumptions that are difficult to predict.

These risks and uncertainties include but are not limited to, performance of the Indian economy and of the economies of various international markets, the performance of the industry in India and worldwide, competition, the Company's ability to successfully implement its strategy, Company's future levels of growth and expansion, technological implementation, changes and advancements, changes in revenue, income or cash flows, withdrawal of governmental fiscal incentives, the Company's market preferences and its exposure to market risks, as well as other risks.

Management Commentary



Pitti Engineering Limited had a positive financial growth in the Q3 FY2023.

The Company has recorded a net profit of ₹ 12.13 crore indicating a year-on year growth by 4.57% against a revenue of ₹ 239.08 crore.

Our EBITDA recorded 13.24% year-on-year growth.

The construction of new sheds and other expansion related work is on track and we expect to meet our earlier announced deadline of completion of the capex by the end of Q2FY24.

Steps taken to reduce working capital requirements by inventory optimization have started yielding tangible benefits

We as a Company have developed laminations which serve dual purpose of power generation and water pumping. It is because of our sincere service to our customers that we also bagged prestigious order for making shafts.

The demand outlook for FY24 remains strong and we expect to post about 20% volume growth next year.



PITTÍ

Sectoral update

Pitti Engeneering Limited

4 @2022

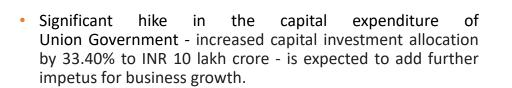
Key macroeconomic indicators

- Indian economy is projected to have grown by 7% in FY23 and is expected to grow to 6.4% in FY24.
- Inflation is now moderating, coming down from record high levels witnessed at the beginning of 2022.
- Consumer demand and industrial output is gradually recovering. However, rising input costs remain a challenge to overcome.
- High frequency indicators such as GST collections, power consumptions, railway freight and air traffic are growing significantly.





Budget Highlights



- The highest ever capital outlay of Rs 2.4 lakh crore for the Indian Railways will benefit our business both directly and indirectly.
- The Production Linked Initiative (PLI) Scheme for domestic production of specialty steel with an outlay of ₹6,322 crore is approved by the Indian government and will take effect in FY23–24.







PITTI ENGINEERING LIMITED

PITTI

Quarterly highlights

- ✓ Revenue of ₹ 239.08 Crores in Q3FY23 down by 9.94% on YoY basis
- ✓ EBDITA of ₹ 38.82 Crores in Q3FY23- up by 13.24% on YoY basis
- ✓ PAT of ₹ 12.13 Crores in Q3FY23- up by 4.57% on YoY basis

Revenue de-growth in absolute terms during the quarter is on account of softening of raw material costs, while we have growth in sales volumes on YoY basis to 9,150 MT as compared to 8,542 MT in Q3FY22

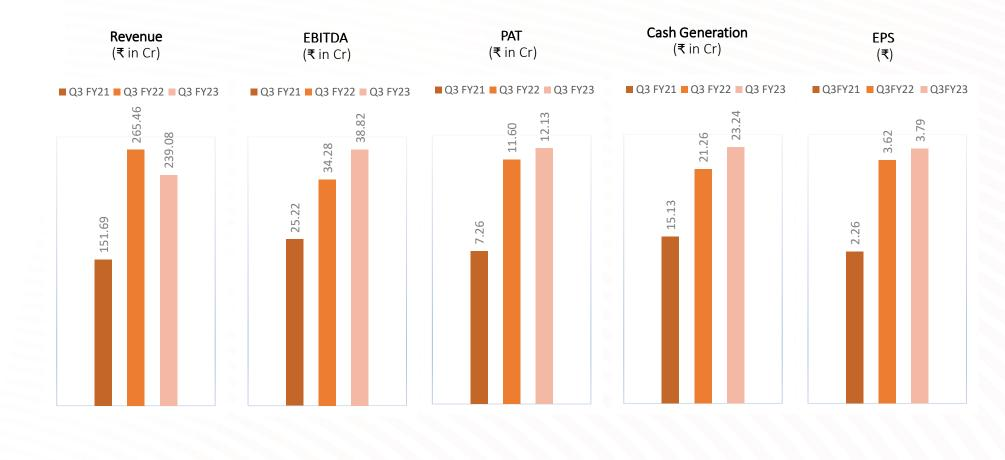
Q3 - Key performance indicators



Particulars	Revenue	EBITDA	PAT
Q3 FY23	239.08	38.82	12.13
Q3 FY22	265.46	34.28	11.60
Year-on-Year	(9.94)%	13.24%	4.57%
Q3 FY21	151.69	25.22	7.26

PITT

Q3 - Key performance indicators



PITTI

Q3 - Performance snapshot

Particulars Q3 FY23 Q3 FY22 **YoY change** Q3 FY21 Revenue from operations 237.96 264.83 151.32 (10.15)% Other income 1.12 0.63 77.78% 0.37 **Total Income / Revenue** 239.08 265.46 (9.94)% 151.69 RM consumed & Change in 193.92 (17.99)% 96.90 159.04 Inventory **Employee costs** 21.69 19.70 10.10% 16.02 Consumables 3.06 4.86 (37.01)% 2.99 Power & Fuel 2.49 1.84 34.84% 1.75 8.44 Other expenses 12.86 10.23 33.33% EBITDA excl. other income 34.28 38.82 13.24% 25.22 EBITDA / tonne (₹) 42,428 40,128 5.73% 37,786

Q3 - Performance snapshot

Particulars Q3 FY23 Q3 FY22 **YoY change** Q3 FY21 EBITDA excl. other income 38.82 34.28 13.24% 25.22 Other income 1.12 0.63 77.78% 0.37 11.99 9.88 21.36% Finance costs 7.68 Depreciation and amortisation 11.00 9.43 16.65% 7.79 4.82 Tax expenses 4.00 20.50% 2.86 PAT 12.13 11.60 4.57% 7.26 Other Comprehensive Income 0.11 0.23 (52.17)% 0.08 Total Comprehensive Income 11.83 12.24 3.47% 7.34 Earnings per share (₹) 3.79 3.62 4.68% 2.26

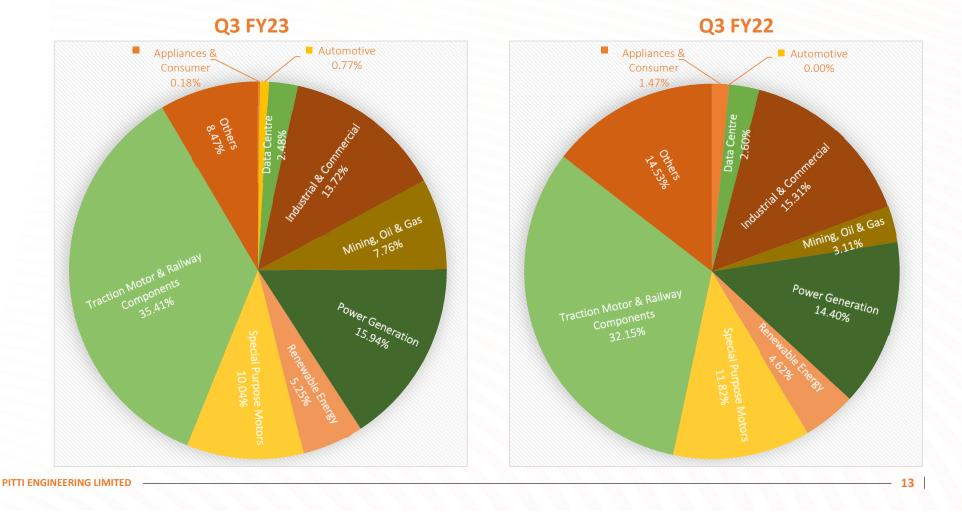
Q3 - Operational highlights

Annual Capacity as at the quarter end	Q3 FY23	Q3 FY22	YoY Change	Q3 FY21
Sheet Metal – MTs	50,200	41,000	22.44%	36,000
Machining - Hours	4,03,200	3,77,196	6.89%	3,62,800
Capacity utilisation for the quarter				
Sheet Metal	66.25%	83.90%	NA	80.62%
Machining	85.35%	95.20%	NA	85.35%
Sales in MT for the quarter				
Loose laminations	2,501	2,719	(8.02)%	1,802
Assembled & Valued-added	6,649	5,823	14.19%	4,872
Total	9,150	8,542	7.12%	6,674
Sales Realization / EBITDA				
Blended Sales Realization (₹ per MT)	2,60,065	3,10,036	(16.12)%	2,26,733
Blended EBIDTA (₹ per MT)	42,428	40,128	5.73%	37,786

The lower blended sales realization during Q3FY23, as compared to Q3FY22 is on account of softening of raw material costs

PITTI ENGINEERING LIMITED

Q3 - End-user application revenue breakup



PITTI

Q3 - End-user application revenue breakup

Q3 FY23 Q3 FY22 % of Revenue % of Revenue **Applications Revenue** Revenue Appliances & Consumer 0.43 0.18 3.89 1.47 Automotive 1.83 0.77 Data Centre 5.92 2.48 6.91 2.60 Industrial & Commercial 32.79 13.72 40.64 15.31 Mining, Oil & Gas 18.56 7.76 8.25 3.11 **Power Generation** 38.11 15.94 38.22 14.40 Renewable Energy 12.54 5.25 12.26 4.62 **Special Purpose Motors** 24.00 10.04 31.39 11.82 Traction Motor & Railway Components 84.65 35.41 85.34 32.15 Others 20.25 8.47 38.56 14.53 **Grand Total** 239.08 100% 265.46 100% 14 PITTI ENGINEERING LIMITED

PITTI

9M FY23 highlights

- ✓ Revenue of ₹ 854.67 Crores for 9M FY23 up by 24.99% on YoY basis
- ✓ EBDITA of ₹ 110.83 Crores for 9M FY23 up by 13.93% on YoY basis
- ✓ PAT of ₹ 33.99 Crores for 9M FY23 up by 5.85% on YoY basis



9M - Key performance indicators

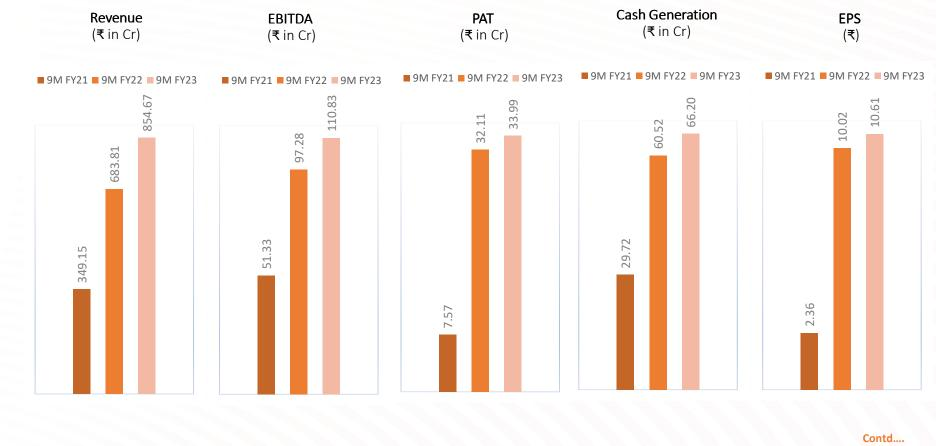


(₹ in Cr)

PITT

Particulars	Revenue	EBITDA	PAT
9M FY23	854.67	110.83	33.99
9M FY22	683.81	97.28	32.11
Year-on-Year	24.99%	13.93%	5.85%
9M Q3 FY21	349.15	51.33	7.57

9M - Key performance indicators



ΡΙΤΤΙ

9M - Key performance indicators

Working Capital Days **DE Ratio** ■ 9MFY21 ■ 9MFY22 ■ 9MFY22 ■ 9M FY21 ■ 9M FY22 ■ 9M FY23 152 1.111.1192 73 0.96

PITTI EN

0

PJ7

9M - Performance snapshot

Particulars 9M FY23 9M FY22 YoY change 9M FY21 Revenue from operations 682.44 347.82 852.67 24.94% Other income 1.37 2.00 45.99% 1.33 **Total Income / Revenue** 854.67 683.81 24.99% 349.15 RM consumed & Change in 613.33 478.42 223.68 28.20% Inventory Employee costs 66.26 58.18 13.89% 38.90 Consumables 13.10 13.37 7.12 (2.04)% Power & Fuel 7.77 5.93 31.13% 4.35 29.26 22.44 Other expenses 41.38 41.42% EBITDA excl. other income 97.28 110.83 13.93% 51.33 34,788 EBITDA / tonne (₹) 41,501 41,749 (0.60)%

PITTÍ

9M - Performance snapshot

Particulars 9M FY23 9M FY22 YoY change 9M FY21 EBITDA excl. other income 110.83 97.28 13.93% 51.33 Other income 2.00 1.37 45.99% 1.33 34.73 27.31 27.17% 20.49 Finance costs Depreciation and amortisation 31.89 21.92 27.73 15.00% Tax expenses 12.22 11.50 6.26% 2.68 PAT 33.99 32.11 5.85% 7.57 Other Comprehensive Income 0.32 0.68 (52.94)% 0.23 Total Comprehensive Income 34.31 32.79 4.64% 7.80 Earnings per share (₹) 10.61 10.02 5.89% 2.36

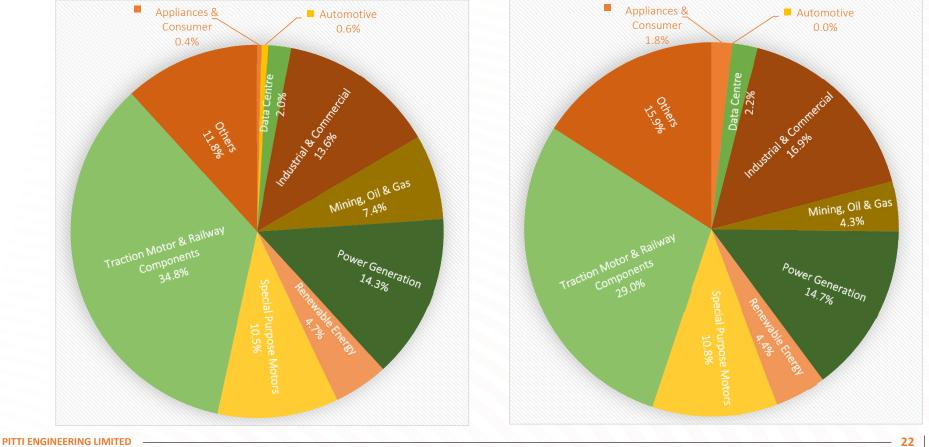
9M - Operational highlights

Annual Capacity as at the 9M	9M FY23	9M FY22	YoY change	9M FY21
Sheet Metal – MTs	50,200	41,000	22.44%	36,00
Machining – Hours	4,03,200	3,77,196	6.89%	3,62,80
Capacity utilisation for the 9M				
Sheet Metal	70.39%	77.02%	NA	55.95%
Machining	82.21%	88.25%	NA	69.92%
Sales in MT for the 9M				
Loose laminations	6,824	7,062	(3.37)%	4,08
Assembled & Valued-added	19,882	16,236	22.46%	10,66
Total	26,706	23,298	14.63%	14,75
Sales Realization / EBITDA				
Blended Sales Realization (₹ per MT)	3,19,281	2,92,916	9.00%	2,35,73
Blended EBIDTA (₹ per MT)	41,501	41,749	(0.60)%	34,78

9M - End-user application revenue breakup

9M - FY23

9M - FY22



PITT

9M - End-user application revenue breakup

(₹ in Cr) 9M - FY23 9M - FY22 **Applications** % of Revenue % of Revenue Revenue Revenue Appliances & Consumer 3.35 0.39% 12.32 1.80% 4.80 0.56% Automotive 16.86 Data Centre 1.97% 14.87 2.17% Industrial & Commercial 116.60 13.64% 115.49 16.89% Mining, Oil & Gas 62.83 7.35% 29.19 4.27% 122.13 Power Generation 14.29% 100.62 14.71% **Renewable Energy** 40.46 4.73% 30.40 4.45% **Special Purpose Motors** 89.56 10.48% 73.98 10.82% Traction Motor & Railway 297.51 34.81% 198.06 28.96% Components Others 100.57 11.77% 108.88 15.92% **Grand Total** 854.67 100.00% 683.81 100.00% 23 PITTI ENGINEERING LIMITED



Corporate overview

Delivering engineering excellence

As one of the leading engineering companies, we focused are on manufacturing value-added and assembled components through machining and lamination process for downstream several industries in India and international markets.

One of the

Largest

Manufacturers and exporters of electrical laminations in India

A leading supplier

To all motor manufacturers in India

One of the

Market leader

of assemblies for large alternators and motors in India

Unique product offerings

Assembled stators & rotors, machined castings, machined fabricated parts, shafts, tools & fixtures

		(m)
Financial	Operational	Sustainable
20.51% *5-year CAGR Revenue	3 State-of-the-art manufacturing plants	Vertically integrated Manufacturing process
19.43% *5-year CAGR EBITDA	11 Countries of export presence	Diverse Product portfolio catering to several downstream industries
35.69% *5-year CAGR PAT	₹ 565.34 Cr Revenue from domestic operations ₹ 289.33 Cr Revenue from exports	Long term relationship Customers & Vendors
25.48% *5-year CAGR Cash Generation	₹ 824 Cr Order book as on Dec 31, 2022	0.96 Debt/ Equity As on Dec 31, 2022

Focused on the long-term

PITTI ENGINEERING LIMITED

- 26

Industries we serve



Appliances

Hydro generations

Pumps

Cement

Lift irrigations

Passenger rail





Medical equipment

Steel







Minning



Sugar



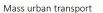
DG sets

Dana la c





Electrical vehicle motor



Other industries



Freight rail

Ð.



Wind mill



Thermal power









Serving leading brands

0

PITT

Contact us

For further information visit www.pitti.in

PITTI ENGINEERING LIMITED

(Formerly Pitti Laminations Limited)

6-3-648/401, 4th Floor, Padmaja Landmark, Somajiguda Hyderabad 500082. Telangana , India. T:+91 40 2331 2774 / 2331 2770 F:+91 40 2339 3985 Email: info@pitti.in Website: www.pitti.in CIN: L29253TG1983PLC004141 Mr. M Pavan Kumar Chief Financial Officer

Mr. CS Rama Naidu Intellect PR Mobile: +91 99202 09623 Email: rama@intellectpr.com



PITTI ENGINEERING LIMITED

