

KAMDHENU VENTURES LIMITED

Regd. Off.: 2nd Floor, Building No. 9A, DLF Cyber City, Phase-III, Gurugram, Haryana - 122002 (India)

KVL/SEC/2024-25/18 Date: 7th May, 2024

To,
The Manager- Listing
National Stock Exchange of India Limited,
Exchange Plaza, BandraKurla Complex,
Bandra (E), Mumbai-400 051
NSE Symbol: KAMOPAINTS

To,
The Manager- Listing
BSE Limited,
PhirozeJeejeebhoy Towers,
Dalal Street, Mumbai- 400 001
BSE Scrip Code: 543747

Sub: Investor Presentation - May, 2024.

Dear Sir/ Madam,

Pursuant to Regulation 30 of SEBI (Listing Obligations and Disclosure Requirements) Regulations, 2015, please find attached herewith Investor Presentation - May, 2024, of the Company.

We request you to kindly take the same on records.

Thanking you,

Yours faithfully,

For Kamdhenu Ventures Limited

Nitin Misra, Company Secretary & Compliance Officer

Encl: as above.

E-mail: cs@kamdhenupaints.com Website: www.kamdhenupaints.com CIN: L51909HR2019PLC089207 Phone: 0124 4604500



Safe Harbor



This presentation and the accompanying slides (the "Presentation"), which have been prepared by **Kamdhenu Ventures Limited** (the "Company"), have been prepared solely for information purposes and do not constitute any offer, recommendation or invitation to purchase or subscribe for any securities, and shall not form the basis or be relied on in connection with any contract or binding commitment what so ever. No offering of securities of the Company will be made except by means of a statutory offering document containing detailed information about the Company.

This Presentation has been prepared by the Company based on information and data which the Company considers reliable, but the Company makes no representation or warranty, express or implied, whatsoever, and no reliance shall be placed on, the truth, accuracy, completeness, fairness and reasonableness of the contents of this Presentation. This Presentation may not be all inclusive and may not contain all of the information that you may consider material. Any liability in respect of the contents of, or any omission from, this Presentation is expressly excluded

Certain matters discussed in this Presentation may contain statements regarding the Company's market opportunity and business prospects that are individually and collectively forward-looking statements. Such forward-looking statements are not guarantees of future performance and are subject to known and unknown risks, uncertainties and assumptions that are difficult to predict. These risks and uncertainties include, but are not limited to, the performance of the Indian economy and of the economies of various international markets, the performance of the industry in India and world-wide, competition, the company's ability to successfully implement its strategy, the Company's future levels of growth and expansion, technological implementation, changes and advancements, changes in revenue, income or cash flows, the Company's market preferences and its exposure to market risks, as well as other risks. The Company's actual results, levels of activity, performance or achievements could differ materially and adversely from results expressed in or implied by this Presentation. The Company assumes no obligation to update any forward-looking information contained in this Presentation. Any forward-looking statements and projections made by third parties included in this Presentation are not adopted by the Company and the Company is not responsible for such third party statements and projections.

Kamdhenu Paints - Leading Brand in Indian Decorative Paints Segment





2008 - set up its own unit for manufacturing of decorative Paints under its flagship brand



Amongst the **Top Paints Company** in India



Own Capacity: 36,000 KL p.a. with Sales Potential of Rs. 450 crores Range of Premium & Regular Products



Outsourcing: 50,000 KL p.a. with Sales Potential of Rs. 150 crores Range of Economy Products



- Exterior & Interior Emulsions
- Water based primers
- Wood Finishes
- Textured & Designer Paints
- Construction Chemicals



SKUs

40+ SKUs across **10+** product categories



Dealers

~4,300+ dealers associated with the company



Painters

20,000+ Registered painters of **which 5,000+** are painters actively procuring



Sales Depots

34 Sales Depots across the country



QIB:

Funds raised to the tune of Rs. 65.25 crores in May 2023

Extensive Product Portfolio



Diversified and Eco-friendly Product Portfolio

Premium Exterior Emulsions



Weather Supreme Advance Shyne



Weather Supreme



Weather Classic Max



Weather Classic

Premium Interior Emulsions



Kamo Hi Sheen



Velvety



Sheen n Shine



Kamorich

Premium Dual Emulsions



Kamodual Luxury



Kamodual Platinum



Kamodual Premium



Kamodual Gold

Extensive Product Portfolio



Diversified and Eco-friendly Product Portfolio

Economical Emulsions



Kamoshield Exterior



Kamosilky Interior



Kamostar Exterior



Kamostar Interior

Under Coats



Kamo Damp Proof Advance



Interior Primer



Exterior Primer



Dual Primer

Putty



Kamoguard Acrylic Putty



Kamocare Putty



Kamostar Water Proof Putty



Kamoplast Putty

Extensive Product Portfolio



Diversified and Eco-friendly Product Portfolio

Specialized Coatings



Kamo Glitter



Stainers



MACHINE COLORANTS
SILVER SERIES

Colorant



Floor Coat

Construction Chemicals



Kamocrete CRP



Kamofin 2K



Kamoproof ALW



Kamo Shora Seal

Wood Coatings



Kamwood Melamine



Kamwood NC Sanding Sealer



Kamowood PU

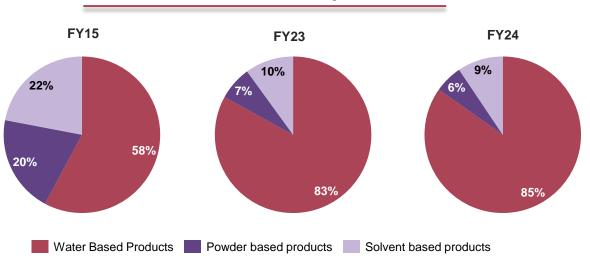


Kamoclear Lacquer

Focused on Premiumization of Portfolio







Average Selling price per KG/Ltr



Entry strategy in initial years focused on affordable variants like powder-based paints, putty, distempers etc. to first gain the confidence and loyalty of the dealer & painter network After having achieved rapid growth and a good base and with dealer relationships cemented, the brand decided to prioritize premium offerings, gradually reducing the low-priced dealers to focus on premium dealers

With renewed focus on premium products, innovative ideas such as designer galleries, rewarding schemes & incentives and a refreshed branding & advertisement campaign, the company has been able to achieve 43% share of premium products and increased the dealer count to 4,300+

Reducing Low-Priced Products to Focus on Premium Products

Well-Entrenched and Highly Incentivized Dealer Network





Strong Relationship with Dealers



Target linked incentives in form of gifts-in-kind, gift vouchers, coupons



Best-in-class dealer margins on all products of paints products



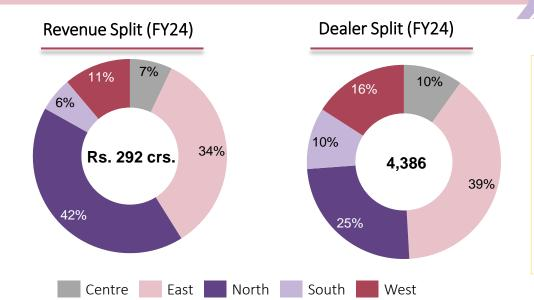
An annual awards program to appreciate and encourage of healthy competition amongst the dealers



Company sponsored trips to domestic and overseas tourist circuits



Invitation to company's cultural events, get-togethers etc.



- Kamdhenu's sales are more concentrated in North & East India owing to a denser older dealer base in the region
- The current dealer proportion in other regions is higher than the revenue contribution of these regions, providing scope for significant volume expansion in the future on existing investments

Penetration can be easily tripled in 5 years

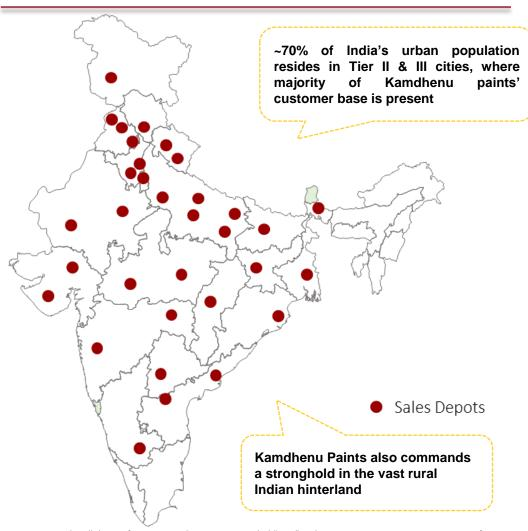
- Current scale at 4,300+ dealers out of 50,000+ dealers in India
- Penetration can be easily tripled in 5 years through new dealers across regions
- > Better understanding of various mini-markets, presence in all key states and strong track record with existing dealers will drive next phase of dealer addition

A Targeted Dealer Network with a Core Focus on Premium Products

Prominence in India's Emerging Cities



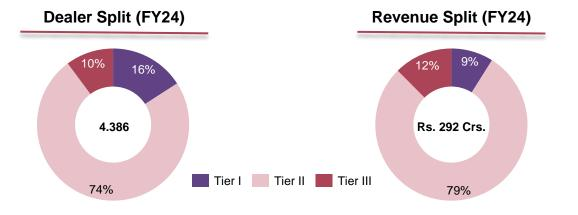
Prominence in Tier I, II & III Cities through 34 Sales Depots



Focused strategy to set base in the smaller Indian towns identifying an underserved gap in the paint industry

Leveraged Group's deep networks through the steel business to attract professional and loyal dealers and painters in these towns, creating a niche market for itself

Kamdhenu commands strong market share in many sections of the North and East markets



Map not to scale. All data, information and maps are provided "as is" without warranty or any representation of accuracy, timelines or completeness.

State-of-the-art Manufacturing Facilities & Infrastructure







Re-aligned capacity at Own Manufacturing plant for Premium and Texture Paint Products





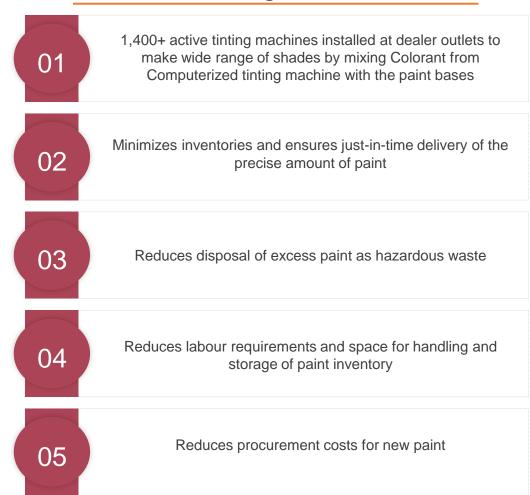
Quality assurance at Outsourced Units by deputing own technical team at the manufacturer's plant





Optimal utilization of the existing capacity coupled with a strong distribution network could result in immediate capture of a significant market share

Robust Tinting Infrastructure



Signed Bollywood Celebrity & Entrepreneur Preity G Zinta as Brand Ambassador









Signed ace Bollywood celebrity and entrepreneur, Preity G Zinta as Brand Ambassador for decorative paints business under the brand name KAMDHENU PAINTS

This collaboration will help enhance the brand's pan-India reach and recall, helping catapult the brand as the preferred consumer choice

Preity G Zinta's inclusion as the Brand Ambassador is set to blend perfectly with the ethos of the brand, aptly representing a modern woman who performs every role seamlessly with her wide appeal across demographics



On her association with Kamdhenu, Preity G Zinta, said, "I am truly excited for my association with Kamdhenu Paints. I am happy to be a part of Kamdhenu family. Kamdhenu Paints is a reputed brand built on the touchstone of quality, integrity and commitment to its customers. There was a lot of common ground given the strong culture of innovation and the constant need to adapt to changing preferences. I look forward to our journey together."

PARTICIPATION OF NOTED CELEBRITIES





Brand Promotions, Event Participation Have Helped Strengthen Dealer Connect & Expand Visibility



Preity G Zinta



Emraan Hashmi



Madhuri Dixit



Kanika Kapoor



Tapsee Pannu



Jacqueline Fernandez



Kangana Ranaut



Malaika Arora



Sonam Kapoor



Dia Mirza



Sonu Nigam



Rakul Preet



Karishma Tanna



Govinda



Kareena Kapoor



Karisma Kapoor



Anil Kapoor



Manushi Chhillar

'TARGET KA BADSHAH'

Mega Paints Event for Dealer & Distributor Awards



Award functions and cultural events on annual basis

Notable celebrity affiliations through brand promotions, event participations help strengthen emotional connect with dealers where relationships were formative













Brand Promotions





Print Media

National Newspaper



THE FINANCIAL EXPRESS

THE ECONOMIC TIMES

Regional Newspaper









Promotional Materials

- Distribution of catalogues
- Brochures & Fan Deck
- Visiting cards for Dealers
- Shop branding
- Sample board, pen, pad, painter tools having branding of Kamdhenu products.



Digital Campaign



 $\label{thm:condition} Kamdhenu \ kamodual \ luxury \ emulsion \ paint is \ |\ Home \ painting \ luxury \ emulsion \ |\ wall \ painting$

4.9K views • 9 months ago

- Social media campaigns to educate consumers about benefit of its products
- Enable people to make the right choice

Brand Promotions





Outdoor Campaigns







Brand Educational Activities

- Dealers & Distributor Meets
- Painters Meets
- Seminars, conferences
- Workshops
- International Trips
- Motivational Sessions

Television Campaign



Strong presence on various
national and regional TV Channels
such as Aajtak, Zee News, Zee
Business, ABP and CNBC Network
through various sponsorships and
advertisement campaigns of
Kamdhenu products

Experienced Board of Directors





Mr. Sunil Kumar Agarwal

Chairman



Mr. Saurabh Agarwal

Managing Director



Mr. Sachin Agarwal

Non-Executive Director



Mr. Ramesh Chand Surana

Independent Director



Mr. Madhusudan Agrawal

Independent Director

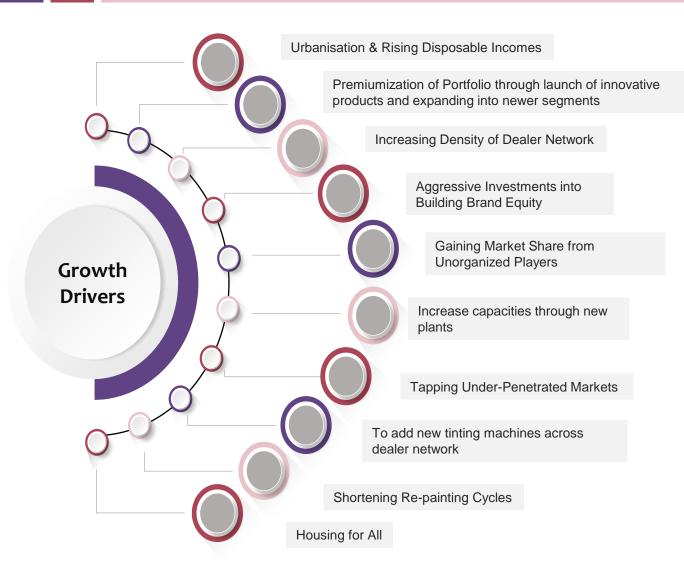


Mrs. Nishal Jain

Independent Director

Growth Strategies & Next 5-year Vision







Expand pan-India visibility through aggressive spend on advertising and promotions



Increase sales penetration in South India by tie up with contract manufacturer



Targeting urban markets through institutional sales



Robust hiring plan, ERP tools and IT-aided distribution infrastructure

DELIVERING VALUE TO SHAREHOLDERS





Kamdhenu Ventures lists on BSE & NSE on 24th January 2023

Benefits of Demerger

- ✓ Better management focus & operational flexibility and facilitate businesses to independently pursue their growth plans through organic / inorganic means
- ✓ Enable both companies to raise necessary funds, invite strategic investors, employ specialized manpower, etc., thereby creating a platform to pursue next level of growth
- ✓ Strengthen, consolidate and stabilize the business of these companies and facilitate further expansion and growth of their respective businesses
- ✓ Facilitate administrative convenience, ensure optimum utilization of various resources and result in significant operational efficiencies
- ✓ Aimed at maximizing shareholder value providing them an opportunity to participate in the business of their choice based on their risk-reward profile

FUNDS RAISED TO THE TUNE OF RS. 65.25 CRS.



- Board of Directors of the Company in their Board meeting held on 25th April 2023, have considered and approved raising funds to the tune of Rs.65.25 crores on allotment of 45 Lakhs Equity Shares of face value of Rs. 5 each, at an Issue Price of Rs. 145/- per Equity Share (including the premium of Rs. 140 per Equity Share), on preferential basis to the following QIBs:
 - Aidos India Fund Limited,
 - · Minerva Emerging Opportunities Fund Limited and
 - Ebene Global Opportunity Fund.
- Each of them have been allotted 15 lakh shares on a preferential basis
- Out of the funds raised, Rs. 57.76 crores have been invested in Kamdhenu Colour and Coatings Limited (KCCL), a wholly owned subsidiary of the company by way of subscription of 57.76 Lakh 0.01% Optionally Convertible Redeemable Preference Shares of FV Rs.10 each at an issue price of Rs.100 per share of KCCL

Objectives

Meeting the Working Capital Requirement of Paint Business

Image Building through aggressive Branding and Marketing of the Paint product

Meeting Capital expenditure by way of Addition of fixed Machineries and tinting machine at dealers counter

Reduction in Guaranteed Emergency Credit Line (GECL) facility loan / working capital debt

Result Highlights - Q4 & FY24



Financials – Kamdhenu Ventures Limited (Cons)

Revenues from Operations	EBITDA	PAT
Rs. 85.1 Crores	Rs. 7.3 Crores	Rs. 4.2 Crores
Revenues from Operations	EBITDA	PAT

Financials – Kamdhenu Colour and Coating Limited

Revenues from Operations	FRITOA PA	
Rs. 85.1 Crores	Rs. 7.4 Crores	Rs. 4.2 Crores
Revenues from Operations	EBITDA	PAT

Profit & Loss Statement (Kamdhenu Ventures Limited - Consolidated)





Particulars	Q4 FY24	Q4 FY23	YoY	FY24	FY23	YoY
Revenue from Operations	85.1	70.8	20%	291.7	259.5	12%
Cost of materials consumed	43.0	32.4		139.2	117.3	
Purchases of stock-in-trade	3.6	13.5		23.8	48.7	
Changes in inventories	0.1	0.6		-3.2	4.3	
Total Raw Material	46.7	46.5		159.8	170.3	
Gross Profit	38.4	24.3	58%	131.9	89.2	48%
GP Margin (%)	45.2%	34.3%		45.2%	34.4%	
Employee Expenses	8.3	6.6		31.4	26.0	
Other Expenses	22.9	17.6		78.1	63.6	
EBITDA	7.3	0.1	NA	22.4	-0.5	NA
EBITDA Margin (%)	8.5%	0.2%		7.7%	-0.2%	
Other Income	0.1	0.2		0.9	0.4	
Depreciation	1.2	1.2		4.6	4.9	
EBIT	6.2	-0.9	NA	18.6	-5.0	NA
EBIT Margin (%)	7.3%	-1.3%		6.4%	-1.9%	
Finance Cost	0.4	1.1		2.7	6.1	
Profit before Tax	5.8	-2.0	NA	15.9	-11.1	NA
PBT Margin (%)	6.8%	-2.8%		5.5%	-4.3%	
Тах	1.6	0.5		2.1	0.2	
Profit After Tax	4.2	-2.5	NA	13.9	-11.3	NA

Balance Sheet (Kamdhenu Ventures Limited - Consolidated)



		(Rs. Crores)
Particulars	Mar-24	Mar-23
Equity		
Equity Share Capital	31.4	13.5
Other Equity	127.9	67.0
Total Equity	159.4	80.5
Non Current Liabilities		
Financial Liabilities		
Borrowings	-	7.7
Lease Liabilities	0.5	0.3
Other Financial Liabilities	6.0	5.1
Provisions	3.8	3.0
Deferred Tax Liabilities (Net)	0.8	1.3
Total Non Current Liabilities	11.1	17.4
Current Liabilities		
Financial Liabilities		
Borrowings	19.7	48.0
Lease Liabilities	0.4	0.8
Trade Payables	70.2	64.0
Other Financial Liabilities	3.0	4.2
Other Current Liabilities	5.7	4.2
Provisions	0.5	0.4
Current Tax Liabilities (Net)	0.7	0.0
Total Current Liabilities	100.1	121.6
Total Equity and Liabilities	270.5	219.5

(Rs. Crores)

Particulars	Mar-23	Mar-23
Non Current assets		
Property, Plant and Equipments	43.6	43.7
Capital Work in Process	0.3	1.0
Right of Use Assets	0.9	1.1
Goodwill	0.0	0.0
Financial Assets		
Loans	-	-
Other Financial Assets	2.8	0.7
Other Non-Current Assets	1.2	0.8
Total Non Current Assets	48.7	47.2
Current Assets		
Inventories	65.5	58.7
Financial Assets		
Trade Receivables	143.9	103.6
Cash and Cash Equivalents	7.7	2.5
Bank Balances	0.8	1.6
Loans	0.6	0.2
Other Financial Assets	0.2	1.7
Other Current Assets	3.0	4.0
Total Current Assets	221.8	172.3
Total Assets	270.5	219.5

Cash Flow Statement (Kamdhenu Ventures Limited - Consolidated)



(Rs. Crores)

		(ns. erores)
Cash Flow Statement	Mar-24	Mar-23
Net Profit Before Tax	15.9	-11.1
Adjustments for: Non - Cash Items / Other Investment or Financial Items	9.8	12.7
Operating profit before working capital changes	25.7	1.6
Changes in working capital	-39.5	-1.3
Cash generated from Operations	-13.8	0.3
Direct taxes paid (net of refund)	-1.7	-0.1
Net Cash from Operating Activities	-15.5	0.2
Net Cash from Investing Activities	-5.5	-3.3
Net Cash from Financing Activities	26.2	-4.4
Net Decrease in Cash and Cash equivalents	5.1	-7.5
Add: Cash & Cash equivalents at the beginning of the period	2.5	10.1
Cash & Cash equivalents at the end of the period	7.7	2.5

Profit & Loss Statement (Kamdhenu Colour and Coating Limited)

1.6

4.2

Tax

Profit After Tax



(Rs. Crores)

NA



0.2

-10.3

2.1

14.2

Particulars	Q4 FY24	Q4 FY23	YoY	FY24	FY23	YoY
Revenue from Operations	85.1	64.7	32%	291.7	250.5	16%
Cost of materials consumed	43.0	32.4		139.2	117.3	
Purchases of stock-in-trade	3.6	7.4		23.8	39.8	
Changes in inventories	0.1	0.6		-3.2	4.3	
Total Raw Material	46.7	40.4		159.8	161.4	
Gross Profit	38.4	24.2	59%	131.9	89.1	48%
GP Margin (%)	45.2%	37.5%		45.2%	35.6%	
Employee Expenses	8.3	6.6		31.4	26.0	
Other Expenses	22.8	17.2		77.4	62.6	
EBITDA	7.4	0.4	1604%	23.1	0.4	5163%
EBITDA Margin (%)	8.6%	0.7%		7.9%	0.2%	
Other Income	0.1	0.2		0.5	0.4	
Depreciation	1.2	1.2		4.6	4.9	
EBIT	6.3	-0.6	NA	19.0	-4.1	NA
EBIT Margin (%)	7.4%	-0.9%		6.5%	-1.6%	
Finance Cost	0.4	1.3		2.7	6.1	
Profit before Tax	5.9	-1.8	NA	16.2	-10.1	NA
PBT Margin (%)	6.9%	-2.8%		5.6%	-4.0%	

NA

0.5

-2.3

Balance Sheet (Kamdhenu Colours and Coatings Limited)



(Rs. Crores)

(Rs. Crores)

		(Rs. Crores)
Particulars	Mar-24	Mar-23
Equity		
Equity Share Capital	0.0	0.0
Other Equity	99.3	85.4
Total Equity	99.4	85.4
Non Current Liabilities		
Financial Liabilities		
Borrowings	57.8	7.7
Lease Liabilities	0.5	0.3
Other Financial Liabilities	6.0	5.1
Provisions	3.8	3.0
Deferred Tax Liabilities (Net)	0.8	1.3
Total Non Current Liabilities	68.8	17.4
Current Liabilities		
Financial Liabilities		
Borrowings	19.7	44.0
Lease Liabilities	0.4	0.8
Trade Payables	70.2	63.9
Other Financial Liabilities	3.0	4.2
Other Current Liabilities	5.7	4.2
Provisions	0.5	0.4
Current Tax Liabilities (Net)	0.7	-
Total Current Liabilities	100.1	117.5
Total Equity and Liabilities	268.3	220.3

Particulars	Mar-24	Mar-23
Non Current assets		
Property, Plant and Equipments	43.6	43.7
Capital Work in Process	0.3	1.0
Right of Use Assets	0.9	1.1
Financial Assets		
Other Financial Assets	1.0	0.6
Other Non-Current Assets	1.1	0.8
Total Non Current Assets	46.9	47.2
Current Assets		
Inventories	65.5	58.7
Financial Assets		
Trade Receivables	143.8	103.5
Cash and Cash Equivalents	7.5	2.5
Bank Balances	0.8	1.6
Loans	0.6	1.3
Other Financial Assets	0.2	1.7
Other Current Assets	2.9	3.9
Total Current Assets	221.4	173.2
Total Assets	268.3	220.3

Cash Flow Statement (Kamdhenu Colours and Coatings Limited)



(Rs. Crores)

		(113: 61 61 63)	
Cash Flow Statement	Mar-24	Mar-23	
Net Profit Before Tax	16.2	-10.1	
Adjustments for: Non - Cash Items / Other Investment or Financial Items	10.2	12.6	
Operating profit before working capital changes	26.4	2.5	
Changes in working capital	-36.5	-2.3	
Cash generated from Operations	-10.1	0.2	
Direct taxes paid (net of refund)	-1.7	-0.1	
Net Cash from Operating Activities	-11.8	0.1	
Net Cash from Investing Activities	-5.9	-3.2	
Net Cash from Financing Activities	22.7	-4.4	
Net Decrease in Cash and Cash equivalents	5.1	-7.5	
Add: Cash & Cash equivalents at the beginning of the period	2.5	10.0	
Cash & Cash equivalents at the end of the period	7.5	2.5	

Historical Profit & Loss Statement of Paints Business



(Rs. Crores)

				(RS. Crores)
Particulars	FY24	FY23	FY22	FY21
Revenue from Operations	291.7	259.5	241.4	202.1
Total Raw Material	159.8	170.3	158.8	141.7
Gross Profit	131.9	89.2	82.6	60.4
GP Margin (%)	45.2%	34.4%	34.2%	29.9%
Employee Expenses	31.4	26.0	23.1	18.1
Other Expenses	78.1	63.6	56.3	46.0
EBITDA	22.4	-0.5	3.2	-3.6
EBITDA Margin (%)	7.7%	-0.2%	1.3%	-1.8%
Other Income	0.9	0.4	0.1	0.3
Depreciation	4.6	4.9	4.6	4.2
EBIT	18.6	-5.0	-1.3	-7.5
EBIT Margin (%)	6.4%	-1.9%	-0.5%	-3.7%
Finance Cost	2.7	6.1	6.4	8.6
Exceptional Item	-	-	5.8	10.0
Profit before Tax	15.9	-11.1	-13.5	-26.2
PBT Margin (%)	5.5%	-4.3%	-5.6%	-12.9%
Tax	2.1	0.2	-0.8	0.0
Profit After Tax	13.9	-11.3	-12.7	-26.2

On Consolidated Basis

Historic Balance Sheet of Paints Business



(Rs. Crores)

				(Rs. Crores)
Particulars	Mar-24	Mar-23	Mar-22	Mar-21
Equity				
Equity Share Capital	31.4	13.5	0.0	0.0
Other Equity	127.9	67.0	95.8	51.4
Total Equity	159.4	80.5	95.8	51.4
Non Current Liabilities				
Financial Liabilities				
Borrowings	0.0	7.7	11.6	-
Lease Liabilities	0.5	0.3	0.9	0.5
Other Financial Liabilities	6.0	5.1	4.3	2.8
Provisions	3.8	3.0	2.5	1.8
Deferred Tax Liabilities (Net)	0.8	1.3	1.1	2.0
Total Non Current Liabilities	11.1	17.4	20.4	7.1
Current Liabilities				
Financial Liabilities				
Borrowings	19.7	48.0	37.7	61.3
Lease Liabilities	0.4	0.8	0.7	0.6
Trade Payables	70.2	64.0	72.8	79.9
Other Financial Liabilities	3.0	4.2	5.9	7.2
Other Current Liabilities	5.7	4.2	3.4	3.4
Provisions	0.5	0.4	0.4	0.2
Current Tax Liabilities (Net)	0.7	0.0	-	-
Total Current Liabilities	100.1	121.6	120.9	152.7
Total Equity and Liabilities	270.5	219.5	237.1	211.2

(Rs. Crores)

Particulars (Rs. Crores)	Mar-24	Mar-23	Mar-22	Mar-21
Non Current assets				
Property, Plant and Equipments	43.6	43.7	43.3	39.5
Capital Work in Process	0.3	1.0	1.0	0.8
Right of Use Assets	0.9	1.1	1.5	1.0
Financial Assets				
Other Financial Assets	2.8	0.7	0.6	0.6
Other Non-Current Assets	1.2	0.8	2.8	1.0
Total Non Current Assets	48.7	47.2	49.2	42.8
Current Assets				
Inventories	65.5	58.7	61.0	50.8
Financial Assets				
Trade Receivables	143.9	103.6	108.2	86.3
Cash and Cash Equivalents	7.7	2.5	10.1	0.1
Bank Balances	0.8	1.6	1.7	1.5
Loans	0.6	0.2	0.3	0.3
Other Financial Assets	0.2	1.7	4.4	25.7
Other Current Assets	3.0	4.0	2.1	3.7
Total Current Assets	221.8	172.3	187.8	168.5
Total Assets	270.5	219.5	237.1	211.2

On Consolidated Basis



THANK YOU

For further Information, please contact:



CIN: L51909HR2019PLC089207

Mr. Harish Kumar Agarwal
Group CFO, CRO & Head-Legal

hkagarwal@kamdhenulimited.com

www.kamdhenupaints.com

SGA Strategic Growth Advisors

CIN: U74140MH2010PTC204285

Mr. Deven Dhruva / Mr. Varun Shivram +91 98333 73300 / +91 91378 91895

deven.dhruva@sgapl.net / varun.shivram@sgapl.net

www.sgapl.net