



CIN # L51900GJ1980PLC065554



SEPL/SE/Feb/23-24 February 13, 2024

The General Manager, Corporate Relations/Listing Department BSE Limited

Floor 25, P.J. Towers, Dalal Street, Mumbai – 400 001

Scrip Code: 501423

The Manager,
Listing Department
National Stock Exchange of India Limited
Exchange Plaza, Plot No. C/1, G Block,
Bandra – Kurla Complex,
Bandra (E),
Mumbai – 400 051

Scrip Code: SHAILY

Sub: Q3FY24 - Result Presentation

Ref: Regulation 30 of the SEBI Listing Regulations, 2015

Dear Sir,

In continuation to our letter dated February 6, 2024 regarding intimation of Earnings Call of the Company scheduled on Wednesday, February 14, 2024, to discuss the operational & financial performance of the Company for the quarter and nine months ended on 31st December 2023, kindly find enclosed herewith **Q3FY24 Result Presentation** of the Company.

A copy of the same is also available on our website www.shaily.com.

Kindly take the same on record.

Thanking You.

Yours truly,

For Shaily Engineering Plastics Limited

Dimple Mehta
Company Secretary & Compliance Officer
M. No. A31582

Encl: a/a



Safe Harbor



This presentation and the accompanying slides (the "Presentation"), which have been prepared by **Shaily Engineering Plastics Limited** (the "Company"), have been prepared solely for information purposes and do not constitute any offer, recommendation or invitation to purchase or subscribe for any securities, and shall not form the basis or be relied on in connection with any contract or binding commitment whatsoever. No offering of securities of the Company will be made except by means of a statutory offering document containing detailed information about the Company.

This Presentation has been prepared by the Company based on information and data which the Company considers reliable, but the Company makes no representation or warranty, express or implied, whatsoever, and no reliance shall be placed on, the truth, accuracy, completeness, fairness and reasonableness of the contents of this Presentation. This Presentation may not be all inclusive and may not contain all of the information that you may consider material. Any liability in respect of the contents of, or any omission from, this Presentation is expressly excluded.

Certain matters discussed in this Presentation may contain statements regarding the Company's market opportunity and business prospects that are individually and collectively forward-looking statements. Such forward-looking statements are not guarantees of future performance and are subject to known and unknown risks, uncertainties and assumptions that are difficult to predict. These risks and uncertainties include, but are not limited to, the performance of the Indian economy and of the economies of various international markets, the performance of the industry in India and world-wide, competition, the company's ability to successfully implement its strategy, the Company's future levels of growth and expansion, technological implementation, changes and advancements, changes in revenue, income or cash flows, the Company's market preferences and its exposure to market risks, as well as other risks. The Company's actual results, levels of activity, performance or achievements could differ materially and adversely from results expressed in or implied by this Presentation. The Company assumes no obligation to update any forward-looking information contained in this Presentation. Any forward-looking statements and projections made by third parties included in this Presentation are not adopted by the Company and the Company is not responsible for such third party statements and projections.





Key Performance Highlights



Pharma

Contracts signed for development and supply of Pen injectors

Total Contracts Received

4

Home Furnishing (Steel)

Business awarded for products in carbon steel

Total Products

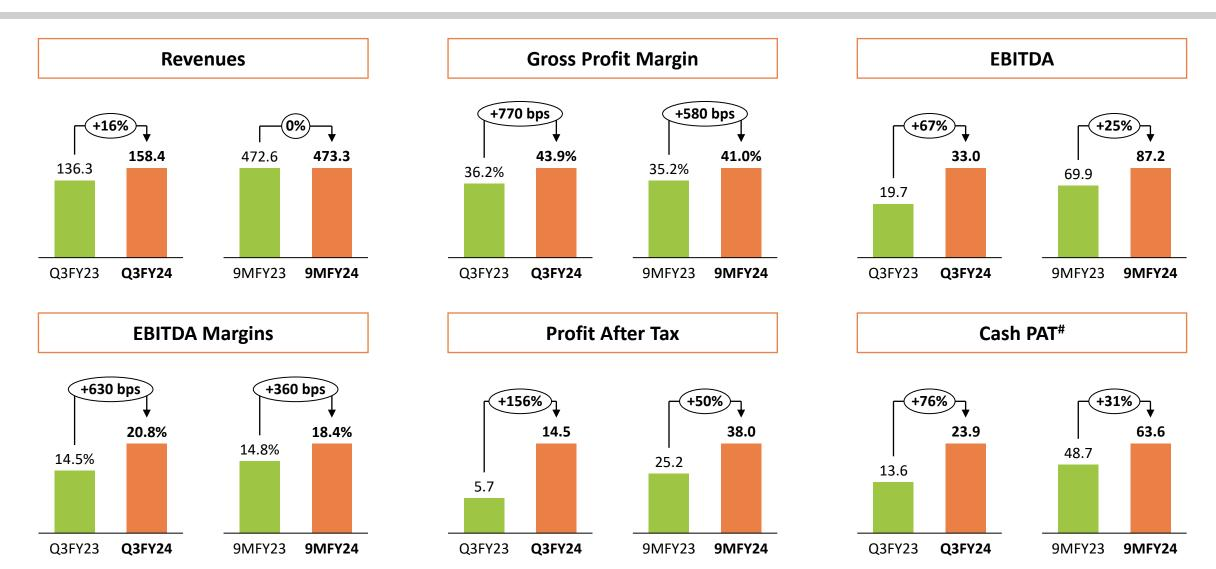
2

Personal Care

Business awarded for supply of caps by FMCG Customer Components confirmed

Key Financial Highlights - Q3 & 9M FY24 (Consolidated*)





(Rs. Cr.)

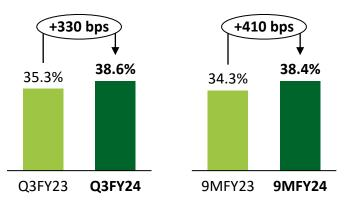
Key Financial Highlights - Q3 & 9M FY24 (Standalone)



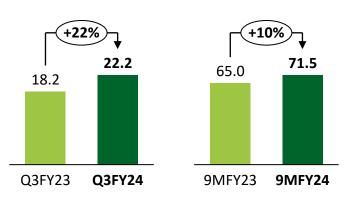




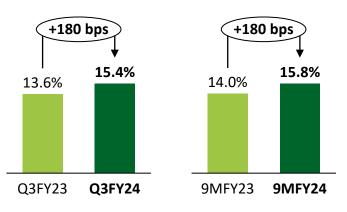
Gross Profit Margin



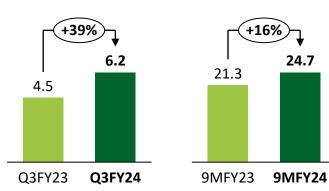
EBITDA



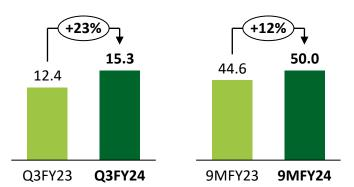
EBITDA Margins



Profit After Tax



Cash PAT#



(Rs. Cr.)

Utilization & Volume



9MFY24



9MFY23

Q3FY24

Q3FY23

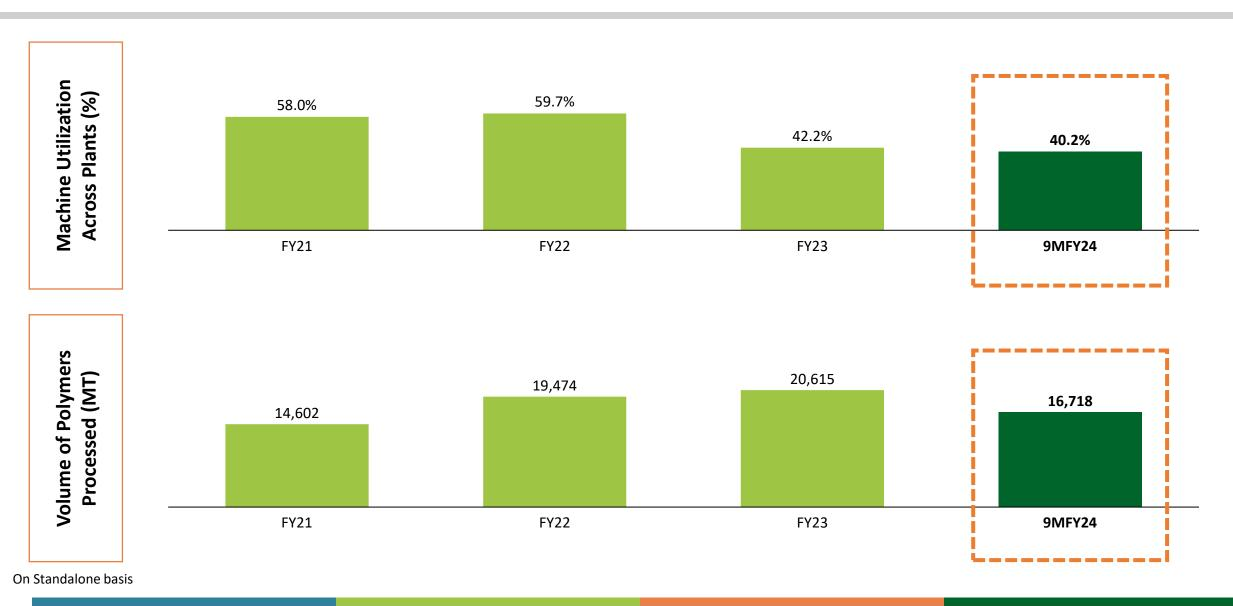
Q2FY24

On Standalone basis

^{*} Owing to additional capacity in place at Rania & Halol, utilization rate has come down, it will ramp up in the coming quarters

Operational Trends

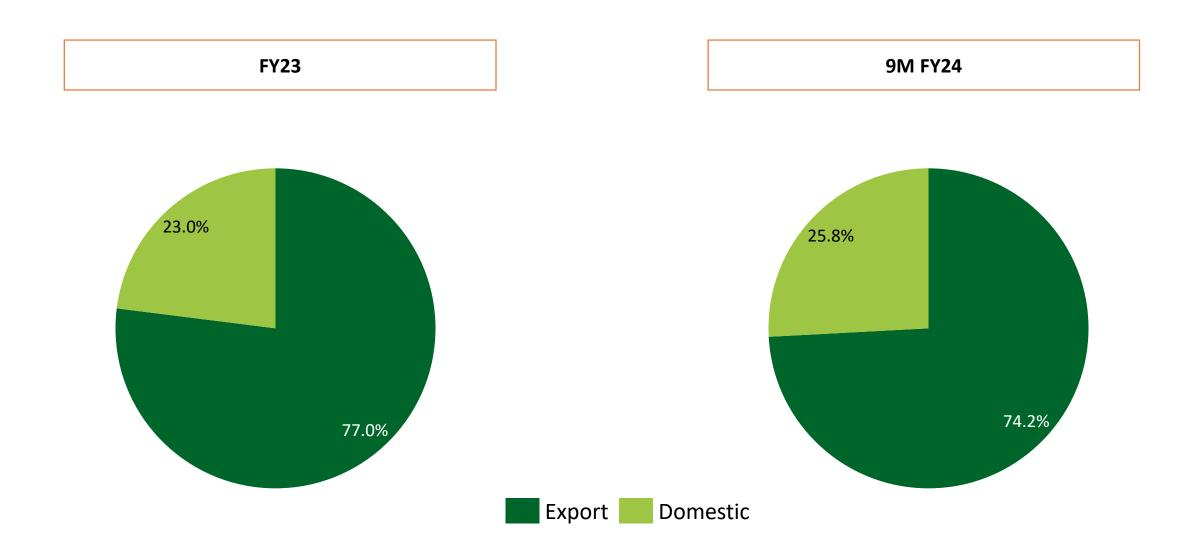




^{*} Owing to additional capacity in place at Rania & Halol, utilization rate has come down, it will ramp up in the coming quarters

Revenue Analysis - Domestic Vs. Exports





Profit & Loss Statement



Standalone

Consolidated

Particulars (Rs. Cr.)	Q3 FY24	O2 EV22	YoY %	9M FY24	9M FY23	YoY %
, ,		Q3 FY23				
Revenue	144.7	134.2	8%	453.2	466.2	-3%
Raw Material	88.8	86.9		279.3	306.4	
Employee Expenses	14.5	11.6		40.9	35.4	
Other Expenses*	20.2	17.7		66.5	62.6	
Other Income	1.1	0.2		4.9	3.2	
EBITDA	22.2	18.2	22%	71.5	65.0	10%
EBITDA Margin	15.4%	13.6%		15.8%	14.0%	
Depreciation	9.0	7.9		25.2	23.4	
Finance Cost	5.0	`		13.2	13.0	
PBT	8.2	5.5	49%	33.0	28.7	15%
PBT Margin	5.7%	4.1%		7.3%	6.2%	
Tax	2.0	1.0		8.3	7.4	
PAT	6.2	4.5	39%	24.7	21.3	16%
PAT Margin	4.3%	3.3%		5.5%	4.6%	
Cash PAT^	15.3	12.4	23%	50.0	44.6	12%
Cash PAT Margin	10.6%	9.2%		11.0%	9.6%	

Q3 FY24	Q3 FY23	YoY %	9M FY24	9M FY23	YoY %
158.4	136.3	16%	473.3	472.6	0%
88.8	86.9		279.3	306.4	
14.7	11.8		41.5	35.9	
23.0	18.1		70.3	63.5	
1.1	0.2		4.9	3.2	
33.0	19.7	67%	87.2	69.9	25%
20.8%	14.5%		18.4%	14.8%	
9.4	7.9		25.7	23.4	
5.0	4.8		13.2	13.0	
18.6	7.0	166%	48.3	33.5	44%
11.7%	5.1%		10.2%	7.1%	
4.0	1.3		10.3	8.3	
14.5	5.7	156%	38.0	25.2	50%
9.2%	4.2%		8.0%	5.3%	
23.9	13.6	76%	63.6	48.7	31%
15.1%	10.0%		13.4%	10.3%	

Balance Sheet



Particulars	Sep-23	Mar-23
Non Current assets		
Property, Plant and Equipments	332.7	348.6
Capital Work in Process	95.5	49.0
Intangible assets	13.6	13.8
Investments	20.6	15.4
Intangible assets under development	6.3	5.7
Financial Assets		
Other Investments		
Loans	0.5	0.5
Income tax assets	0.5	2.1
Other Non-Current Assets	21.0	17.2
Total Non Current Assets	490.7	452.3
Current Assets		
Inventories	89.0	73.0
Financial Assets		
Trade Receivables	103.4	88.8
Cash and Cash Equivalents	17.8	17.7
Loans	5.4	13.7
Other Current Assets	42.4	39.2
Total Current Assets	257.9	232.4
Total Assets	748.6	684.6

Particulars	Sep-23	Mar-23
Equity		
Equity Share Capital	9.2	9.2
Other Equity	403.7	386.5
Total Equity	412.9	395.6
Non Current Liabilities		
Financial Liabilities		
Borrowings	63.6	62.5
Other Liabilities	12.5	1.2
Provisions	2.4	2.3
Deferred Tax Liabilities (Net)	17.3	16.9
Total Non Current Liabilities	95.8	82.9
Current Liabilities		
Financial Liabilities		
Borrowings	144.5	123.2
Trade Payables	76.3	51.7
Other Financial Liabilities	12.7	10.4
Other Current Liabilities	4.7	19.5
Provisions	1.6	1.2
Total Current Liabilities	239.9	206.1
Total Equity and Liabilities	748.6	684.6

On Standalone basis

Cash Flow Statement

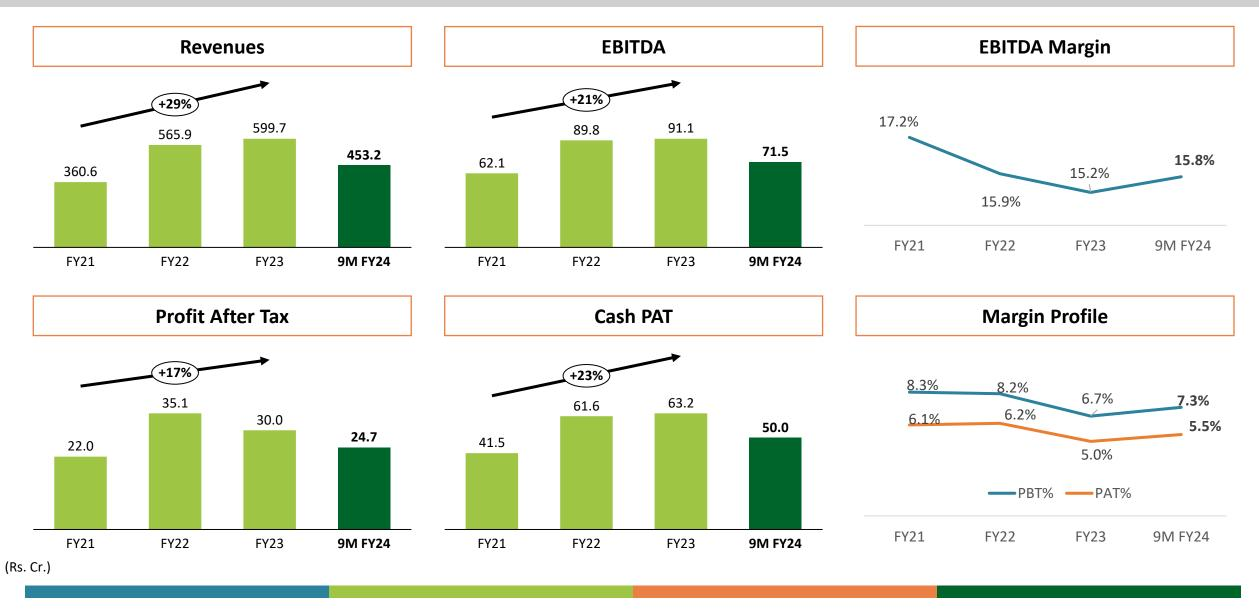


Particulars (Rs. Cr.)	H1 FY24	H1 FY23
Profit Before Tax	24.8	23.2
Adjustments	23.2	21.7
Operating profit before working capital changes	48.0	44.8
Changes in working capital	-8.6	-12.6
Cash generated from operations	39.4	32.3
Direct taxes paid (net of refund)	-3.9	-4.6
Net Cash from Operating Activities	35.6	27.7
Net Cash from Investing Activities	-54.6	-21.8
Net Cash from Financing Activities	15.2	48.9
Net Change in cash and cash equivalents	-3.8	54.7
Opening Cash Balance	17.7	31.4
Effect of exchange rate changes on cash & cash equivalents held in foreign currencies	0.0	0.1
Closing Cash Balance	13.9	86.2

On Standalone basis

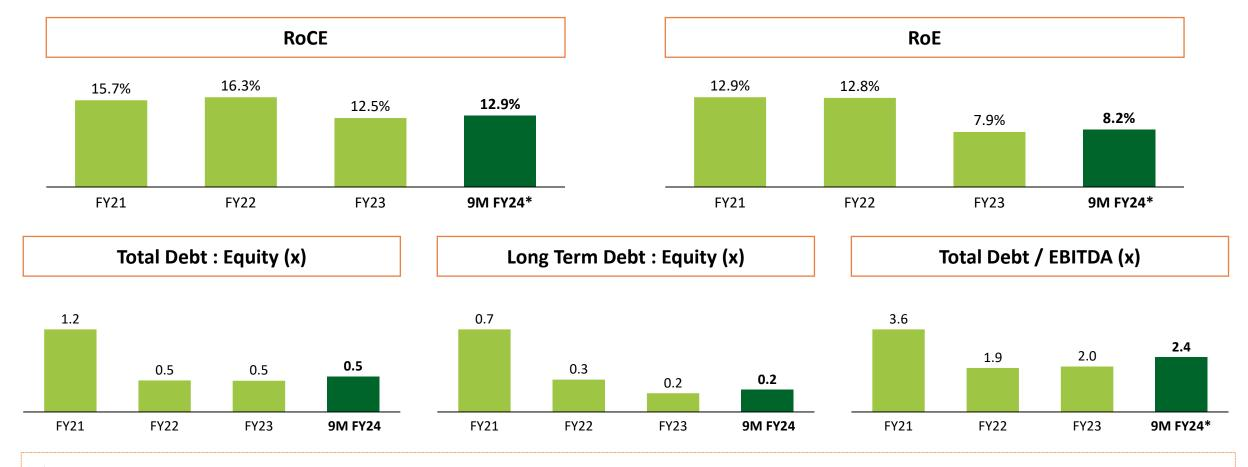
Delivering PROFITABLE GROWTH





Growth Along With Low Leverage





- ✓ The growth in Business has been achieved with disciplined use of capital
- ✓ The internal accruals also been utilized towards scheduled repayments of Long-term loans, which have positively impacted the credit rating therefore the borrowing costs

Strong Focus on Improving Our Key Metrics





- ✓ The Fixed Asset Turnover has been inching up despite continuous capex (barring FY19) on back of improving utilization levels to cater to the new business wins across multiple segments of Home Furnishing, FMCG, Pharma
- ✓ Cash flow generation has been healthy resulting in capex spends from internal accruals



About the Company



Enriching Lives Through Plastics



Shaily was established in 1987 with just two moulding machines. Today, its facilities have grown significantly to include more than 175 machines, and Shaily plastics can be found across the globe in products as diverse as medical devices, home furnishing, Toys, Personal Care and automotive components in plastic and we have recently forayed into steel furniture.

Revenue*
Rs. 607 Crores
FY 2022-23

7 Facilities in Gujarat

6 for Plastic 1 for Steel Furniture Long-standing global relationships with marquee clients

200+
Injection moulding machines

Over **2,000** employees across 7 plants

De-risked Business Model



Vision, Mission & Our Values



Vision & Mission

- ✓ To provide end-to-end solutions in plastics
- ✓ Deliver superior quality to our customers; higher profitability and value to our shareholders; and sustainability for future generations

Our Values

Be passionate, **Deliver customer Never bypass Always follow** determined, delight through proactive and ready systems and through on targets excellence in and commitments to take on processes performance challenges **Build a positive Treat everyone with** Doing it right the team and family courtesy and first time spirit - One Shaily respect

Our Core Capabilities





- **NPD**
- Tool design
- Mold flow
- Process design
- Automation
- Polymer Selection

Manufacturing

- Precision molding
- Decoration & Printing
- Assembly
- Automation

Quality

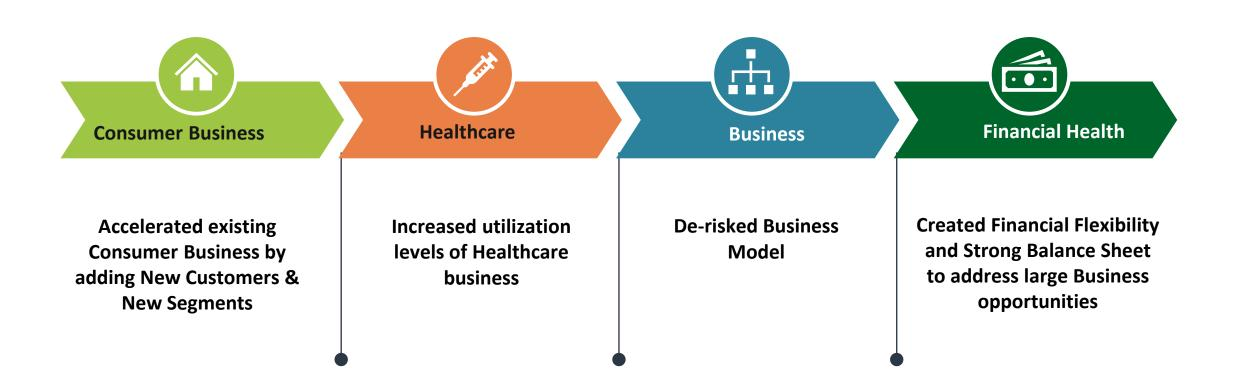
- Regulatory compliance
- Robust QA/QC processes
- Testing protocol
- Continuous improvement

Sustainability

- Social compliance
- Renewable energy
- Recycled / biodegradable plastics

Our Journey from FY15 to FY23 has created a strong base





We have developed a Strong base for growth: SHAILY IS FUTURE READY

Our Strong base of last few years makes us Future Ready...



1

Accelerated existing business with Homes Furnishing major

- Strengthened our relationship with Swedish Home Furnishings major
- Ventured in Carbon Steel Business for the Homes Furnishing Major

3

De-risked Business Model

- Focused on new business segments and customers to de-risk the business model
- Ventured in Toys category with the addition of Toys major Spin Master
- Investment made in Carbon Steel Business to diversify concentration beyond Plastics
- By entering into Carbon Steel business, cemented relationship with existing customers and have got into Multi Material Products (combination of Plastic & Steel)

Deepening foray in IP related products and Healthcare

• Healthcare is now the 2nd largest revenue contributing segment

• Added 12 Drug Delivery devices in commercial production

- Consolidation of Healthcare units to achieve faster breakeven and higher efficiencies
- Built high scale to be able to achieve 2-3x revenue growth in 3-5 years

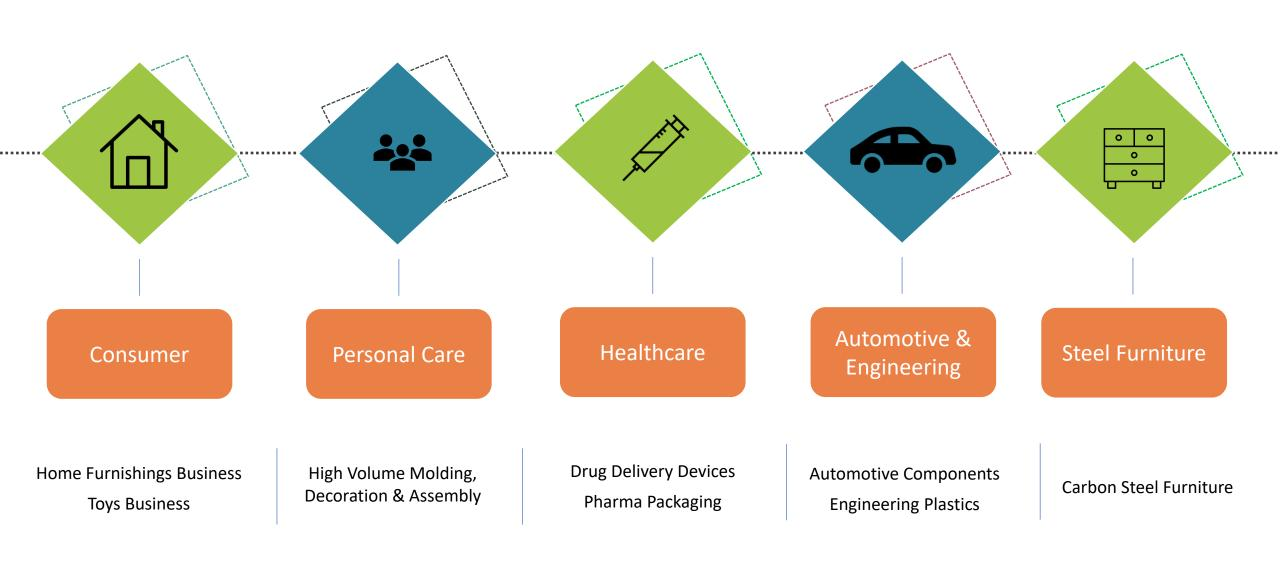
Created Financial Flexibility and Strong Balance Sheet to address large Business opportunities

4

- Funded capex of Rs. 150cr to set up Healthcare business, expansion of new SKUs for Homes Furnishing major and carbon steel business from internal cash flows and Debt
- Despite investment in capex Debt/Equity at comfortable levels; below 1x
- A Strong Balance sheet is FUTURE READY to take advantage of 'MAKE IN INDIA'

Business Segments





Quality Certifications











IATF 16949-2016

ISO 9001: 2015

ISO 13485 : 2016

ISO 15378: 2015

Certificate

TUVISO/15378/01

EN ISO 15379:2011

Shally Engineering Plastics Limited

Manufacture of Pleatic Molded Components

and Assemblies used as Primary Packaging Material for Wedininal Products.

The size date for all follow assists in 25 - 85 calcers.

A TÜVRheinland*

Pharmacaultus Packaging Flant, Survey 6 363, Santa, Taluba Sant, Stat. Vadintary - 361 765, Suprat, India

MDSAP

Certifications



GOVERNMENT OF INDIA

वाणिज्य एवं उद्योग मंत्रालय

MINISTRY OF COMMERCE & INDUSTRY

विदेश व्यापार महानिदेशालय

DIRECTORATE GENERAL OF FOREIGN TRADE

मान्यता प्रमाण पत

Certificate of Recognition

यो सिवास निर्वात सदन

और जामकर पैन

क्षे विदेश व्यापार गीति, 2015-2020 के प्रावधानों के अनुसार दो फिला निर्धात सदन कर सार

प्रयान किया जाता है। यह प्रमान वन, प्रक्रिया पुस्तक (2016 -2026) के पैरा 320 (बी) में दी नवी

बर्तों के निवित्त वर्षों की जनमें में लिए दिनांक लें प्रक केंच होगा।

and Income Tax PAN AACCA6691R

subject to the conditions prescribed in

War Ad But

रिटेस कारर/विकास आहुता (एसई होद)

(U.K.SOLANKE

Additional John! Deputy Danctor General of Fernigh Trader Sensioprepri Commissioner (SEZ) V 4DONAN

अपर / प्रोपाल / एवं गावनिर्देशक

SHALLY ENGINEERING PLANTICS LIMITED, HORVEY MUDICIDE, AT HO, RAINA, MISS GALLERA GOVEL Y MODIFICATION 1982.

effective from 15

H./No. B/ 2255

(写真形 H.File No.)

Para 3.20(b) of the Hund Book of Procedures (2015-2020).

Security Certifications

Social Compliances Certifications

Other Certifications



AEO T2 Certificate



Intertek



SA-8000 2014



Star Export House

34/21/05090004/ANT IS 31:00:2016

STR Con

RD Recognition Letter

Other Social Compliances Certifications

I-WAY

GMP

Enriching Lives ... Through Sustainable Performance





The PLEX Council Award Top Exporter Of Engineering Components For Eleven Consecutive Years: 2005 to 2019



Top Exporter Award
(1St Position) For Exports Out
Of Rct, Vadodara By Container
Corporation Of India Ltd
At Concor Awards, 2017



Award for BPC

Piramal All India Kaizen Competition 2017-18 For Automation Of Kaizen



GOLD Winner

For Outstanding Export Of Finished Plastic Goods By Plastindia Foundation

Awards from Customers





Top Exporter of Engineering Components.

Award won consistently from 2005 – 2019



Awarded for design of the Sanofi AllStar Pen



Award for two years of supplying Shellpak with 100% product quality







Our capabilities in Consumer Segment



Our Forte in Consumer Segment



Global Quality

High Consistency in production standards and with global quality norms



End to End Solutions

Product development capabilities from concept to final product Expertise in decoration & post assembly facility



Large Volume Manufacturing

Complex Plastic engineering capabilities with deep understanding of raw materials



Environment Friendly

Highly compliant
with global norms on
social and
environmental norms



Timely Execution

On time delivery by managing an efficient supply chain across all stages of production and final shipment to customers across the globe

Home Furnishings Business



Proven execution with our major home furnishing client

Home Furnishings Major is our largest customer







Toys Business



Toys Segment

About Spin Master

Added Spin Master as our 1st client in Toys Business. Spin Master is a leading global, diversified, multi-platform and highly innovative children's entertainment company and is regarded amongst the top toy companies in the world

Business Potential

The Toys segment possesses huge growth opportunities

Order Flow

- Shaily received first order from Spin Master during Q1FY20
- ☐ Initial shipments were made in Q3FY20
- ☐ We expect to further ramp up this business in FY23

Quality

Shaily manufactured Children's Products comply with the highest international standards





Scope of growth in Toy Industry

The Global Toys market is expected to gain strong momentum in the coming decade

Trend

The top toy companies are focusing on developing new products, mergers and acquisitions, as well as partnering with local or regional players, to optimise their offerings.

Opportunity for Shaily

- Increasing children's programs and TV channels are expected to drive demand for toys
- ☐ Baby toys becoming smarter designed specifically for learning purposes
- Global toy companies are anticipated to diversify outsourcing to India, seen as the alternative manufacturing hub
- Products quality comply with the highest international standards, making us supplier of choice across the globe





Personal Care













Servicing global FMCG majors such as Unilever and P&G since early 90s

Products Manufactured

- Primary Packaging for cosmetics
- Primary Packaging for Vicks
- Razor handles for Gillette
- Trigger Sprays & Pumps





Healthcare Segment

Pharma Devices
Pharma Packaging



Our Forte in Healthcare Segment



Drug Delivery Devices

ContractManufacturing

- IP Related Product Development



Primary Packaging



Dedicated Facility
In-House Research &
Development Division



Quality & Compliance

Drug Delivery Devices



One of the leading Injection Molding Companies in Medical Devices field Globally

Manufacturing of complex precision components and assemblies requiring stringent quality and tight tolerances



We have the expertise in assisting clients with Compliance & Regulatory filings

Our vision is to design, develop and manufacture high quality & cost effective healthcare devices in order to increase our customers' competitiveness

Ventured into devices segment in early 2000 and today are one of the few suppliers globally. Manufacture products like DPI's, Pen Injectors, and Primary Packaging

Our Value Proposition



Comprehensive Design Review



Collaborative Tool Design & Manufacturing



Innovative Assembly Solutions



Efficient Supply Chain

Drug Delivery Devices





Maxim

Premium reusable / disposable pen injector

0 – 80 units insulin / GLP-1 / alternate therapies

Improved usability: low dose dial extension and low injection force

Protean

Cost-effective disposable / reusable pen injector

0 – 60 units insulin / 1.8mg and 3.0mg liraglutide / abaloparatide

Axiom

Fixed-dose pen injector

Teriparatide / PTH / FSH

Non-priming

Toby Auto-Injector

1.0ml – 3.0ml PFS & Cartridge based auto-injector

¼in – 1in needle (subcutaneous
and intra-muscular)

High performance, robust design with low complexity

Tristan Auto-Injector

1.0ml – 3.0ml PFS and cartridge based auto-injector
¼in – 1in needle (subcutaneous and intra-muscular)
Automatic needle insertion
High performance, robust design using torsion spring

Drug Delivery Devices - New Order



First Non-European INSULIN PENS

today



Equipped world's first Insulin Pen that is made up of 100% plastic components
 Pens were designed to meet UL & FDA approvals
 Pens are ISO 11608 1,2&3 certified

☐ Shaily in association with IDC designed & engineered an insulin pen for Wockhardt

☐ Shaily is one of the very few manufacturers of Insulin pens in the World

- ☐ Post Wockhardt success, Shaily started manufacturing Insulin pens for Sanofi
- ☐ These are marketed by Sanofi as "AllStar pens"

Primary Packaging





Superior Protection for Active Pharmaceutical Ingredients

Value Addition through Expertise in Materials, Manufacturing, Quality and Regulatory Compliance



Solid Dosage Forms



Liquid Dosage Forms



Specialty Packaging



Our Healthcare Clients































Healthcare segment - Way Forward









Automotive & Engineering

Automotive & Engineering Business



At Shaily our efforts in the automotive segment is geared towards light weighting the vehicle



Automotive
Applications in the turbo chargers of high-end luxury
cars



Engineering Plastics

Manufacturing high value-added products from ultrahigh-performance engineering plastics



Unique Molding Process
Proprietary molding process to manufacture
components from Torlon and PEEK



Tooling
Years of expertise in designing and developing moulds, with a focus on mould flow analysis and design for manufacture



Assembly Solutions
Complete molding and assembly solutions with manual, semi-automated and fully automated processes to reduce cost and promote quality



Metal to Plastic Conversion

Outstanding solutions to replace metal with high strength plastic, resulting in greater productivity and cost savings

Our Automotive & Engineering Plastics Clients

































Steel Furniture

Carbon Steel Furniture

Building New Capabilities and Diversity in Orderbook



Newly Added Business Segment Received confirmation for manufacture & supply of Carbon Steel products from Swedish Home Furnishings Major in Q1FY19 Signifies immense faith placed by the customer in our capabilities and execution skills

Facility Commissioned at Halol, Gujarat

- ☐ Investment of Rs. 55 Crs.
- Phase 1 plant is built in 70,000 sq ft area (total land of the facility is 8L sq ft
- 600 tons of RM steel processed / annum
- Started commercial production in Q3FY21

Order Details

- ☐ Order for 6 new products which has scope to grow in future
- ☐ Estimated sales value of the order is over Rs. 100 Crs.

New Carbon Steel Facility at Halol



Glimpse of our Carbon Steel Products







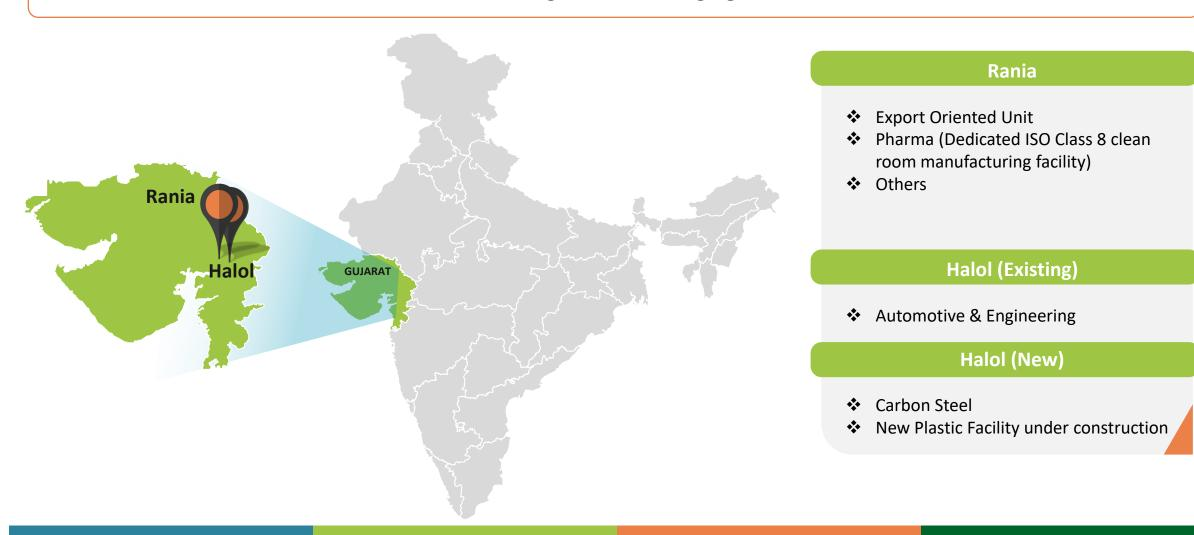


Our Manufacturing Capabilities, Key Differentiators & Growth Drivers

State-of-the-Art Manufacturing Facilities



7 Facilities with over 180 molding machines ranging from 35 tons to 1,000 tons



We are focused on Sustainable Development





We believe in Business operations that have a positive impact on the Planet and People



Our Goal is to constantly improve our Processes in a way that results in reduction in power, water and other natural essential resources





Lean Sigma forms a significant part of our strategy resulting in improvement across Business landscape



In 2017, we were able to use more than 50% of our energy requirement from Renewable sources



SOCIALLY AND ENVIRONMENT RESPONSIBILITY IS OUR DNA



We have also been successful in being able to convert products manufactured from

virgin materials to both recycled plastics as well as bioplastics

Board of Directors



Executive Chairman

Mr. Mahendra Sanghvi

Whole Time Director

Ms. Tilottama Sanghvi

Managing Director

Mr. Amit Sanghvi

Executive Director

Mr. Laxman Sanghvi

Independent Director

Mr. Milin Mehta

Independent Director

Dr. Shailesh Ayyangar

Independent Director

Mr. Ranjit Singh

Independent Director

Mr. Samaresh Parida

Independent Director

Mrs. Sangeeta Singh

Strong Credit Rating*



LONG TERM BANK FACILITIES

Rs. 283 Crs.; enhanced from Rs. 243.17 Crs.

CARE A; Outlook: Stable

Rating Action: Reaffirmed

SHORT TERM BANK FACILITIES

Rs. 35 Crs.

CARE A1

Rating Action: Reaffirmed



Long and established track record in the plastic injection molding business along with experienced Promoters



Growth in Total operating income on the back of increased volumes & higher exports



Sustainable healthy operating margin along with strengthening leverage and debt coverage indicators



New business confirmations from existing clients along with addition of marquee clients across diversified industries



Sustainable healthy operating margin along with strengthening leverage and debt coverage indicators

*Updated as on 7th November 2023

Our Risk Mitigation Strategy helps us Grow





Revenue Growth

Risk

We are a B2B player and are dependent on the success of our customers products in end products as well as Global Economic Environment

Mitigation Strategy:

We have diversified our product portfolio across multiple customers, multiple SKUs and multiple business segments



Labour and Manpower availability

Risks

We have faced challenges in terms of Labour and Manpower affecting production schedules

Mitigation Strategy

We have increased the mix of permanent labour and manpower in all our facilities. Further we have hired technical Manpower from ITI



Raw Material price volatility

Risks

Volatility in prices of Raw materials can create volatility in Margins

Mitigation Strategy

We have a raw material price pass through with all our customers. The price pass through mechanism is varied across customers

Our Way Forward is... Clear!



Revenue Uptick

Sustained uptick in Revenue based on New business confirmations, addition of new clients and increased contribution from New business segment

Sustainable EBITDA Margin

EBITDA margin should be sustainable on annual basis on back of higher utilizations in existing facilities and increasing contribution from Healthcare segment

Vast Experience and Capabilities

Varied manufacturing experience across multiple segments, long standing Global relationships, complex engineering capabilities and consistent delivery, we are a highly competent Manufacturer

Increased Healthcare Revenue

Expect 2-3x revenue growth from Healthcare segment on back of faster penetration within existing and new clients as well as large pipeline of products

Uptick in Profitability

Limited investment in capex, faster capacity utilization in Carbon Steel business and Healthcare business to lead to an uptick in Return ratios and profitability

Benefit under Make in INDIA

Global majors to increasingly outsource manufacturing to India and create alternate manufacturing hubs







SGA Strategic Growth Advisors

Company:

Shaily Engineering Plastics Ltd.

CIN - L51900GJ1980PLC065554

Mr. Sanjay Shah, Chief Strategy Officer & Chief Financial officer sanjay@shaily.com

www.shaily.com

Investor Relations Advisors:

Strategic Growth Advisors Pvt. Ltd.

CIN - U74140MH2010PTC204285

Mr. Shogun Jain / Mr. Deven Dhruva

shogun.jain@sgapl.net / deven.dhruva@sgapl.net

+91 77383 77756 / +91 98333 73300

www.sgapl.net