

### **PNC Infratech Limited**

An ISO : 9001-2008 Certified Company

#### Ref No: PNC/SE/49/17-18

To, The Manager The Department of Corporate Services BSE Limited Floor 25, P.J. Towers, Dalal Street, Mumbai-400 001 Scrip code:539150

#### Date: 16.11.2017

To, The Manager The Listing Department National Stock Exchange of India Limited Exchange Plaza, Bandra Kurla Complex, Bandra (East), Mumbai-400 051 Scrip code: PNCINFRA

Dear Sir,

#### Sub: <u>Result Update Presentation on the financial results of the Company for the quarter</u> and half year ended September 30, 2017 (Q2 & H1 FY18)

We send herewith a copy of Result Update Presentation on Financial Performance for the quarter and half year ended September 30, 2017 (Q2 & H1 FY18).

This information is submitted pursuant to Regulation 30(6) of SEBI (Listing Obligations and Disclosure Requirements) Regulations, 2015.

We request you to take note of the same.

Thanking you,

For PNC Infratech Limited D Tapan Jain Company Secretary & Compliance Officer ICSI M. No.: A22603

Encl: as above



Corporate Office : PNC Tower, 3/22-D, Civil Lines, Bypass Road, NH-2, Agra-282002

Regd. Office : NBCC Plaza, Tower II, 4th Floor, Pushp Vihar, Sector-V, Saket New Delhi--110017 (India) Tel. : 91-562-4054400 (30 Lines) 91-562-4070000 (30 Lines) Fax: 91-562-4070011

Email : ho@pncinfratech.com

Email : delhioffice@pncinfratech.com Web. : www.pncinfratech.com CIN : L45201DL1999PLC195937

Tel. : 91-11-29574800 (10 Lines) 91-11-29566511, 64724122 Fax: +91-11-29563844



# **PNC Infratech Limited**

Result Update Presentation Q2 & H1 FY 2017-18









## Safe Harbour



This presentation and the accompanying slides (the "Presentation"), which have been prepared by PNC Infratech Limited (the "Company"), have been prepared solely for information purposes and do not constitute any offer, recommendation or invitation to purchase or subscribe for any securities, and shall not form the basis or be relied on in connection with any contract or binding commitment whatsoever. No offering of securities of the Company will be made except by means of a statutory offering document containing detailed information about the Company.

This Presentation has been prepared by the Company based on information and data which the Company considers reliable, but the Company makes no representation or warranty, express or implied, whatsoever, and no reliance shall be placed on, the truth, accuracy, completeness, fairness and reasonableness of the contents of this Presentation. This Presentation may not be all inclusive and may not contain all of the information that you may consider material. Any liability in respect of the contents of, or any omission from, this Presentation is expressly excluded.

This presentation contains certain forward looking statements concerning the Company's future business prospects and business profitability, which are subject to a number of risks and uncertainties and the actual results could materially differ from those in such forward looking statements. The risks and uncertainties relating to these statements include, but are not limited to, risks and uncertainties regarding fluctuations in earnings, our ability to manage growth, competition (both domestic and international), economic growth in India and abroad, ability to attract and retain highly skilled professionals, time and cost over runs on contracts, our ability to manage our international operations, government policies and actions regulations, interest and other fiscal costs generally prevailing in the economy. The Company does not undertake to make any announcement in case any of these forward looking statements become materially incorrect in future or update any forward looking statements made from time to time by or on behalf of the Company.





### Key Highlights & Financials





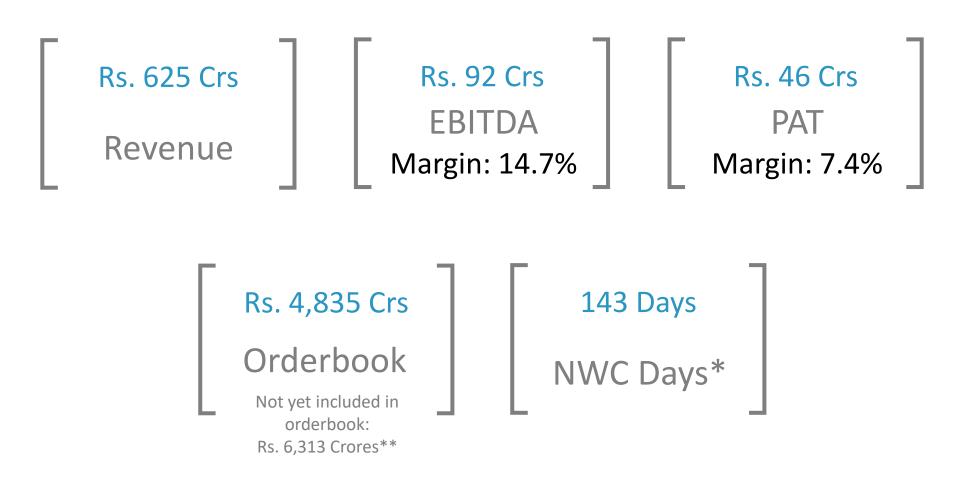
### Orderbook

Rs. 4,835 Crores;

Not yet included in orderbook: Rs. 6,313 Crores\*\*

\*\* Bid Project Cost of recently won 4 HAM projects



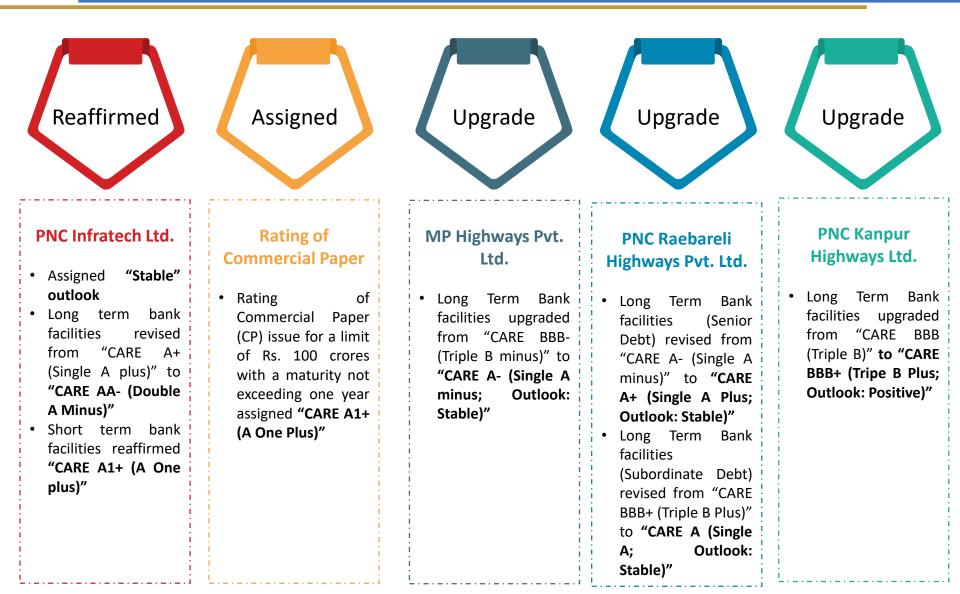


\*\* Bid Project Cost of recently won 4 HAM projects

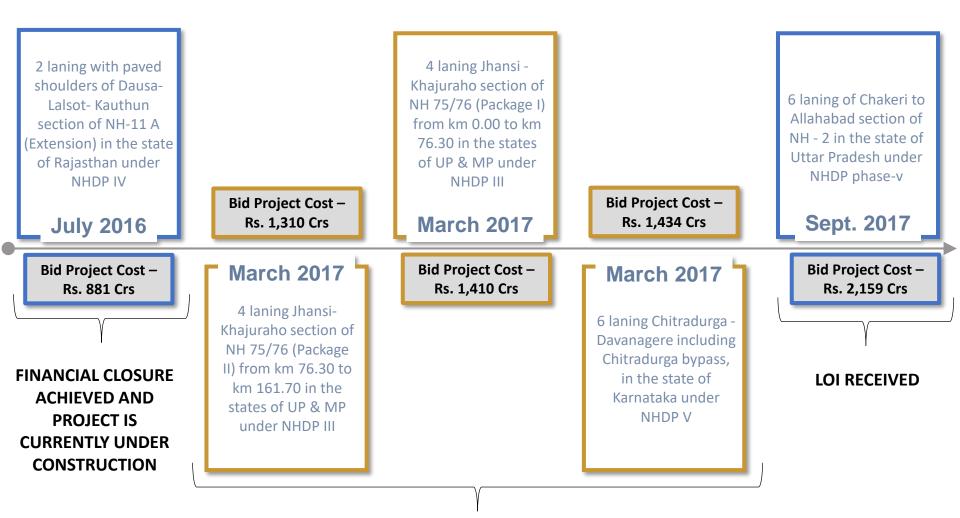
\* Net Working Capital

## **Credit Ratings**









## EXECUTED ALL THE REQUIRED FINANCIAL DOCUMENTS & SUBMITTED TO NHAI FOR THE PURPOSE OF FINANCIAL CLOSURE





### Order-book Details

## Robust Order-book of over Rs. 4,800 crores



- Remaining value of contracts under execution Rs.4,835 crores as on September 30, 2017.
  - ✓ In addition, the company has received LOI and Executed all the required financial documents & submitted to NHAI for the purpose of Financial Closure for the following projects worth Rs. 4,154 crores which has not been included in the above contract under execution yet
    - 6 laning Chitradurga Davanagere including Chitradurga bypass, design chainage km 0.000 to km 20.700 and Km 208.000 to km 260.000 of NH 48 (Old NH-4) in the state of Karnataka under NHDP V, on HAM for a bid project cost of Rs. 1,434 crores.
    - 4 laning Jhansi-Khajuraho section of NH 75/76 (Package I) from km 0.00 to km 76.30 in the states of UP & MP under NHDP III, on HAM for a bid project cost of Rs. 1,410 crores
    - 4 laning Jhansi-Khajuraho section of NH 75/76 (Package II) from km 76.30 to km 161.70 in the states of UP & MP under NHDP III, on HAM for a bid project cost of Rs. 1,310 crores
  - ✓ LOI received for 6 laning of Chakeri to Allahabad section of NH - 2 in the state of Uttar Pradesh under NHDP phase-v, on HAM for a bid project cost of **Rs. 2,159 crores** (not included in orderbook)

Key EPC Projects Under Construction	Awarding Authority	Remaining Value (Rs. Crores)
Nagina-Kashipur	NHAI	1,156
Varanasi-Gorakhpur	NHAI	785
Dausa-Lalsot	NHAI	567
Bhojpur-Buxar	NHAI	477
Aligarh-Moradabad	NHAI	468
Koilwar-Bhojpur	NHAI	454
Top 6 projects		3,907
Other Projects		928
Total Order Book		4,835
Top 6 projects as % to Total Order Book		~81%

#### **Road EPC projects constitute 95% of order-book**

## Recent HAM Order Won

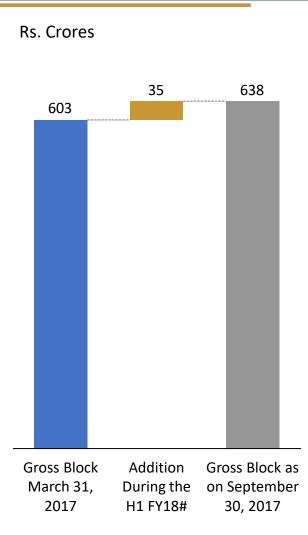


		Rs. Crores	
Recent Order Wins	Bid Project Cost (Rs. Crores)		6,313
laning <b>Chitradurga - Davanagere</b> including hitradurga bypass, design chainage km 0.000 to m 20.700 and Km 208.000 to km 260.000 of NH 48 Old NH-4) in the state of Karnataka under NHDP V	1,434		
laning <b>Jhansi-Khajuraho section</b> of NH 75/76 Package I) from km 0.00 to km 76.30 in the states f UP & MP under NHDP III	1,410	4,835	
laning <b>Jhansi-Khajuraho section</b> of NH 75/76 Package II) from km 76.30 to km 161.70 in the pates of UP & MP under NHDP III	1,310		
OI received for 6 laning of <b>Chakeri to Allahabad</b> <b>ection of NH - 2</b> in the state of Uttar Pradesh under IHDP phase-V	2,159	Orderbook as on	Not included in
ōtal	6,313	September 30, 2017	Orderbook yet

## In-house Equipment Bank



Name of Machinery	OEM	Quantity
Heavy Duty Vehicles	Ashok Leyland, Tata Motors	723
Diesel Generators	Cummins/Jackson, Sudhir, Kirloskar, A/L, Greaves, Prakash, Escorts	306
Light Duty Vehicles and Attachments	Mahindra, Tata, Farm Trac, John Deere	202
Storage Tank		113
Passenger Vehicles	Toyota, Mercedes, Tata, Mahindra, BMW	95
Weigh Bridge upto 100 Ton	Ashbee/ Vishwakarma/ Jyoti Weighing	89
Backhoe Loader	CAT, JCB	88
Wheel Loaders	CAT, HM, Liugong	80
Soil Compactors	Escorts, Greaves, IR, Volvo, HAMM	75
Compressor	IR, Local	67
Excavators	Komatsu, CAT, Volvo, Dozco	63
Motor Grader	CAT, Volvo, Sany	55
Paver Finisher (Concrete / Bituminous)	IR, Apollo, Voegele, Wirtgen, Multiquip	51
Batching Plant & Concrete Mixture	Schwing Stetters, Universal, Allen Buildwell	51
Tandem Rollers	IR, HAMM	42
Static Roller / Plate Compactors	Local	30
Cranes	Alpha, CAT, Escorts	29
Tar Boiler/Bitumen Distributor	Local, Apollo, Allwin	28
Crusher Plants	Metso, Terex, Local	27
Hot Mix Plants	Apollo, Linnhoff, Speco, Shiv Shakti	19
Broomer	Apollo, Allwin	19
Wet Mix Plants	Apollo, Everest, Shiv Shakti	15
Kerb Paver	Apollo, Arrow, Roadtech	14
Concrete Pump and Placer	Schwing Stetter, Putz, Greaves, Surilla	11
Tower Light	Bellstone, IR, Akshay Patra, Prakash	10
PTR	HAMM, IR, Greaves	10
Chilling Plant	Schwing Stetter	5
Gross Block*		Rs. 638 crores



\* As on September 30<sup>th</sup> 2017

# - Incl. Maintenance capex





### PORTFOLIO OF DEVELOPMENT PROJECTS ON PPP MODE

## Sizeable Project Portfolio: Operational Projects



Project	% Stake	Authority	State / Stretch	Туре	JV Partners	Kms / Lanes	TPC (Rs. Crs)	Invested Equity (Rs. Crs)	PNC Share of Invested Amount (Rs. Crs)	Grant (Rs. Crs)	Total Debt (Rs. Crs)	Debt as on 30th Sept '17 (Rs. Crs)
Ghaziabad Aligarh	35%*	NHAI	UP / NH-91	Toll	SREI, Galfar	125 / 4	2,019.0	194.0	67.9*/ 118.1#	311.0	1,514.0	1,279
Kanpur Kabrai	100%	NHAI	UP / NH-86	Toll	-	123 / 2	458.5	67.5	67.5	123.0	268.0	233
Gwalior Bhind	100%	MPRDC	MP / NH-92	Toll	-	107.68 / 2	340.3	78.3	78.3	27.0	235.0	210
Bareilly Almora	100%	UPSHA	UP / SH-37	Toll	-	54 / 4	604.5	74.6	74.6	70.0	460.0	454
Rae Bareli Jaunpur	100%	NHAI	UP / NH-231	Annuity	-	166.40 / 2	837.4	139.6	139.6	0.0	697.8	678
Narela Industrial Area	100%	DSIIDC	Delhi / NA	Annuity	-	33 / -	175.0	35.0	35.0	0.0	140.0	91
Kanpur Ayodhya	100%	NHAI	UP / NH-28	ОМТ	-	217 / 4	-	0.1	0.1	-	-	-
							4,434.7	589.1	463.0 ^	531.0	3,314.8	2,945

All Projects Operational; No further equity commitment for any Operational BOT project

^ - Equity Invested excl. Warrants

# - Warrant

\* - PNC Share

## Sizeable Project Portfolio: HAM Projects



Project	% Stake	Authority	State / Stretch	Туре	JV Partners	Kms / Lanes	TPC (Rs. Crs)	Invested Equity (Rs. Crs)	PNC Share of Invested Amount (Rs. Crs)	Total Debt (Rs. Crs)	Debt as on 30th Sept '17 (Rs. Crs)
Dausa-Lalsot	100%	NHAI	Raj/ NH11A	Hybrid	-	83.45/ 4/2	820	20	20	371	110
Chitradurga – Davanagere^	100%	NHAI	Karnataka / NH 48	Hybrid	-	72.7/6	1,434*	-	-	-	-
Jhansi-Khajuraho (Package I) ^	100%	NHAI	UP & MP / NH 75/76	Hybrid	-	76.3 / 4	1,410*	-	-	-	-
Jhansi-Khajuraho (Package II) ^	100%	NHAI	UP & MP / NH 75/76	Hybrid	-	85.4 / 4	1,310*	-	-	-	-
Chakeri-Allahabad **	100%	NHAI	UP / NH 2	Hybrid	-	145.1 / 6	2,159*	-	-	-	-
							7,133	20	20	371	110

^ - Executed all the required financial documents & submitted to NHAI for the purpose of Financial Closure

Equity Requirement over the next 2-3 years of approximately Rs. 600 Crs for all 5 HAM projects

\* - Bid Project Cost

\*\* - LOI received





### <u>Annexure I – Summary Financials</u>

## Standalone Profitability Statement – Q2 & H1



Rs. Crores	Q2 FY18	Q2 FY17	H1 FY18	H1 FY17
REVENUE	268.57	359.91	625.22	874.91
EBITDA	39.69	46.33	91.65	113.41
EBITDA margin	14.8%	12.87%	14.7%	12.96%
Other Income	5.21	10.06	10.71	27.50
Depreciation	18.44	13.42	35.97	25.52
Interest	7.68	5.83	15.68	7.99
Profit Before Tax	18.78	37.14	50.72	107.39
Tax Expenses	2.13	1.96	4.26	8.22
Current Tax	2.80	1.44	4.61	7.98
Taxation in respect of earlier years	0.00	0.00	0.00	0.00
Deferred Tax	-0.67	0.52	-0.35	0.23
Profit After Tax	16.65	35.18	46.46	99.18
PAT Margin	6.20%	9.78%	7.4%	11.34%
Total Other Comprehensive Income, net of tax	0.06	0.05	0.11	0.07
Total Comprehensive income	16.71	35.23	46.57	99.25
Cash Profit *	35.15	48.65	82.54	124.76

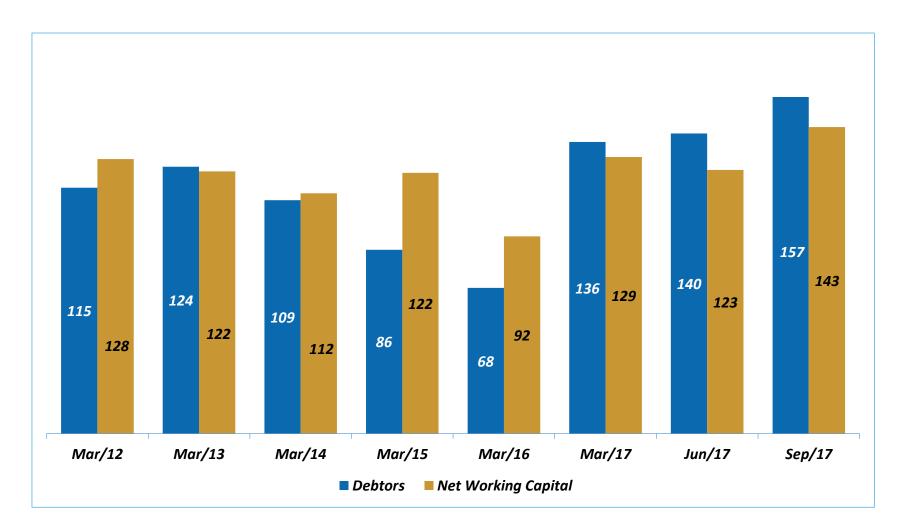
Cash Profit : Total Comprehensive Income + Depreciation

## Standalone Balance Sheet



ASSETS (Rs. Crores)	Sept-17	Mar-17	EQUITY A
(1) NON-CURRENT ASSETS			EQUITY
(a) Property, plant & equipment	350.66	345.90	(a) Equ
(b) Capital work-in-progress	3.06	7.82	(b) Oth
(c) Intangible Asset	1.81	1.99	
(d) Intangible Asset Under Development	-	-	LIABILITIE (1) Non-C
(e) Financial assets			(a) Fina
(i) Investments	485.37	467.57	(i) B
(ii) Other Financial Assets	199.17	168.74	(ii) ( prov
(f) Deferred Tax Asset	2.55	2.25	(b) Prov
(g) Other Non - current assets	279.82	260.97	(c) Deff
Sub Total (A)	1,322.44	1,255.24	(d) Oth
(2) CURRENT ASSETS			
(a) Inventories	180.39	153.48	(2) Currer
(b) Financial Assets			(a) Fina
(i) Trade receivables	535.63	630.86	(i) B
(ii) Cash and cash equivalents	63.72	4.43	(ii) T
(iii) Bank Balances other than (ii) above	75.00	31.06	(iii) prov
(iv) Other Financial Assets	224.61	195.47	(b) Oth
(c) Current tax assets (net)	0.00	0.00	(c) Curr
(d) Other current assets	127.22	123.20	(d) Prov
Sub Total (B)	1,206.58	1,138.50	
Total Assets (A+B)	2,529.02	2,393.74	Тс

EQUITY AND LIABILITIES (Rs. Crores)	Sept-17	Mar-17
EQUITY		
(a) Equity Share capital	51.31	51.31
(b) Other equity	1,551.33	1,520.86
Sub Total (C)	1,602.64	1,572.17
LIABILITIES		
(1) Non-Current Liabilities		
(a) Financial Liabilities		
(i) Borrowings	72.41	57.63
<ul><li>(ii) Other Financial Liabilities excl.</li><li>provisions</li></ul>	101.90	99.96
(b) Provisions	3.77	3.49
(c) Deffered Tax Liability	0.00	0.00
(d) Other Non-Current Liabilities	168.48	64.04
Sub Total (D)	346.56	225.12
(2) Current Liabilities		
(a) Financial liabilities		
(i) Borrowings	16.20	89.72
(ii) Trade Payables	285.71	236.90
(iii) Other Financial Liabilities excl. provisions	101.07	106.85
(b) Other current liabilities	145.17	142.36
(c) Current tax liability	0.00	0.00
(d) Provisions	31.67	20.63
Sub Total (E)	579.82	596.45
Total Equity & Liabilities (C+D+E)	2,529.02	2,393.74



\* - Standalone





### <u>Annexure II – Company Overview</u>

## Introduction





Infrastructure construction, development and management company; expertise in execution of projects including highways, bridges, flyovers, airport runways, industrial areas and transmission lines

Executed 59 major infrastructure projects spread across 13 states, of which 38 are road EPC projects; currently executing 17 projects

Strong credit rating of CARE AA- for Long Term, CARE A1+ for Short Term Loans, "Stable" outlook and CARE A1+ for Commercial Paper

Large fleet of sophisticated equipment and professionally qualified & experienced employee base

Operating 6 BOT & 1 OMT project, comprising of both toll & annuity assets; Total 5 HAM projects comprising - 1 HAM project under-construction, 3 HAM project - Executed all the required financial documents & submitted to NHAI for the purpose of Financial Closure and for 1 project we have received LOI recently

Established track record of timely/early completion of projects

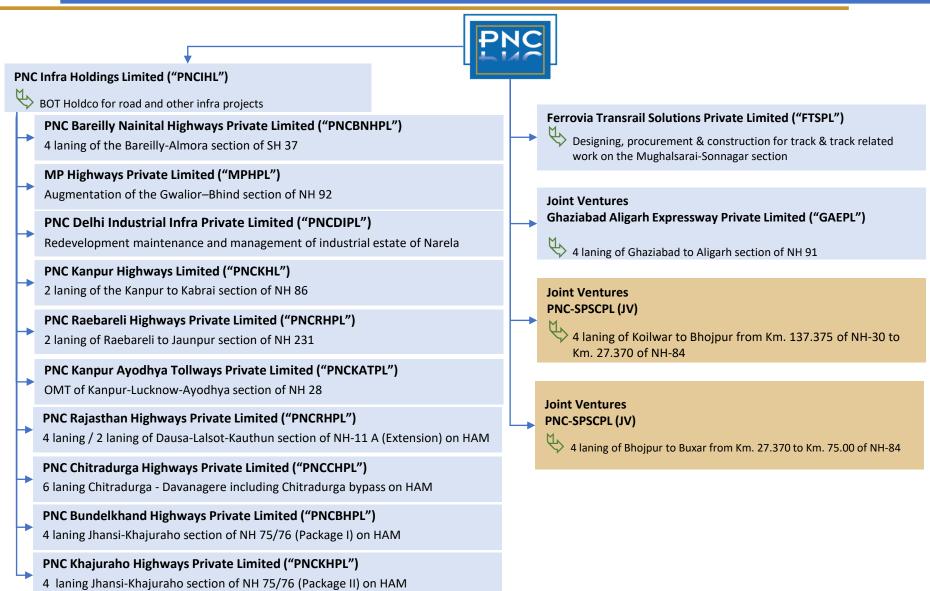
### **Business Overview**





## **Corporate Structure**





## Integrated Business Model



### **In-house Design & Engineering**

 Controls the entire process from conceptualization to commissioning of a given project which helps in providing customized solutions as per clients' specific requirements

### **Equipment Bank**

- Ownership of a fleet of modern equipment enables quick mobilization besides ensuring continuous availability of critical equipment
- Reduces costs and facilitates timely completion of projects through enhanced control

### **In-house Construction**

Ensuring timely completion of projects, reducing reliance on third parties and lowering costs

### **Own Quarries / Raw Material Sourcing**

 Own / Leasing of Quarries helps in securing of raw material and project completion within scheduled time & budget

## **Experienced** Promoters







- Mr. Pradeep Kumar Jain Chairman & Managing Director
  - Over 38 years of experience in the construction, infrastructure sector and allied areas
  - Responsible for overall administration and supervision of projects and liaison with agencies

#### Mr. Naveen Kumar Jain - Whole-time Director

- Over 29 years of experience in industries such as construction, cold storage, transportation, machineries and transport organization
- Responsible for supervision of administration, human resources, legal and logistics-related functions

#### > Mr. Chakresh Kumar Jain - Managing Director & CFO

- Over 28 years of experience in development of infrastructure sector, such as construction of highways, airports, rail over-bridges among others
- Responsible for overall finance, project management and administration



#### Mr. Yogesh Kumar Jain - Managing Director

- Over 23 years of experience in planning, execution, supervision of work starting from pre-qualification and tendering up to completion and handing over of sites
- Responsible for technical supervision of projects up to completion stage of such projects



### **Board of Directors**





Mr. Pradeep Kumar Jain CMD



Mr. Naveen Kumar Jain Whole-time Director



Mr. Chakresh Kumar Jain Managing Director & CFO



Mr. Yogesh Kumar Jain Managing Director



Mr. Anil Kumar Rao Whole-time Director



Mr. Chhotu Ram Sharma Independent Director



Mr. Subhash Chander Kalia Independent Director



Mr. Ashok Kumar Gupta Independent Director



Mr. Rakesh Kumar Gupta Independent Director



Ms. Deepika Mittal Independent Director

### Clientele















Delhi State Industrial and Infrastructure Development Corporation Ltd.







Uttar Pradesh Power Corporation Limited

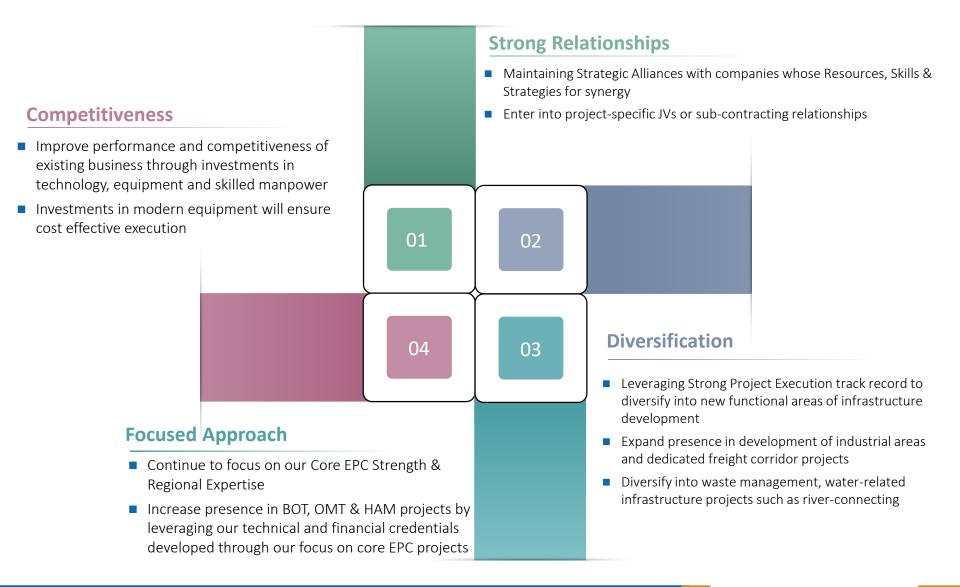
उत्तर प्रदेश राज्य राजमार्ग प्राधिकरण

Uttar Pradesh State Highways Authority



## **Growth Strategy**







#### For further information, please contact:

#### **Company :**

PNC Infratech Ltd CIN: L45201DL1999PLC195937

Mr. D. K. Maheshwari Assistant Vice President - Finance **Investor Relations Advisors :** 

Strategic Growth Advisors Pvt. Ltd. CIN: U74140MH2010PTC204285

Mr. Jigar Kavaiya Group Account Head +91-9920602034

jigar.kavaiya@sgapl.net

www.pncinfratech.com

dkm@pncinfratech.com

www.sgapl.net