

October 19, 2016

The BSE Ltd. Phiroze Jeejeebhoy Towers, Dalal Street, Mumbai – 400001 Phones: 022 - 2272 3121, 2037, 2041 Fax: 91-22-22721919 <u>corp.relations@bseindia.com</u> <u>Security Code No. : 532286</u> The National Stock Exchange of India Ltd. Exchange Plaza, 5th Floor, C-1, Block G Bandra – Kurla Complex, Bandra (E), Mumbai – 400051 Phones: 022 - 2659 8237, 8238, 8347, 8348 Fax No: (022) 26598120 <u>cmlist@nse.co.in</u> Security Code No. : JINDALSTEL

Sub: Investors Presentation - Q1 FY 2016-17

Dear Sir(s),

Please find enclosed Investors Presentation of Q1 FY 2016-17 in terms of Regulation 30 of Securities and Exchange Board of India (Listing Obligations and Disclosure Requirement Regulations), 2015.

Kindly acknowledge the receipt.

Thanking You.

Yours faithfully, For **Jindal Steel & Power Limited**

mhandit

Company Secretary



Jindal Steel & Power Limited

Corporate Office Jindal Centre, 12 Bhlkaiji Cama Place, New Delhi 110 066 CfN: L27105HR1979PLC009913 T +91 11 4146 2000 f +91 11 2616 1271 W <u>www.jindalsteelpower.com</u>, f: jsplinfo@jindalsteel.com Registered Office O. P. Jindal Marg, Hisar, 125 005, Haryana







Jindal Steel and Power Ltd

Investor Presentation

1Q FY17 (Oct' 16)







Table of Contents



S No.	Content	Slides
1	The Company	3-12
2	Focus for FY2016-17	13-14
3	Overview & Business Segments	15-24
4	Power Business	25-32
5	Global Ventures	33-42
6	Financials & Operational Highlights	43-48
7	Key Initiatives & Projects Update	49-56
8	Facilities at a glance	57-71
9	CSR Initiatives	72-76
10	Rewards & Recognitions	77-79
11	Contact Us	80



Jindal Steel & Power Limited Building the Nation of Our Dreams





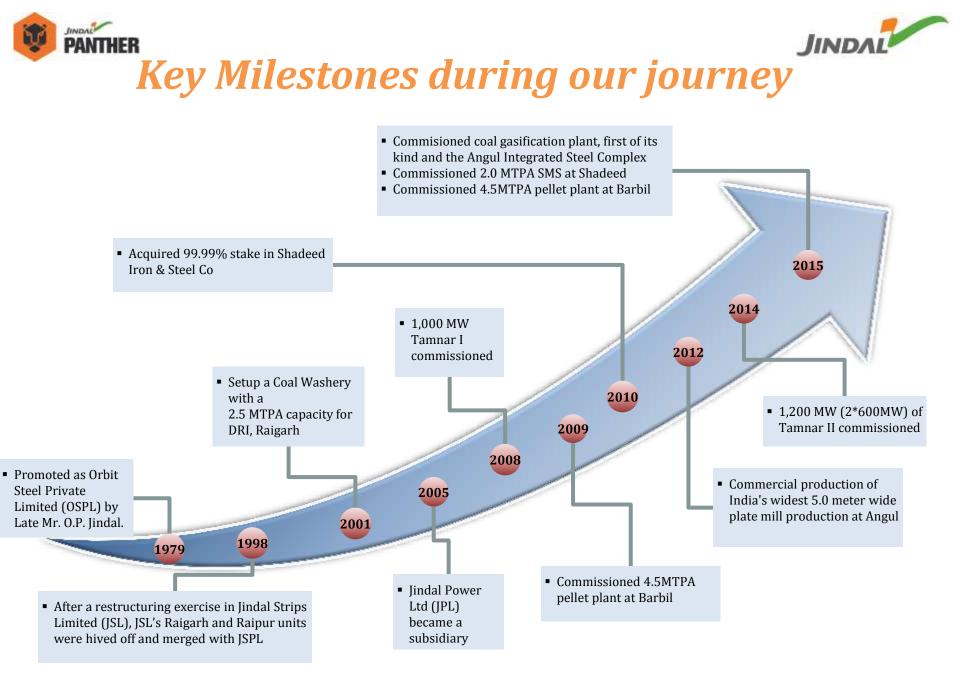
Aerial View of Raigarh Plant



Ownership Structure - O P Jindal Group



JINDAL





PANTHER JSPL - Formidable Steel & Power player JINDAL







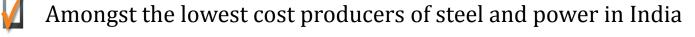


Capex cycle completed – on path to achieve multifold earnings growth

Projects at strategic locations – in proximity to raw materials, end markets and evacuation infrastructure

A comprehensive diversified long products portfolio with several unique high value added products

3,400 MW IPPs set up at extremely competitive project cost







What differentiates us...

Technological innovation

- Coal gasification plant first time in India
- Conversion of EAF into BoF
- Hot Charge DRI and Slab

Project execution track record

- Projects set up within record timeline and cost
 - 3rd Unit of 4x600 power plant synchronized in record time of 16 months
 - Barbil pellet plant of 4.5 MTPA in 23 months
 - Oman 1.5 MTPA DRI project commissioned 4 months before schedule
 - Oman 2.0 MTPA SMS commissioned in 23 months

Superior asset quality and business model





What differentiates us...

Lowest cost producer

- Low cost of steel manufacturing on account of
 - Captive power supply and
 - Low logistics overhead due to strategic plant locations
- Power projects set up at extremely competitive project cost

Integrated operations

- Presence across the entire steel making value chain
- Own railway sliding at each of the plants

Superior asset quality and business model



Experienced Board Of Directors



Ravi Uppal MD & Group CEO

- Experience: >36 years
- **Oualification: MBA** (IIM - A)



- Chairman
- Experience: 21 years
 - Qualification: MBA (University of Texas)



Shallu Jindal Non Executive Director

Director of Iindal Power Limited



R.V. Shahi Independent Director

- Experience: >33 years
- Qualification: MBA
- Former Power Secretary



Arun Kumar Purwar Independent Director

- Experience: >30 years
- Qualification: M.Com
- Former CMD, SBI





•



Qualification: MSc



- Haigreve Khaitan Independent Director
- Experience: >18 years
 - Qualification: LLB



Hardip Singh Wirk Independent Director

- Experience: >11 years
- Qualification: LLB



Chandan Roy Independent director

- Experience: 40 years
- **Qualification: Mechanical** Engineering



Raieev Bhadauria Whole time director

- Experience: 28
- Qualification: LLB



Dinesh Kumar Saraogi Wholetime Director

- Experience: 32 years
- Oualification: Mechanical Engineering



Shalil Mukund Awale Nominee director

- Experience: 18 years
- **Qualification: Chemical Engineering**



Sudershan Kumar Garg Independent Director

- Experience: 39 years
 - **Oualification**: Bcom & CA



...& Best in Class Management







K. Rajagopal Group CFO

Experience:
>30 years



Rajesh Bhatia CEO-Global business

Experience: >25 years



VK Mehta Director, S&M

Experience: >36 years)

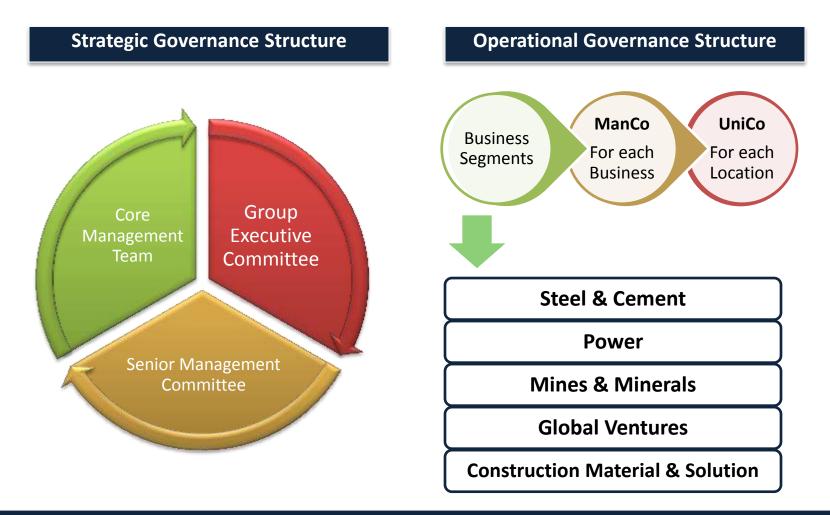


N.A. Ansari CEO, Oman Experience: >38 years.



Moving Towards Plural Leadership





Implementation of Strategic & Operational Governance Structure

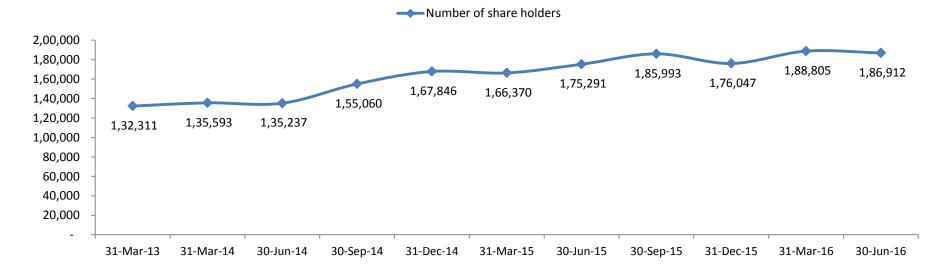


Shareholding of JSPL from FY13



	31-Mar-13	31-Mar-14	31-Mar-15	30-Jun-15	30-Sep-15	31-Dec-15	31-Mar-16	30-Jun-16
Promoters	59.13%	60.41%	61.29%	61.34%	61.89%	61.89%	61.89%	61.89%
Institutional Investors	27.45%	26.45%	22.66%	21.91%	19.53%	22.35%	21.08%	21.33%
Public and other share holding	13.42%	13.14%	16.05%	16.75%	18.58%	15.76%	17.03%	16.77%
Total	100.00%	100.00%	100.00%	100.00%	100.00%	100.00%	100.00%	100.00%
Number of share holders	1,32,311	1,35,593	1,66,370	1,75,291	1,85,993	1,76,047	1,88,805	1,86,912

Number of shareholders









Capacity Utilization

- Ensure Full Utilization of Steel Capacity
- Increase Operational efficiency of all processes
- Transition of product mix More "Value Added" & "Premium" products
- Commission & Commercial production from Rebar mill in Angul
- Optimally utilize power capacities to generate higher operating profits

Financial Prudence

- Cost Savings & Incremental Operating Profits by Completion of Angul Phase IB
- Substantially increase margins in Oman utilize full Rebar capacity
- Further reduction in Working Capital





Summary of Current Indian Economy:

Economic Activity:

- GDP Growth Rate: 7.6% (in FY16) & in the range of 7.6 to 7.7% in FY17 (as per RBI & World Bank)
- IIP for Jun'16: 2.1%
 - Manufacturing : 0.9%
 - *Mining: 4.7%*
 - Electricity: 8.3%
 - IIP for the Core Sector of 8 industries which comprises 38% weight of the Overall IIP has shown a rise of 3.2% for July'16 in the recently released data by Ministry & Commerce & Industry. The overall IIP is expected by Sep 2nd week.
- Forex Reserve: stood at \$367.2 Billion as on August 19
- Falling Interest rate: RBI kept Repo Rate unchanged at 6.5% in August
- Inflation Rate: CPI inflation has risen to 6.1% in July'16 from 5.7% in May'16

Repo Rate:

RBI kept Repo Rate unchanged in its latest Bi-monthly policy review meeting at 6.50% because of the significant increase in the retail inflation in the last two months (Jun: 5.7% & July: 6.1%).

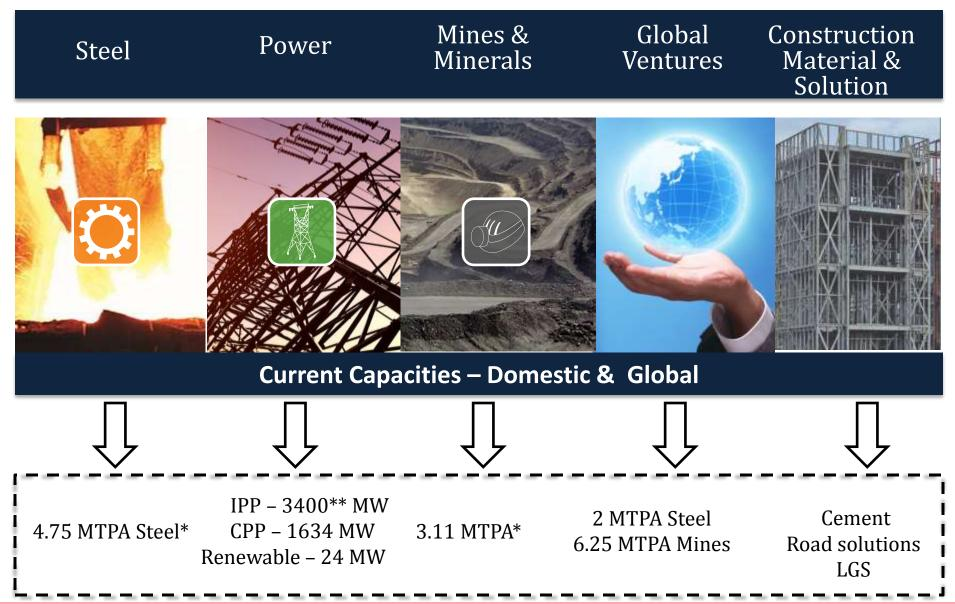
Oil & Gas Prices on a consistent decline since FY16 beginning

- Crude Oil prices increased by 12.7% during August 2016 (\$46.9/bbl)
- Henry Hub gas price decreased by 7.4% % during August 2016 (\$2.75/mill btu)



Business Segments



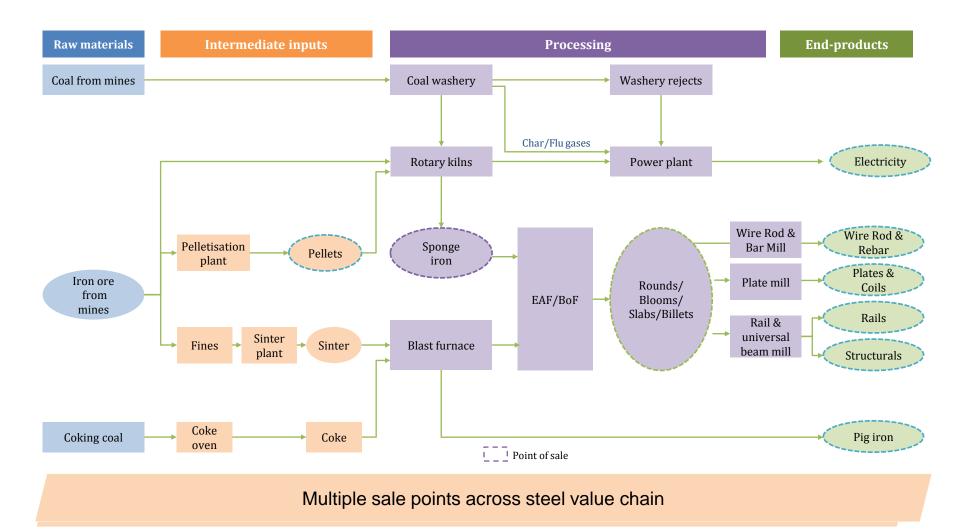


• Domestic **Includes 600 MW - synchronized





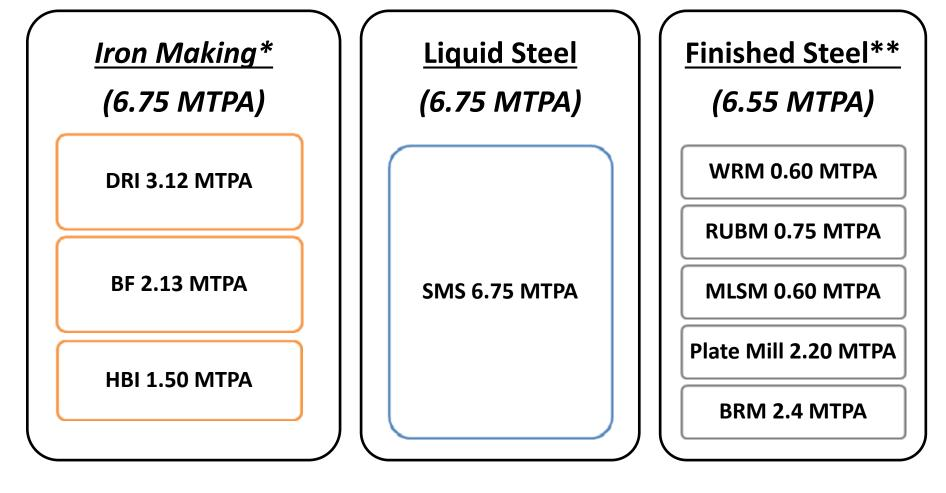
Integrated Operations with multiple point of sale





Steel Capacities across Life Cycle





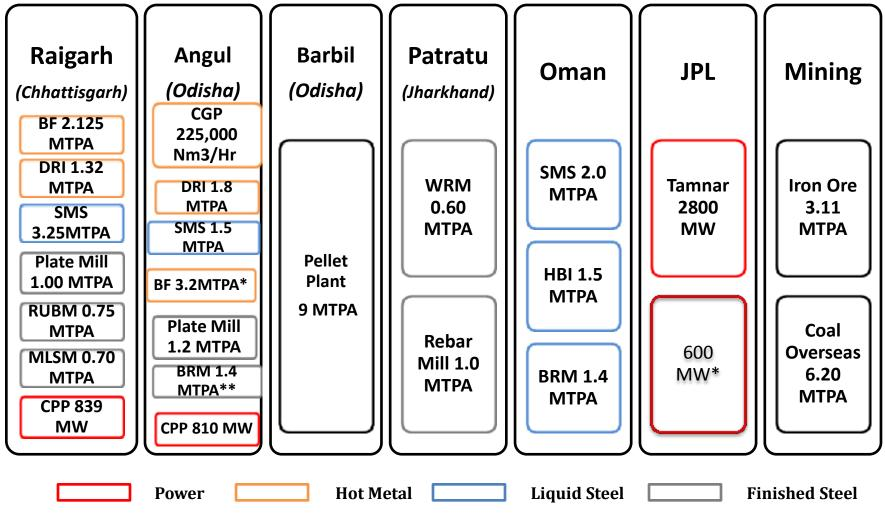
*BF in Angul 3.2 MTPA - Commissioning in FY17

**BRM in Angul 1.4 MTPA - Commissioning in FY17 Effective Finished Steel 7.95 MTPA

* To be commissioned



Integrated & Diversified operations of scale



*BF in Angul 3.2 MTPA - Commissioning in FY17

****BRM in Angul 1.4 MTPA - Commissioning in FY17**

*To be commissioned



JSPL Product Range





Rail Track Rail: IRS 52, UIC 60(E1&E2), UIC 54E Crane Rails: CR 80, CR 100



Parallel Flange Beams & Columns Sections: UB, UC, NPB, WPB, IPE and HE series. Size range: 180m to 900mm



Channel Sizes: 75mm to 400mm



Angles Sizes: 50mm to 250mm



Wire Rods Grades: MS, MC & HC, EQ, Boron and other Alloy Steel Size range: 5.2mm, 5.5mm to 22mm




Jindal Panther TMT Rebars Grades: 500, 500D, 550, 550D, 600 and CRS Size range: 6mm to 40mm, 45*, 50*



JSPL Product Range



FLAT PRODUCTS



Plates Width: 1500mm to 4900mm Thickness: 5mm to 150mm



Coils Width: 1500mm to 2500mm Thickness: 5mm to 25mm



Fabricated Structures Sections: H-type Beam, I-type Beams, Box Sections and Star Coulums Sections: Depth: 350mm - 3000mm, Flange Width: 250mm - 1000mm, Length: 3 to 18 meters


INNOVATIVE PRODUCTS



Cut & Bend Customized and Ready to Use TMT Rebars



Speed Floor Available Joist Depth: 200mm, 250mm, 300mm, 400mm



Welded Wire Mesh Width: 1200mm to 3200mm Length: 2000mm to 6000mm



Special Grade Plates – Angul






• Developed steel grades for various critical applications like boilers, ship building, petroleum pipes, high strength grades for automotive and earth movers, structural steel for oil exploration platforms, grades for making warships , ballistic launch applications and bullet proof vehicles, stainless steel low thickness plates for nuclear application

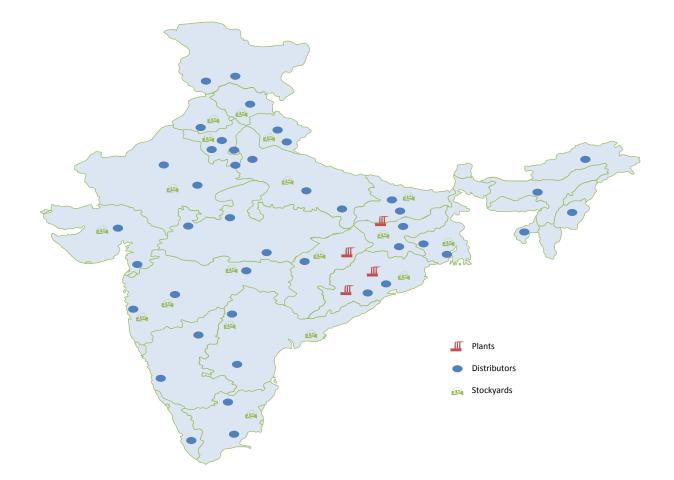




Value Added Products – help in higher Turnover & EBITDA margins



PANTHER Extensive Sales and Distribution Network JINDA



Pan India presence with multiple customer touch points



INDAL

	1					
CPW-	NPCIL	कोळण रेतने कॉपिरेशन लिमिटेड (भार समय क उक्स) सामि स्वार्थ का अपर राजस्वारमाण गा। अर्टल्ल्यान नेवित किलाविष्ठ	Bindi det äve svärdlässe fieldeta Belle kelfiko Raul CORPORATion Lita	Ó	N T T T T	
Hirtor Hallosziar Bareau of Indian Standards	पावरग्रिड		alva s vn BIJEL	Reli		
एनरीपीसी NTPC	इंडियनऑपल IndianOil	ter Research Security Reflection contrastives of contrast Rail Vikas Nigora Limited (A transmission of a finate Disservation)		LANCO	GL®	
JUSCO		Í Gan			GL Group	
SIMPLEX INFRASTRUCTURES LTD FALSE SECTION		Indiabulls	viraj projects	🧐 Punj Lloyd		
LARSEN & TOUBRO	👋 vedanta	JSW ISPAT STEEL LIMITED	FL <mark>Smidth</mark>	BANSAL INFRATECH FOREER SUBS INDIA LTE FOREER SUBS CONTRACTORE MEALTO (Powered by Preferitivesia)		
		JAYPEE	ESSAR	MAHARASHTRA SEAMLESS LIMITED	ABG	
नालको 🐼 NALCO	ची एण्ड आर B AND R	DG MAP	इंजीनियर्थ कि NGNERS इंडिया लॉनिटेड Dolivering Eccellines through Payle	Indian Boiler Regulations - 1950	Michally Bharat	

Customer base comprising large public and private sector clients

Copyright @ 2015 Jindal Steel & Power Limited 24





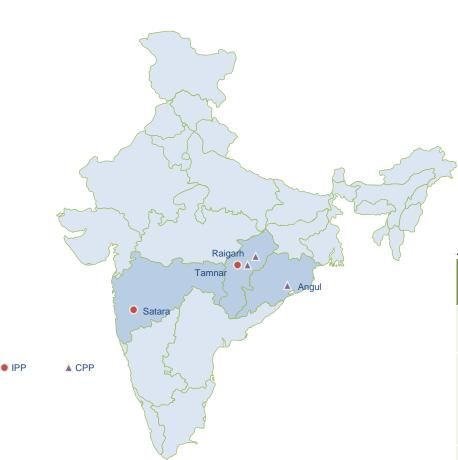
POWER BUSINESS







Power Capacities at a glance



Independent Power Projects (IPP)

Project	Capacity (MW)	Fuel	Configurati on	Status
Tamnar 1 ^{(a)*}	1,000	Coal	4x250 MW	Operational
Tamnar 2 ^(a)	2,400	Coal	4x600 MW	1,800 MW operational, balance 600 MW synchronized
Satara ^{(b)*}	24	Wind	18x1.5 MW	Operational

*Divestment announced

Captive power projects (within JSPL)

Project	Capacity (MW)	Fuel	Configuration	Status
DCPP, Raigarh	540	Coal	4x135 MW	Operational
JSPL, Raigarh	299	Coal & waste heat	2x25 MW & 40 MW (Waste heat) 2x55 MW 3x25 MW 24 MW	Operational
Angul, Odisha	810	Coal	6 x135 MW	Operational

One of the largest thermal portfolios in India



IPP - JINDAL POWER LIMITED





EUP -I 1000MW (4 X 250) EUP -II 1200MW (2 X 600) EUP -III 1200MW (2 X 600*)

*600 MW Synchronized, Await Commissioning





Key Contractual Arrangements for JPL



Raw materials, transmission & PPAs in place for achieving higher PLF





PPA Arrangements

			Period		Quantum
Project	ct Buyer Type		From	То	(MW)
Tamnar II (Phase 1)	Tamil Nadu	Long Term	Feb-14	Sep-28	400
Tamnar I	Tallill Nauu	Medium Term	Sep-12	Aug-17	200
Tamnar II (Phase 1)	KSEB	Long Term	Jun-16	May-41	200
Tamnar II (Phase 1)	KSED	Long Term	Oct-17	Sep-42	150
Tamnar II (Phase 1)	Chhattiagarh	Long Term	After commercial operation of Unit and for complete life of plant		60
Tamnar II (Phase 2)	- Chhattisgarh	Long Term	After commercial operation of Unit and for complete life of plant		60

Over 30% of total capacity tied up *

* Out of 3400 MW (IPP)





Upcoming PPAs

Procurer	Туре	Quantum (MW)	Schedule delivery	Tenure (years)
Uttar Pradesh	Long Term	2,800	0ct-16	15
Bihar	Long Term	500	3 year after submission of RFP	NA
Uttar Pradesh	Long Term	1,000	0ct-16	15
Railways	Medium/Long Term	210/180	Apr-17	1/12

JPL - Well placed on account of low capital cost base



JPL Financials



Particulars	Net Sales (Rs. Cr.)	PAT (Rs. Cr.)	Generation (MU)	PLF
Year 2015-16	3,015	(102)	9,542	59% (EUP1) 28% (EUP 2)
Year 2014-15	3,228	(171)	10636	93% (EUP 1)
Year 2013-14	2,457	1,107	8282	92%
Year 2012-13	2,510	1,113	7973	91%
Year 2011-12	3,040	1,765	8589	98%







JPL- Snapshot of Key Financials

Particulars	1QFY17	4QFY16	1QFY16	%YoY	%QoQ
Net Sales	668	692	616	8%	-3%
EBITDA	182	119	180	1%	53%
EBITDA%	27%	17%	29%		
PBT	(217)	(475)	(54)	302%	54%
Profit/(Loss) after Tax	(217)	(332)	(70)	-410%	35%
Depreciation + Amortization	322	647	243	-233%	-50%
Cash Profit	104	204	185	-44%	-49%
Generation (MU)	2171	2358	1875	16%	-8%
PLF (%) - 4X250 MW	51%	61%	45%		
PLF (%) - 3X600 MW	27%	26%	23%		

Increase in PPA offtake likely to push EBITDA margins up





GLOBAL VENTURES

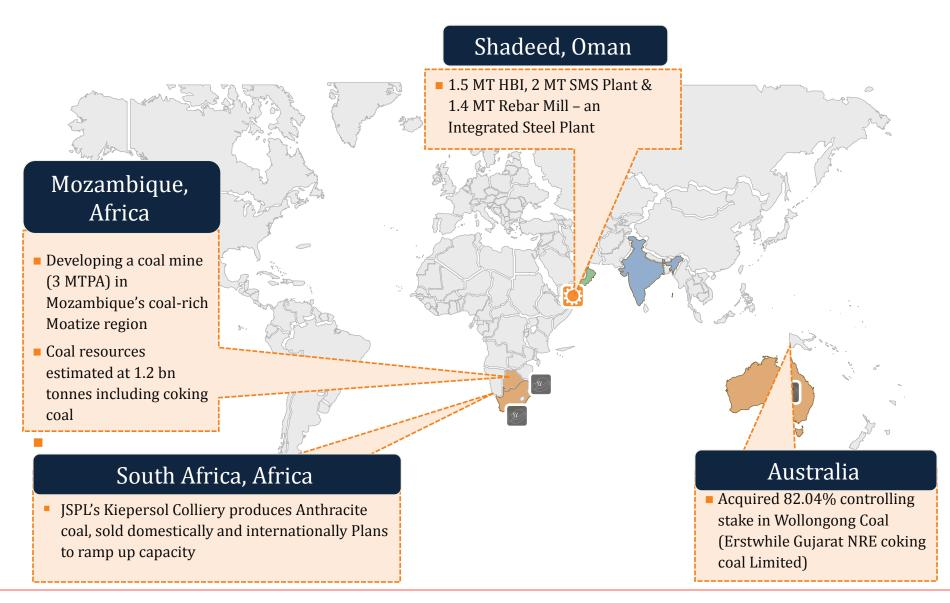


Corporate Office, Jindal Africa

Copyright @ 2015 Jindal Steel & Power Limited 33

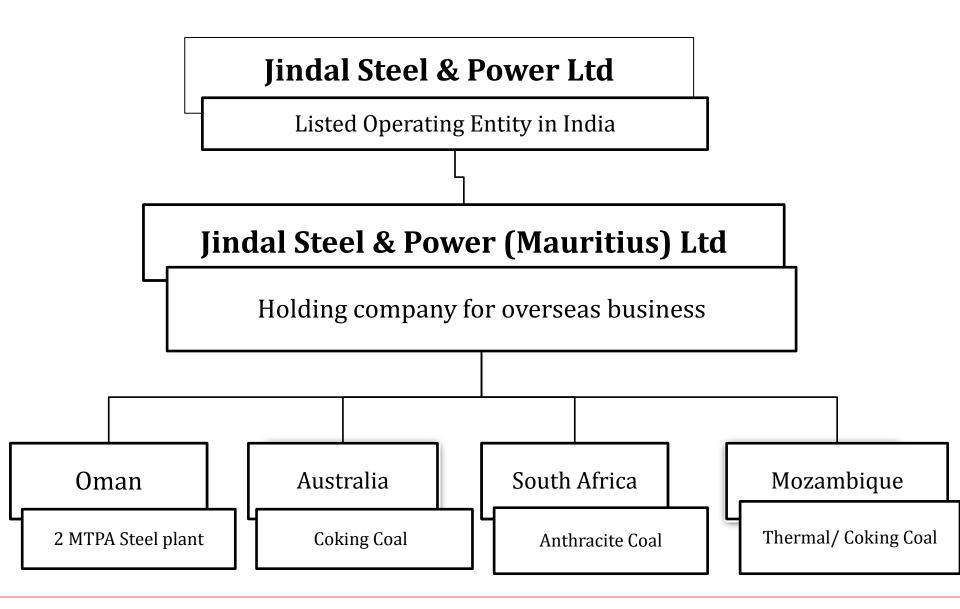


Summary of International Operations JINDAL





Holding structure for global operations





Jindal Shadeed Iron & Steel, Oman



Marching towards becoming a Fully Integrated Steel Plant









Oman - Salient Features

- First & Largest Integrated steel plant of Oman
- Third largest in Arabian Peninsula
- Port based steel plant
- Largest Arc furnace in Arabian Peninsula, with contracted natural gas
- Worlds Best Performing Midrex plant (category 1.5MTPA)
- Products : TMT Rebars, HBI, Blooms & Billets

Sourcing of Raw Materials - Oman Plant

- Iron Ore Pellets from Vale (Next door neighbour)
- Natural Gas from Oman Government through long term contract (at concessional prices)
- Scrap from External Purchase



Kiepersol Colliery, South Africa



An Underground Anthracite and Lean Bituminous Coal mine



- > **Location:** Piet Retief in Mpumalanga province, South Africa
- **Resources :** Up to 40 MT
- ➤ Reserves: 22 MT
- Products : Anthracite coal
- Mining Capacity : Can be expanded to 1.2 MTPA capacity annually





Open Cut Coking & Thermal Coal Mine



- Location: Chirodzi, Mozambique (105 kms from Tete)
- **Resources** : 2,000 MT
- ➢ Reserves: 132 MT
- Products : Semi Hard coking coal , High Grade Thermal Coal
- Mining Capacity : 3 MTPA





Mozambique - Salient Features



Thermal Coal Asset

Coking Coal Asset

Exploration License over 100 square kms. in Central Kalimantan


Medium to large size deposits of hard coking

- Large size deposit of low ash low sulphur thermal coal for open cast operation
- MoU signed with Bupati Barito to develop road for coal hauling
- Return load for 200,000 MT tonnages secured resulting in decrease of logistics costs
- Infrastructure developed in Moatize for storage and loading of coal into trains





Two Mines with Unique unmatched location & strategic advantages

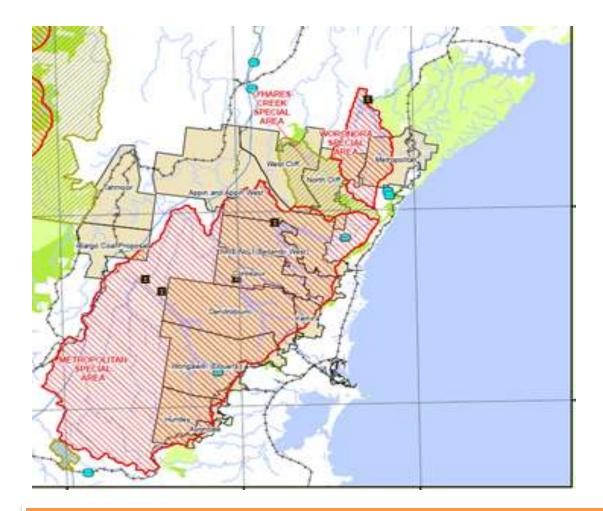


- Location: Russell Vale & Wongawilli (Wollongong 80 kms. South of Sydney)
- ➤ Reserves : 175 MT
- Products : High Quality Coking Coal
- Mining Capacity : Targeting 2 MTPA
- Logistics : Port Kembla Less than 20 kms





Australia - Salient Features



> Unique Geographic Location

- Wollongong(80 kms. South of Sydney)
- Experienced mining community available
- Port Kembla: Less than 20 kms with sufficient coal handling and Cape size capacity
- Easy and reliable connectivity through Rail and Road

Unique unmatched location with significant strategic advantages





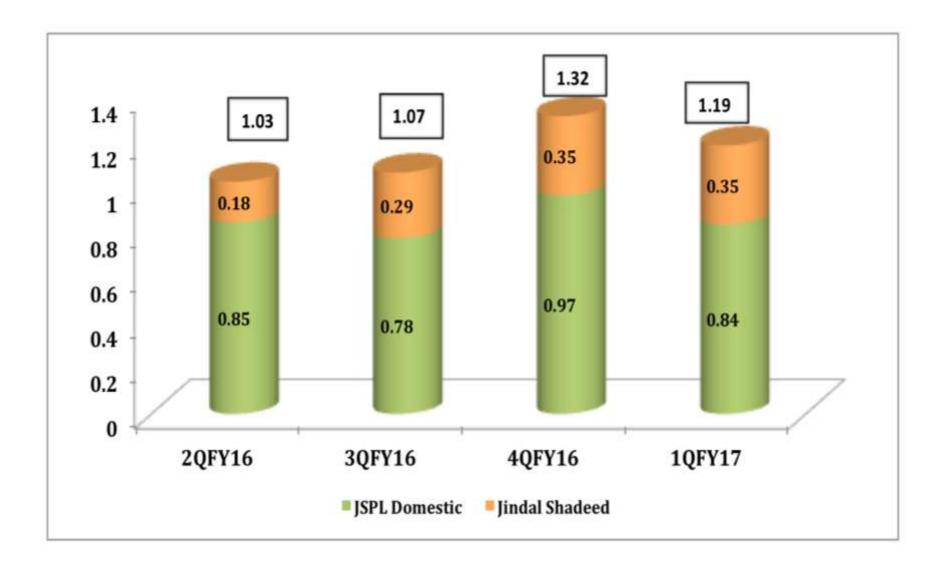
Financials & Operational Highlights







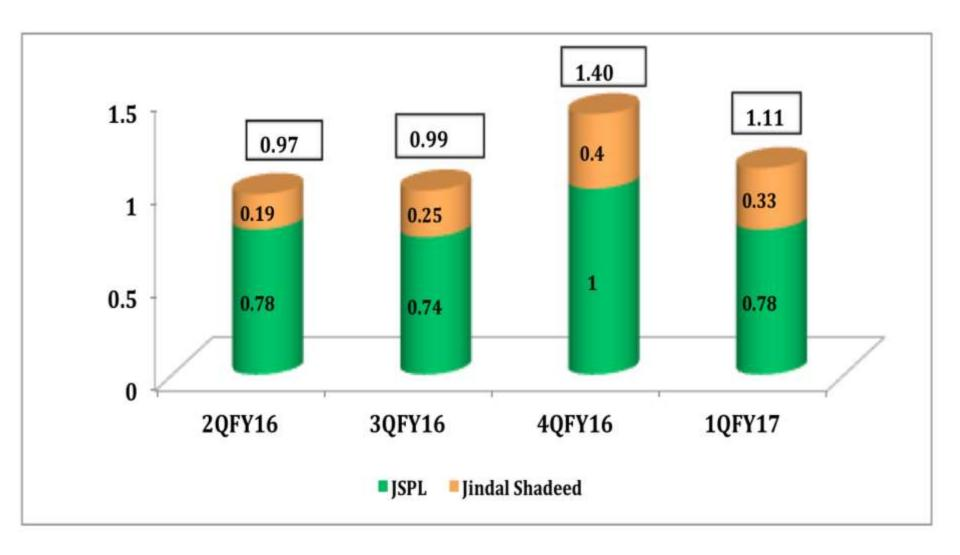
Consolidated Steel Production







Consolidated Steel Sales Volumes





Consolidated Financials at a Glance



	FY08	FY09	FY10	FY11	FY12	FY13	FY14	FY15	FY16
INCOME STATEMENT									
Revenue	5,539	10,913	11,152	13,194	18,351	19,807	19,286	19,584	18,412
EBITDA	2,253	5,908	5,232	6,398	6,935	6,669	5,776	5,667	3,483
PAT	1,251	3,007	3,635	3,804	4,002	2,912	1,894	-1,455	-1,999
Cash Profit	1,810	4,194	4,760	5,115	5,575	4,593	3,876	1,278	820
SIGNIFICANT RATIOS									
EBITDA Margin (%)	41	54	47	48	38	34	30	29	19
Net Profit to Sales (%)	23%	28%	33%	29%	22%	15%	10%	-7%	-11%
EPS (INR/Share) (a) (b)	13.5	32.4	39,1	40.8	42.4	31.1	20.5	-15.9	-21.8





Standalone 1Q FY 17 - Snapshot of Key Financials

Particulars	Q1 FY 17	Q1 FY16	Q4 FY 16	% Y-o-Y	% Q-o-Q
Total Revenue	3,124	3,126	3,436	0%	-9%
EBITDA	659	706	667	-7%	-1%
EBITDA %	21%	23%	19%		
Depreciation	489	636	483	-23%	1%
Finance Cost	601	690	644	-13%	-7%
Profit/(Loss) before tax(PBT)	(431)	(584)	(461)	26%	7%
Tax	(154)	(213)	(222)		
Profit/(Loss) after tax (PAT)	(277)	(371)	(239)	25%	-16%





Consolidated 1Q FY 17 - Snapshot of Key Financials

Particulars	Q1 FY 17	Q1 FY16	Q4 FY 16	% Y-o-Y	% Q-o-Q
Total Revenue	4,655	4,406	4,915	6%	-5%
EBITDA	984	1,009	888	-2%	11%
EBITDA %	21%	23%	18%		
Depreciation	917	996	1,184	-8%	-23%
Finance Cost	853	852	859	0%	-1%
Exceptional Item	(625)		113		
Profit/(Loss) before tax (PBT)	(1,380)	(753)	(972)	-83%	-42%
Tax	(141)	(194)	(376)		
Profit/(Loss) after tax (PAT)	(1,240)	(559)	(596)	-122%	-108%





Key Initiatives & Project Updates

Copyright @ 2015 Jindal Steel & Power Limited 49





Ushering Turnaround: Blast Furnace Construction, Angul







Ushering Turnaround: Coke Oven Plant Construction, Angul







Ushering Turnaround: Sinter Plant Construction, Angul







Converted : EAF to NEOF (Zero power furnace), Raigarh



- JSPL has successfully converted one of its Electric Arc Furnace(EAF) to a basic oxygen type furnace.
- Would result in i) lower Thermal coal requirement (as more hot metal produced through Blast Furnace route will be used) ii) power savings and iii) eliminates consumption of Electrodes.
- > This will result in substantial saving in our steel making (liquid steel) cost at Raigarh. .





Upgraded : 1.0 MTPA Plate Mill, Raigarh







Commissioned : 1.4 MTPA Rebar Mill, Oman







Construction & Solutions Growth : BKC, Mumbai

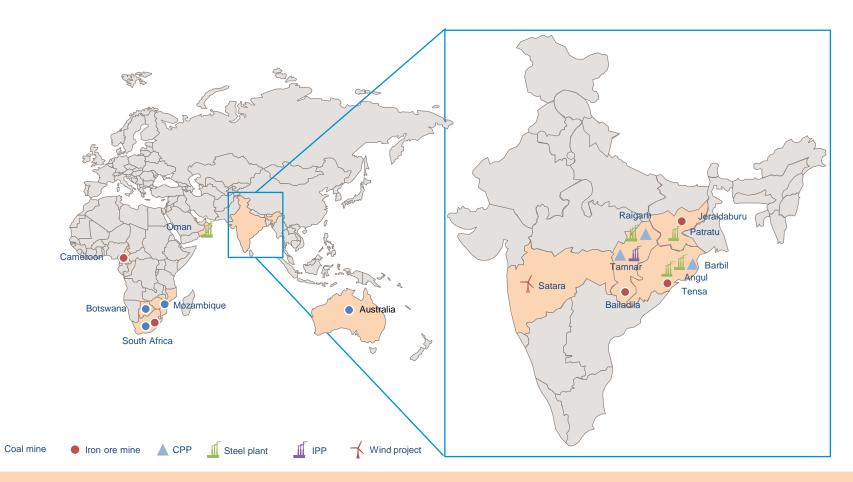






Facilities at a glance





Presence in resource rich regions well connected with evacuation infrastructure





Chhattisgarh State

Copyright @ 2015 Jindal Steel & Power Limited 59



JSPL, Raigarh












Heavy Machinery Division, Raipur













Odisha State



JSPL, Angul







Pellet Plant, Barbil









Jharkhand State



JSPL, Patratu













Jindal Shadeed, Oman







Jindal Shadeed, Oman







Making Sustainability A Focus Priority





A Responsible Corporate Citizen



9 PILLARS OF CSR





A Responsible Corporate Citizen



Health	Education & Skill development	Infrastructure	Women empowerment	Environment
85,000	15,000	2,50,000	1,000	87,000+
Adolescent Girls benefited from our healthcare initiatives	Students empowered through quality education	People provided with safe and clean drinking water	Women entrepreneurs developed	Saplings planted
200,000	24,000+	10,000	1,500+	343
People benefited from our health initiatives	People provided with vocational training	People benefited by 1,000 sanitation facilities	Women benefited by 150+ Self Help Groups through income generation activities	Acres of watershed developed



Health & Safety Best Practices





SAFETY INDUCTION



ON-THE-JOB SAFETY TRAINING



SAFETY REVIEWS



SAFETY AUDITS / INSPECTIONS



Health & Safety Best Practices





TOOL BOX MEETINGS



SAFETY AWARDS/REWARDS









Recent Awards & Recognitions

- JSPL-Barbil Pellet Plant awarded with most prestigious JIPM award for TPM –Excellence
 - First pellet plant in the world to be conferred with this JIPM award
- Jindal Shadeed won following laurels
 - Prestigious "Sultan Qaboos Award" for Industrial Excellence by the Ministry of Commerce and Industry on February 9, 2016
 - 2016 Steel Manufacturing Product Line Strategy Leadership Award, GCC'', at GIL 2016: Middle East, Dammam, Saudi Arabia on February 10, 2016
- Jindal Shadeed have received 2 Awards from Midrex
 - For the achievement of 5 Million tons of production within 4 years of Operation [2011 2014]
 - For the achievement of Exceptional annual operational availability for the year 2014 -98.51%. (Total 3 plants have received the awards out of 72 Midrex DR Plants in the world, and Jindal Shadeed stands number 2.)
- JSPL Raigarh got placed in Limca book of world records' for manufacturing longest 121 meter long single piece track rail
- JPL received "Par Excellence Award for 5'S implementation" by QCFI on 7th Nov'15





Award and Accolades for JSPL (2014-15)

- National Award for Excellence in Energy Management 2014, CII
- National Award for Innovative Training Practices, ISTD Delhi, 2014
- Dun & Bradstreet Infra Award 2014 in Power Category
- Chhattisgarh Industrial Health & Safety Award, Govt of Chhattisgarh, 2014
- Award for Innovative HR Practices, Global HR Excellence Awards, 2015
- Best CSR Practice Education, Think Media Inc., 2014
- Project Excellence Award, Global Symposium, 2014
- Procurement Excellence Award: "Outstanding Leader in Procurement" at the 2nd Annual CPO Forum India & Awards 2014.
- Innovation in Employee Retention Strategies, Greentech Foundation, 2014
- 2nd Best in Overall Mining Mega Mines Group, Annual Safety Fortnight Competitions, 2015



Other Award and Accolades



PLATINUM SPO

÷

CONSERVATION

2013	International Safety Award with merit 2014 by British Safety Council, UK. World CSR Congress Award 2013 Greentech CSR Award 2013	Global H
2012	Golden Peacock National CSR Award 2012	
	Ranked No.1 as Wealth Creator in India over a 10- year period (Business World)	
	Awarded the Dun & Bradstreet- Rolta Corporate Awards 2011	ety GREENTECH
2011	Ranked 3rd in the Metals Category of Business World's India's Most Respected Companies Survey Received the Forbes Asia's 'Fabulous 50' International Award	
	Golden Peacock Innovation Management Awards	
	Greentech Award for 1st Position in Metal & Mining Industries	and by
	World HRD Congress CSR Award on women empowerment	FOUND
	Rated the World's 2nd Largest Value Creator by Boston Consulting Group (BCG), based on Total Shareholder Return from 2005-2009, and the largest Value Creator in Mining and Materials category	
2010	Received the Forbes Asia's 'Fabulous 50' International Award	
2010	Golden Peacock Innovation Management Awards	र दिल्ली
	CSR Excellence Award 2010 by ASSOCHAM for promoting and propagating Corporate Social Responsibility initiatives	E JATIC DAY
	Received the CNBC's Most Promising Entrant into the Big League at IBLA	
2000	National Energy Conservation Award	
2009	Golden Peacock Innovation Award 2009	SEAT OF AREA
	Winner of 'Shrishti Green Cube Award 2009	
		CONTRACTOR OF A DESCRIPTION OF A DESCRIP





For any information please contact: -

Mr. Nishant Baranwal – Head, Investor Relations Tel : +91 11 41462198 Mobile:+91 8800690255 Email: - <u>nishant.baranwal@jindalsteel.com</u>



DISCLAIMER



This presentation may contain certain forward looking statements concerning JSPL's future business prospects and business profitability, which are subject to a number of risks and uncertainties and the actual results could materially differ from those in such forward looking statements.

The risks and uncertainties relating to these statements include, but are not limited to, risks and uncertainties regarding fluctuations in earnings, our ability to manage growth, competition (both domestic and international), economic growth in India and the target countries for exports, ability to attract and retain highly skilled professionals, time and cost over runs on contracts, our ability to manage our international operations, government policies and actions with respect to investments, fiscal deficits, regulations, etc., interest and other fiscal costs generally prevailing in the economy. Past performance may not be indicative of future performance. We do not undertake to update our forward-looking statements.

This presentation is not intended, and does not, constitute or form part of any offer, invitation or the solicitation of an offer to purchase, otherwise acquire, subscribe for, sell or otherwise dispose of, any securities in JSPL or any of it's subsidiary undertakings or any other invitation or inducement to engage in investment activities, neither shall this presentation nor the fact of it's distribution form the basis of, or be relied on in connection with, any contract or investment decision. The numbers & the contents in this presentation are purely indicative and subject to change.





THANK YOU