

Ref: SEC/SE/2023-24 Date: September 21, 2023

To, Corporate Relations Department BSE Ltd. Phiroze Jeejeebhoy Towers Dalal Street, Mumbai- 400001

BSE Scrip Code: 500096

National Stock Exchange of India Ltd. Exchange Plaza, 5th Floor Plot No. C/1, G Block, Bandra Kurla Complex Bandra (E), Mumbai – 400051

NSE Scrip Symbol: DABUR

Ref: Submission of information under Regulation 30 of SEBI (Listing Obligations & Disclosure Requirements) Regulations, 2015

Sub: Schedule of Analyst/Institutional Investor Meet

Dear Sir/Madam,

Pursuant to provisions of Regulation 30 of SEBI (Listing Obligations & Disclosure Requirements) Regulations, 2015, we wish to inform you that the officials of the Company shall be attending the following Investor Summit:

Day, Date and Time	Name of the Event	Place
Tuesday, September 26, 2023 at	J.P. Morgan India Investor Summit	Mumbai
10.00 AM	2023	

Note: The schedule of the aforesaid summit is subject to change due to exigencies on the part of Company/Organizer.

Please find enclosed a copy of presentation to be shared with investors in the J.P. Morgan India Investor Summit 2023. The Presentation is also being made available on the website of the Company at www.dabur.com.

Note: No Unpublished Price Sensitive Information will be shared at the said Summit.

This is for your kind information and records.

Thanking you,

Yours faithfully

For Dabur India Limited

(A K Jain)

EVP (Finance) and Company Secretary

Encl: as above

X



Investor Presentation

Sep 2023





Agenda



Dabur - Brief Overview



FY23 & Q1 FY24 Performance Overview




Strategic Pillars



Agenda



Dabur - Brief Overview

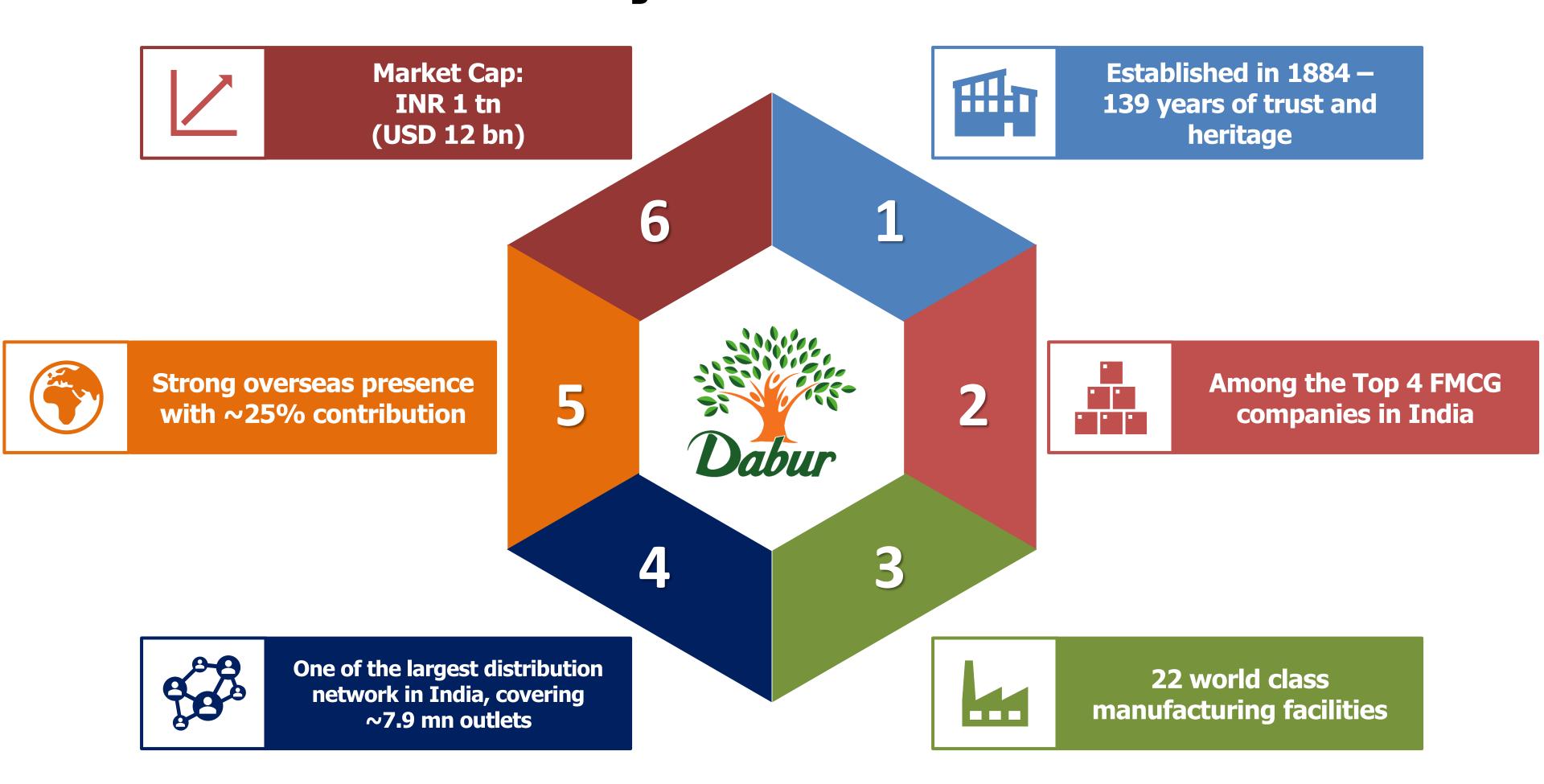


FY23 & Q1 FY24
Performance Overview



Strategic Pillars

Dabur – A Leader in Ayurveda and Natural Healthcare



Manufacturing Presence in India

Manufacturing facilities in India



Manufacturing
Presence in
Overseas Markets

Owned
Manufacturing
facilities overseas



Business Structure



Domestic Business

75%



















International Business

25%















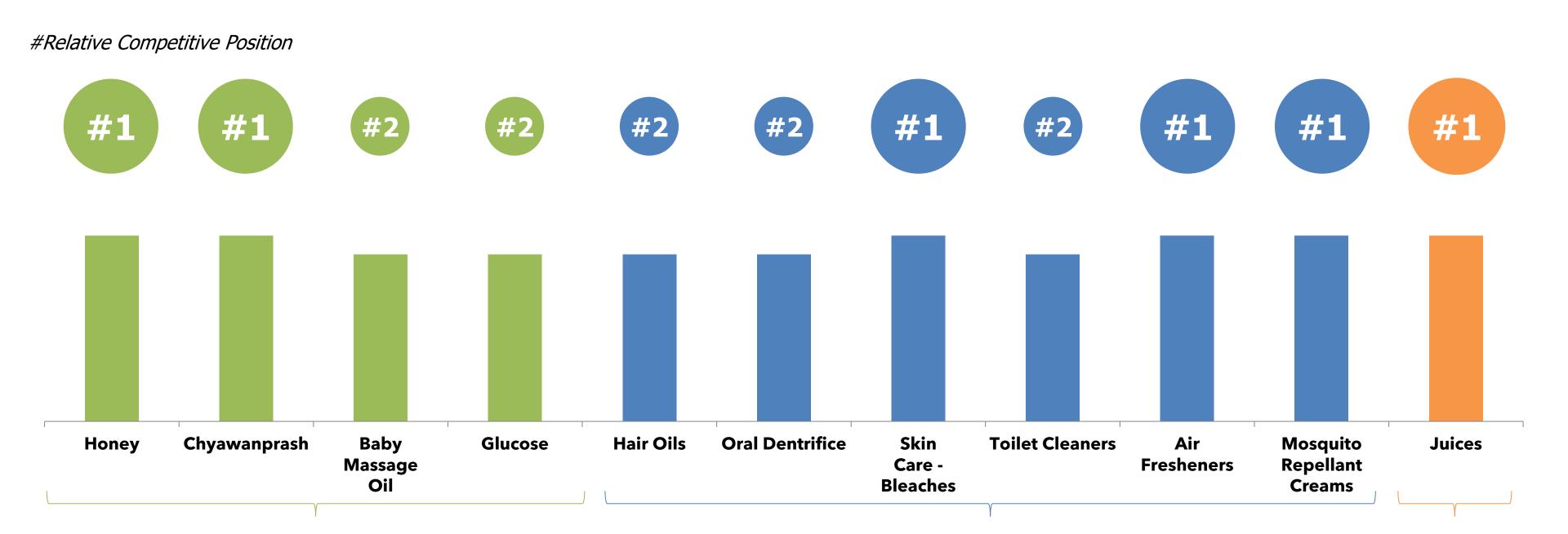


1 billion club brands

Revenue			Brands			
>1,500 cr	Real					
1,000-1,500 cr	Dabur RED PASTE	Amla Hair oil	Vatika- Naturals			
500-1,000 cr	Dabur	Chyawanprash				
	Hajmola	Ödonil Air Freshener	GIUCOSE-D ENERGY BOOST	Anmol	सरसों ऑवला केश तेल	Gulabari
100-500 cr (17 brands)	जांदर लाटा _{व्यमम}	Dabur Leil Tail	Dabur Babool TOOTHPASTE	Dabui	Herb I Toothpaste	Honitus **
	ODOMOS'	(fem.)	HOBBY	FORMERLY ORGANIC ROOT STIMULATOR	MESWAK TOOTHPASTE	Badshah

Market Leadership in Domestic Business

Leading position in key categories across verticals



Healthcare

Home and Personal Care

Foods

Market Leadership in International Business

	#1	#2	#3
Saudi Arabia	Hair Oil Hair Cream Hair Gel Hair Mask		Hair Serums Depilatories
Egypt	Hair Oil Hair Cream Hair Mask	Hair Gel	Hair Serums
United Arab Emirates	Hair Oils Hair Cream Hair Gel Hair Mask	Hair Serums Depilatories	Toothpaste



Agenda



Dabur - Brief Overview



FY23 & Q1 FY24 Performance Overview

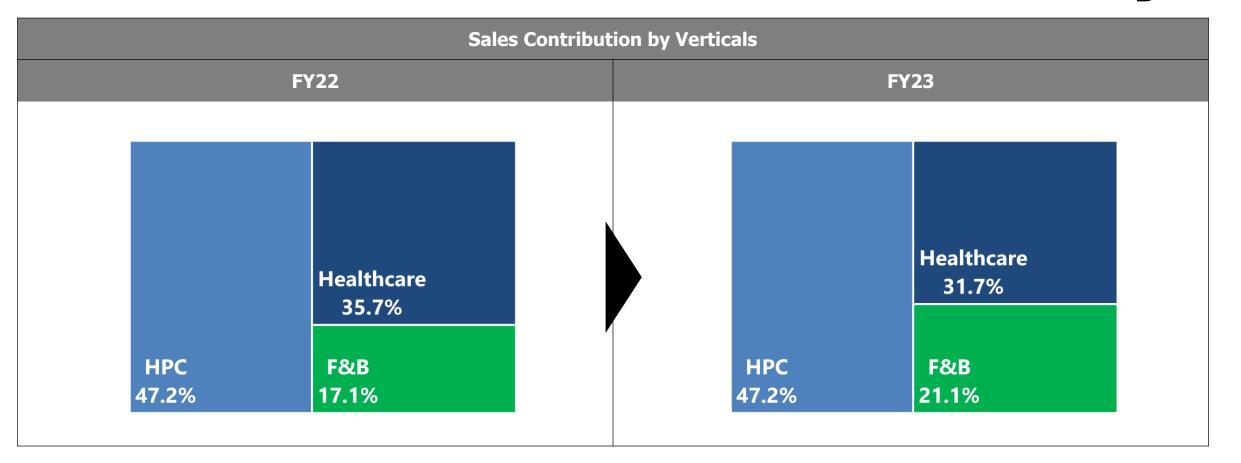


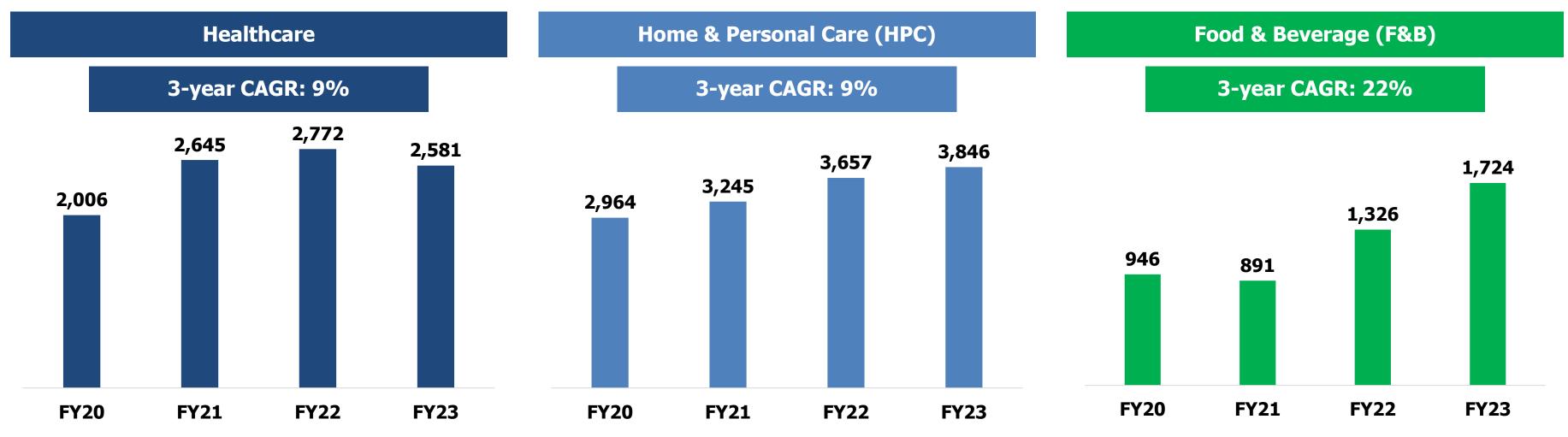
Strategic Pillars

FY23 | Performance Highlights

INR 2,164 cr	18.8%	INR 1,707 cr (PAT Margin: 14.8%)
Consol Operating Profit in FY23	Operating Profit Margin in FY23	Consol Profit in FY23
INR 8,684 cr	6.2%	11%
India Business crosses 8,500 cr to close the FY23 at	India Business Revenue Growth in FY23	India Revenue 3-year CAGR
INR 11,530 cr	5.9%	10%
Consol Revenue crosses INR 11,000 cr to close FY23 at	Consol Revenue Growth in FY23	Consol Revenue 3-year CAGR

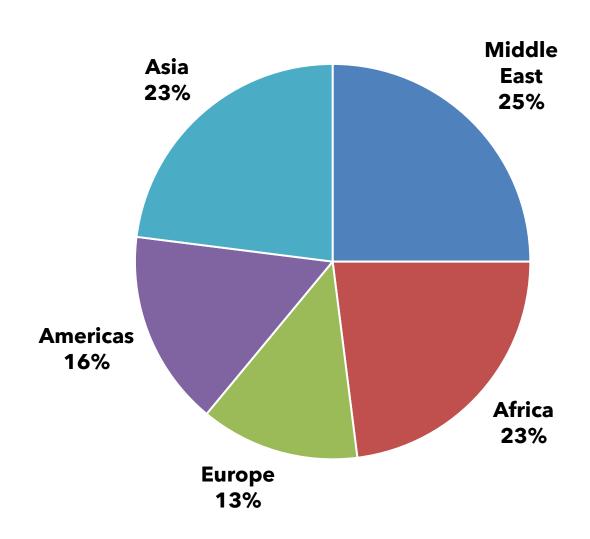
FY23 | Domestic FMCG Business Growth - By Verticals

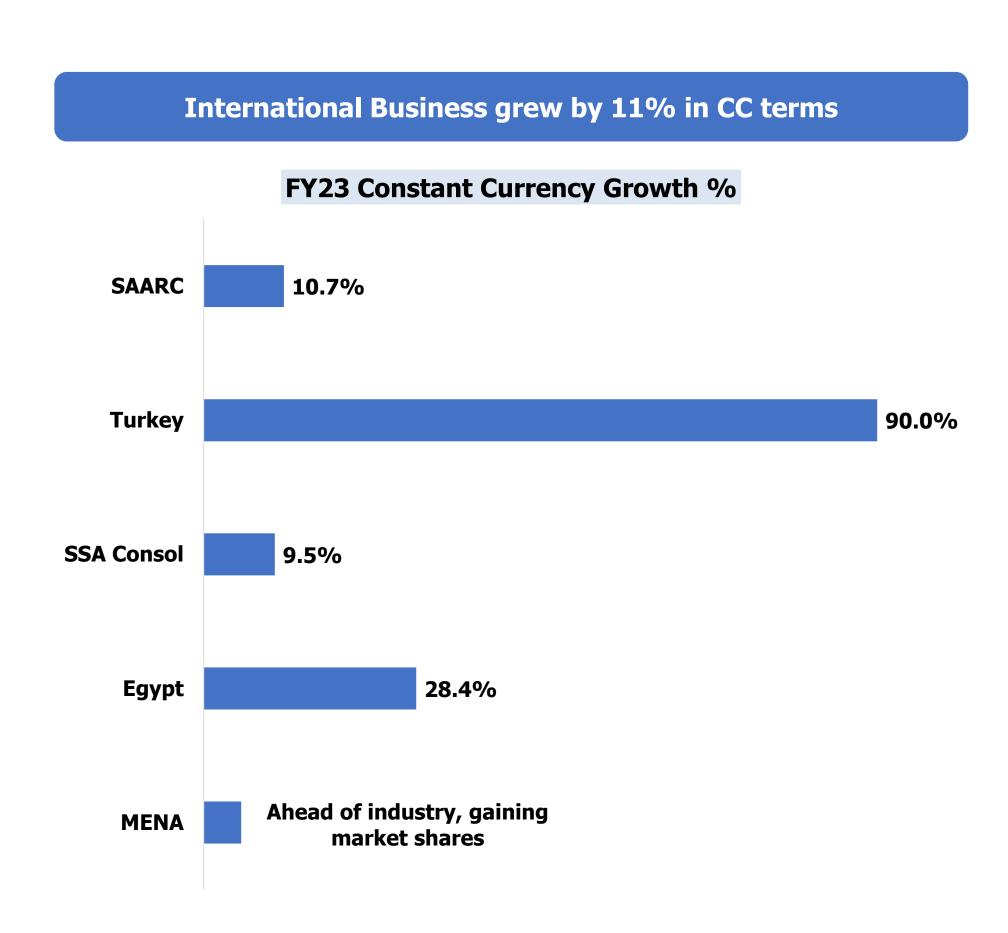




FY23 International Business – Performance Overview

International Business FY23 Revenue Breakdown

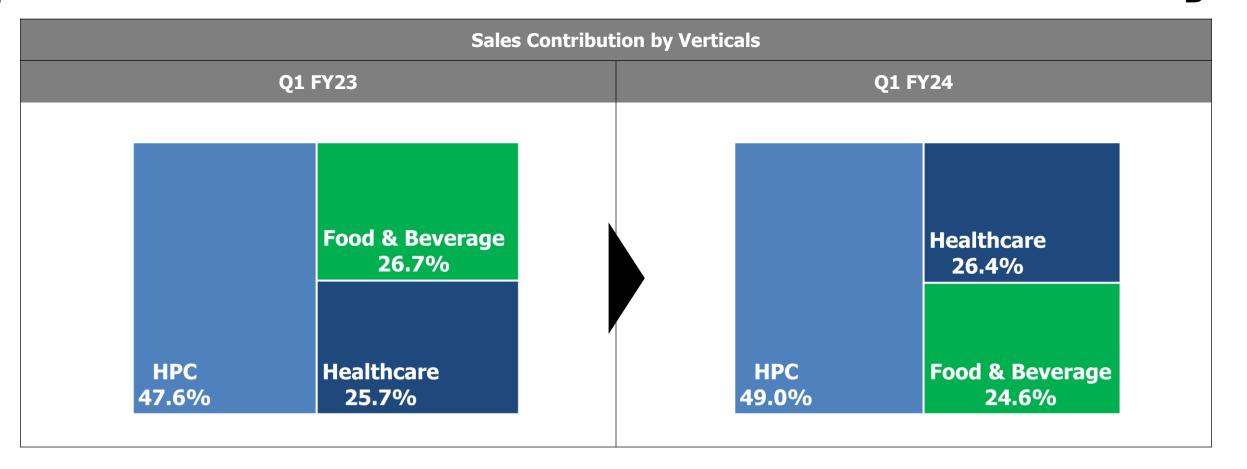


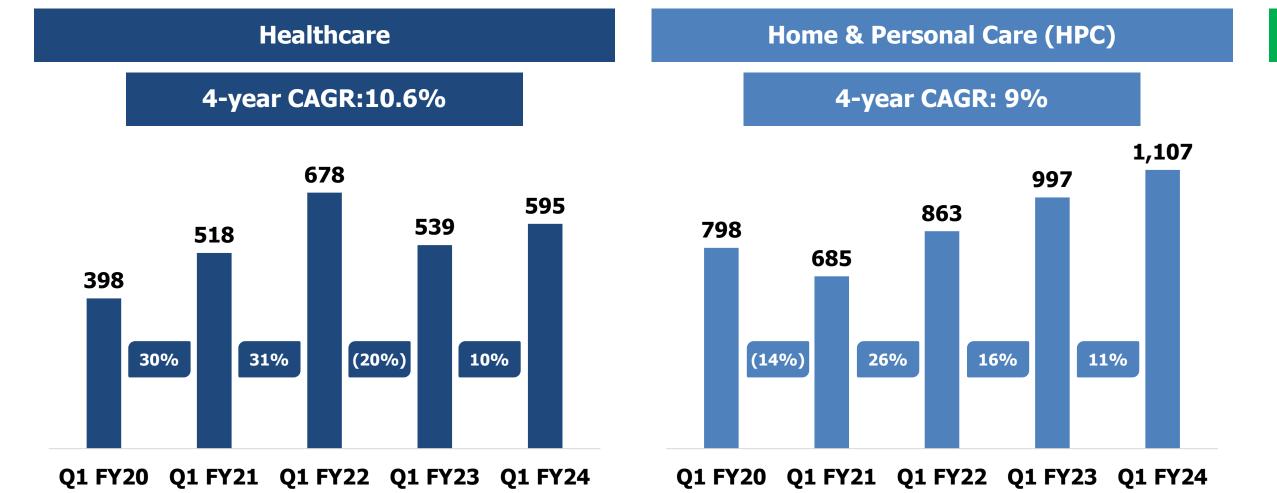


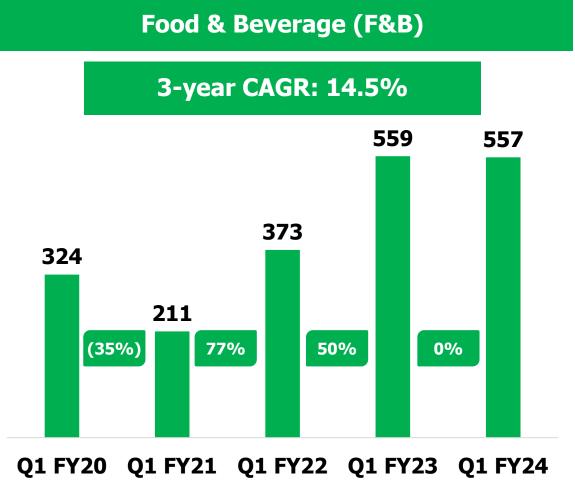
Q1 FY24 | Performance Highlights

Consol Revenue crosses INR 3,000 cr to close Q1 FY24 at	Consol Revenue CC Growth in Q1 FY24	Consol Revenue 4-year CAGR
INR 3,130 cr	13.3% (INR growth of 11%)	8.3%
India Business Revenue in Q1 FY24	India Business Revenue Growth in Q1 FY24	India Revenue 4-year CAGR
INR 2,347 cr	8%	10%
Consol Operating Profit in Q1 FY24	Operating Profit Growth in Q1 FY24	Operating Profit Margin in Q1 FY24
INR 605 cr	11.2%	19.3% (6 bps increase)
Reported PAT after Minority in Q1 FY24	PAT after minority excluding amortization of Badshah acquisition	Ex-Amortization, PAT growth of
INR 464 CT	INR 475 cr	8%

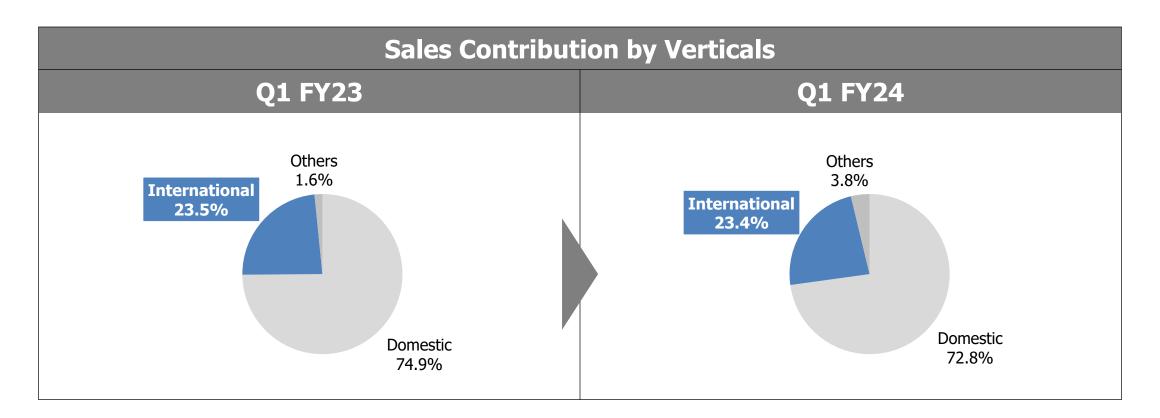
Q1 FY24 | Domestic FMCG Business Growth - By Verticals



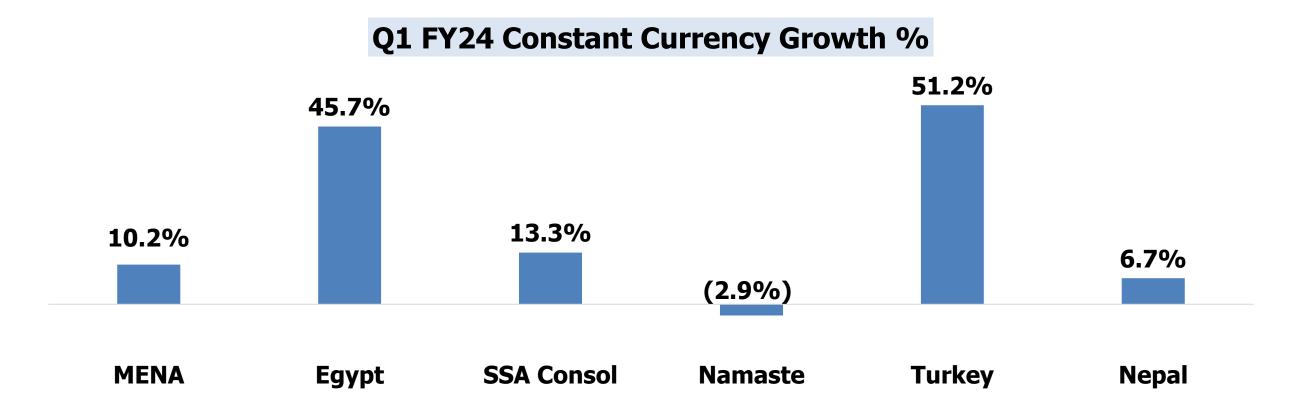




Q1 FY24 International Business – Performance Overview



International Business grew by 20.6% in CC terms (10.2% in INR terms)





Agenda



Dabur - Brief Overview

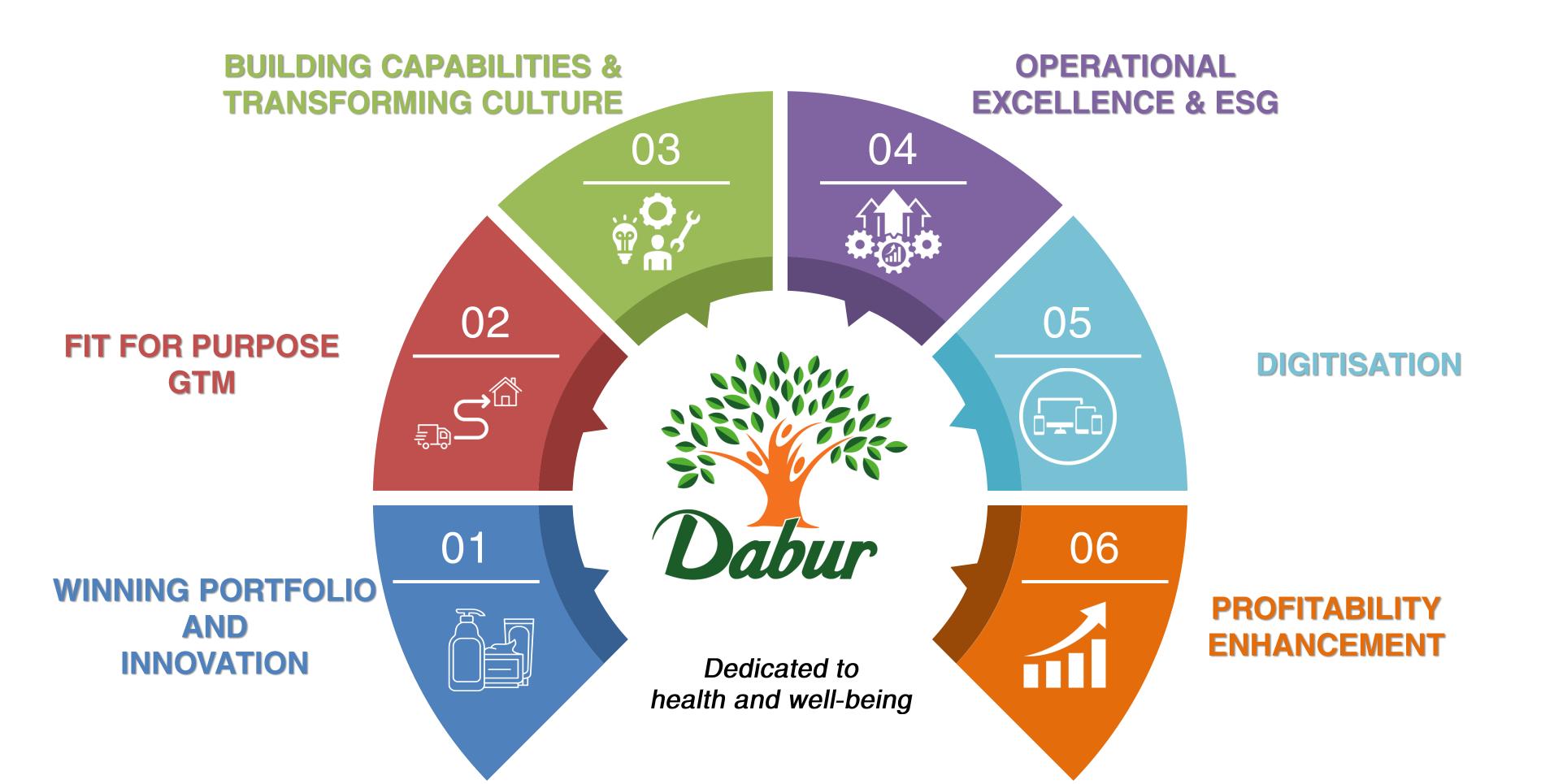


FY23 & Q1 FY24
Performance Overview

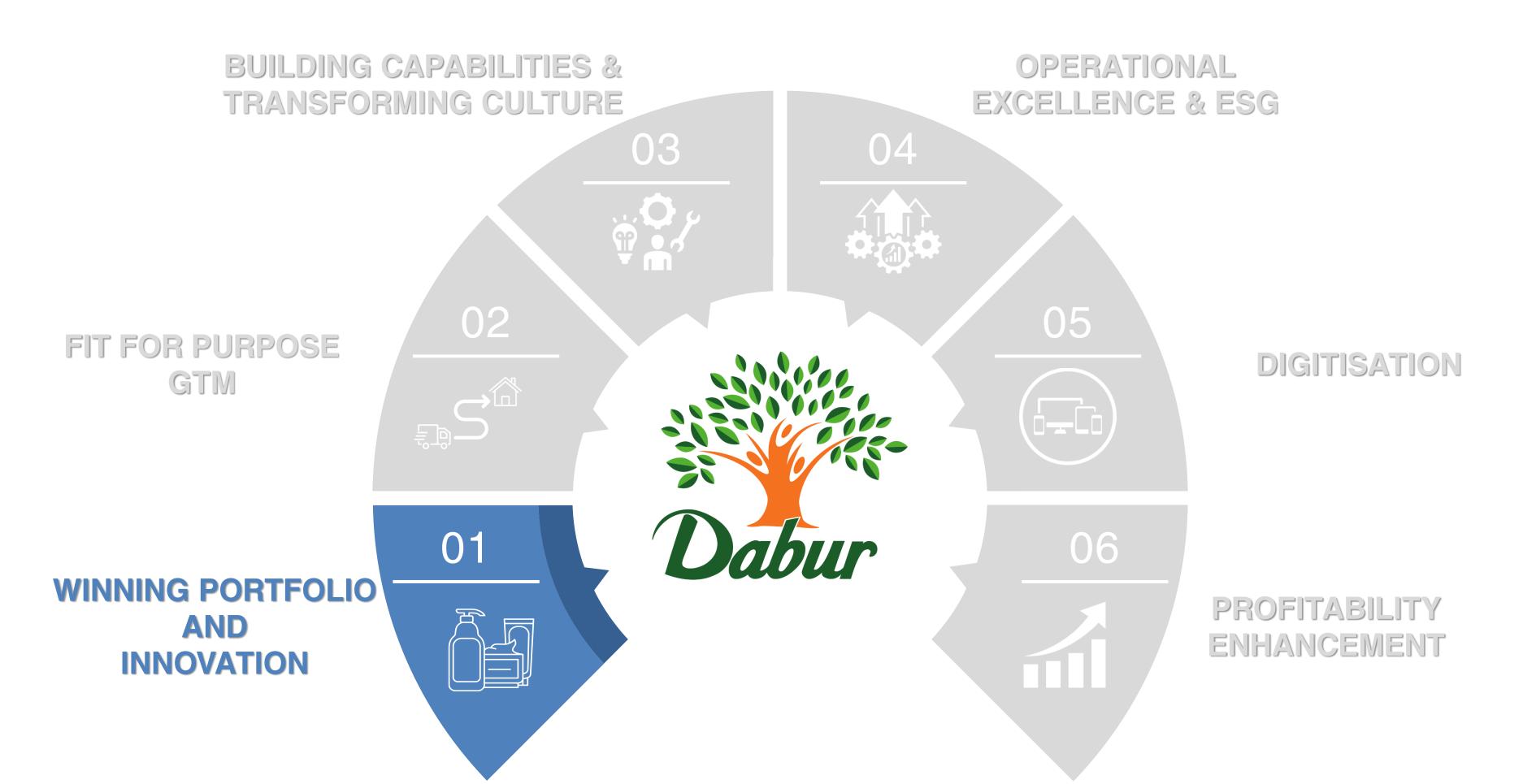


Strategic Pillars

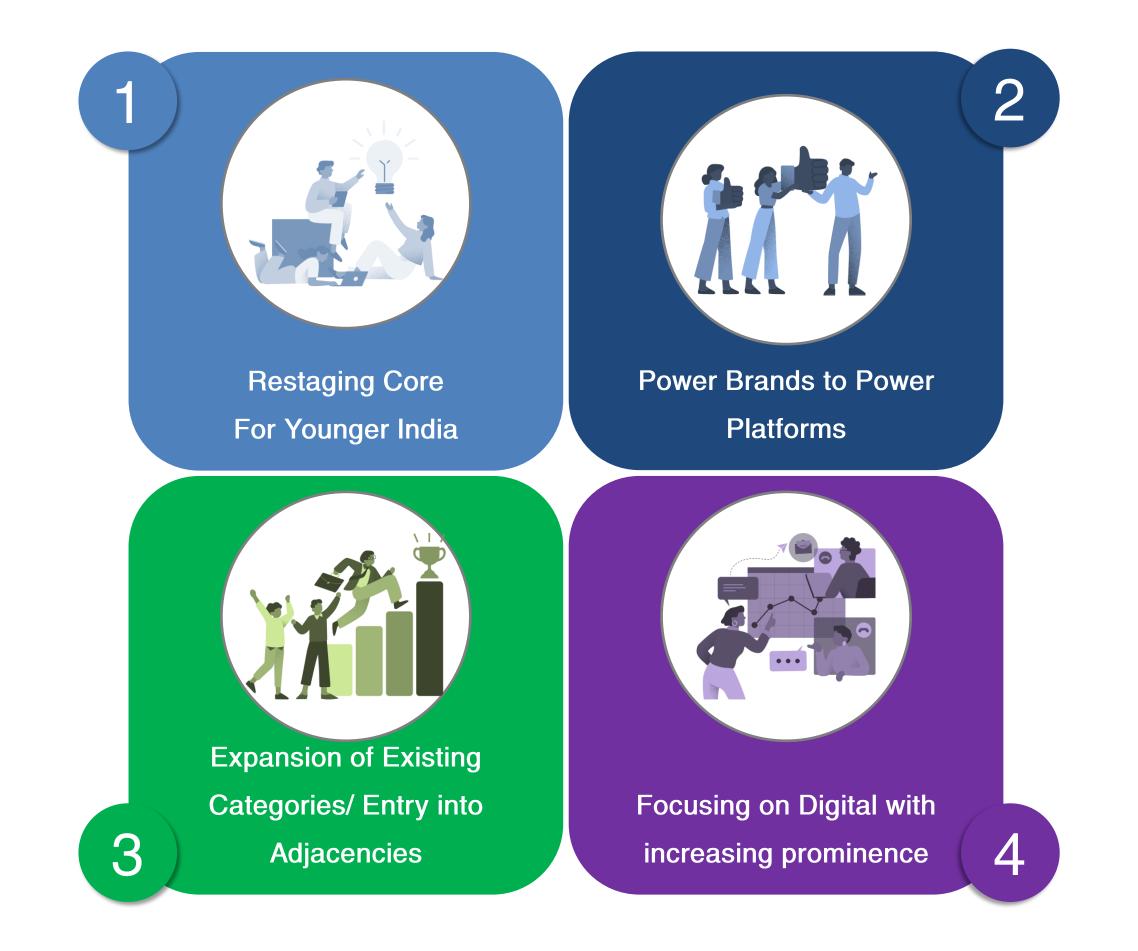
Business Metamorphosis continues



Business Metamorphosis continues



WINNING PORTFOLIO AND INNOVATION FOR CHANGING INDIA





Restaging Core For Younger India

Stronger Scientific Claims

Dabur Amla: **2X** Stronger Hair

World's No. 1 **Hair Oil**



Dabur Chyawanprash:

Strength to **Fight 100+ Diseases**

3x Immunity Scientifically Tested



Dabur Red Toothpaste:

3X Better Gum care, **Plaque, Stain**removal



Stronger Scientific Claims

Increasing Relevance through **New Age Formats**

Aspirational Packaging

Dabur Lal Tail:

2X faster physical growth



Dabur Honitus:

Clinically tested Fast Relief

Starts Action on Cough from 15 mins



Odomos:

99.9%

Protection



Increasing Relevance through New Age Formats

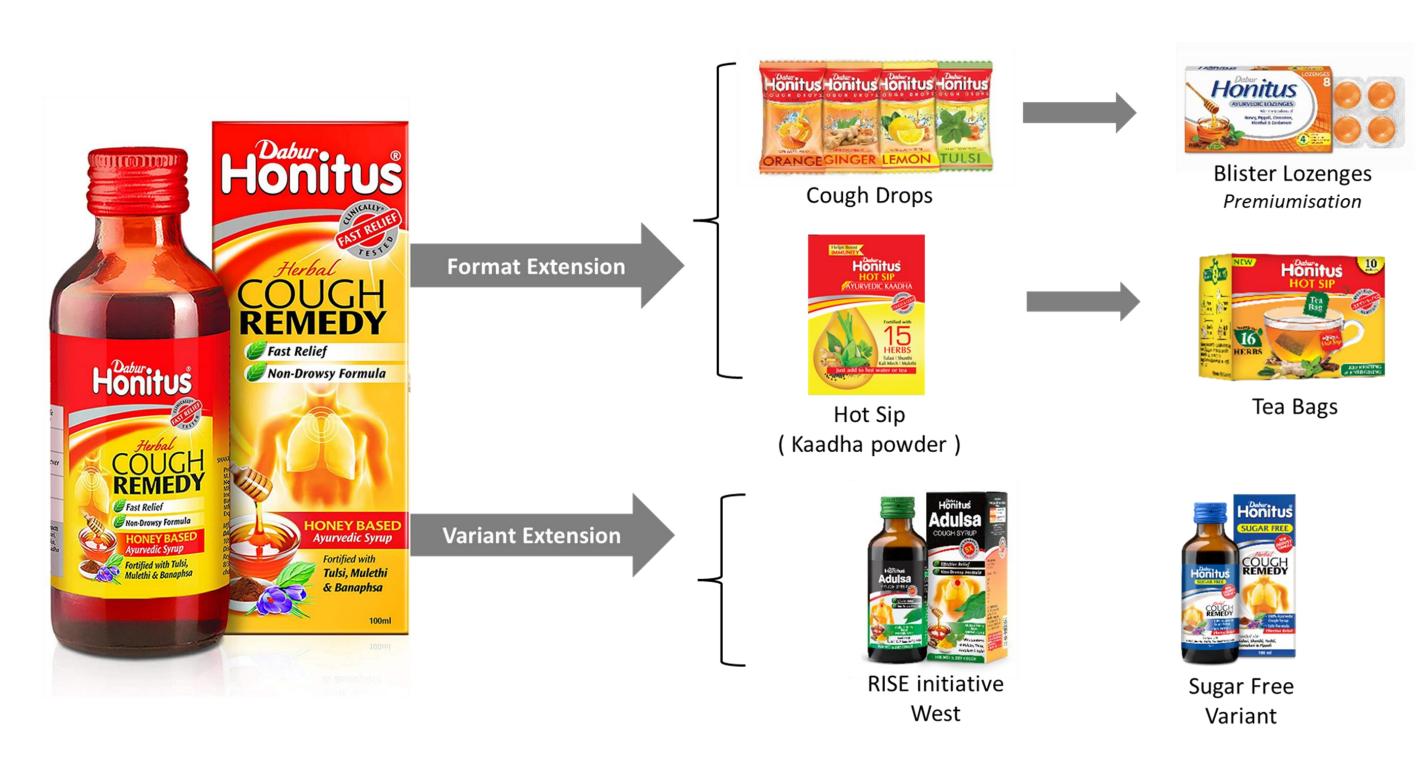




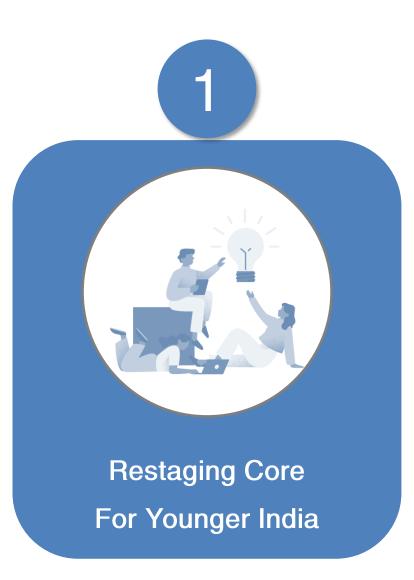
Stronger Scientific Claims

Increasing Relevance through New Age Formats

Aspirational Packaging



Increasing Relevance through New Age Formats

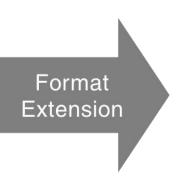




Increasing Relevance through New Age Formats

Aspirational Packaging

















Mosquito Repellent Gels

Fabric Roll on

Mosquito Repellent Lotions





Odomos Naturals





Odomos LVP



Insecticides



Restaging Core For Younger India

Stronger Scientific Claims

Increasing Relevance through New Age Formats

Aspirational Packaging

Aspirational Packaging









Aspirational Packaging







Stronger Scientific Claims

Increasing Relevance through New Age Formats

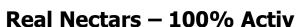
Aspirational Packaging





Transition from Power Brands to Power Platforms | F&B







Real Nectars



Real Vitamin Boost



Real Masala Range







Real Aloe Power



Real Plant Based Drinks







Real Activ Coconut Water











Real Mango Drink

Real Fizzin



Real Milkshakes



Real PET



Real Peanut Butter

Transition from Power Brands to Power Platforms | HPC









Red Bae Fresh Gel

Red Pulling Oil





















Amla Aloe Vera

Amla Kids









(Onion & Olive)





Neelibhringa21 Hair Oil





International Range


Transition from Power Brands to Power Platforms | Healthcare















Honey Tasties (Spreads)



Himalayan Honey







Health Variants







Gur Chyawanprash

Kesar Prash

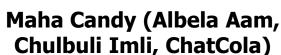












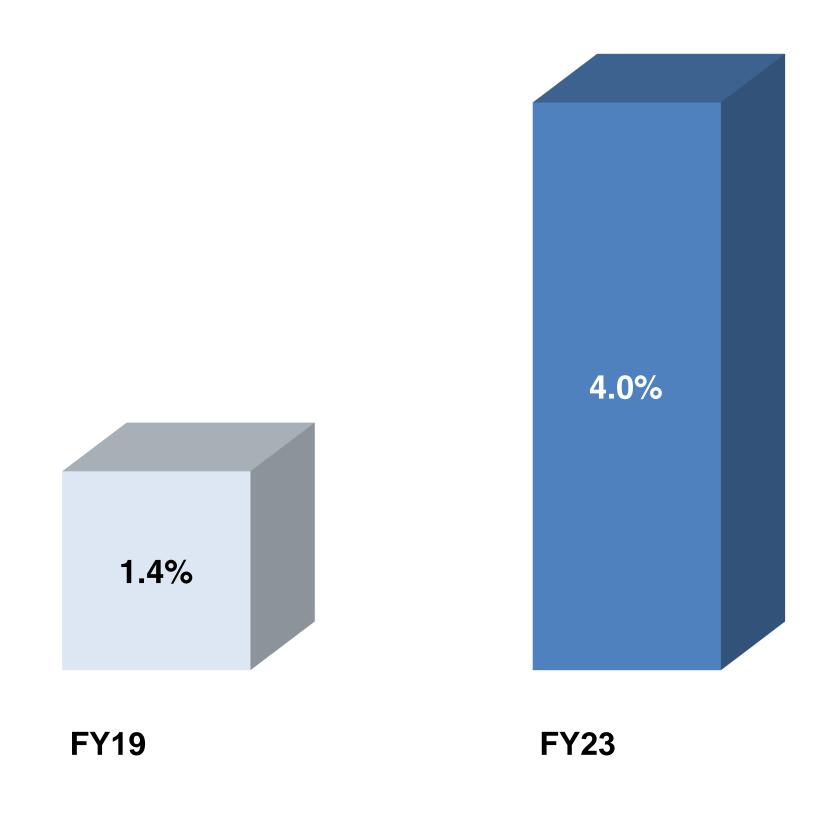


Amla Candy



Tingoli

Innovation Pace Has Picked Up



Scaling Existing Categories by Entry into New Adjacencies













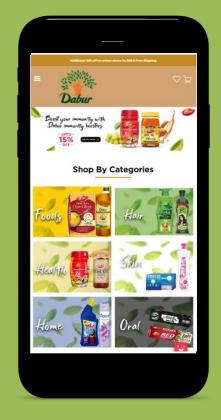
Digital continues to gain prominence

Spends towards digital increased to

31%

in FY23 (vs <10% in FY18)

Building a direct connect with consumers through DaburShop



New-age command center established for Social Listening



E-commerce business

built up in last few years, contributing to

~9% of the business (best in industry)

771

Digital Campaigns in FY23
leading to
3.4 bn Impressions &
1.4 bn Views

Programmatic spends at

74% in FY23

(vs <40% in FY20)

Partnering with

2,000+ influencers

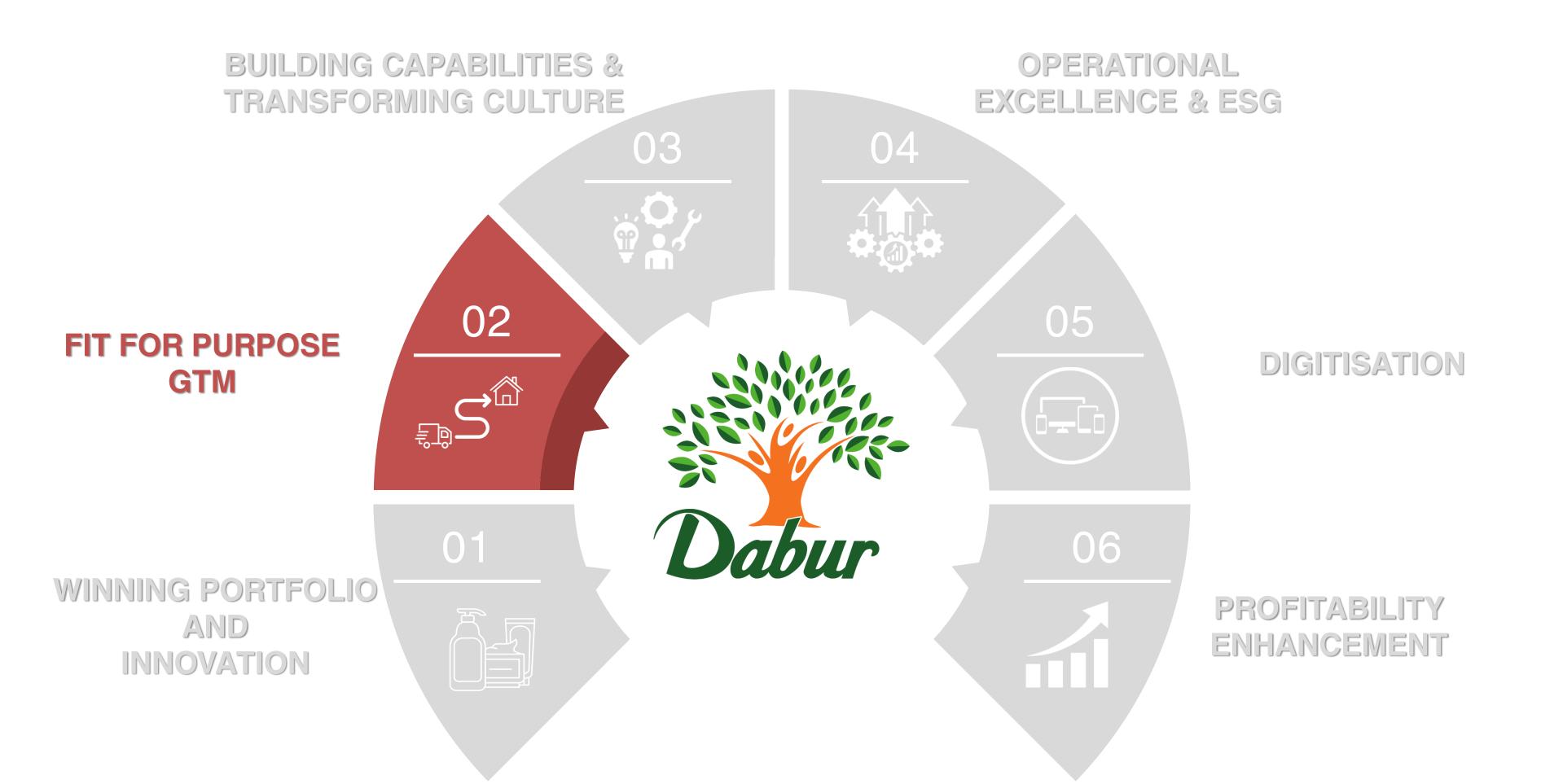
in India (221 MN Reach, 341 MN Views in FY23) 46 Awards
in FY23





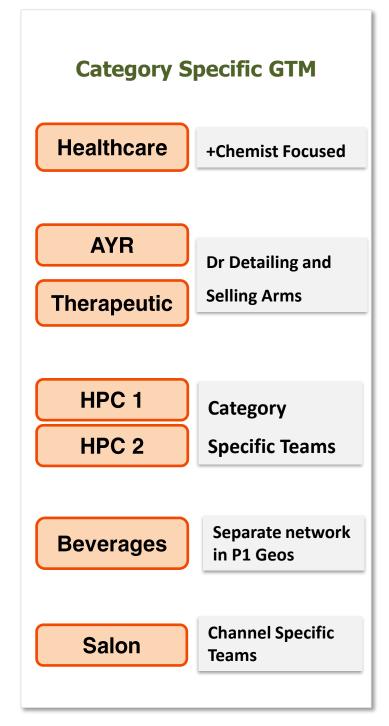


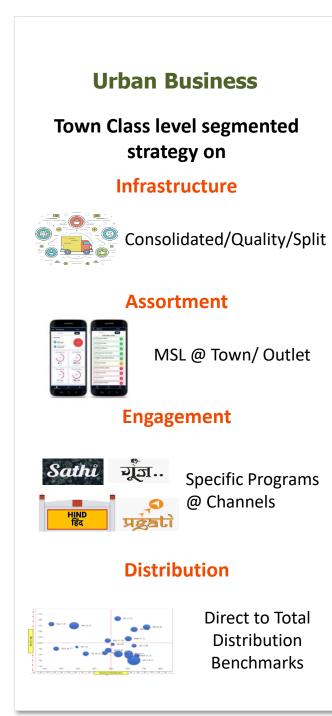
Business Metamorphosis continues

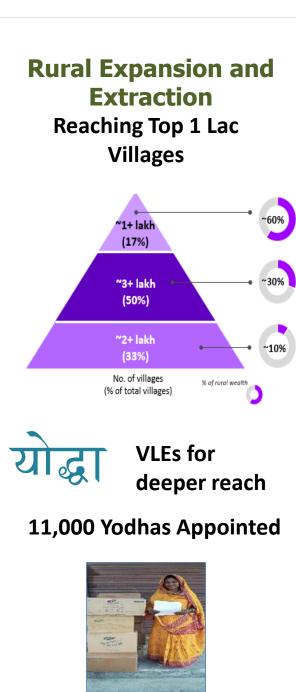


Fit for Purpose GTM

Ghar Ghar Dabur







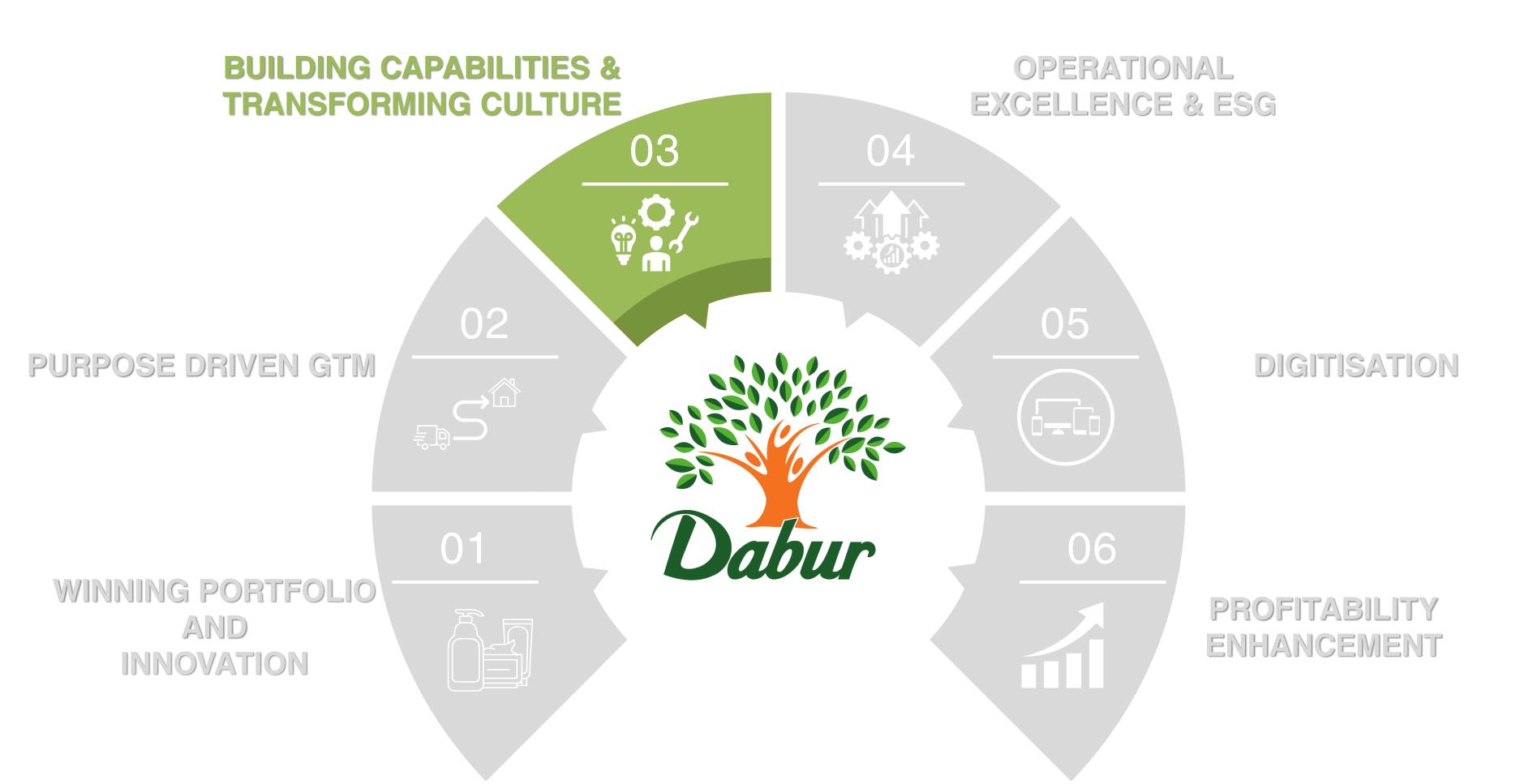
Driving new age channels Operation model change to strengthen and bolster the Channels Alternate Channels Head MT & E-B2C Head E-B2B and C&C Head **Enterprise Head Increasing Salience of New-Age Channels FY19 FY23** 12% 20%



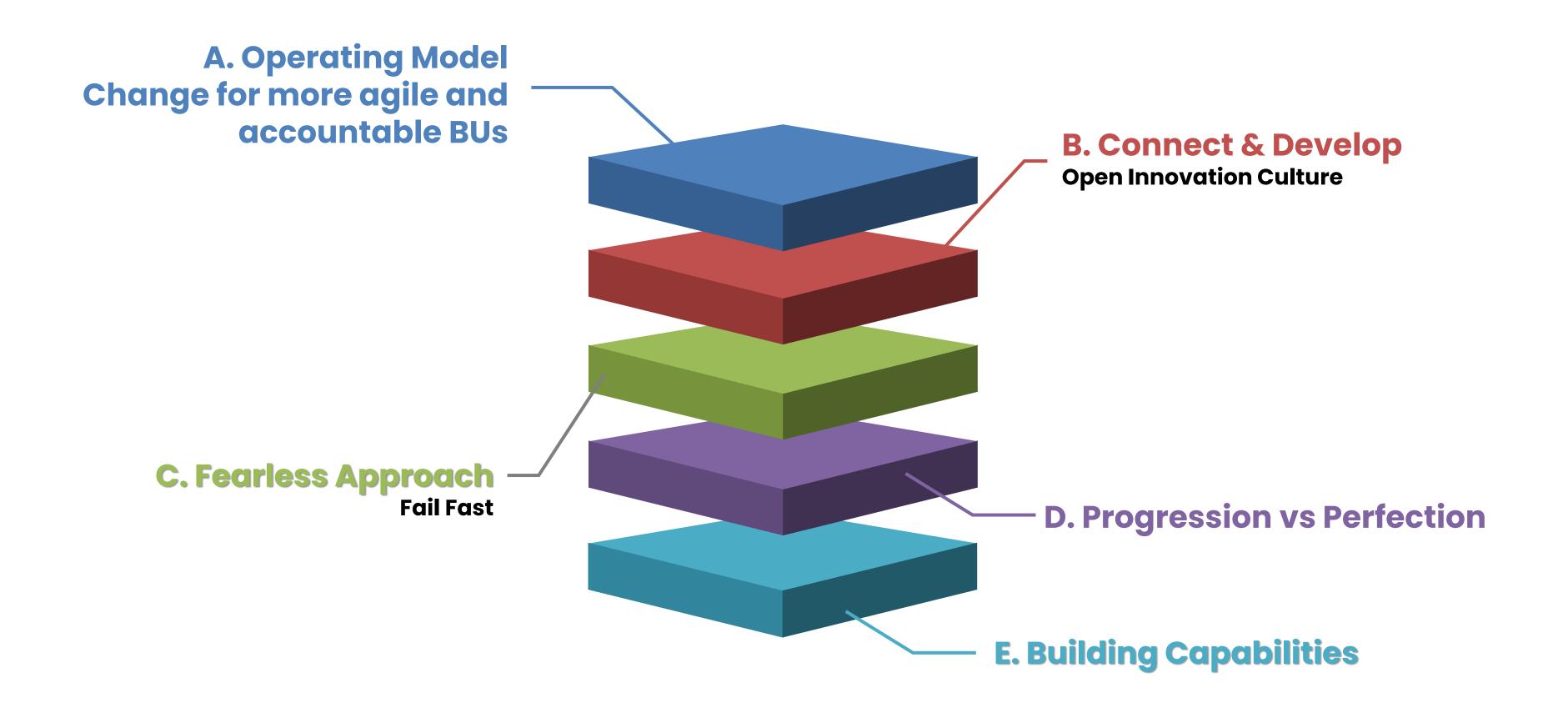
Distribution Expansion and Efficiency Improvement



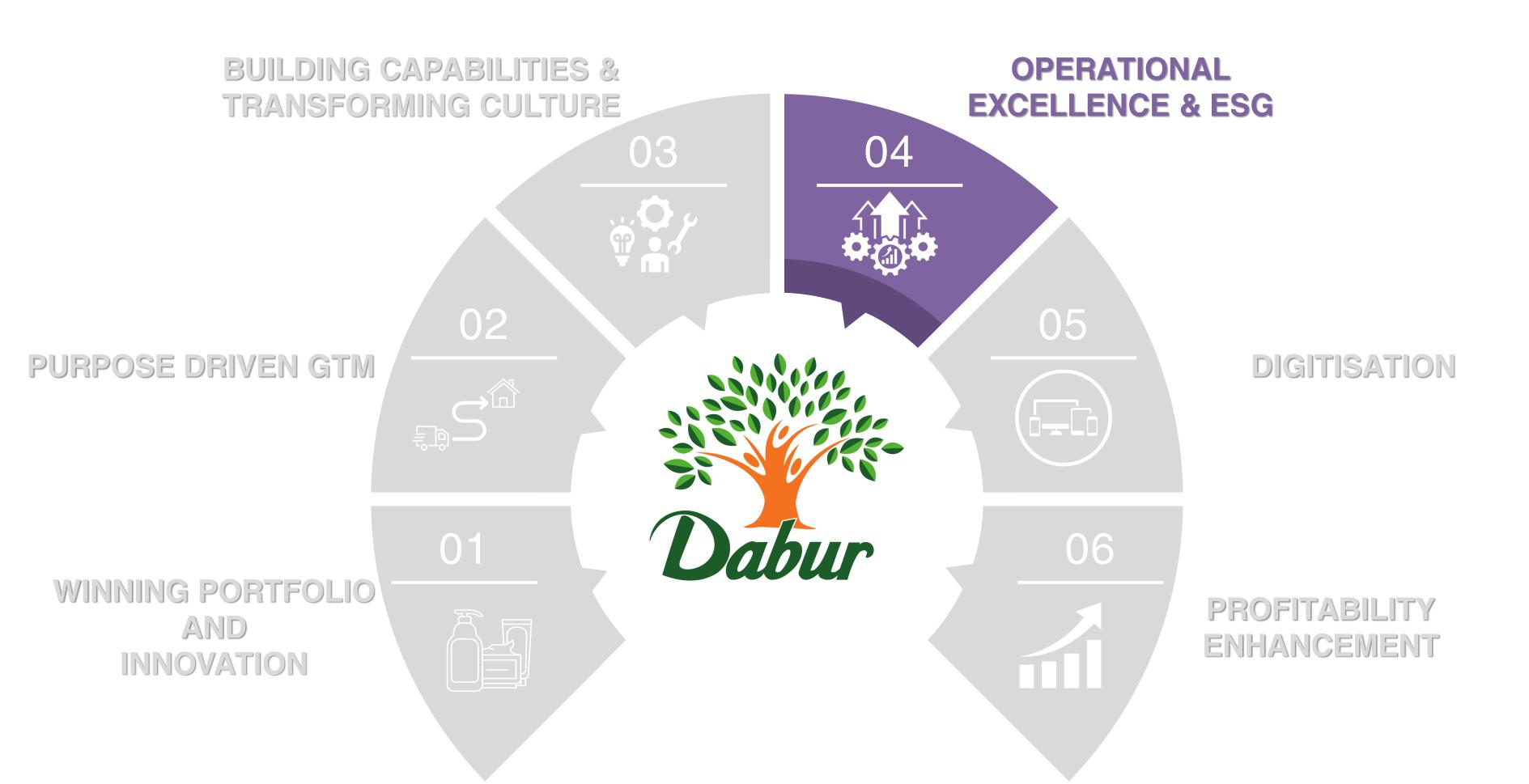
Business Metamorphosis continues



Transforming Culture & Building Capabilities




Business Metamorphosis continues



Dabur Operations | Digital, Disruptive, Diverse & Sustainable

Delivering Today & Transforming for a Brighter Tomorrow



Planning & Logistics	Procurement	Manufacturing		
 Serving 3000+ distributors 	Global sourcing network across 4	Spread across 3 continents		
8 million+ outlets	continents,15 countries 3000+ suppliers,	 22 own manufacturing sites 		
 5000+ SKUs globally 	• 9,000 unique RM/PM	60 contract mfg locations		
	 40%+ sourcing from micro/small vendors 	60 mil+ cases yearly		
	Sustainable and traceable sourcing	3 billion+ eaches		
Packaging Development	Corporate Quality Assurance	Biodiversity		
NPD – Speed to Market	Continuous Improvement	• 2 nurseries and 26 satellite nurseries in India		

- Innovation
- Packaging Sustainability
- Cost Savings

- Customer Focus
- First Time Right

- 2 nurseries and 26 satellite nurseries in India and Nepal
- 24 million saplings annually produced
- Working with 20,000 farmers & ~8,000 acres of farm land

Sustainably Yours

Climate & Biodiversity



- Achieve Net Zero by 2045
- 7,731 acres under cultivation of medicinal herbs in FY23

Circular Economy



100% Plastic positivity achieved in FY23

Sustainable Sourcing



 Ensure zero deforestation of high-risk materials by FY26

Governance



- 100% Independent Audit Committee
- 5 out of 6 Committees are led by Independent Directors
- ESG committee was formed in FY23, Independent Director inducted as member
- Published Integrated Report (IR) and Business Responsibility and Sustainability Report (BRSR) of FY23 (available on website)

Energy & Water



- 50% of the total energy consumed in operations is from renewable sources
- Reduced Water Intensity (KL/MT) by 22% vs FY19

Diversity



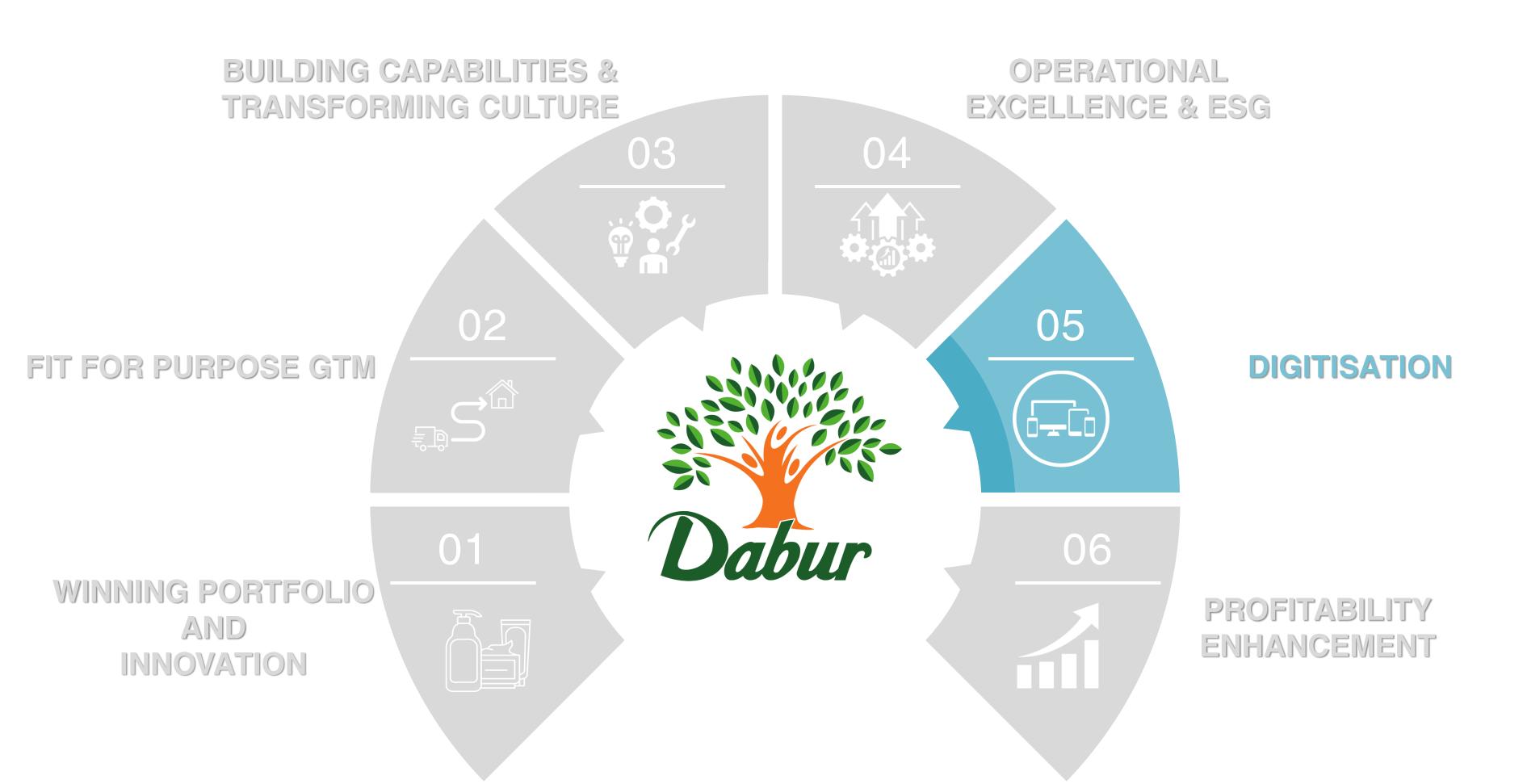
- Board's Gender Diversity improves from 7% to 14% (2 women directors effective 1st June 2023)
- Targeting 18% gender diversity at managerial levels by FY28

Social Impact



- 2.76 mn beneficiaries of CSR projects in FY23
- 9,653 farmers engaged in cultivation of herbs
- 11,220 beekeepers engaged

Business Metamorphosis continues



Dabur Tech for Digital Transformation

Company

Leveraging AI to capture business insights



- Using AI to get predictive and prescriptive business insights
- All enabled supply chain planning process

Factory

Industrial IOT

Asset Management improvement –

Préventive Maintenance.

Compliance & performance Monitoring.

• Safety first – Tech enabled safety monitoring

Customer Engagement

Distribution



- Drive salesmen efficiencies, Improve data visibility of Rural Sub – Stockist and PJP Compliance
- Improve Retailer engagement thru direct order taking capability, scheme visibility, gamification, real time nudges.
- Real time secondary sales data visibility to improve decision making.

Consumer

Consumer Engagement



- Decode Dabur consumers & create customized marketing campaigns to strengthen the marketing funnel..
- Streamline content creation, distribution & storage. Enhancing brand consistency, compliance, and consumer engagement.
- Boosting digital media operational efficiency and effectiveness.

Value Chain

- Implemented Data Lake and now generating predictive and prescriptive business insights
- Supply chain planning process is now leveraging AI based insights based on multivariate analysis (vs linear in the past)
- Implemented TMS to improve service levels, fill rates, capacity utilization and TAT

- Preventive maintenance using AI/ML helped in >1% improvement in OEE and VoH.
- 2.5x increase in safety reporting. Prevent accidents and improve safe behavior
- Implemented DFOS (Digital Factory) OS) to capture real time factory data (vs manual earlier)
- eWMS (ASRS) in warehouses implemented.

- Sales Analytics: Provide operational sales analytics. E.g. chain off take etc.
- Suggested Orders: Guided selling opportunities at store level, using secondary sales data.
- Integrated cloud-based sales platform for real time sec sales reporting.
- Shelf & Display Optimization* using image analytics (computer vision)
- Retailer app Pilot at 20k retailer with 40% engagement. Target 50k by EoY.
- Rural sales platform SMDMS app pilot launched for ~500 sub-stockist.

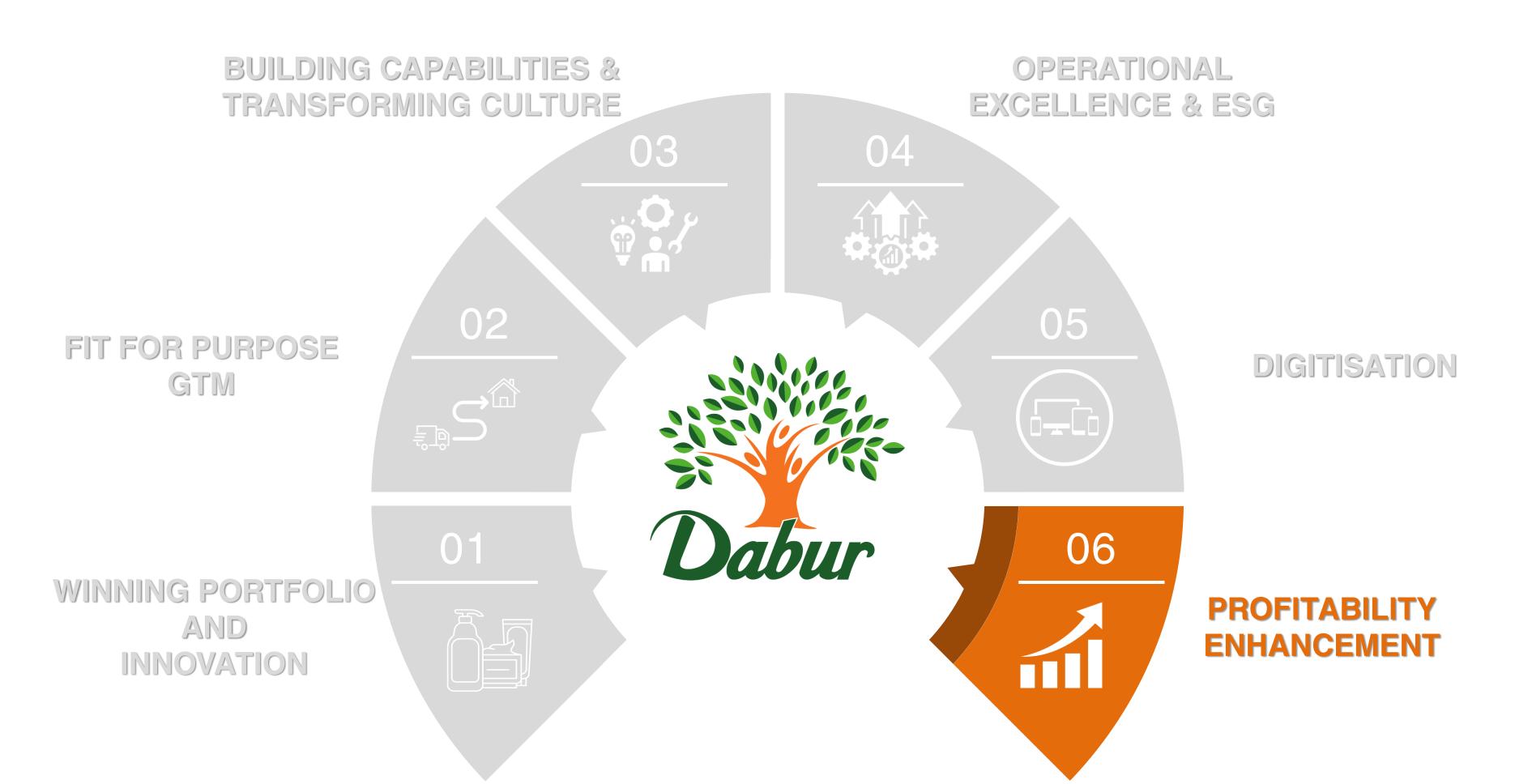
- Programmatic spends increased to ~70% (vs<40% in FY20)
- Data driven consumer segmentation and target marketing using 1P data.
- Digital Asset 360 creatives based on consumer behavior/ interest.
- Digital Shelf Analytics actionable digital shelf intelligence.
- Digital media management & automation – PPC optimization at scale
- Generative AI based platform to discover consumer insights



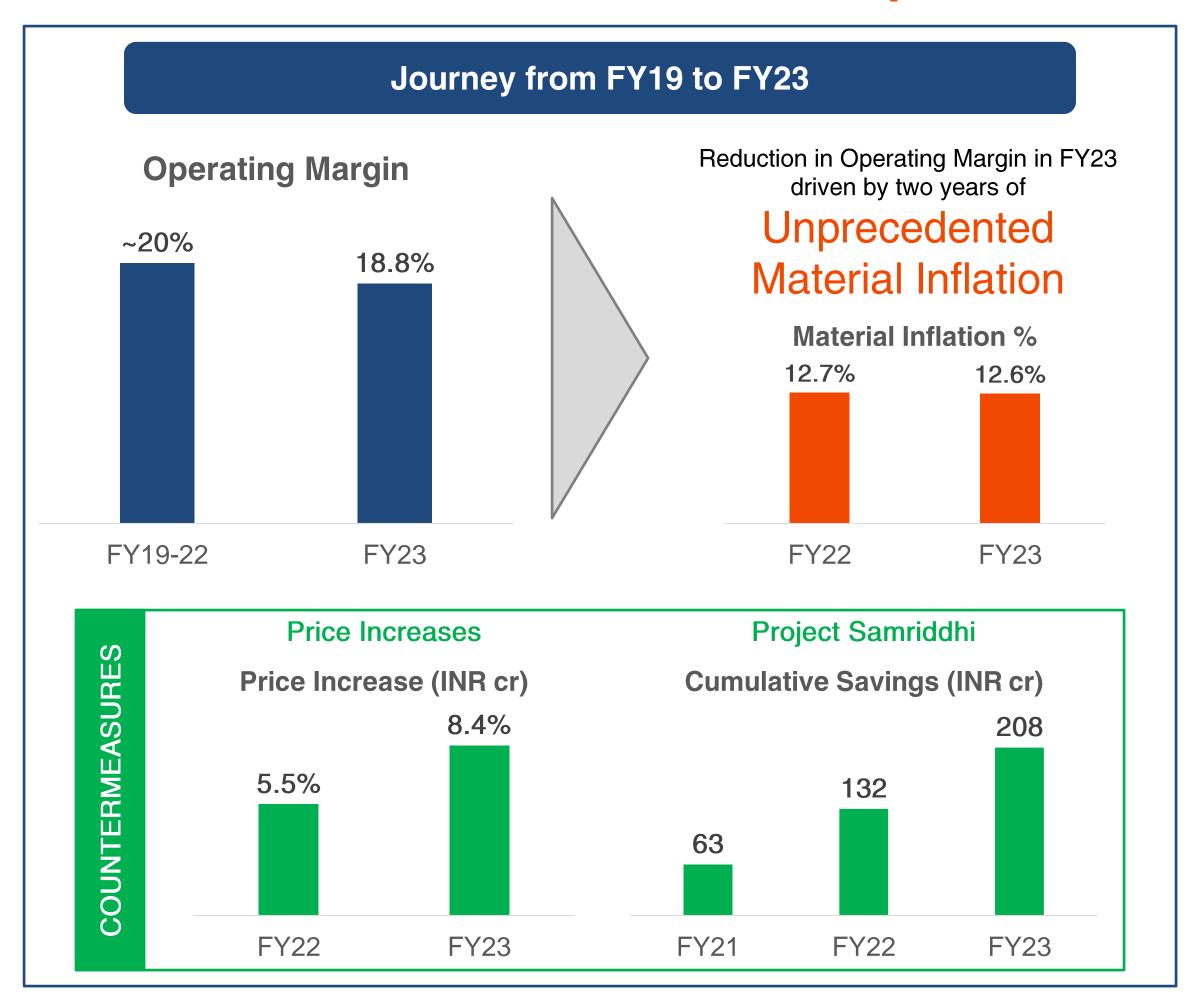


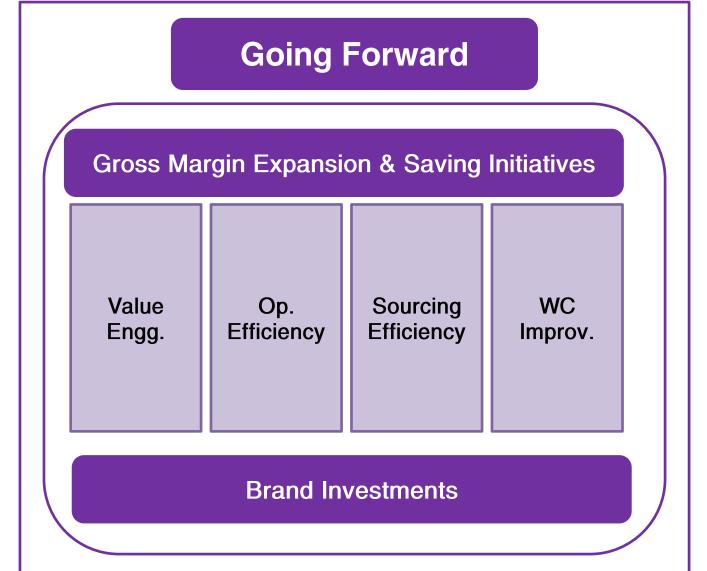
system.

Business Metamorphosis continues



Profitability Enhancement





Medium to Long Term

Journey towards 20%+ Operating Margin



Adpro to revenue ratio in the 8-10% range

Business Metamorphosis continues





Thank You

