

January 18, 2021

National Stock Exchange of India	BSE Limited
Limited	Department of Corporate Services
Exchange Plaza	PhirozeJeejeebhoy Towers
BandraKurla Complex	Mumbai – 400 001
Mumbai – 400 050	Ph No: 22727 1233/34
Ph No: 2659 8452	Fax: 2272 1072/ 2037/2061/ 41
Fax No: 2659 8237/38	Email: corp.relations@bseindia.com
Email: cmlist@nse.co.in	Scrip Code: 538635
Scrip Code: SNOWMAN	

Dear Sir/Madam,

Sub: Investor Presentation

Please find attached the Investor Presentation- December 2020

Kindly take the information on record.

For Snowman Logistics Limited

Sundar

Chief Financial Officer, Company Secretary & Compliance Officer

Encl: as stated above

Corporate Office



Snowman Logistics Ltd. No: 54, Old Madras Road, Virgo Nagar, Bangalore - 560 049, Karnataka CIN: L15122KA1993PLC048636 T (080) 67693700 F (080) 67693700

Regd. Office : Plot No. M-8, Taloja Industrial Area, MIDC, Raigad, Navi Mumbai, Maharashtra-410208 CIN: L15122MH1993PLC285633 T+91 22 39272004 E info@snowman.in W www.snowman.in

SNOWMAN LOGISTICS LIMITED

LKS

1152 1171

281 25 118

TY CHEEREP .

12151210

COMPANY OVERVIEW & QUARTERLY RESULTS

Q3-FY21

Incorporated in 1993; Gateway Distriparks acquired majority stake in 2005 from Hindustan Unilever, Mitsubishi & Amalgam Foods

India's largest network of 35 temperature-controlled warehouses across 15 cities Integrated service offering of temperature-controlled warehousing, transportation, and distribution bundled with value added services

Modern facilities of international standards & highest quality infrastructure in the country Leaders in innovating best practices in the industry; operations have evolved with heavy emphasis on technology

Aggressive expansion plans to increase warehousing presence for catering to the fast-growing demand of the organised sector

OUR VERTICALS EXPLAINED



OTHER ACTIVITIES WAREHOUSING **TRANSPORTATION SnowPreserve SnowAgent SnowLine Consigment agency, retail** Chilled, frozen & ambient Long haul primary cycle distribution temperature-controlled transportation storage **SnowExpert SnowReach SnowServe Consulting & Project** Intra-city, secondary Management **Fulfillment centres for** distribution eCommerce clients

SNOWPRESERVE



Temperature-controlled warehouses with range of -25C to +25C

- Strategically located near major consumption centres and/or ports
- Multi chamber facilities with G+4 or G+5 racking
 - Multi-purpose & multi-product possibility in separate chambers
 - Separate ante room & packing rooms for performing value added services
- Reefer plug in support for external transport vendors
- 100% Power back up, integrated with solar power




SNOWSERVE



Fulfilment centres for eCommerce clients

- Dedicated warehouses built to specification by Snowman for eCommerce back-end
- Technology driven controls and processes
- Operations handled by Snowman Logistics team
 - High throughput inward/outward handling
 - Cargo consolidation, repacking, sorting and labelling
 - Inventory management
 - 24x7 operations







VALUE ADDED SERVICES



Offered for both SnowPreserve and SnowServe customers

- Handling Operations
 - Stuffing & Destuffing of Containers
 - Cargo Segregation
 - Sorting, Kitting & Repacking
 - Grading
 - Labelling
 - Shrink Wrapping
 - Export Palletisation
- Blast Freezing (-40C)
- Returns handling
- Inventory Management
- Expiry and/or FIFO Management





SNOWLINE



Long haul primary transportation between hubs & major cities

- Using refrigerated vehicles that are typically from 12 Ton to 18 Ton Load
 - To & fro manufacturers and closest 'mother' warehouse
 - Mother warehouse to distribution hubs
- 24x7 live monitoring through on-premise command centre
- Flexible billing solutions to help scale our customers' business
 - Per KM, trip-wise or dedicated monthly basis





SNOWREACH



Secondary, Inter-state & Intra-City Distribution

- Using refrigerated vehicles of typically less than 12 Ton Load
 - Inter-state and Intra-city both
 - Up to consumption points/final place of delivery
 - Dedicated routes operating as 'milk runs'
 - Product Consolidation; Multi-temp vehicles used for transporting varied products together
 - Proof of delivery (POD) management on behalf of customers
- 24x7 live monitoring through on-premise command centre





SNOWAGENT



- Consignment Agency Business
- Complete retail distribution
 - Inventory managed by Snowman
 - Procurement and distribution of goods
 - Merchandise planning & replenishment
 - Invoicing & Receivables management
 - Returns & reverse logistics



- Data analytics and market intelligence provided to manufacturers for forecasting
- Single window billing for customers' entire cycle post manufacturing
- Increased customer stickiness and barrier for competition

SNOWEXPERTS

- New vertical providing consultancy services
 - Supply chain planning for customers
 - Customised solutions for optimising distribution network
 - Assistance for best practice processes & quality audit readiness
 - New product launch or market entry assistance
- Project management services
 - On-site despatch warehouse transitioning
 - Information Systems planning
 - Fleet & asset planning
- Network Optimisation Assistance
 - National distribution planning
 - Utilising Hub and Spoke
 - Multi modal transport with Rail & road



SNOWMAN

TECHNOLOGY ORIENTED OPERATIONS



- Highly customised ERP backbone on Microsoft Navision; all processes systemised without manual intervention
 - Operations Handling, Warehousing, Supply Chain
 - Customer Relationship Management
 - Finance & Accounts
- Customised dashboards and analytics using Microsoft PowerBI
- Mobile app & cloud-based applications developed
 - Providing real-time visibility to customers
 - SnowTrac Fleet monitoring system with advanced telematics & alert systems
 - SnowWatch Real-time chamber temperature monitoring & control system
 - SnowXpress Cloud-based Transport Management System
 - SnowCheck Warehouse compliance management system
 - SnowLink Tech platform for aggregating refrigerated fleets across India
- FreshService
 - Online portal for technical support to customers
 - Full accountability

~		UTHZAHON			UTILIZED PALL	115	LMPTY PALL	LIS	TOTAL CAPACITY
SNOW	MAN"	73	.85 %)	77	055	3	2685	104343
UTUZATION TRU	ND.								
90%									
AOS. 25.15	75.1%	74.74 74.3	76 7678i	76.0	8 74.5%			91.0m 74.42	
70%		12.74 74.3		0.00	¢ 74.5%	24.0%	73.8%	73,7% 74.45	73,9% 73.8%
60 S									
50%									
10% 10 10 10 10 10 10 10 10 10 10 10 10 10	TO SPECT OF STATE OF SPEC	¹	and in state of state	17 CT-86-17	or" on or " on or	1 100 10 12 00 10 13 00 1	Contraction and the second second	L'AND ROLL DOLL	and warns warns warns warns
FROZEN & CHILL	D TREND								
50.000					- FRQ2	en CHILLED			
47417	47675 47807 <u>4</u> 73	44 4415A 48025	19947 47969 4785	12 47819 43	918 47998 4799	47571 47575 47525	47612 47616 4765	47224 47759 47875 481	47694 8 47873 47547 47587 47597
40,000									
30,000									
20,000 17823	17579 17512 174	ñ1 15775 15713	12667 12647 1265	4 15526 15	655 15634 1568	19718 15708 15671	15472 15724 15718	10077 15838 15833 158	1 15829 15848 15884 15875 15840
27.07.19 23.07.19	01.10 10 ¹⁰ 10.12	02.08.19 02.08.19 03.08.1	A.08.19.08.19	8.19.08.19 01.08.09	.0 ^{8.19} .0 ^{8.19} .0 ⁸	19,08,19,08,19,08	19.08.19.08.19 14.08.15.08.19	19.08.19.08.19.08.19.08.19. 11.08.18.08.19.08.19.08.20.0	*19.08.19.08.19.08.19.08.19.08.19
DRY TREND									
		1/018		1127	1405	14000 14072 14074			
14,000		14019 13970	13763 13761	/	13762	10113	13905		
		/					1349	13756 13697 1368	8 13665 13627 13671 13570 13571
13,500		/							13546
13.000	13041 13098 199								
13,000 2 ^{1.0^{7.19}2^{9.0^{7.19}29}}	07.19 30.07.19 31.07.19	02.08-19 03-08-1	A-08-19 05-08-19	e.19.08.19 07.08.19	08.19 08.19 00	19.08.19.08.19	19 08-19 08-19 16-08	19 18 19 19 19 19 19 19 19 19 19 19 19 19 19	*19,08,19,08,19,08,19,08,19,08,19
FCD CAPACITY, FC		TOTAL PALET			TOTAL PALET O		E/C EMPTY I		DRY EMPTY PALETS
	160 k								
FCD CAP FCD PAL EMPTY P	10KK 27K	1	216		1 '	252	3	1.648	1.038
EMPTY P	21 204	· · ·	210		1.	202	5	1,040	1,000
FCD CAPACITY, FC	D PALETS, EMPTY I	PALLETS					Empty Palet	Today Vs Yesterday	
ID RELIGN	ICCATION NAME	LUI CAPACITY T	LU PALEIS EMPL	PERMITE IN	UTILIZATION %		VESTERDAY	EMPTY PALLETS @ TODAY I	IMPTY PALLETS
00 EAST	Bhubaneshwar Kolkata	3680	3448 5475	281	98.71%		Muntha		2105
00 EAST	Vizag	7270	3807	8471	52.37 %		Ghanna		Nation Nation
01 LAST Total		18000	12082	5392	70.45.56		Ving		100
02 WEST 02 WEST	Ahmidabad Mumbai	1356 22480	613 18241	863 8189	45.20 % \$1.14 %		Sangelore	2932	
02 WEST	Pune	8570	8124	1202	94.79.56		Jargan	24V1 24V1	
02 WEST	Surat	5130	4867	263	94.88 %		المرو الخانية	2074	
03 WEST fotal 04 NORTH	Ballabhearn	4030	2030	10518	50.37 %		Decabass	1873	
04 NORTH	Derabassi	4150	2050	1872	57.94 %		Kolkata	1007	
04 NORTH	Jaiptur	3620	1129	2490	31.19 %		Pana	1567	
05 NORTH Total 05 SOULT		11800	5564	6437 2942	47.15 %			224	
05 SOUTH	Itangalore Chennal	13646	8277	2942 5427	60.66 %		Dydembad	726 726 863	
06 SOUTH	Cochin	4870	4049	820	83.15 %		Anmediabad	865	
06 SOUTH	Hydenatized	4786	3087	906	83.30 %		Cochin	#21 #21	
06 SOUTH 07 SOUTH Intel	Krishnapotnom	4180	3940 25/35/1	239	94.27 % 72.86 %		Sum	263	
02 SOUTH Initial 08 Grand Total		104343	77055	32685	72.86 %		Krishnapathem	269	
							8-schamashasan	282	

COMMAND CENTRE



- 24x7x365 real time GPS & temperature live monitoring
- On-Premise Command Centre in Bengaluru
 - Fleet management & Pan-India chamber monitoring
 - Auto alerts for vehicle arrival, departure & waypoints
 - Deviation alerts for temperature, speed, route, motion
 - Mobile apps, SMS & Mail alert system
 - Instant Re-fuelling support for drivers
- Full visibility provided to customers
 - Allows for quick decisions & actions
 - Customised dashboards

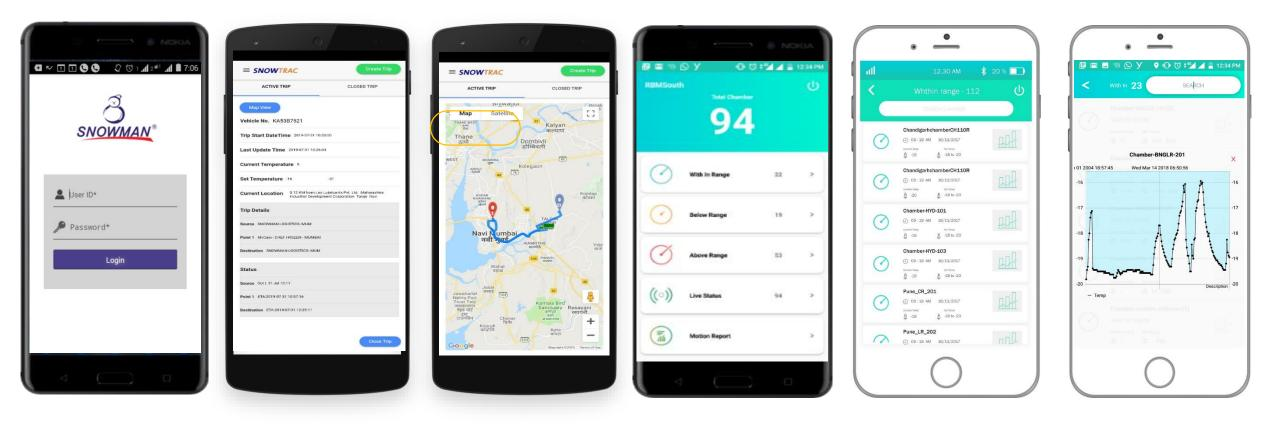






MOBILE APPS SCREENSHOTS





Android and iOS Applications for real time monitoring & live operations Customised development for catering to specific customer's requirements

OUR NETWORK



35 Warehouses In **15 Cities**

Expansion Work in Progress

SnowServe Delhi (Kundli) Mumbai Pune

Ahmedabad Bengaluru Bhubaneshwar Chandigarh (Derabassi) Chennai **Coimbatore (Upcoming)** Delhi (Ballabgarh) Hyderabad Jaipur Kochi Kolkata Krishnapatnam Mumbai Pune Siliguri (Upcoming) Surat Visakhapatnam

SnowPreserve



STRONG ASSET BASE





Expansion Work in Progress

New SnowPreserve facilities at Siliguri & Coimbatore

Further Expansion at Krishnapatnam & Mumbai



QUALITY STANDARDS



Focus on Quality of Service

- Dedicated Quality Assurance team segregated into 4 regions
- App based walk-path checks conducted on daily basis & weekly basis by supervisors & branch managers
- Internal audits are conducted at every warehouse on a monthly basis
- Very Frequent External Audits
 - Typically, more than 125 audits take place per year, both planned and unannounced
 - Audits conducted from both professional quality certifying agencies as well as customers
- Quality Certifications
 - All facilities certified with ISO 14001 (TUV-SUD), ISO22000 (TUV-SUD) and FSSAI
 - In addition, specific locations have specialised certifications as required for various cargo profiles
 - BRC (British Retail Consortium)
 - EIA (Export Inspection Agency)
 - MPEDA (Marine Products Export Development Authority)
 - Drugs and Cosmetics Act, 1940
- Compliant with all International Guidelines, including:
 - FSMS (Food Safety Management Systems)
 - GWP (Good Warehousing Practice)
 - GDP (Good Distribution Practice)
 - Customs Rules and Regulations for bonded warehouses
 - Other relevant industry standards









INDUSTRY DIFFERENTIATORS



Network Advantage

Ability to offer customers the largest Pan-India cold chain network for storage and distribution

Highest Quality in Country Snowman is reputed for its international standard infrastructure & service levels

Technology Driven

Snowman has developed customised software & apps for increasing efficiency of operations

25+ Years of Experience

Snowman has innovated best practices and is a knowledge leader in the industry

Customer Trust & Satisfaction

Full visibility & transparency provided to customer using in-house tech platforms

<u>& many uninterrupted years of satisfactory customer service</u>

Expansion Plans

Expansion is planned basis our customers' requirements to help them reach new markets and to address the growing demand of the organised sector

PRODUCTS HANDLED



FOOD

Quick Service Restaurants/Fast Food, Processed Foods, Ready to Cook, Seafood, Meat, Poultry, Dairy Products, Ice Cream, Chocolates & Confectionaries, Fruits & Vegetables

PHARMA

Vaccines, Blood Plasma, Bulk Drugs, Active Pharmaceutical Ingredients (API), X-Ray Films, Enyzmes

INDUSTRIAL GOODS & OTHERS

Lithium Batteries, Specialised Rubber, Leather Products, Printing Plates



CUSTOMERS SERVED





QUARTERLY RESULTS SNAPSHOT

NOWMA

MAERSK

SNOWMAN

For detailed financials please visit www.snowman.in

KEY DEVELOPMENTS IN THIS QUARTER



3rd Warehouse operational for Amazon back-end fulfilment centre in Delhi Kundli region MOU signed with Spicejet Ltd. for joint distribution of COVID-19 vaccines & ancillaries on a Pan-India basis

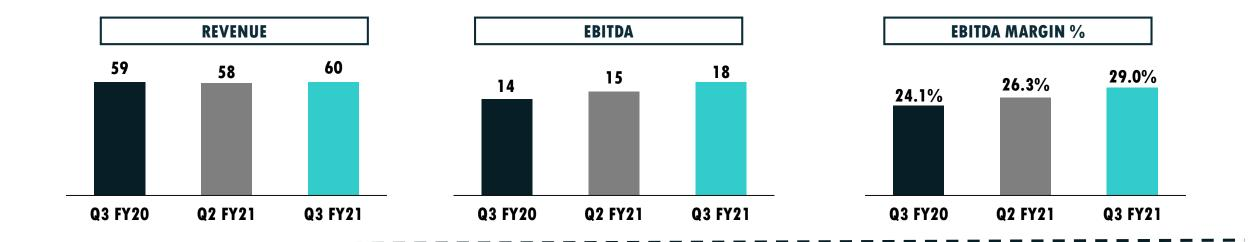
SnowLink - Technology platform developed for aggregating refrigerated fleet owners across India and integrating with Snowman operations Expansion Work in Progress at New Locations

Siliguri & Coimbatore — to add 8000 pallets capacity Expansion Work in Progress at Existing Facilities

Mumbai & Krishnapatnam — to add 2600 pallets of frozen/chilled capacity

KEY METRICS



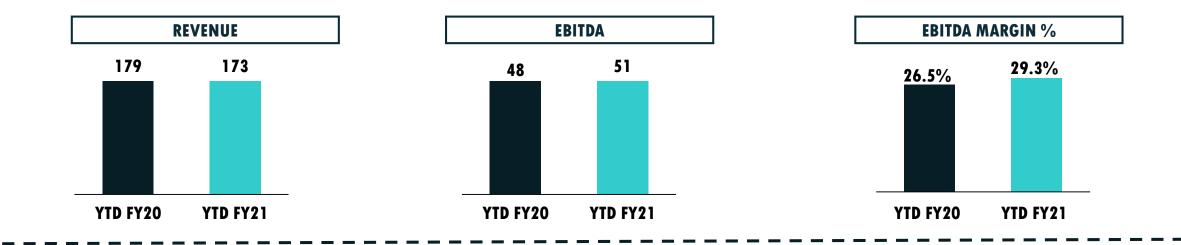


PARTICULARS	Q3 FY21	Q2 FY21	Q-o-Q	Q3 FY20	Y-o-Y
Revenue	60.2	57.7	4%	58.8	2%
EBITDA	17.5	15.2	15%	14.3	23%
OPM (%)	29.0%	26.3%		24.1%	
EBIT	5.4	2.6	105%	1.6	229%
EBIT Margin	9.0%	4.6%		2.8%	
PAT	1.4	(1.7)	N.A.	(3.4)	N.A.

All figures in Rupees Crores unless mentioned otherwise

KEY METRICS – YEAR TO DATE





PARTICULARS	YTD FY21	YTD FY20	Y-o-Y
Revenue	172.9	179.2	-3%
EBITDA	50.7	47.5	7%
OPM (%)	29.3%	26.5%	
EBIT	13.6	10.1	35%
EBIT Margin (%)	7.9%	5.6%	
PAT	0.5	(13.8)	103%.

All figures in Rupees Crores unless mentioned otherwise

VERTICAL WISE PERFORMANCE



WAREHOUSING	Q3 FY'21	Q2 FY'21	Q-o-Q	Q3 FY'20	Y-o-Y	YTD FY'21	YTD FY'20	Y-o-Y
Revenue	37.3	37.5	0%	37.8	-1%	114.1	114.8	-1%
EBITDA	15.1	14.7	3%	12.5	21%	45.8	39.6	16%
TRANSPORTATION	Q3 FY'21	Q2 FY'21	Q-o-Q	Q3 FY'20	Y-o-Y	YTD FY'21	YTD FY'20	Y-o-Y
Revenue	19.9	18.1	10%	20.7	-4%	52.4	64.1	-18%
EBITDA	0.2	(0.6)	-133%	0.8	-72%	(0.2)	5.0	-104%
Per KM	51.6	51.0	1%	46.6	11%	50.9	47.9	6%
SNOWSERVE	Q3 FY'21	Q2 FY'21	Q-o-Q	Q3 FY'20	Y-o-Y	YTD FY'21	YTD FY'20	Y-o-Y
Revenue	3.0	2.1	41%	0.3	765%	6.6	0.3	1809%
EBITDA	1.2	0.8	37%	0.2	423%	2.6	0.2	1075%

All figures in Rupees Crores unless mentioned otherwise

INDUSTRY WISE REVENUE

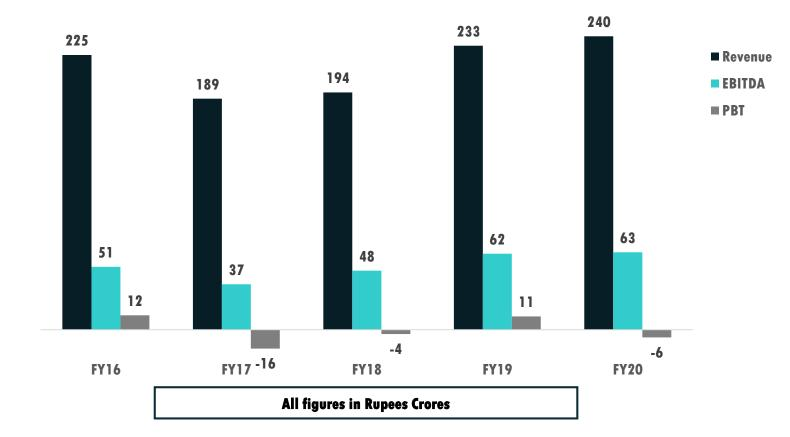


CATEGORY (Alphabetical)	Q3 FY'21	Q2 FY'21	Q-o-Q	Q3 FY'20	Y-o-Y	YTD FY'21	YTD FY'20	Y-o-Y
Agro Food/F&V	8.3	9.4	-11%	9.2	-10%	28.3	28.9	-2%
Butter	3.4	3.0	13%	1.3	175%	8.7	6.8	28%
Confectionery	4.0	5.4	-26%	4.6	-13%	13.2	14.1	-6%
Dairy Products	2.9	2.4	19%	2.5	15%	7.2	7.5	-3%
E-Commerce	3.0	2.1	41%	0.3	766%	6.6	0.3	1810%
Pharma & Healthcare	4.7	4.5	6 %	4.0	18%	13.4	11.6	15%
Ice Cream	4.8	4.4	9 %	4.8	-1%	14.5	22.6	-36%
Industrial Products	1.2	1.4	-12%	1.5	-16%	3.8	4.8	- 21%
Meat	3.9	2.7	44%	4.5	-14%	9.6	11.5	-17%
Others	2.6	1.6	57%	1.8	41%	5.3	5.1	3%
Poultry	2.6	2.8	-9 %	2.8	-8%	8.8	6.5	35%
Quick Serve Restaurant	5.6	5.4	4%	7.3	-24%	15.4	18.6	-17%
Ready to Cook	4.3	3.7	17%	4.4	-3%	11.0	13.7	-19%
Sea Food	9.0	9.0	0%	9.6	-7%	27.1	27.1	0%
Grand Total	60.2	57.7	4%	58.8	2%	173.0	179.2	-3%

All figures in Rupees Crores unless mentioned otherwise

HISTORICAL TREND





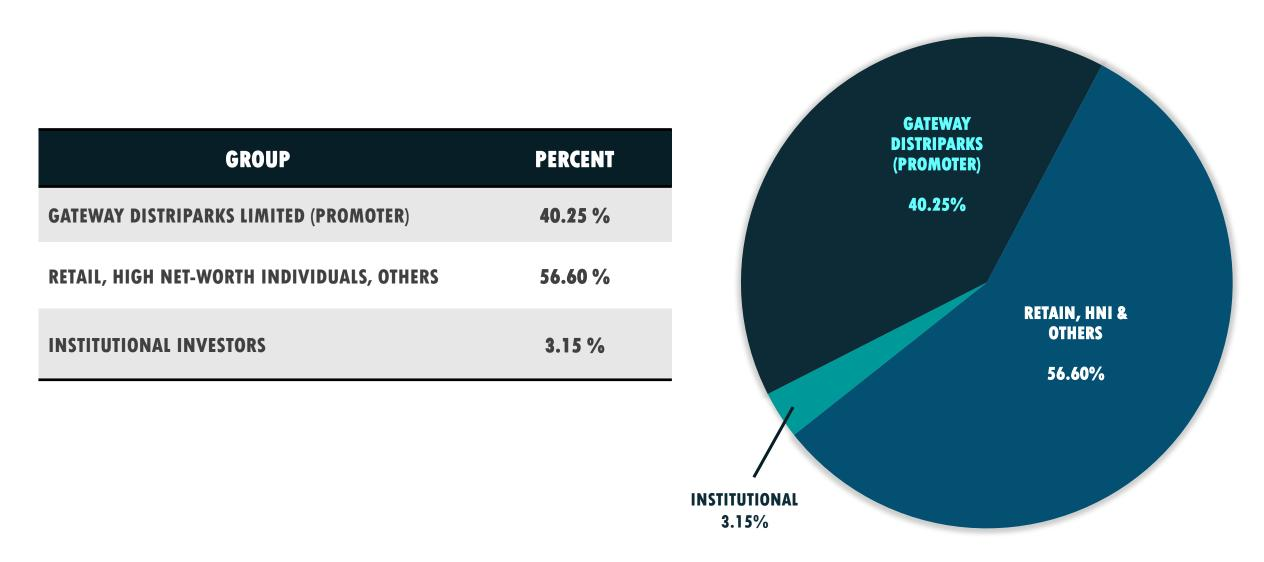
Business model was changed in 2016 to discontinue low margin Food Services Division

EBITDA margin has increased over the years which has been our focus



SHAREHOLDING PATTERN

AS OF 15th JANUARY 2021



GROUP COMPANIES





NO. 1 MARKET SHARE PAN-INDIA IN CONTAINER FREIGHT STATION BUSINESS NO. 1 PRIVATE CONTAINER TRAIN OPERATOR

LISTED AS 'GDL' ON NSE & BSE

www.gateway-distriparks.com



MANAGEMENT TEAM



SUPPORTED BY 1400+ EMPLOYEES PAN-INDIA

BOARD OF DIRECTORS









MAMTA GUPTA PROMOTER DIRECTOR



ISHAAN GUPTA PROMOTER DIRECTOR



SAMVID GUPTA PROMOTER DIRECTOR



SUNIL P NAIR CEO & WHOLE TIME DIRECTOR



ANIL AGGARWAL INDEPENDENT DIRECTOR



ARUN K GUPTA INDEPENDENT DIRECTOR



BHASKAR A REDDY INDEPENDENT DIRECTOR



SHABBIR HASSANBHAI INDEPENDENT DIRECTOR



SHUKLA WASSAN INDEPENDENT DIRECTOR



THANK YOU

WWW.SNOWMAN.IN

DISCLAIMER



This presentation and the accompanying slides (the "Presentation"), which have been prepared by **Snowman Logistics Limited** (the "Company"), have been prepared solely for information purposes and do not constitute any offer, recommendation or invitation to purchase or subscribe for any securities, and shall not form the basis or be relied on in connection with any contract or binding commitment whatsoever. No offering of securities of the Company will be made except by means of a statutory offering document containing detailed information about the Company.

This Presentation has been prepared by the Company based on information and data which the Company considers reliable, but the Company makes no representation or warranty, express or implied, whatsoever, and no reliance shall be placed on, the truth, accuracy, completeness, fairness and reasonableness of the contents of this Presentation. This Presentation may not be all inclusive and may not contain all of the information that you may consider material. Any liability in respect of the contents of, or any omission from, this Presentation is expressly excluded

Certain matters discussed in this Presentation may contain statements regarding the Company's market opportunity and business prospects that are individually and collectively forward-looking statements. Such forward-looking statements are not guarantees of future performance and are subject to known and unknown risks, uncertainties and assumptions that are difficult to predict. These risks and uncertainties include, but are not limited to, the performance of the Indian economy and of the economies of various international markets, the performance of the industry in India and world-wide, competition, the company's ability to successfully implement its strategy, the Company's future levels of growth and expansion, technological implementation, changes and advancements, changes in revenue, income or cash flows, the Company's market preferences and its exposure to market risks, as well as other risks. The Company's actual results, levels of activity, performance or achievements could differ materially and adversely from results expressed in or implied by this Presentation. The Company assumes no obligation to update any forwardlooking information contained in this Presentation. Any forward-looking statements and projections made by third parties included in this Presentation are not adopted by the Company and the Company is not responsible for such third-party statements and projections.