

Mahindra Lifespace Developers Ltd.

Mahindra Towers, 5th Floor, Dr. G. M, Bhosale Marg, Worli, Mumbai - 400018, India

Tel.: +91 22 6747 8600 www.mahindralifespaces.com

CIN: L45200MH1999PLC118949

27th October, 2023

To,

BSE Limited	National Stock Exchange of India Limited
Corporate Services,	Exchange Plaza,
Piroze Jeejeebhoy Towers,	Bandra Kurla Complex,
Dalal Street, Mumbai – 400 001	Bandra (East), Mumbai 400051
Listing: http://listing.bseindia.com	Listing:
	https://neaps.nseindia.com/NEWLISTINGCORP/

Re:

Security	BSE	NSE	ISIN
Equity Shares	532313	MAHLIFE	INE813A01018

Sub: Intimation under Regulation 30(2) of the Securities & Exchange Board of India (Listing Obligations and Disclosure Requirements) Regulations, 2015 ("SEBI LODR")-Investor Presentation

Dear Sir / Madam,

Pursuant to Regulation 30(2) of the SEBI LODR, enclosed is the presentation on the Company's financial & operational results for the second quarter and half year ended on 30th September, 2023.

The same in also uploaded on the website of the Company at https://www.mahindralifespaces.com/

Kindly take note of the above

Yours faithfully, For Mahindra Lifespace Developers Limited

Vimal Agarwal
Chief Financial Officer

Encl.: a/a



DISCLAIMER

This presentation and the accompanying slides ("**Presentation**") have been prepared by "Mahindra Lifespace Developers Limited" ("**Company**"), solely for purposes of information and do not constitute any offer, recommendation or invitation to purchase or subscribe to any securities and shall not form the basis or be relied upon in connection with any contract or binding commitment whatsoever. No offering of securities of the Company will be made except by means of a statutory offering document. The Company makes no representation or warranty, express or implied, and no reliance should be placed on, the fairness, accuracy, completeness or correctness of such information or opinions contained herein. All terms, conditions, warranties and representations in any of the foregoing respects which might otherwise be implied are hereby excluded. The information contained in this Presentation is only current as of its date. This Presentation may not be all inclusive and may not contain all the information that you may consider material. Any liability in respect of the contents of, or any omission from, this Presentation is expressly excluded.

Certain matters discussed in this Presentation may contain statements regarding the Company's market opportunity and business prospects that are individually and collectively "forward-looking statements" within the meaning of applicable laws and regulations. Such forward-looking statements are not guaranteeing the future performance of the Company and are subject to known and unknown risks, uncertainties and assumptions that are difficult to predict. The risks and uncertainties relating to such statements include, but are not limited to, change in industry structure, significant changes in political and economic environment in India and overseas, tax laws, import duties, litigation and labour relations, the Company's ability to manage growth, competition, time and cost overruns on contracts. The Company's actual results, levels of activity, performance or achievements could differ materially and adversely from results expressed in or implied by this Presentation. The Company assumes no obligation to update any forward-looking information contained in this Presentation. Any forward-looking statements and projections made by third parties included in this Presentation are not adopted by the Company and the Company is not responsible for such third-party statements and projections.

The Company may alter, modify or otherwise change in any manner the content of this Presentation, without obligation to notify any person of such revision or changes. This Presentation cannot be copied and disseminated in any manner. No person is authorized to give any information or to make any representation not contained in and not consistent with this Presentation and, if given or made, such information or representation must not be relied upon as having been authorized by or on behalf of the Company.

The Company uses carpet areas as per RERA in its customer communication. However, the data in saleable area terms has been referred in this Presentation, to enable continuity of information to investors and shall not be construed to be of any relevance to home buyers / customers. The information given in this Presentation does not purport or tantamount to any disclosure under RERA and should not be construed to be or constitute advertisements, solicitations, marketing, offer for sale, invitation to offer, invitation to acquire including within the purview of RERA.

The operating numbers mentioned in the Presentation are for the Company and its subsidiaries / joint ventures / associates engaged in the real estate business (mainly MLDL, MHPL, MBDL, MHDL, MWCDL, MWCJL, MIPCL & MIPPL).



THE MAHINDRA GROUP









20+ INDUSTRIES

GROUP TURNOVER

260,000+ **EMPLOYEES**

India's number 1 SUV manufacturer by revenue market share; strong pipeline of EV products



World's largest tractor company by volume



Amongst India's leading IT service providers



India's leading vehicle financing NBFC, AUM of \$10B



Pioneer unique IC&IC business and residential developments



Number 1 timeshare company outside of the USA

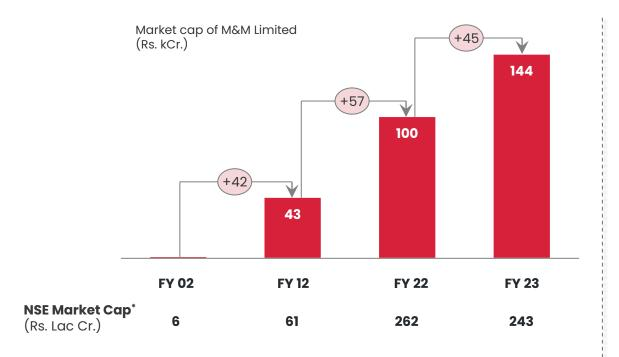


Amongst India's largest 3rd party logistics service providers



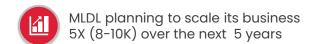
Multiple other businesses covering Renewables, Steel Processing, Technology, Aerospace and Defense, Used Car Marketplace

Mahindra Group created significant value in the last two decades; MLDL a key priority for the Group









MLDL AT A GLANCE

Committed to transforming India's urban landscape through its Residential and IC&IC developments

Mahindra Lifespaces

25+ years Of Legacy

650+ Employees

INR 8,500 cr + Market Cap as on 30th September'23

90+ Awards

100% Green Portfolio

Residential

49

Projects Delivered and Ongoing

34.46 msft

Total Development Footprint

20.40 msft

Completed Development

16500+

Satisfied Customers

IC&IC

Integrated Cities

Presence in Chennai and Jaipur

Industrial Clusters

Origins in Chennai and Ahmedabad

5000+ acres

Development Footprint

229

Clients from 15+ Countries

ACCOLADES AND SUSTAINABILITY

We have been recognized in many areas i.e. Top Builder, Great Place to Work, Sustainability, etc.

Accolades

- 'India's Top Builder' award conferred by Construction World (2023)
- GRESB conferred 'Global Sector Leader' in Development Benchmark category (2023)
- 1st position in Public Disclosure (Asia) by GRESB third time in a row (2023, 2022, 2021)
- Award from India Customer Excellence Summit 2023 for the category "Best Use of Customer Experience Technology"
- Only Indian company to receive a Double A rating by CDP for Climate change and Water Security (2023)
- MWC Chennai won the 13th CIDC Vishwakarma Award for Best Smart City/Sub City Projects (2023)
- Awarded innovative Marketing Concept of the Year for Mahindra Nestalgia by Realty+ Conclave & Excellence Awards 2023
- MWC in Chennai received bespoke award in deployment of technology at fDi Global Free Zones of the Year 2019

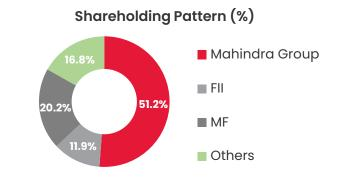
Sustainability Achievements

- MLDL has a 100% Green certified portfolio since 2013; first real estate company in India to have committed to global Science Based Targets initiative (SBTi)
- Committed to Carbon Neutrality (CN) by 2040 and Net Zero developments (Energy, Water, Waste) by 2030
- MLDL supports research on green buildings under aegis of Mahindra TERI Centre of Excellence
- Founding partner of Decarbonization Business Charter for the real estate sector
- Real Estate Sector Leadership in GRESB investor rating (2023)

STOCK PERFORMANCE AND DRIVERS

Stock generated 92% CAGR over the past 3 years





Key Drivers

Scale-up in business development and pre-sales

Strong operating cash flows

Unique IC&IC business

Strong capabilities across value chain

Best-in-class talent

Key Institutional Investors

Top Flls

First State Investments

Vanguard Group

Blackrock

Goldman Sachs

Dimensional

Top MFs

Kotak Mahindra AMC

ICICI Prudential AMC

HSBC Holdings

Nippon Life India AMC

Canara Robeco AMC

Growth Strategy

Bold ambition

Drive profitable growth to 8K - 10K Cr sales by 2028 Leader in customer centricity

Well-engineered portfolio choices

Clearly articulate "where to play" choices capturing -Geography, Customer segments, Products, Project size, Deal types

Best-in-class customer centricity

Provide premium customer experience through industry leading themes, superior designs, supported by sustainability and technology solutions

IC&IC value maximization and pivot

Be the preferred destination for establishing industrial footprint under PLI and China+1 themes. Accelerate monetization across industrial parks, offering plotted, plug & play and BTS options built on sustainable best in class infrastructure Robust acquisition engine

Systematically scale up GDV pipeline and blockbuster launches; Build a strong BD and approvals engine to ensure value lock-in at design / launch stage

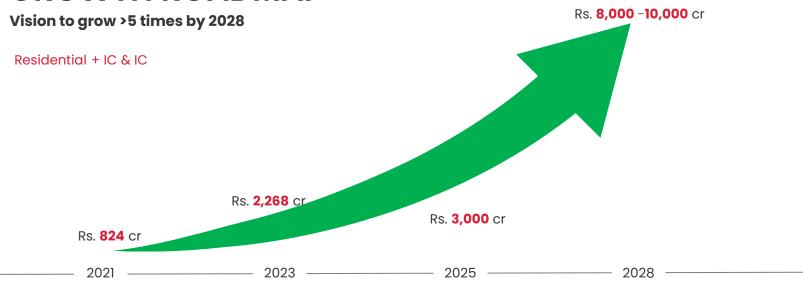
Excellence in delivery and cost

Deliver on timelines ("Indigo of Real Estate") and target costs to help realize superior IRRs across portfolio; "First-time-right" approach to construction through credible contractors

Future-proof MLife

Build scalable, agile org model. Establish strategic funding partnerships. Leverage new technologies and practices across the value chain

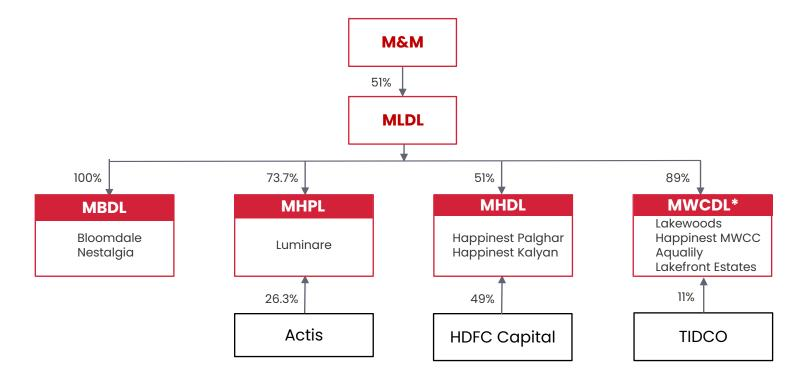




Residential				IC 8	& IC		
Focus Markets to be MMR, Pune & Bengaluru	Projects with GDV upwards of Rs. 500 cr	3-6 land acquisitions per year	Unlock Thane land parcel	Accelerated leasing	Origins Ahmedabad sales activation	Origins Pune & Origins Chennai Ph2 Launch of new parks	Pursue opportunities in Build to Suit leased premises



RESIDENTIAL – STRUCTURE OVERVIEW



MLDL HIGHLIGHTS - OPERATIONAL

RESIDENTIAL**

Launched 0.47 msft saleable area at Tathawade phase 3 in Pune Forayed into plotted development with the launch of Lakefront estates 0.37 msft in Chennai





12

RESIDENTIAL - SCALE OF OPERATIONS

MLDL is pioneering development of green homes and thoughtfully designed living spaces

Total Development
Footprint

28.74 msft

Completed
Development

Ongoing
and New Projects

Premium Residential

18.36 msft

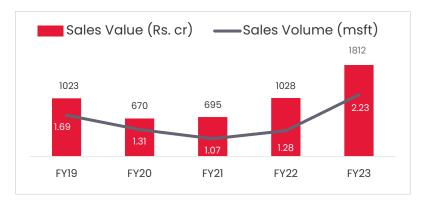
5.72 msft

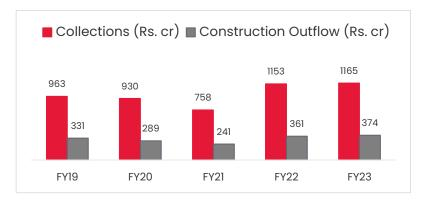
2.04 msft

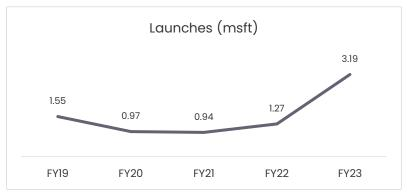
3.68 msft

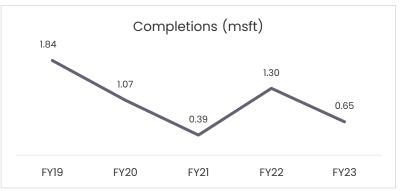
20.40msft
14.06 msft

RESIDENTIAL - ANNUAL TREND

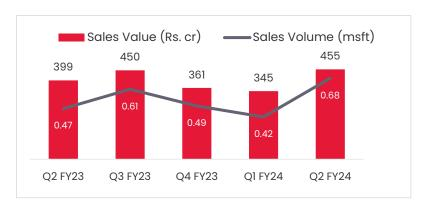


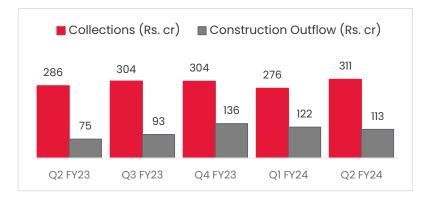


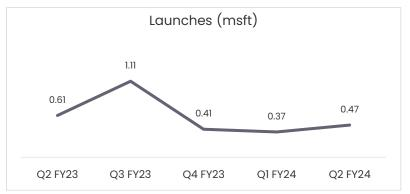


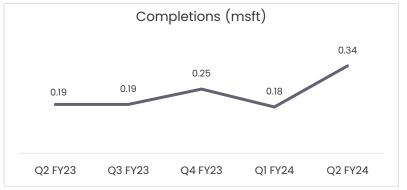


RESIDENTIAL - QUARTERLY TREND









RESIDENTIAL-PROJECT PORTFOLIO-ONGOING PROJECTS

Premium Residential

Location	Project Name	Total Development	Launched Development	Completed Development	Area Sold	Ongoing Development	Area Sold	Sales Value (Rs. cr)	Completion %
		A	В	C	of C	D	of D	of D	of D
	Vicino	0.27	0.27	0.08	0.08	0.19	0.19	334	85%
MAD	Alcove #	0.39	0.39	0.00	NA	0.39	0.22	310	40%
MMR	Meridian II	0.04	0.04	0.00	0.00	0.04	0.00	0.00	83%
	Meridian plotted	0.15	0.15	0.00	0.00	0.15	0.07	14	76%
Duna	Nestalgia	0.53	0.52	0.00	0.00	0.52	0.29	220	32%
Pune	Citadel	2.77	0.51	0.00	0.00	0.51	0.41	314	15%
NCR	Luminare #	1.21	1.21	0.77	0.77	0.44	0.38	572	74%
Nagpur	Bloomdale	1.55	1.55	1.34	1.34	0.21	0.21	115	94%
Bengaluru	Eden	0.80	0.80	0.00	NA	0.80	0.79	612	36%
	Aqualily	1.58	1.51	1.35	1.35	0.16	0.04	22	87%
Chennai	Lakefront Estates	0.42	0.37	0.00	0.00	0.37	0.32	110	52%
	Lakewoods	0.90	0.47	0.28	0.28	0.19	0.03	17	26%
	TOTAL	10.62	7.79	3.82	3.82	3.97	2.95	2639	50%

Value Homes

Location	Project Name	Total Development	Launched Development	Completed Development	Area Sold	Ongoing Development	Area Sold	Sales Value (Rs. cr)	Completion %
		A	В	C	of C	D	of D	of D	of D
	Happinest Palghar2 Ph2	0.36	0.18	0.00	NA	0.18	0.15	54	49%
MMR	Happinest Kalyan1	0.84	0.84	0.34	0.34	0.50	0.44	249	78%
	Happinest Kalyan2	1.22	0.68	0.00	NA	0.68	0.41	211	27%
Pune	Happinest Tathawade	1.20	1.20	0.00	NA	1.20	0.66	394	37%
Chennai	Happinest MWCC	0.41	0.41	0.00	NA	0.41	0.29	118	38%
	TOTAL	4.03	3.32	0.34	0.34	2.97	1.95	1027	42%

RESIDENTIAL - FORTHCOMING PROJECTS

Premium Residential

Location	Project Name	Future Development (msft)
Pune	Nestalgia	0.02
Pune	Mahindra Citadel	2.26
	Aqualily	0.07
Chennai	Lakefront Estates	0.05
	Lakewoods	0.43
	Total	2.83

New Projects

	New Project (Dahisar) #	0.86
MMR	New Project (Kandivali)	1.68
IVIIVIR	New Project (Malad W)	0.45
	New Project (Santacruz W)	0.14
Bengaluru	New Project (Bengaluru)	0.45
	Total	3.58
	Grand Total	6.41

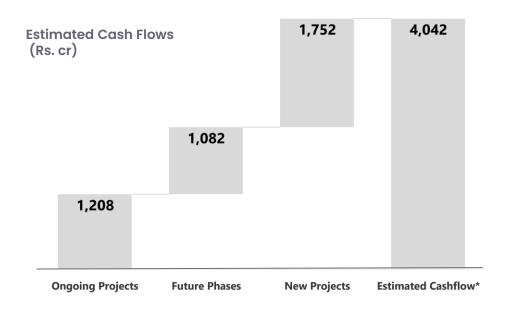
Value Homes

Location	Project Name	Future Development (msft)
	Happinest Palghar2 Ph 2	0.18
MMR	Happinest Kalyan2 Ph 2	0.53
	Total	0.71

RESIDENTIAL - READY TO MOVE INVENTORY

Location	Project Name	Balance units to sell
Pune	Centralis	2
Chennai	Lakewoods	1
Crierina	Aqualily	2
	Bloomdale	1
	Happinest Boisar	55
MMR	Meridian (Alibaug)	5
	Happinest Kalyan1 Ph1	48
	Happinest Palghar1	78
	192	

RESIDENTIAL - SUSTAINABLE FUTURE CASH FLOWS



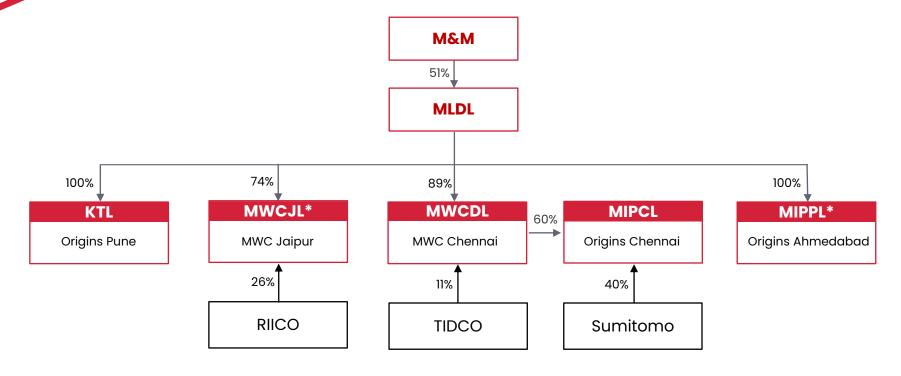
Ongoing Projects	Amount
Sold Units and Estimated Sales ^	5283
Less: Amount Collected of Sold Units	1792
Less: Estimated Construction Cost #	2283
Net amount to be collected (A)	1208

Future Phases (to be launched)	Amount
Estimated Sales ^	2744
Less: Estimated Construction Cost #	1662
Net amount to be collected (B)	1082

New Projects (to be launched)	Amount
Estimated Sales ^	5115
Less: Estimated Construction Cost #	3363
Net amount to be collected (C)	1752
Total (A+B+C)	4042



IC & IC - STRUCTURE OVERVIEW



MLDL HIGHLIGHTS - OPERATIONAL

INTEGRATED CITIES & INDUSTRIAL CLUSTERS

Q2 FY2024

- 9.9 acres leased to 6 customer for Rs. 32.2 cr
- MWC Chennai: Leased 1.4 acres to 2 customer for Rs. 7.4 crore
- Origins Chennai: Leased 5.9 acres to 2 customers for Rs. 17.1 crore
- MWC Jaipur: Leased 2.6 acres to 2 customers for Rs. 7.7 crore

H1 FY2024

- 12.8 acres leased to 6 customers for Rs. 46.7* cr
- MWC Chennai: Leased 4.3 acres to 2 customers for Rs. 19.9 crore
- Origins Chennai: Leased 5.9 acres to 2 customers for Rs. 17.1 crore
- MWC Jaipur: Leased 2.6 acres to 2 customers for Rs. 9.7* crore

*Includes transfer fee income



Pioneer in this business with pan India presence across Golden Quadrilateral and Delhi-Mumbai Industrial Corridor

Integrated Cities



Industrial Clusters





Existing ecosystem of Marquee customers



Co-located residential Spaces with social Infrastructure



Partnership with Government



Business Support Services



Plug 'n' play infrastructure



Sustainable and smart



Access to Skilled workforce

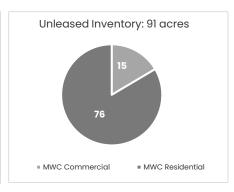


Hassle free Transaction

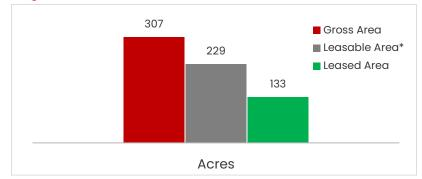
IC & IC - IN DETAIL

MWC, Chennai



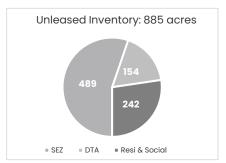


Origins, Chennai

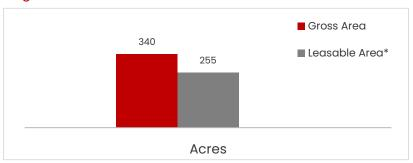


MWC, Jaipur

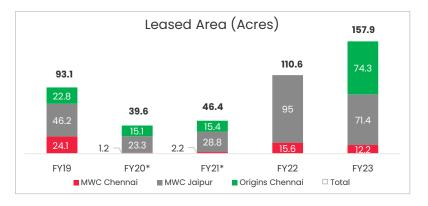


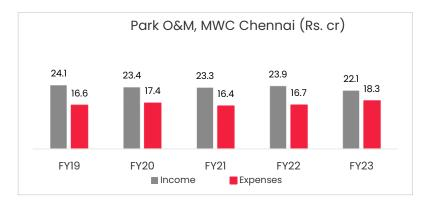


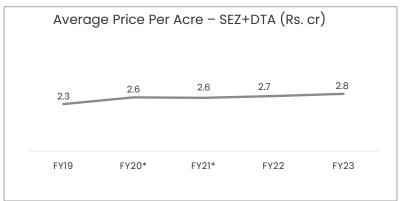
Origins, Ahmedabad

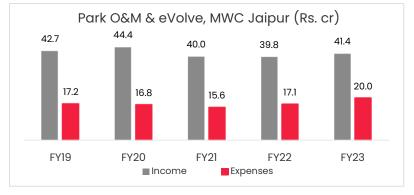


IC & IC - DETAILS









IC & IC - MARQUEE CLIENTELE

Focus on accelerating leasing across all locations

MWC Chennai

86 customers (63 operational)



















131 customers (77operational)



























Origins Chennai

12 customers (3 operational)









Origins Ahmedabad







LAND INVENTORY - ASSETS WITH DEEP VALUE

Land Name	Location	Gross Area (acres)	Development Plan [#]
Thane (Ghodbundar Road)	MMR	68	Land conveyance completed. Planned as Mixed-use Development.
Murud, Raigad	MMR	1,291	Under study & evaluation stage.
OP (Origins Pune)	Pune	500*	Planned to be developed as Origins, Pune. Under land aggregation stage to ensure contiguity.
OBL (Outside Boundary Land – MWC Chennai)	Chennai	57	Planned as land sale.
OC2 (Origins Chennai 2)	Chennai	237	Under land aggregation stage to ensure contiguity.
Total		2,153	



FINANCIAL - HIGHLIGHTS

(Rs. cr, unless specified)

CONSOLIDATED RESULTS	Q2 FY24	Q1 FY24	Q2 FY23	H1 FY24	H1 FY23	FY23
Total Income	25.7	110.1	73.8	135.8	191.2	659.6
EBIDTA*	-26.4	-6.4	-8.5	-32.8	45.1	61.0
Profit / (Loss) Before Tax & Share in Net Profit / (Loss) of Associates	-30.3	-38.3	-41.1	-68.6	-20.6	-12.5
Share in Net Profit / (Loss) of Associates	0.6	24.7	26.8	25.2	89.6	118.1
Profit Before Tax	-29.8	-13.6	-14.3	-43.4	69.0	105.7
Net Profit / (Loss) for the period	-18.9	-4.3	-7.5	-23.2	68.2	102.8
Net Profit / (Loss) after Non-Controlling Interest	-19.0	-4.3	-7.7	-23.2	67.7	101.4
Net Worth (excluding Non-Controlling Interest)	1,750.0	1,804.1	1,826.6	1,750.0	1,826.6	1,805.8
Net Debt to Equity Ratio	0.01	(0.02)	0.07	0.01	0.07	(0.00)
Cost of Debt	8.1%	8.1%	7.2%	8.1%	7.2%	8.2%

FINANCIALS-CONSOLIDATED PROFIT & LOSS ACCOUNT

(Rs. cr, unless specified)

PROFIT & LOSS STATEMENT	Q2 FY24	Q1 FY24	Q2 FY23	H1 FY24	H1 FY23
Income from Operations	17.8	98.0	69.8	115.8	164.3
Other Income	7.9	12.0	4.0	19.9	26.8
Total Revenues	25.7	110.1	73.8	135.8	191.2
Operating Expenses	9.7	96.5	64.8	106.2	147.6
Employee Remuneration & Benefits	20.8	21.4	20.7	42.2	42.0
Finance Costs	0.2	4.2	2.5	4.5	4.3
Depreciation & Amortisation	3.1	3.0	3.2	6.1	5.7
Administration & Other Expenses	22.2	23.3	23.7	45.5	46.1
Total Expenditure	56.0	148.3	114.9	204.4	245.6
Exceptional Items	-	-	-	-	33.8
Profit from Ordinary Activities before Tax & Share in Net Profit / Loss of Associates	-30.3	-38.3	-41.1	-68.6	-20.6
Share in Net Profit / (Loss) of Associates	0.6	24.7	26.8	25.2	89.6
Profit from Ordinary Activities before Tax	-29.8	-13.6	-14.3	-43.4	69.0
Less : Provision for Current Taxation	0.8	0.8	0.8	1.6	1.6
Less : Provision for Deferred Taxation	-11.6	-10.2	-7.5	-21.8	-0.8
Net Profit for the period	-18.9	-4.3	-7.5	-23.2	68.2
Less: Minority Interest	0.0	0.0	0.2	0.0	0.5
Net Profit / (Loss) after Taxes and Minority Interest	-19.0	-4.3	-7.7	-23.2	67.7

FINANCIALS - CONSOLIDATED BALANCE SHEET

(Rs. cr, unless specified)

EQUITY & LIABILITIES	Q2 FY24	FY23
Equity Share Capital	155.0	154.7
Other Equity	1,595.1	1,651.1
Net Worth	1,750.0	1,805.8
Non-Controlling Interest	0.2	0.2
Financial Liabilities		
(i) Borrowings	-	7.7
(ii) Lease Liabilities	3.3 1.8	-
(iii) Other Financial Liabilities Provisions	1.8 5.6	1.8 4.6
Deferred Tax Liabilities (Net)	5.0	4.0
Other Non-Current Liabilities	_ [_ [
	10.7	14.2
Non-Current Liabilities	10.7	14.2
Financial Liabilities		0== 4
(i) Borrowings	291.1	257.4
(ii) Lease Liabilities	2.3 175.9	3.0
(iii) Trade Payables	326.8	191.8 331.9
(iv) Other Financial Liabilities Other Current Liabilities	:	980.1
Provisions	1,183.8 11.2	960.1
Current Tax Liabilities (Net)	15.1	14.9
Current Liabilities	2,006.1	1,790.7
Cullent Liabilities	2,000.1	1,790.7
Liabilities associated with Assets Held for Sale	_	-
TOTAL	3,767.1	3,610.7

ASSETS	Q2 FY24	FY23
Property, Plant and Equipment	12.4	13.8
Right of Use Assets	5.5	2.8
Capital Work-In-Progress	9.5	5.1
Investment Property	40.7	19.4
Goodwill and Other Intangible Assets	0.5	0.5
Financial Assets		
(i) Investments	662.1	709.2
(ii) Trade Receivables	-	-
(iii) Loans	0.1	0.1
(iv) Other Financial Assets	14.9	14.4
Deferred Tax Assets (Net)	81.0	59.2
Other Non-Current Tax Assets	66.6	67.9
Non-Current Assets	893.3	892.5
Inventories	2,287.0	2,097.6
Financial Assets		
(i) Investments	211.1	196.2
(ii) Trade Receivables	83.4	129.1
(iii) Cash and Cash Equivalents	31.4	49.5
(iv) Bank Balances other than (iii) above	22.9	27.9
(v) Loans	58.8	17.6
(vi) Other Financial Assets	10.7	15.2
Current Tax Assets (Net)	-	-
Other Current Assets	168.5	185.3
Current Assets	2,873.8	2,718.3
TOTAL	3,767.1	3,610.7

FINANCIALS - SEGMENT PERFORMANCE

(Rs. cr, unless specified)

	Reside	ential	IC & IC		
SEGMENT RESULTS	Q2 FY24	H1 FY24	Q2 FY24	H1 FY24	
Area Sold (msft) / Land Leased (acres)	0.68 msft	1.09 msft	9.9 acres	12.8 acres	
Sales / Lease Income	455	800	34	47	
Income from Operation	171	277	53	85	
Other Income	11	25	4	5	
Total Income	182	302	57	90	
Cost of Sales	154	205	22	32	
Gross Margins (%)	9%	26%	59%	63%	
Less other Operating Expenses	46	93	12	20	
EBIDTA (excluding Other Income)	-29	-21	19	34	
Less Interest and Depreciation	6	15	14	29	
Add Exception Item - Gain / (Loss)	0	0	0	0	
Less Provision for Tax	-10	-11	5	5	
PAT (after Non-Controlling Interest)	-21	-27	2	3	
PAT Margin (%)	-12%	-9%	4%	4%	
Net worth \$	1,39	91	8	51	
Net Debt #	-8	3	237		
Net Debt to Equity Ratio	-0.	01	0.	28	

Note: Above details are provided for better understanding of the performance of Residential & Industrial business of the Company and are not prepared in accordance with any Accounting Standards. The financial figures are not prepared or reviewed by independent auditor. Due care has been taken in compilation of the same by Management. All figures above are in Rs. cr, unless specified # Debt represents funding from Banks / Fi's / Third Parties. Any contribution made by promoters / strategic partners is excluded.

§ Net-worth in each segment has been adjusted by including the contribution made by promoter/ strategic partners.



MLDL LEADERSHIP | DIRECTORS



Mr. Ameet Hariani Chairman and Non-Executive Independent Director

- Holds master's degree in Law from the Mumbai University
- Member of Bombay Incorporated Law Society; Law Society of England & Wales; Law Society of Singapore; Bar Council of Maharashtra; Bombay Bar Association
- Holds Independent, Non-Executive Director positions in other listed and unlisted companies.



Dr. Anish ShahNon-Executive,
Non-Independent Director

- Ph.D. Carnegie Mellon's Tepper Business School, Masters degree from Carnegie Mellon and MBA - IIM-Ahmedabad
- · Managing Director and CEO, Mahindra & Mahindra Ltd.
- Former President and Chief Executive Officer of GE Capital India.



Mr. Amit Kumar Sinha
Managing Director & Chief Executive
Officer

- Dual MBA (Finance and Strategy) from The Wharton School, University of Pennsylvania
- BE (Electrical and Electronics) from the Birla Institute of Technology, Ranchi
- Former President, Group Strategy Office, Mahindra and Mahindra
- Former Senior Partner and Director with Bain & Company.



Ms. Amrita Chowdhury Non-Executive, Independent Director

- B.Tech. IIT Kanpur, MS-UC Berkeley, MBA-Carnegie Mellon-Tepper Business School
- Director of Gaia, an Urban Tech firm providing insights-as-a-service for Smart Sites and Smart Cities
- Holds 7 US patents for semi-conductor manufacturing. Author of two books.



Mr. Anuj Puri Non-Executive, Independent Director

- Chartered Accountant and Fellow of the Royal Institution of Chartered Surveyors,
- · Chairman and Founder of ANAROCK.
- 'Awarded as 'Most Promising Business Leaders of Asia 2018-19' by Economic Times, 'Scroll of Honour' by Realty Plus Magazine and India Business Group Excellence Award 2019.



Ms. Asha Kharga
Non-Executive,
Non-Independent Director

- MBA in Marketing from Mumbai University
- Chief Customer & Brand Officer, M&M Ltd
- Recognized as India's Top 20 Most Influential Women in Marketing & Advertising, by Business World.



Ms. Rucha Nanavati
Non-Executive,
Non-Independent Director

- Master in Computer Science, Illinois Institute of Technology, Chicago, IL, USA & BE- Electronics and Communication
- · Chief Information Officer, M&M Ltd
- Won Top Women in Grocery award in 2020 and CIO Powerlist award in 2022.

MLDL LEADERSHIP | MANAGEMENT



Ameet Hariani

Non-Executive Chairman



Amit Kumar Sinha

Managing Director & Chief Executive Officer



Ashvin lyengar
Chief Business
Development &
Liasioning Officer



Jitesh Donga Chief of Design



Parveen Mahtani Chief Legal Officer



Rajaram PaiChief Business
Officer - Industrial



Sudharshan KR
Chief Project
Officer



Tanmoy RoyChief People
Officer



Vimal Agarwal
Chief Financial
Officer



Vimalendra Singh
Chief Sales &
Service Officer



Viral Oza
Chief Marketing
Officer

Thank You

Investor Relations Contact

Mr. Rabindra Basu

Head Investor Relations

Email: BASU.RABINDRA@mahindra.com

Mahindra Lifespace Developers Limited

CIN L45200MH1999PLC118949

5th Floor, Mahindra Towers, Worli, Mumbai - 400 018.

Tel: 022 6747 8600/6747 8601 | Fax: 022 2497 5084

GLOSSARY

Classification of projects is as under:

 a. Completed: projects where construction has been completed and occupancy certificates have been granted by the relevant authorities b. Ongoing: projects where (i) all title or development rights, or other interest in the land is held either directly or indirectly by the Company/subsidiaries of the Company/joint ventures of the Company/consolidated partnership firms of the Company; (ii) if required, all land for the project has been converted for the intended use; (iii) the requisite approvals for commencement of construction

have been obtained

c. Future Phases: projects in respect of which (i) all title or development rights or other interest in the land is held either directly or indirectly by the Company/subsidiaries of the Company/joint ventures of the Company/consolidated partnership firms of the Company; (ii) if required, applications have been made for conversion of use for the land for the intended use; (iii) preliminary

management development plans are in

place; and (iv) architects have been

identified

d. Land inventory: land in which any of the Company/subsidiaries of the Company/joint ventures of the Company/consolidated partnership firms of the Company hold interest, but on which there is no planned development as on the date hereof

CDP	Climate Disclosure Project	MLDL	Mahindra Lifespace Developers Limited
DTA	Domestic Tariff Area	MMR	Mumbai Metropolitan Region
GRESB	Global Real Estate Sustainability Benchmark	MRDL	Mahindra Residential Developers Limited
GRI	Global Report Initiative	MSFT	Million Square Feet
IC & IC	Integrated Cities & Industrial Clusters	MWC	Mahindra World City
IFC	International Finance Corporation	MWCDL	Mahindra World City Developers Limited
IND AS	Indian Accounting Standards	MWCJL	Mahindra World City (Jaipur) Limited
M&M	Mahindra & Mahindra Limited	NCR	National Capital Region
MBDL	Mahindra Bloomdale Developers Limited	RIICO	Rajasthan State Industrial Development & Investment Corporation Ltd.
MHDL	Mahindra Happinest Developers Limited	SBTi	Science Based Target Initiative
MHPL	Mahindra Homes Private Limited	SEZ	Special Economic Zone
MIPCL	Mahindra Industrial Park Chennai Limited	TCFD	Task Force on Climate related Financial Disclosure
MIPPL	Mahindra Industrial Park Private Limited	TIDCO	Tamil Nadu Industrial Development Corporation Ltd.
MITL	Mahindra Integrated Township Limited	MLDL	Mahindra Lifespace Developers Limited