

April 27, 2022

The Manager, Listing Department, BSE Limited,

Phiroze Jeejeebhoy Tower, Dalal Street,

Mumbai 400 001 Tel No.: 22721233 BSE Scrip Code: 540776 The Manager,
Listing Department,
The National Steek Fuels

The National Stock Exchange of India Ltd., Exchange Plaza, 5 Floor, Plot C/1, G Block, Bandra - Kurla Complex, Bandra (E),

Mumbai 400 051 Tel No.: 2659 8235 NSE Symbol: 5PAISA

Dear Sir/Madam,

Sub: Revised Corporate Presentation on the quarter and year ended March 31, 2022

We enclose herewith the revised Corporate Presentation for the quarter and year ended March 31, 2022.

Kindly take the above on records and oblige.

Thanking You,

Yours faithfully,

For Spaisa Capital Limited

Namita Godbole Company Secretary

Email ID: csteam@5paisa.com

Encl: as above



INVESTOR PRESENTATION

QUARTER ENDED MAR 22 (Q4FY22)





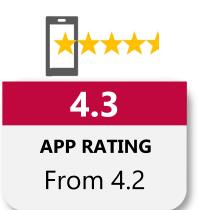
5TH LARGEST DISCOUNT BROKER











5th Largest as per NSE Active Customers (Source: NSE website, ICICI Securities consider full time broker)

OFFERS A WIDE BOUQUET OF INVESTMENT AND LENDING SOLUTIONS



Spaisa.com

Online Trading

2.73 mn+ Clients



Digital Gold

17k+ Transactions



Mutual Funds

75k+ Active SIP's 121%▲ Y-O-Y



Smallcase

115 Cr+ AUM 121%▲ Y-O-Y



Subscription

55k+ Subscribers 10% ▲ Y-O-Y

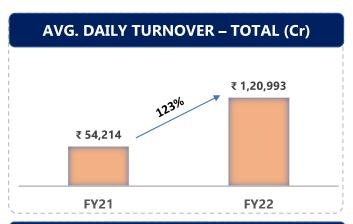
FY 22 Achievements

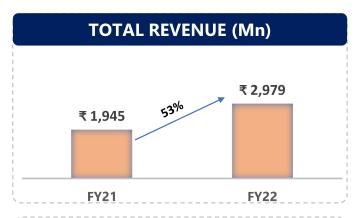


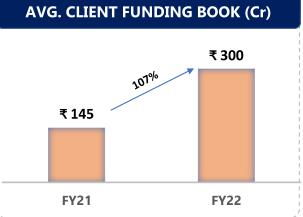


BUSINESS GROWTH









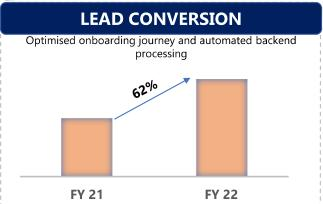


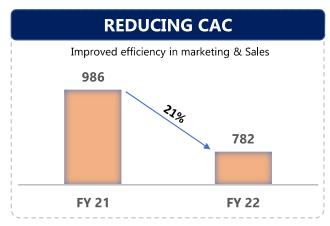


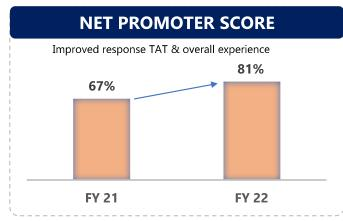




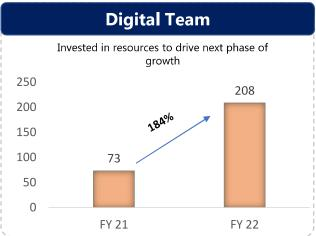
DIGITAL DRIVE

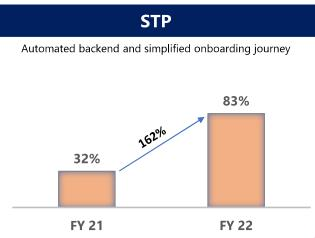








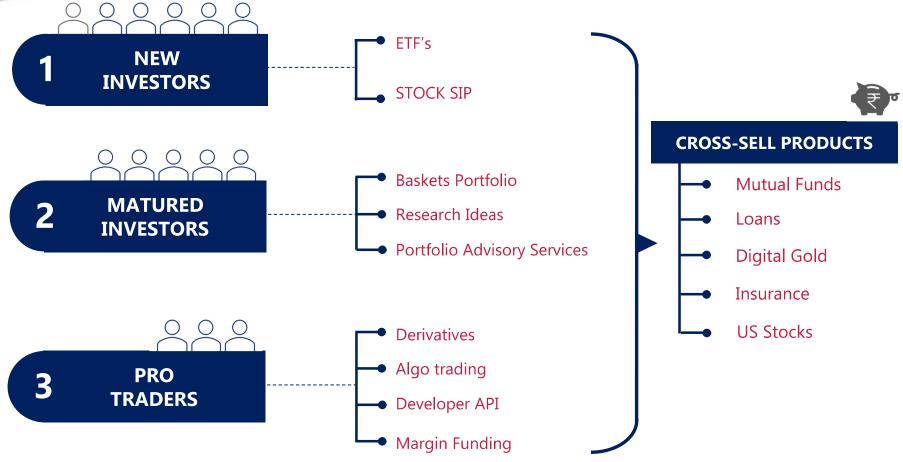








TRADING ECOSYSTEM





PARTNERSHIPS

TRADING




















StocksDeveloper



INVESTING

multipie



Stratzy



Tavaga



MARKETSMITH INDIA







OTHER TIE-UPs















NEW INITIATIVES



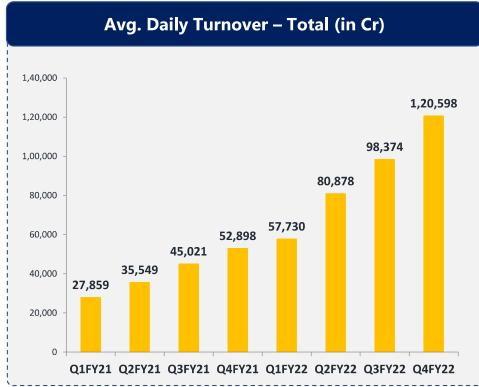
QUARTER ENDED MAR 2022

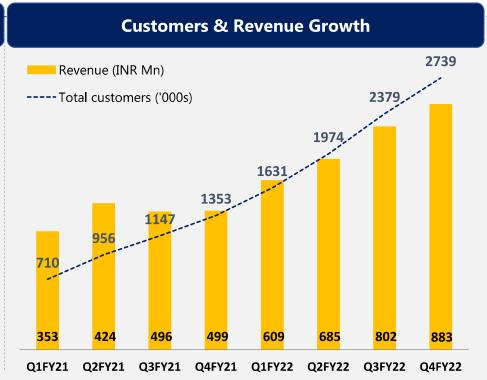


BUSINESS NUMBER AT A GLANCE



RAPID AND CONSISTENT GROWTH IN ADTO, CUSTOMERS AND REVENUE





- **ADTO** – 1,20,598 Cr for Q4FY22 (Up 22.59% Q-o-Q)

- **Revenue** 883 Mn for Q4FY22 (Up 10% Q-o-Q)
- Client Acquisition 3.59 lakh in Q4FY22 (Down 11.22% Q-o-Q)
- **Total Client base as on Mar 22** 2.73 Mn (Up 15%)

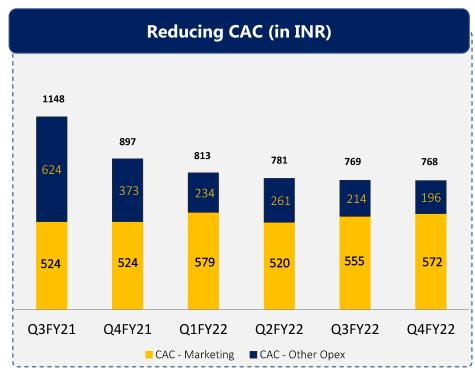


CUSTOMER ACQUISITION AND CONSISTENT REDUCTION IN CAC



Client acquisition

- Client acquisition down 11.2% Q-o-Q



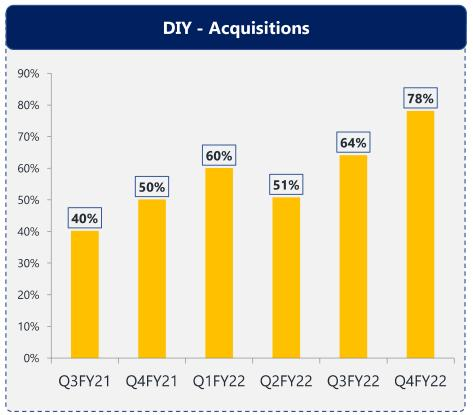
Consistent Reduction in CAC

- CAC Marketing up 3% Q-o-Q
- CAC Other Opex down 8.8 % Q-o-Q

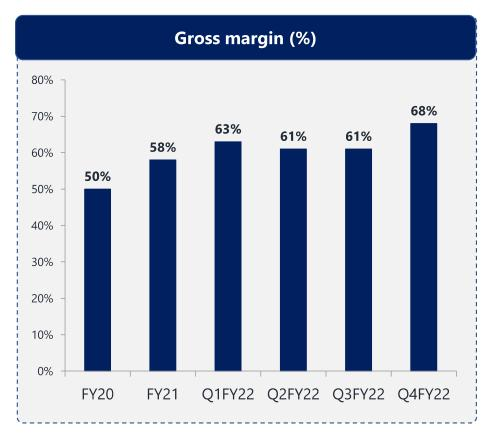
Note: CAC : Other Opex calculated as follows - Onboarding team salary cost + Other operational cost for onboarding team



WITH IMPROVING DIY ACQUISITIONS AND MARGINS







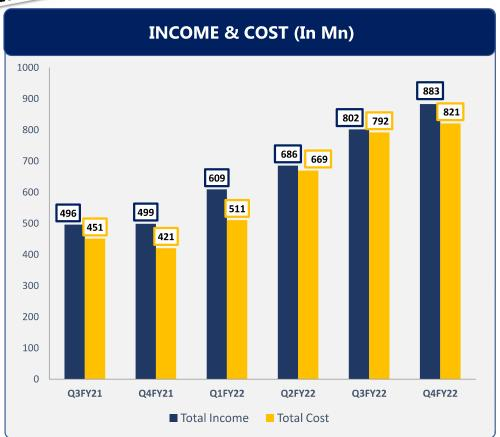
Gross Margin = Total Revenue – Marketing spend on customer acquisition - clients onboarding team salary cost - other operational cost for client onboarding team

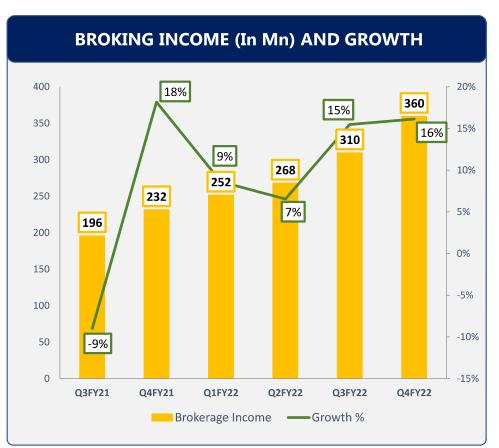


FINANCIAL NUMBER



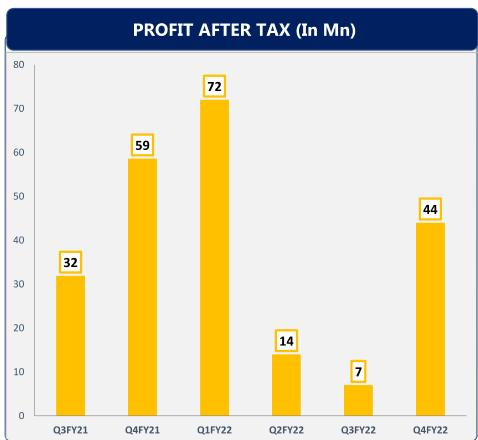
INCOME & COST TREND





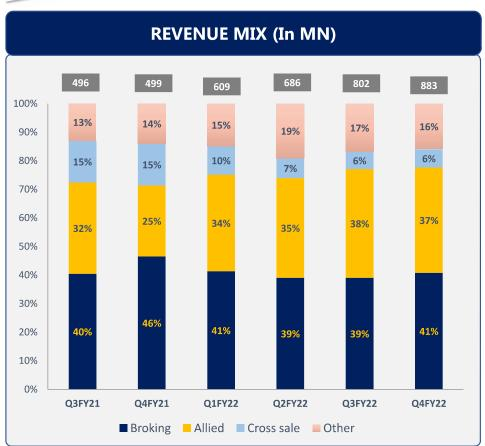


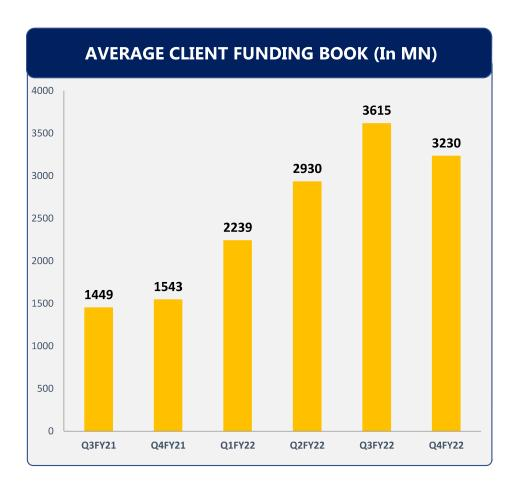






REVENUE MIX & CLIENT FUNDING







CONSOLIDATED PROFIT & LOSS FOR QUARTER ENDED MAR 2022

	Quarter Ended			Quarterly Variances		
INR Million	Q4FY22	Q3FY22	Q4FY21	Q-o-Q	Y-o-Y	
A. Income From Operations						
Brokerage Income	361	310	232	16%	55%	
Allied Broking Income	324	309	124	5%	161%	
Cross Sales Income	59	49	73	22%	-18%	
P2P Loan Commission	0	1	1	-64%	-48%	
Other Operating Income	139	134	70	4%	100%	
Total Income from operations (A)	883	802	499	10%	77%	
Employee Cost	128	105	80	22%	59%	
Advertising and Marketing expenses	262	303	125	-14%	110%	
Depreciation, amortisation & impairment	15	12	11	27%	35%	
Finance cost	57	65	41	-13%	40%	
Others Expense	361	306	164	18%	120%	
Total Expenses (B)	823	792	421	4%	96%	
PBT	60	10	78	509%	-23%	
Tax expense	16	3	20	545%	-18%	
PAT	44	7	59	497%	-25%	
PAT margin %	5%	1%	12%			
Other Comprehensive income *	2	0	3	-1267%	-33%	
Total Comprehensive Income for the Period	46	7	62	546%	-25%	
Earnings Per Equity Share (EPS)						
Basic (In ₹)	1.51	0.26	2.44	481%	-38%	
Diluted (In ₹)	1.50	0.25	2.42	500%	-38%	

^{*}Amount is less than ₹ 0.01 million ,hence shown ₹ 0.00 million



CONSOLIDATED PROFIT & LOSS FOR YEAR ENDED MAR 2022

IND Million	Year E	Year Ended		
INR Million	March 31,2022	March 31,2021	Y-o-Y	
A. Income From Operations				
Brokerage Income	1,191	847	41%	
Allied Broking Income	1,073	616	74%	
Cross Sales Income	219	236	-7%	
P2P Loan Commission	3	6	-55%	
Other Operating Income	494	241	105%	
Total Income from operations (A)	2,980	1,946	53%	
Employee Cost	422	361	17%	
Advertising and Marketing expenses	961	465	107%	
Depreciation, amortisation & impairment	50	46	9%	
Finance cost	219	199	10%	
Others Expense	1,143	675	69%	
Total Expenses (B)	2,795	1,747	60%	
PBT	185	199	-7%	
Tax expense	47	52	-8%	
PAT	138	147	-7%	
PAT margin %	5%	8%		
Other Comprehensive income *	1	0	-	
Total Comprehensive Income for the Period	137	147	-6%	
Earnings Per Equity Share (EPS)				
Basic (In ₹)	4.72	5.76	-18%	
Diluted (In ₹)	4.68	5.73	-18%	

^{*}Amount is less than ₹ 0.01 million ,hence shown ₹ 0.00 million



CONSOLIDATED BALANCE SHEET AS AT MARCH 31, 2022

INR Million	March 31,2022	March 31,2021	
Assets			
<u>Financial assets</u>			
Cash and cash equivalents	894	169	
Bank balance other than above	11,111	5,074	
Loans/Client funding book	3,021	1,781	
Other financial assets	717	1,319	
Sub-total	15,743	8,343	
Deferred tax assets (including current tax)	172	191	
Other non-financial assets	170	136	
Sub-total	343	327	
Total Assets	16,086	8,670	
Liabilities and Equity			
Borrowings	2,790	2,339	
Other financial liabilities	9,475	4,739	
Sub-total	12,264	7,078	
Non-financial liabilities	81	31	
Equity & Reserves			
Equity share capital	294	255	
Other equity	3,446	1,306	
Sub-total	3,740	1,561	
Total Liablities & Equity	16,086	8,670	





BOARD OF DIRECTORS



DR. ARCHANA NIRANJAN HINGORANI Chairperson



MR. PRAKARSH GAGDANI
Whole-Time Director and
Chief Executive Officer



MR. RAVINDRA GARIKIPATI Independent Director



MR. MILIN MEHTA Independent Director



MS. NIRALI SANGHI Independent Director



MR. GOURAV MUNJAL
Whole Time Director and Chief
Financial Officer



CORE MANAGEMENT TEAM



MR. ANKIT FITKARIWALA Chief Business Officer and Head of Products



MR. R. BALAJI Chief Technical Officer



MR. MEHUL JAIN
Product Head, Trading



MS. NAMITA GODBOLE Company Secretary and Compliance Officer



MR. MAYUR DEDHIA
Business Head, Broking



AWARDS & OTHERS



CERTIFIED – GREAT PLACE TO WORK





AWARDS







Won Silver
Buzzin Content Awards 2021



Recognized among 50 Most Trusted BFSI Brands in India at MarksmanDaily.com



