## EIH ASSOCIATED HOTELS LIMITED

CIN: L92490TN1983PLC009903

Delhi Office: 7, Sham Nath Marg, Delhi – 110 054, India/ Telephone: +91-11-2389 0505 Kolkata Office: 4, Mangoe Lane, Kolkata – 700 001, India/ Telephone: +91-33-2248 6751/53

Website: www.eihassociatedhotels.in

18th July 2020

## **National Stock Exchange of India Limited**

Exchange Plaza, 5<sup>th</sup> floor, Plot # C/1, 'G' Block Bandra Kurla Complex, Bandra (East) Mumbai – 400 051

## **BSE Limited**

Corporate Relations Department 1<sup>st</sup> Floor, New Trading Ring, Rotunda Building Phiroze Jeejeebhoy Towers, Dalal Street, Fort Mumbai – 400 001

Dear Sirs,

**Sub: Compliance LODR Regulation 34(1) – Annual Report Scrip Code/Symbol: 523127 / EIHAHOTELS** 

Pursuant to Regulation 34(1) of SEBI (Listing Obligations and Disclosure Requirements) Regulations, 2015 ("Listing Regulations") please find enclosed herewith the Company's Annual Report in respect of the Financial Year 2019-20.

The Annual Report is being uploaded in the Company website www.eihassociatedhotels.in.

Kindly take the same into your records.

Thanking you, Yours faithfully, For **EIH Associated Hotels Limited** 

Indrani Ray
Company Secretary

Encl: As above

# EIH Associated Hotels Limited A MEMBER OF THE OBEROI GROUP

## EIH Associated Hotels Limited A MEMBER OF THE OBEROI GROUP

Annual Report 2019-2020

## CONTENTS

The Board of Directors	3
The Oberoi Dharma	4
The Oberoi Group Mission	5
Highlights	6
Directors' Report	9
Management Discussion and Analysis	27
Business Responsibility Report	36
Report on Corporate Governance	46
Certificate of Non-disqualification of Directors	65
Certificate on Compliance of Conditions of Corporate Governance	66
Secretarial Audit Report	67
Secretarial Compliance Report	72
Independent Auditor's Report	75
Balance Sheet	85
Statement of Profit and Loss	86
Cash Flow Statement	87
Statement of Changes in Equity	89
Notes to Financial Statements	90

## THE BOARD OF DIRECTORS

Mr. P.R.S. Oberoi *Chairman* 

Mr. S.S. Mukherji *Vice Chairman* 

Mr. Vikram Oberoi Managing Director

Mr. L. Ganesh Mr. Akshay Raheja Mr. Anil Nehru Mr. Sudipto Sarkar Mr. Surin Shailesh Kapadia Ms. Radhika Vijay Haribhakti

## CHIEF FINANCIAL OFFICER

Mr. Samidh Das

COMPANY SECRETARY & COMPLIANCE OFFICER Ms. Indrani Ray

SHARE TRANSFER AGENT EIH Limited 7, Sham Nath Marg Delhi – 110 054

## **AUDITORS**

Deloitte Haskins and Sells LLP Chartered Accountants 7th Floor, Building 10, Tower B DLF Cyber City Complex, Gurugram – 122 002 Haryana, India

REGISTERED OFFICE 1/24, G.S.T. Road Meenambakkam Chennai – 600 027

CORPORATE OFFICE 7, Shamnath Marg Delhi – 110 054

## The Oberoi Dharma

We, as members of The Oberoi Group are committed to display through our behaviour and actions the following conduct, which applies to all aspects of our business:

- Conduct which is of the highest ethical standards intellectual, financial and moral and reflects the highest levels of courtesy and consideration to others.
- Conduct which builds and maintains team work, with mutual trust as the basis of all working relationships.
- Conduct which puts the customer first, the Company second and the self last.
- Conduct which exemplifies care for the customer through anticipation of need, attention
  to detail, excellence, aesthetics and style and respect for privacy along with warmth
  and concern.
- Conduct which demonstrates two-way communication, accepting constructive debate and dissent whilst acting fearlessly with conviction.
- Conduct which demonstrates that people are our key asset, through respect for every employee, and leading from the front regarding performance achievement as well as individual development.
- Conduct which at all times safeguards the safety, security, health and environment of guests, employees and the assets of the Company.
- Conduct which eschews the short-term quick-fix for the long-term establishment of healthy precedent.

## The Oberoi Group Mission

## **Our Guests**

We are committed to meeting and exceeding the expectations of our guests through our unremitting dedication to every aspect of service.

## Our People

We are committed to the growth, development and welfare of our people upon whom we rely to make this happen.

## **Our Distinctiveness**

Together, we shall continue the Oberoi tradition of pioneering in the hospitality industry, striving for unsurpassed excellence in high-potential locations all the way from the Middle East to the Asia-Pacific.

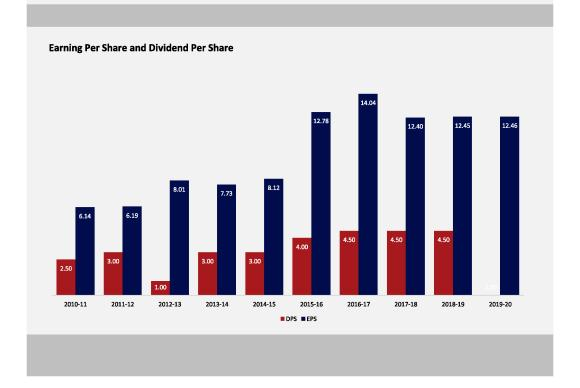
## Our Shareholders

As a result, we will create extraordinary value for our shareholders.

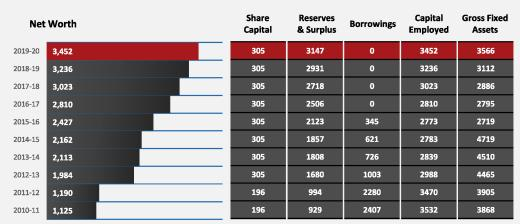
## **Highlights**

Rever	nue	ı	Profit Before Tax	Profit After Tax	Dividend	Retained Earnings	Forex Earnings
2019-20	2,581		430	380	0	374	744
2018-19	2,737		583	379	165	357	811
2017-18	2,693		587	378	165	354	795
2016-17	2,717		649	428	165	397	874
2015-16	2,483		547	389	147	395	1236
2014-15	2,315		400	247	110	327	1233
2013-14	2,164		382	236	107	263	1088
2012-13	2,130		298	205	36	302	1225
2011-12	1,905		197	134	68	193	1133
2010-11	1,763		183	120	57	191	875

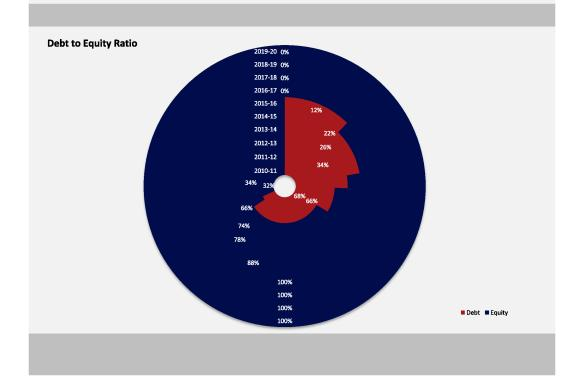
All figures in INR mn



## **Highlights**



All figures in INR mn



# HIGHLIGHTS

Rupees in million except item nos 14, 15, 16 & 17

									өхсө	except item nos 14, 15, 16 & 17	4, 15, 16 & 17
		2010-11	2011-12	2012-13	2013-14	2014-15	2015-16	2016-17	2017-18	2018-19	2019-20
FO	FOR THE YEAR										
Н	GROSS REVENUE	1,763.42	1,904.54	2,129.53	2,163.79	2,315.35	2,482.94	2,716.77	2,692.67	2,737.00	2,580.68
2	PROFIT BEFORE TAX	182.86	196.56	298.10	382.30	399.61	547.07	649.34	586.60	583.45	430.01
3	PROFIT AFTER TAX	120.17	133.55	205.02	235.61	247.27	389.39	427.80	377.94	379.38	379.64
4	TOTAL COMPREHENSIVE INCOME FOR THE YEAR	ı	ı	1	1	1	386.09	419.74	377.34	378.24	377.44
5	DIVIDEND (INCLUDING TAX)	56.91	68.29	35.65	106.94	110.01	146.68	165.02	165.29	165.29	1
9	RETAINED EARNINGS	190.71	192.50	301.82	262.71	326.84	394.74	396.65	353.53	356.71	374.07
7	FOREIGN EXCHANGE EARNINGS	875.16	1,133.13	1,225.19	1,088.33	1,233.40	1,236.49	873.79	794.93	810.55	744.26
AT	AT YEAR END										
<b>∞</b>	GROSS FIXED ASSETS	3,868.19	3,905.17	4,464.99	4,510.07	4,718.50	2,719.35	2,794.95	2,886.22	3,112.26	3,566.39
6	SHARE CAPITAL	195.87	195.87	304.68	304.68	304.68	304.68	304.68	304.68	304.68	304.68
10	RESERVES AND SURPLUS	929.21	994.47	1,679.77	1,807.98	1,857.00	2,122.62	2,505.69	2,718.01	2,930.96	3,146.91
11	NET WORTH	1,125.08	1,190.34	1,984.45	2,112.66	2,161.68	2,427.30	2,810.37	3,022.69	3,235.64	3,451.59
12	BORROWINGS	2,407.00	2,280.00	1,003.10	725.87	621.21	345.43	-	-	_	•
13	CAPITAL EMPLOYED	3,532.08	3,470.34	2,987.55	2,838.53	2,782.89	2,772.73	2,810.37	3,022.69	3,235.64	3,451.59
PE	PER SHARE										
14	NET WORTH PER EQUITY SHARE	57.44	60.77	65.13**	69.34**	70.95**	79.67**	92.24**	99.21**	106.20**	113.29**
15	EARNINGS PER EQUITY SHARE	6.14	6.19 *	8.01**	7.73**	8.12**	12.78**	14.04**	12.40**	12.45**	12.46**
16	DIVIDEND PER EQUITY SHARE	2.50	3.00	1.00**	3.00**	3.00**	4.00**	4.50**	4.50**	4.50**	0.00**
RA	RATIO										
17	17 DEBT:EQUITY RATIO	2.14:1	1.92:1	0.51:1	0.34:1	0.29:1	0.14:1	1	ı	1	1
,	1 11 . 0	(T) (T)	1	0 0 0							

<sup>\*</sup> EPS reinstated pursuant to Rights Issue of Equity Shares on 21st October, 2012.

# Notes:

<sup>\*\*</sup> Consequent upon the Rights Issue of 10,881,481 Equity Shares on 21st October, 2012 ,Net Worth per Equity Share, Earnings per Equity Share and Dividend per Equity Share are not comparable with that of previous year(s).

a) Serial nos. 8, 10, 11, 13, 14 and 17 are inclusive of Revaluation Reserve balance, if any, as at year end.

b) Figures for previous year(s) have been regrouped / rearranged, wherever necessary.

c) Figures pertaining to the years 2015-16, 2016-17, 2017-18 and 2018-19 are in accordance with Ind AS while figures pertaining to the years upto 2014-15 are in accordance with previous GAAP

d) Gross Fixed Assets as at March 31, 2020 includes Right-of-use assets in accordance with Ind AS 116.

## DIRECTORS' REPORT

The Board presents the Thirty-seventh Annual Report together with the Audited Financial Statement and the Auditor's Report for the Financial Year ended on 31st March 2020.

## **Financial Highlights**

The financial highlights are set out below:

	Rupees ii	n Million
	2019-20	2018-19
Total Revenue	2580.68	2737.00
Earnings Before Interest, Depreciation, Taxes and Amortisations (EBIDTA)	594.19	730.41
Interest and Finance Charges	4.46	4.34
Depreciation and Amortisation Expenses	159.72	142.62
Profit before Tax	430.01	583.45
Tax including Deferred Tax	50.37	204.07
Profit after Tax	379.64	379.38
Other Comprehensive Income/(Loss), net of tax	(2.20)	(1.14)
Total Comprehensive Income	377.44	378.24
Balance brought forward	1120.02	907.07
Dividend on Equity Shares	137.11	137.11
Dividend Distribution Tax	28.18	28.18
Impact on adoption of Ind AS 116	3.80	
Balance carried forward in Retained Earnings	1335.97	1120.02

## Directors' Responsibility Statement

In accordance with the provisions of Section 134(5) of the Companies Act, 2013 ("the Act") and based upon representations from the Management, the Board states that:

- a) in preparing the Annual Accounts, applicable accounting standards have been followed and there are no material departures;
- b) the Directors have selected accounting policies, applied them consistently and made judgments and estimates that are reasonable and prudent to give a true and fair view of the state of affairs of the Company at the end of the financial year and of the profit of the Company for the year;
- the Directors have taken proper and sufficient care in maintaining adequate accounting records in accordance with the provisions of the Act for safeguarding the assets of the Company and for preventing and detecting fraud and other irregularities;
- d) the Directors have prepared the Annual Accounts of the Company on a "going concern" basis;

- e) the Directors have laid down internal financial controls to be followed by the Company and such internal financial controls are adequate and are operating effectively; and
- f) the Directors have devised proper systems to ensure compliance with the provisions of all applicable laws and that such systems are adequate and operating effectively.

#### Performance

The annexed Management Discussion and Analysis forms part of this report and covers, amongst other matters, the performance of the Company during the Financial Year 2019-20 as well as the future outlook.

## **Business Responsibility Report**

As stipulated under Regulation 34(2) of the SEBI (Listing Obligations and Disclosure Requirements) Regulations, 2015 ("Listing Regulations"), the Business Responsibility Report describing the initiatives taken by the Company from the environmental, social and governance perspective is attached and forms part of this Report.

## **Corporate Governance Report**

In accordance with Regulation 34(3) read with Schedule V(C) of the Listing Regulations, the report on Corporate Governance along with the certificate from Practicing Company Secretary is attached and forms part of this Report.

#### Dividend

In view of the prolonged lockdown and consequent travel restrictions to avoid spread of COVID-19 pandemic imposed by the Government of India as well other countries globally almost all business segments i.e. Corporate, Leisure, MICE and Direct business were severely impacted. In these unforeseen and uncertain times, it is difficult to predict when business conditions will normalise. Therefore, in order to conserve cash and ensure liquidity for the operations for the Financial Year 2020-21, the Board of Directors decided not to recommend any dividend to the shareholders for the Financial Year 2019-20.

#### **Board Meetings**

During the year, four Board Meetings were held i.e. on 28th May 2019, 30th July 2019, 4th November 2019 and 23rd January 2020.

## Directors

The Shareholders, at the 36th Annual General Meeting held on 30th July 2019 approved by Special Resolutions, the re-appointment of Mr. L. Ganesh (DIN: 00012583) and Mr. Sudipto Sarkar (DIN: 00048279) as Non-executive Independent Directors on the Board of the Company, not liable to retire by rotation, for a second term of 5 (five) consecutive years effective 8th August 2019, the date of expiry of their first term of office as Non-executive Independent Directors.

The tenure of Mr. Vikram Oberoi, Managing Director, expired at close of business on 22nd June 2020. The Nomination and Remuneration Committee and the Board at their respective meetings on 5th May 2020 recommended renewal of his appointment as Managing Director for a further period of five years effective 23rd June 2020. Mr. Vikram Oberoi will not receive any remuneration. The re-appointment requires approval of