

26<sup>th</sup> May, 2021

Listing Department, The National Stock Exchange of India Ltd., "Exchange Plaza", Bandra Kurla Complex, Bandra (East), Mumbai – 400051 **Listing Department, Bombay Stock Exchange Ltd.,** Phiroz Jeejeebhoy Towers, Dalal Street Mumbai-400 001

Scrip Symbol: TCI

Scrip Code: 532349

#### Sub: Intimation under Regulation 30 of SEBI (Listing Obligation and Disclosure Requirement) Regulations, 2015

Dear Sir/Madam,

In compliance with Regulation 30 of SEBI (Listing Obligation and Disclosure Requirement) Regulations, 2015, please find attached the Investors Presentation for the FY 2020-21 ended on 31<sup>st</sup> March, 2021.

This Presentation is also available on the website of the Company, www.tcil.com.

This is for your information and necessary records.

Thanking you, Yours faithfully, For Transport Corporation of India Ltd. Corporate Office Archa Company Secretary & Comphance Off

Encl: a/a

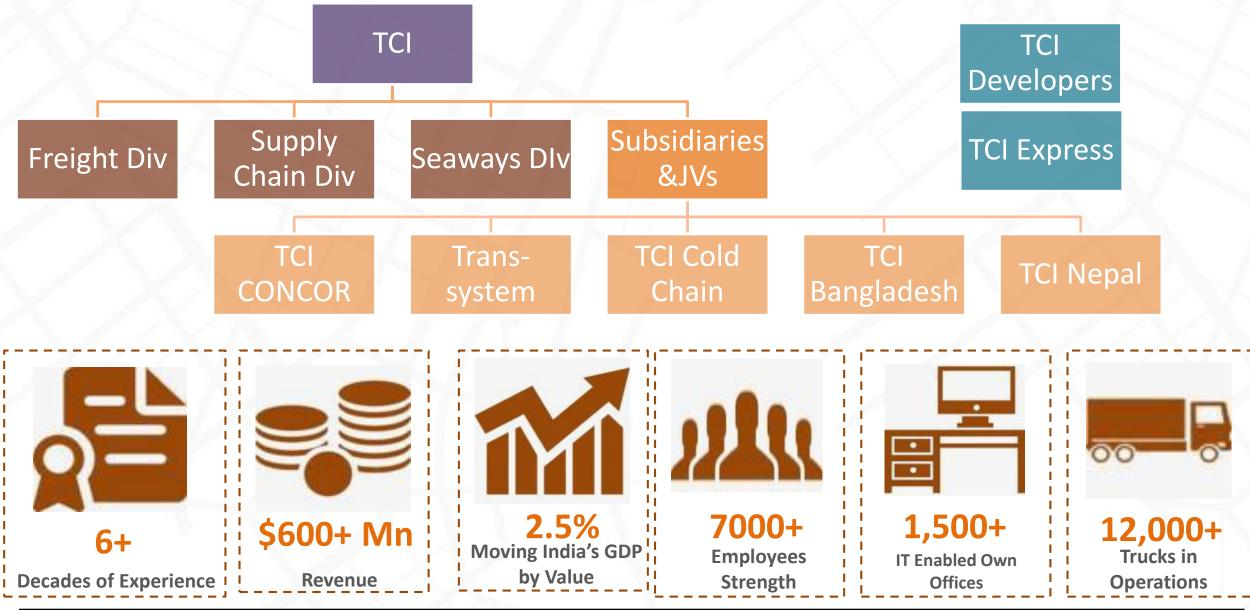
Transport Corporation of India Limited



# Earnings Presentation FY 2020-21

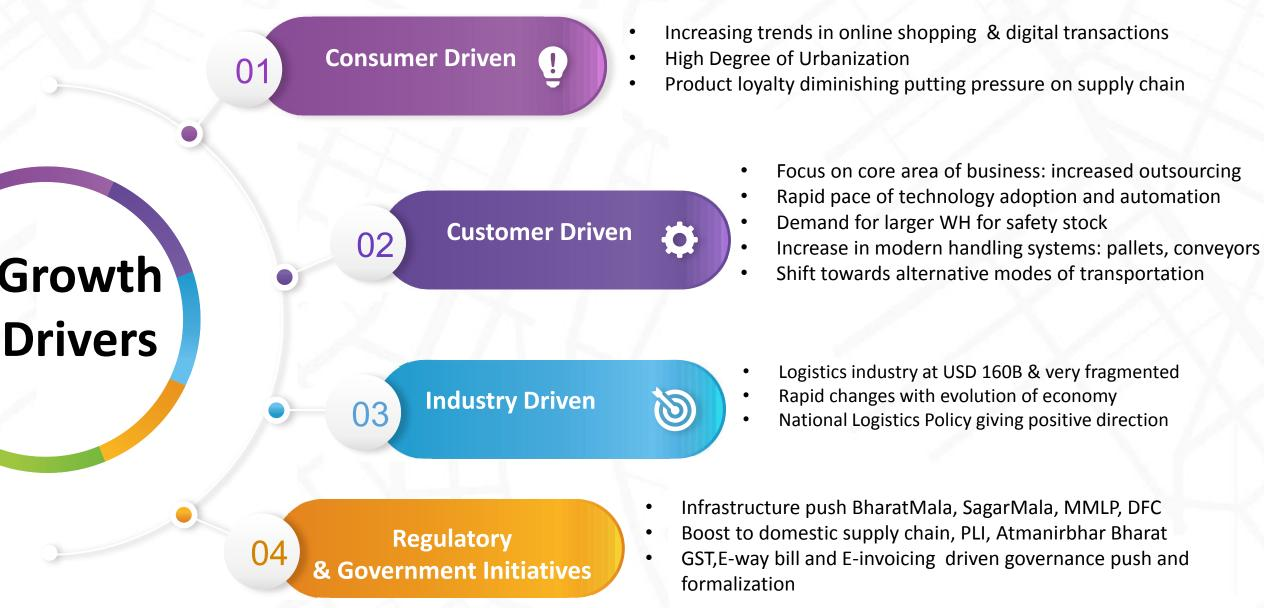
#### Group Overview





## Logistics industry Growth drivers





#### **Company Strategy**

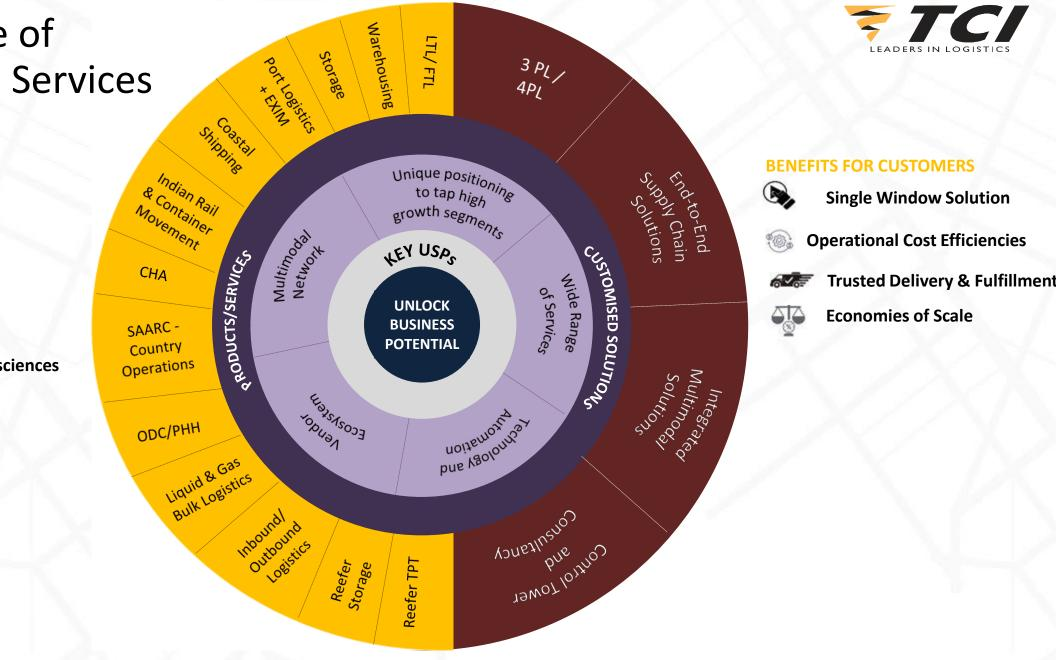


To be India's leading integrated 01 multimodal logistics service provider Wide Range of **Services** 04 02 **Key USPs Technology &** Strong **Multimodal** Automation Network Driven 03 Operations Unique **Positioning to** cubate high grow segments

# Wide Range of Customized Services











## UNLOCKING BUSINESS POTENTIAL CASE STUDY through Integrated Multimodal Logistics Solutions

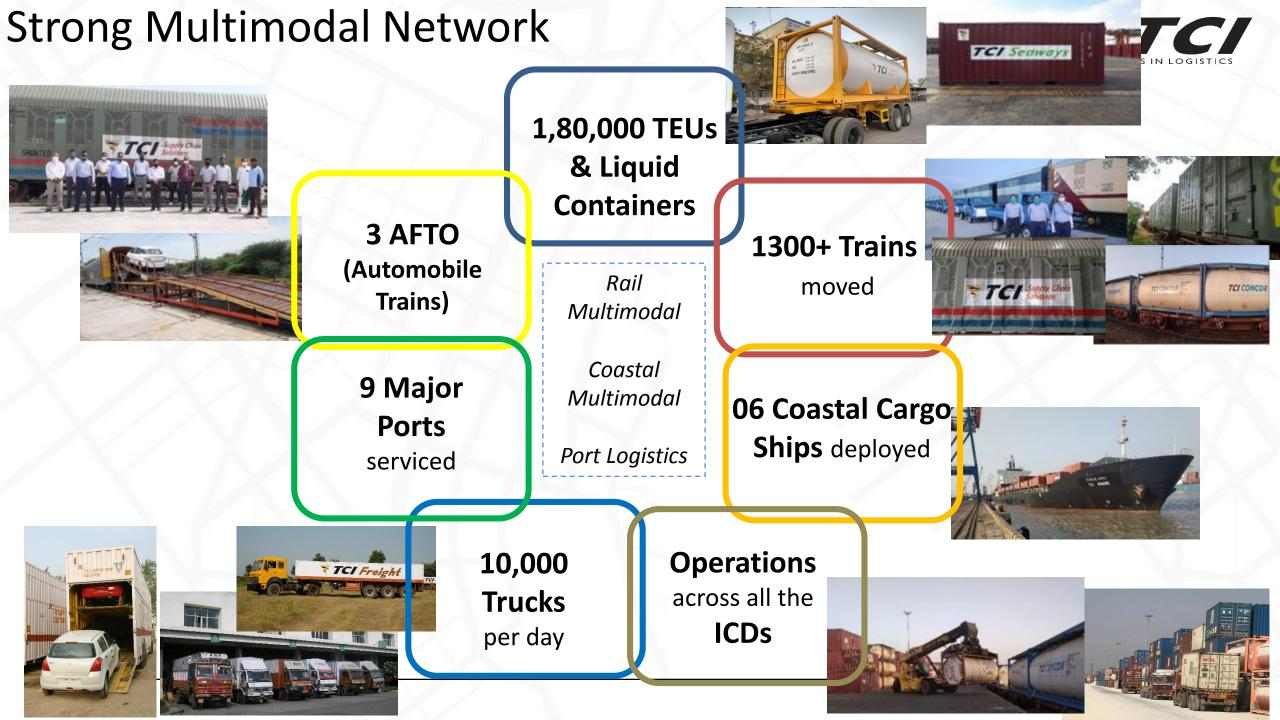


#### BENEFITS

- Wide range of services: Single-Window (resulting in 10-15% cost benefit for the customer)
- High level of KPI & SLA management
- Six-sigma level of operations
- Control Tower
- Safety

	FROM DESIGN	<b>FO EXECUTION</b>	
Multimodal Services	Chemical Logistics	Cold Supply Chain & Warehousing	FTL & LTL Services
End-to-end movement by Rail & Road for Chemical logistics Using ISO tank containers with baffle tanks	<ul> <li>Handling large volume of liquids</li> <li>Moving hazardous chemicals</li> </ul>	<ul> <li>Various food ingredients</li> <li>Inbound logistics to commissaries</li> <li>Warehousing - Frozen (-18 degrees C) Chilled (2-8 degrees C) Cold &amp; Ambient (15-25 degrees C)</li> <li>Multi-temperature vehicle</li> </ul>	<ul> <li>Foldable Large Container (FLC) Storage</li> <li>Pan-India network</li> <li>Hub &amp; Spoke model</li> <li>Key Account Management (KAM)</li> </ul>



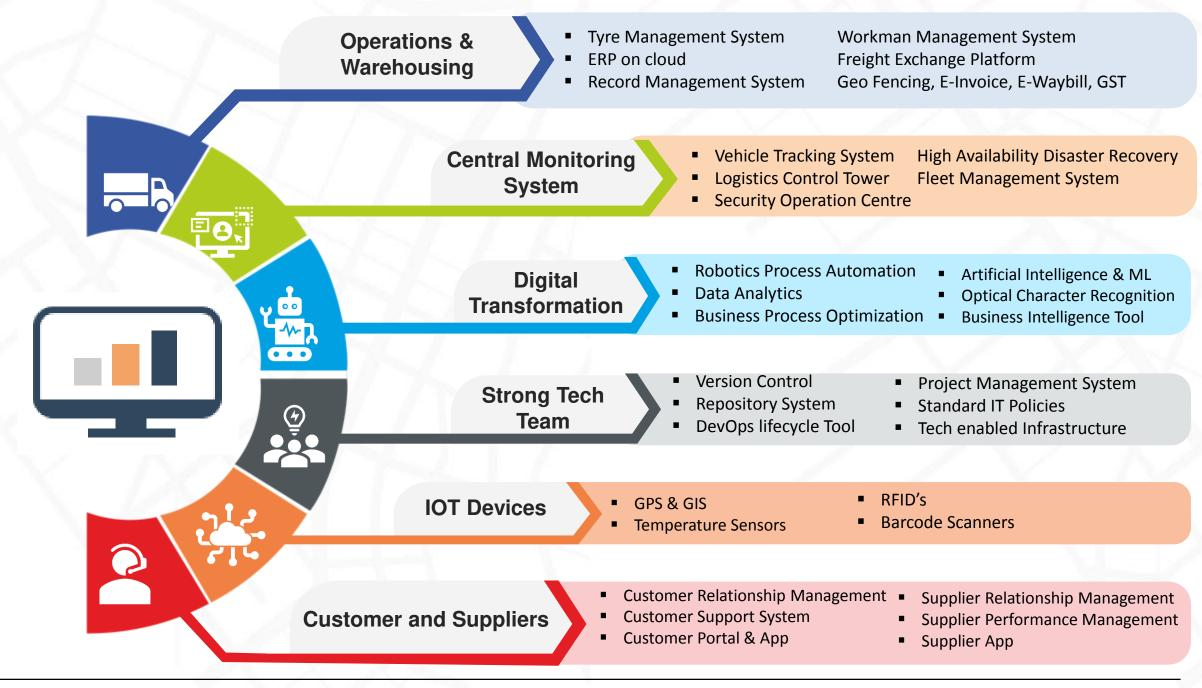


Unique Position	ing to incubate	High Growth	Segments	
				SAARC SAARC
Chemical + Pharma	Agri. ++ Value Chain	E-Comm.	Cold Chain	SAARC
	WHY are t	these high growth segn	nents?	
<ol> <li>Supply chain disruption in China</li> <li>Chemicals flow into Pharma through APIs.</li> <li>India is preferred manufacturing destinations for chemicals (all MNCs are present here).</li> <li>Maturing SCs</li> </ol>	<ol> <li>1. 16% of GDP in farm &amp; food sector</li> <li>2. New Farm Laws</li> <li>3. Consumption linked sector with shorter cycles</li> </ol>	<ol> <li>Potential of huge retail market shift to online</li> <li>Pandemic induced boom in E-Comm.</li> <li>Omni channel growth</li> </ol>	<ol> <li>Growth in the organized food delivery and e- commerce segments.</li> <li>COVID-19 vaccine roll out.</li> <li>Market maturing to quality vs cost</li> </ol>	<ol> <li>BBIN &amp; CMLV countries.</li> <li>Increasing SC linkages in neighboring countries</li> <li>Look East Policy with Govt investment into projects</li> </ol>
	TCI's approac	h to these high growth	segments	
<ol> <li>Multimodal solution for movement of Haz. and Non-Haz. bulk liquid and dry chemicals.</li> <li>Own strategic assets- ISO Tanks, Gas Tankers, Dry Bulk Containers.</li> <li>Responsible Care, ITCO, PESO and Drugs License</li> </ol>	<ol> <li>Multimodal solutions comprising last mile deliveries.</li> <li>3PL Solutions, Yard management, OBL, Spare Parts WH</li> <li>Offers hub-spoke</li> </ol>	<ol> <li>Distribution/Fulfillment Centres</li> <li>Middle Mile</li> <li>Value added services like kitting, packaging etc</li> <li>High quality, six sigma operations</li> </ol>	<ol> <li>Dedicated team under JV with Mitsui</li> <li>Quality operations with cold &amp; dry solutions</li> <li>100 fleets (76 Own), 9000 Pallet position.</li> </ol>	<ol> <li>Own Subsidiaries in Nepal and Bangladesh. Present in Nepal for 40 years.</li> <li>offices at all major borders and capital cities,</li> <li>End-to-End multimodal through Road and Rail.</li> </ol>

4. Chemical & GDP compliant warehouses.

3. Offers hub-spoke solutions.

4. IATA, CHA, Courier Licenses.

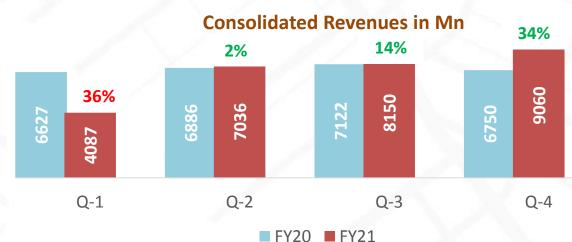


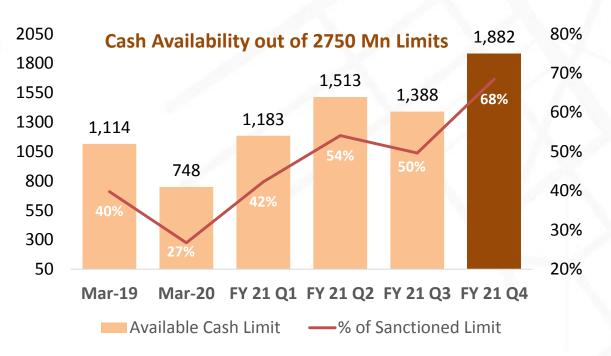
# Operations **Technology Driven**

# Key Highlights for FY21



- Record Q4 with a strong finish for FY21
- Strong cash flow with improved quality of receivables and lower borrowing
- Robust pipeline of opportunities with deep connect made with customers during pandemic
- Company strategy of integrated logistics play has shown effectiveness and strength





## TCI Freight Division: Industry nature and trends





#### Key Industry trends:

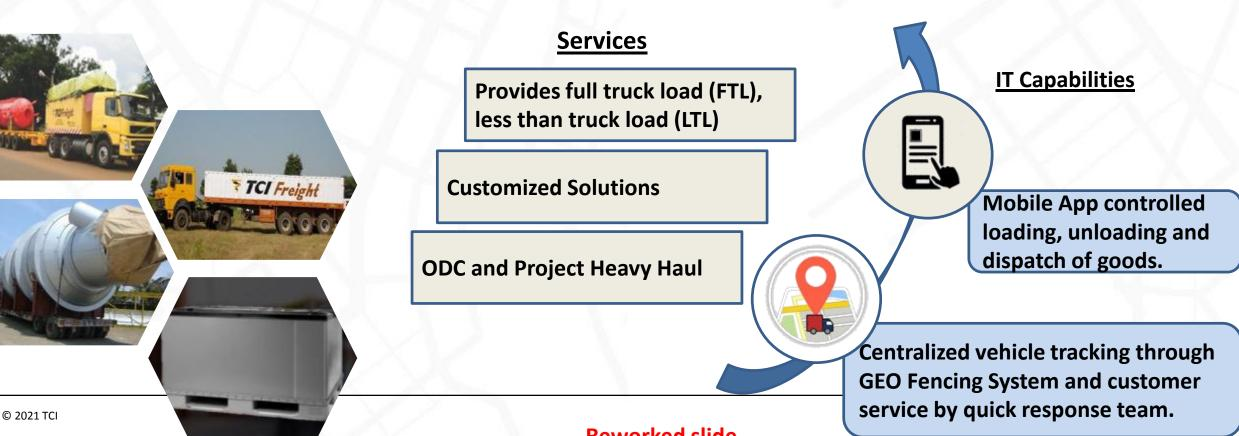
- Need for FTL & LTL from customers
- Anywhere to anywhere model
- Tech support: adoption of conversational customer support Chabot
- End to end visibility
- In-transit small storage facilities to grow
- Packaging support for high value goods, fragile items specially in LTL segment

## TCI Freight Division: Core competencies and capabilities



- One of India's premier organized freight services provider with pan India presence.
- Started new service for SAARC region to provide door to door service.
- Remote Areas servicing like Leh-Ladakh to Nagercoil
- 700 IT Enabled Owned offices, 25 Strategic Hubs

- Around 3500 trucks and trailers in operation, both owned and leased.
- On demand use of Foldable Large Containers (FLCs) to safeguard goods.
- Single window Key Account Management (KAM) solutions for managing information flow and tracking.



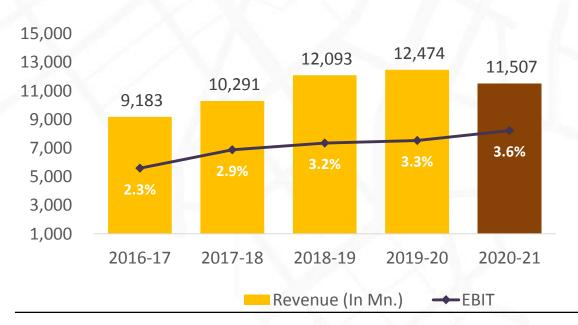
## TCI Freight Division: Key Operational Highlights

Figures in Mn

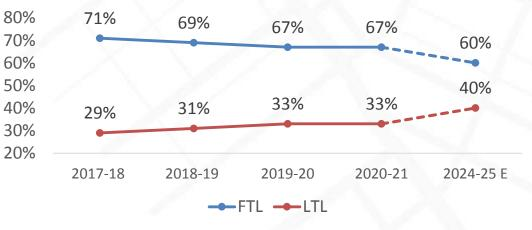
-						
Particulars	Q4 FY21	Q4 FY20	Gr%	FY21	FY20	Gr%
Revenue	3871	3227	20.0%	11507	12474	-7.8%
EBDITA	172	135	27.3%	472	486	-2.8%
% to Revenue	4.5%	4.2%		4.1%	3.9%	
EBIT	160	117	37.5%	416	407	2.1%
% to Revenue	4.1%	3.6%	7	3.6%	3.3%	

 Reached to ∽95% revenues amid increased movement of pent up demand post COVID recovery.

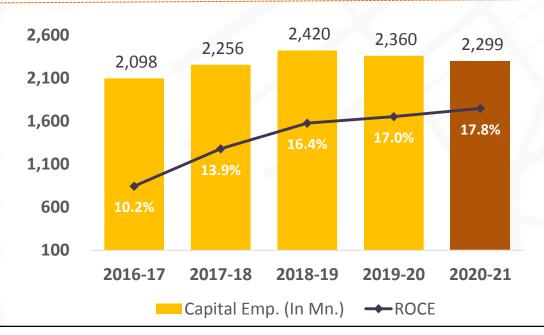
• MSME sector did fairly good in Q4





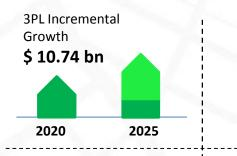


#### Truck under Operation : 4500+ :Owned : 120



# TCI Supply Chain Division: Industry nature and trends





8%

3PL - Acceleration of Market Growth (CAGR)

14.86%

Compound Annual Growth Rate of Warehousing Market (2021-2025)

#### **7.87%** 3PL Estimated CAGR (2021-2025)

Organized

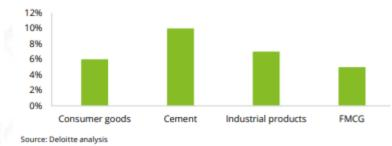
Market

**₹ 2086 Bn** 

Estimated Market Value of Warehouse Industry ( By 2025)



Location of Logistics Hub planned



Typical Logistics and Warehouse Cost (as a % of Sales)

Key Industry trends to drive Supply Chain and Warehousing:

- Third-party logistics to gain momentum
- Reorganization of warehouses
- Increased use of warehouse automation
- Increase in Cold storage
- Increased use of Technology

## TCI Supply Chain Division: Core competencies and capabilities 7

WH/DC	E-fulfillm	ent center	Yards	Cross-docking	Multimodal
3PI	., 4PL	IBL, OBI	L	Control Tower	

✓ Integrated Logistics & Supply Chain Solutions – from conceptualization to execution

✓ 4,000 (1020) Fleet in operations (Owned)

✓ 5,000+ IBL Pickup per day

#### **Multimodal Distribution Network Optimization**



✓ TCI SCS comprises a rich talent pool to cater to key industry verticals:



## TCI Supply Chain Division: Key Operational Highlights

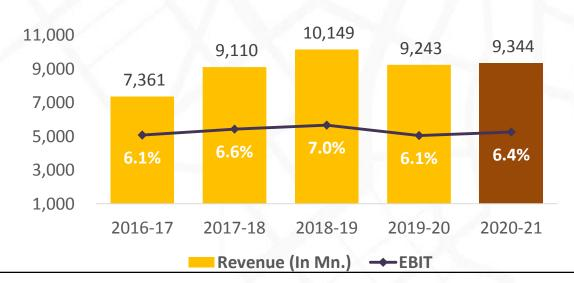


Figures in Mn

Particulars	Q4 FY21	Q4 FY20	Gr%	FY21	FY20	Gr%
Revenue	2910	2077	40.1%	9344	9243	1.1%
EBDITA	328	194	69.2%	998	908	9.9%
% to Revenue	11.3%	9.3%		10.7%	9.8%	
EBIT	202	101	100.1%	596	560	6.3%
% to Revenue	7.0%	4.9%		6.4%	6.1%	

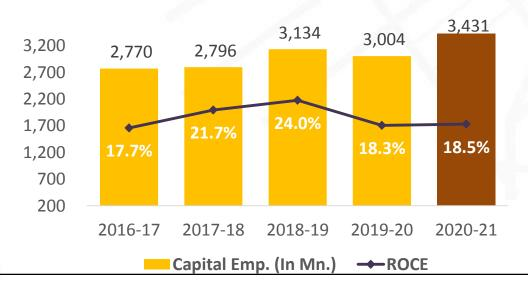
~80% Automotive including all personal mobility ,Agri and Industrial.
 FMCG ,E-comm. chemical leading the rest

Higher growth driven by sectorial trends and unmatched capabilities to service customers



Storage Area under Management						
Warehouse "A" Grade	12 Mn Sqft	112 Cubic Ft				
Yard Area under management 250 Acre						

Truck under Operation : 4000+ :Owned : 1000+



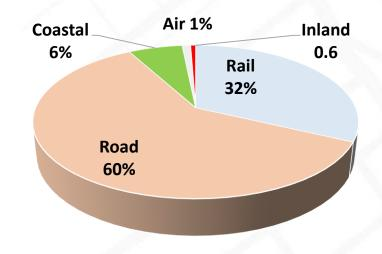
© 2021 TCI

## TCI Seaways: Industry nature and trends





#### Waterways : 6% of transportation modal mix



- Manufacturing at the Coastal Area will increase
- More SEZs and Warehousing Zone near ports
- Multimodal Logistics Park to Come up
- Inland Waterways Projects
- BBIN and BIMSTEC connectivity

## TCI Seaways Division: Core competencies and capabilities

#### **Reach & Services**

- One of the leading multimodal coastal players having presence along the Western, Eastern & Southern ports of India
- Expertise in coastal shipping services, container & bulk cargo movements, and transportation services
- First-mile and last-mile connectivity via rail & road
- Multi-modal solutions with reduced carbon footprint





Owns 8000+ marine containers (multipurpose)

**06 domestic coastal ships** with a total capacity of **77,957 DWT** 

Serves 9 ports of India





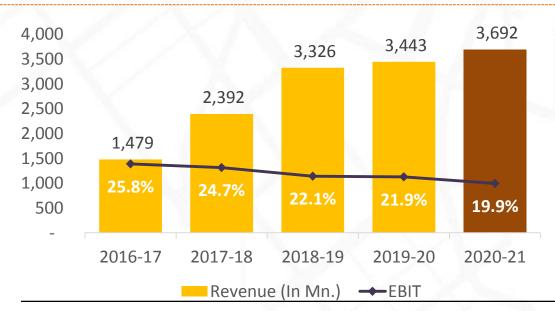
## TCI Seaways Division: Key Operational Highlights

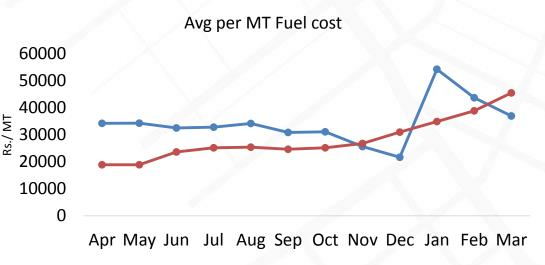


#### Figures in Mn

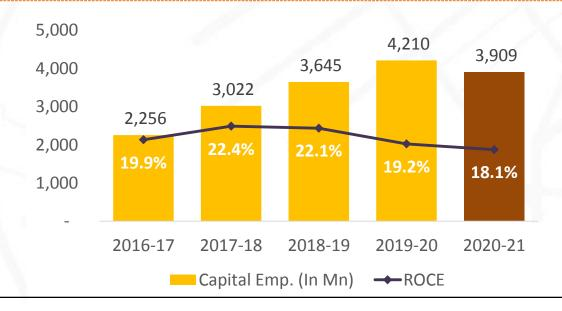
Particulars	Q4 FY21	Q4 FY20	Gr%	FY21	FY20	Gr%
Revenue	1204	978	23.1%	3692	3443	7.2%
EBDITA	434	308	40.9%	1150	1088	5.7%
% to Revenue	36.0%	31.5%		31.1%	31.6%	
EBIT	305	225	35.8%	735	753	-2.4%
% to Revenue	25.4%	23.0%		19.9%	21.9%	

- East and West Coast revenues 42% and 58% respectively
- Three ships were under Drydock and one ship sold during Mid-February
- EBIT margins bit compressed due to higher Depreciation.





← FY20 ← FY21

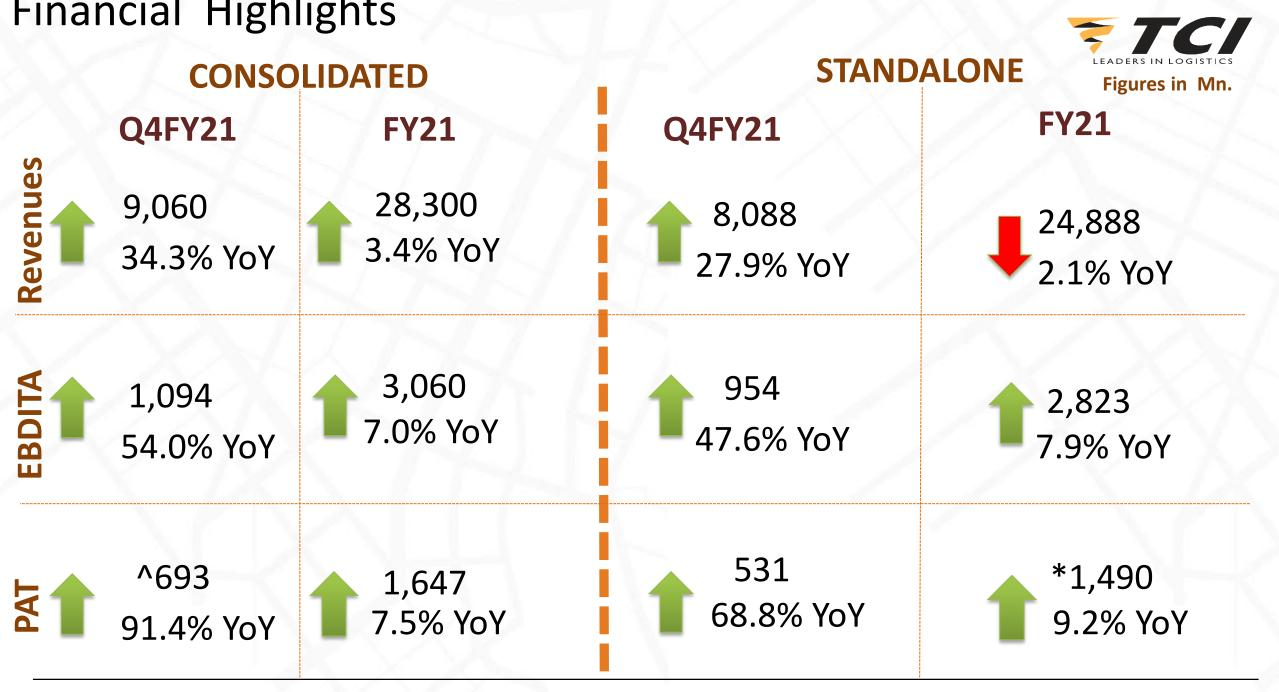


# TCI's Joint Ventures

EV24 (EV20)



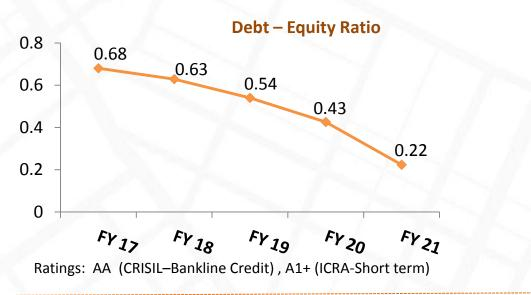
Figures in Mn FY21 (FY20) Revenue	TCI CONCOR Multimodal Logistics Solutions 3239 (1890)	<b>TCI</b> COLD CHAIN SOLUTIONS 363 (258)	3596 (4449)	
Y-o-Y Growth	71% (-0.1%)	40.6%(372.8%)	-19.2% (-16%)	
PAT	33.1 (8.6)	6.7(0.1)	196 (251)	
Capital Employed	336 (188)	379 (268)	2573 (2383)	
Strategic Partner's Share	<b>49%</b>	20%	51%	
Key Operational Highlights	Operates on asset-light model Building upon its capabilities of integrated multimodal logistics solutions Chemical, Food Grain Metals etc	Cold chain services to cater temperature control Warehousing, Primary & secondary distribution requirements.	Focused on automotive logistics of Japanese clients	

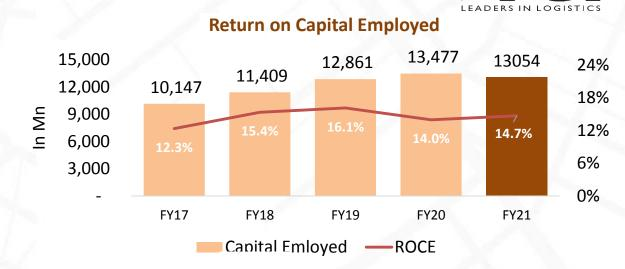


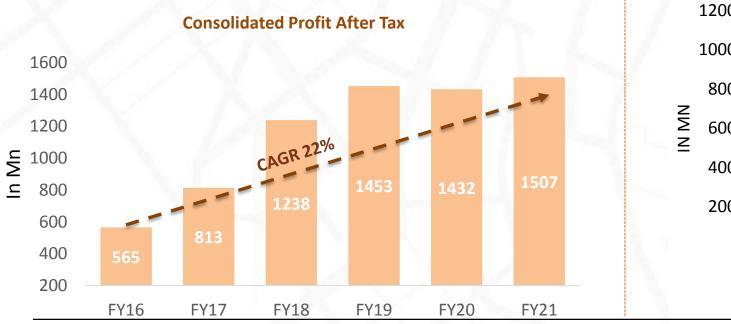
© 2021 TCI ^ Before Exceptional Item 35 Mn in Q4

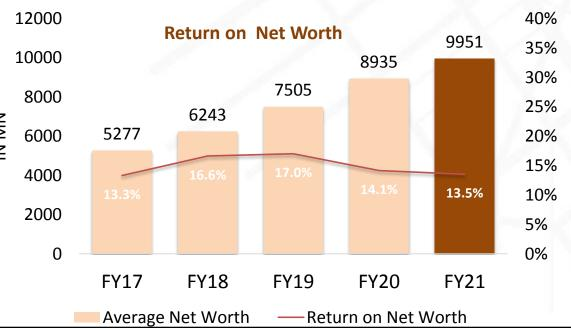
\* Before Exceptional Item : 139 Mn , 12M FY21 and 99 Mn , 12M FY20

# Consistent performance :Key financial Indicators







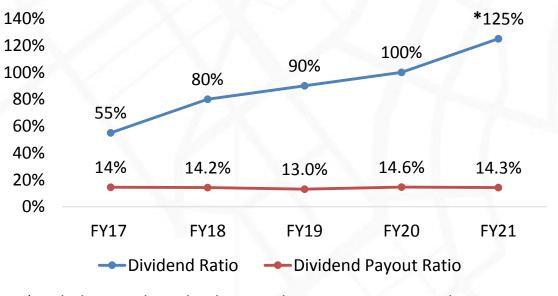


# **Market Summary**



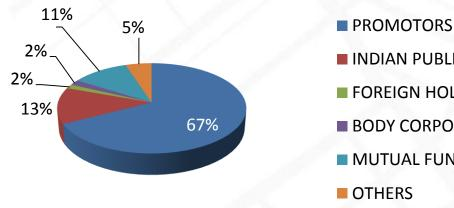
Rs Mn.	19749
Rs Mn.	2416
Rs Mn.	21912
Nos	14.6
Nos	7.8
Rs/share	280
Rs/share	145
	Rs Mn. Rs Mn. Nos Nos Rs/share

#### **Consistent Dividend track trend**



<sup>\*</sup> Including Final Dividend FY21 subject to AGM approval

#### Shareholding Pattern as on 31st March 2021



- INDIAN PUBLIC FOREIGN HOLDINGS BODY CORPORATE MUTUAL FUND
- Stock returned CAGR of 31% since 2001 till 31<sup>st</sup> March 21
- Stock coverage : 11 : Buy Rating :11
- **CRISIL Long term Rating : AA ( Positive)** lacksquare
- ICRA Short Term Rating CP : A1+

# **Corporate Governance: Social Responsibility**



- 22 healthcare centers across 11 states
- Artificial limb center served 2112 patients
- Urmila Sports Academy for upbringing players for National and International sports events



- Conducted on a national level, over 14 months across 8 states, focusing on Road safety and health
- Aim to reach out 50 thousand drivers and 50 lakhs people



 Ensuring environment-friendly workplaces - Hubs, Warehouses, Offices - conserving energy and natural resources

**ENVIRONMENT** 

- Multimodal Solutions: push towards green logistics
- Promoting 3R's Reduce, Reuse, Recycle – through Trio bins





Non-Discrimination Policy, HSE Policy, Code of Conduct, Sexual Harassment Policy, CSR Policy, Risk Management Policy





# Corporate Governance: Moving together, growing together

# EADERS IN LOGISTICS

#### Mission-critical Vaccine & Oxygen Logistics across India

Thus far, TCI Yodhas have delivered:

- Over 8000 tonnes of Liquid Medical Oxygen (LMO)
- Oxygen Cylinders & Concentrators
- Vaccines & Life-Saving Drugs













Name and Address of the Owner, which the

#### **Thought Leadership**

#### **Joint Study Reports**

(https://www.tcil.com/tcil/study-reports.html)

- 3 editions of joint study with IIM Kolkata
- Joint report with ISB Hyderabad upcoming

#### **In-house Publication**

(https://www.tcil.com/tcil/publications.html)

- Logistics Focus
- Enroute

#### **Awards & Recognition**

- AIMA award for "National Competition for Managers"
- Indian Oil for TCI Safe Safar 2.0

# Outlook for FY22



**FY21** 

**F**21

- Revenue growth of 15% & PAT growth of 20%
- Keep tight control on receivables and Working capital
- Aggressive capex plan to capture next cycle of growth

Total	14114	1500	1106	2250
Others (W/H Equip, Wind Energy, IT etc.	1183	35	9	70
Trucks & Rakes	4354	340	226	340
Containers	863	280	357	400
Ships	3210	400	0	800
Hub Centers & Small warehouses	4504	445	514	640
	FYZUJ			

**FY22** 

#### **Cautionary Statement**



Statements in this "Presentation" describing the Company's objectives, estimates, expectations or predictions may be "forward looking statements" within the meaning of applicable securities laws and regulations. Actual results could differ materially from those expressed or implied. Important factors that could make a difference to the Company's operations include global and Indian demand supply conditions, cyclical demand and pricing in the Company's principal markets, changes in Government regulations, tax regimes, economic developments within India and other factors. The Company assumes no responsibility to publicly amend, modify or revise any forward looking statement, on the basis of any subsequent development, information or events, or otherwise.

#### e-presence



Install Us 'Customer App' on Android & iOS



2

Our Blog

'Logistics Focus' on Android & iOS

http://blog.tcil.com/

https://tcil.com/tcil/study-

**Study Reports** 

reports.html

F Like Us https://www.facebook.com/TCI. TransportCorporationofIndia/



Follow Us https://www.youtube.com /c/TCILGroup

Know About Us www.tcil.com

Follow Us https://twitter.com/TCILGroup

### Get Linked With Us

https://www.linkedin. com/company/tci. transportcorporationofindia/



TCI's health and safety programme www.tcisafesafar.com 🔘 tcisafesafar

#### രി Follow Us

https://www.instagr am.com/tcilgroup/

**TCI** Publications

publications.html

https://tcil.com/tcil/