

SMC Global Securities Ltd.

INVESTOR PRESENTATION
JULY 2021

SMC at a Glance







Cities Covered **550**+



Unique Clients **1,900,000**+



Employees 3,600+



Sub-brokers /
Authorised Persons
2,550+



Network of Financial Distributors
13,500+



Client Demat A/Cs 625,000+



Clearing & Settlement trading members
300+



Cumulative AUM/AUA under Mutual Funds/PMS INR 31 Bn+



Running SIPs **60,000+**



Insurance Policies sold **746,000+**



Insurance Premium INR 17,360 Mn+



NBFC AUM
INR 5,800 Mn +



Ratings:
Short TermCARE A1+ & ICRA A1+
Long TermICRA A (STABLE)



Consolidated Net worth

INR **7,727** Mn



5 Year Revenue CAGR 17.98%



5 Year PAT CAGR 23.64%



Net D/E **0.53x**

^{*} All numbers as on year ended FY21 Investor Presentation

SMC Group Overview



- SMC Global Securities Ltd was established in 1994 by founders Mr. Subhash C. Aggarwal and Mr. Mahesh C. Gupta.
- Over the years, the company has grown into a diversified financial services company offering brokerage services, investment banking, wealth management, distribution of financial products, financing, insurance broking, clearing & depository services, fixed income securities, financial advisory services to corporates, institutions, high net worth individuals and other retail clients.
- The company has launched various innovative digital technology-enabled capabilities and best-in-class products and services.
- Through a strong network of approx. 2,550 Sub Brokers and Authorized Persons the company's footprint spreads over 550 cities across India.
- The company is governed by strong board including 6 independent directors and is run by a highly qualified and experienced management team.
- SMC has had a consistent growth track record and is well placed to garner a piece of the ever-growing capital markets in India.
- The company's vision is to be a global organization having a dominant position in financial & investment services through customer centric approach.

Consolidated Revenue (INR Mn) & EBITDA (%)



FY21 Revenue Pie (%)



Business Structure



SMC Global Securities Ltd.









Board of Directors





Mr. Subhash C. Aggarwal
Chairman & Managing Director, SMC Group

He is the promoter and co-founder of SMC Group and an active contributor to the good governance. He is a fellow member of the Institute of Chartered Accountants of India (ICAI).



Mr. Mahesh C. Gupta

Vice Chairman & Managing Director, SMC Group, Director-SMC Insurance Brokers Pvt. Ltd.

He is the promoter and co-founder of SMC Group and has been associated with the Company as the backbone since its inception which makes him a pivotal pillar of SMC. He is a fellow member of the Institute of Chartered Accountants of India (ICAI).



Mr. Ajay Garg

Director & CEO – SMC Global Securities Ltd. MD-SMC Global IFSC Pvt. Ltd.

Director - SMC Insurance Brokers Put. Ltd. Management Spraiges Insurance Consider Services Insurance Consider

Director - SMC Insurance Brokers Pvt. Ltd., Moneywise Financial Services Pvt. Ltd. He is a Fellow Member of ICAI. With a wide and rich experience of over 23 years in Securities market, he heads the core businesses of Broking & Clearing services at SMC.



Mr. Anurag Bansal

Whole Time Director-SMC Global Securities Ltd. Director-SMC Capitals Ltd. He is a rank holder and fellow member of the Institute of Chartered Accountants of India (ICAI) with a wide and rich experience of over 23 years in financial markets. He is also a member of Institute of Cost Accountants of India (ICMAI).



Mr. Himanshu Gupta

Director & CEO-Moneywise Financial Services Private Ltd.
Director-SMC Global Securities Ltd., Director-SMC Comtrade Ltd.

He is a Fellow Member of the Institute of Chartered Accountants of India (ICAI) having a rich experience of around 11 years in Financing & Securities market along with a strong hold into the intricacies of the capital market.



Ms. Shruti Aggarwal Non-executive Director

She serves as a Non- Executive director for SMC Global Securities Ltd. and is currently leading the Corporate Finance function at SMC Investments & Advisors Ltd. She is an MBA from London Business School, a member of (ICAI) and has cleared all three levels of CFA from the CFA Institute, USA.



Mr. Kundan M. Agarwal

Independent & Non-executive Director

He serves as Independent and Non-Executive Director of SMC Global. He is a fellow member of Institute of Chartered Accountants of India (ICAI) and has experience and professional expertise of more than four decades in financial services industry.



Mr. Hari D. Khunteta

Independent & Non-executive Director

He is a fellow member of ICAI and is a commerce graduate from University of Rajasthan with experience of over 45 years in the field of financial management, Investor services, Corporate Governance & Resource mobilization from Domestic as well as International market.



Dr. Madhu Vij

Independent & Non-executive Director

She holds a Master degree in Commerce and a doctorate degree. She has an experience and exposure of over three decades as a Professor of Finance at the Faculty of Management Studies, University of Delhi.



Mr. Chandra Wadhwa

Independent & Non-executive Director

He is the fellow member ICMAI & ICSI. He holds Bachelors of Law as well M. Com Degree from Delhi University and has exposure of over 39 Years in the field of Financial cost management accounting as well as in cost management auditing sector.



Mr. Roop C. Jindal

Independent & Non-executive Director

He is a fellow member ICAI and has rich and varied exposure of 45 years in the field of Financial Reporting, Risk Management, Auditing and Taxation.



Mr. Naveen ND Gupta

Independent & Non-executive Director

He has been a chartered accountant for more than 22 years and is widely known for his role in making the income disclosure Scheme, 2016 a success. He is the former president of ICAI and Director in various companies.

Key Management Personnel





Dr. D. K. Aggarwal

CMD-SMC Investments and Advisors Ltd.

CMD-SMC Capitals Ltd. Chairman & Director-SMC Real Estate Advisors Private Ltd. Chairman & Director-SMC Comtrade Ltd.

He is the Fellow Member of The Institute of Chartered Accountants of India (ICAI) with over two decades of experience in the securities market & financial services.



Mr. Pranay Agarwal

Whole Time Director – Moneywise Finvest Ltd.

Director- Moneywise Financial Services Private Ltd.

He is a qualified Chartered Accountant from the Institute of Chartered Accountants of India (ICAI) and a commerce graduate from the University of Delhi. He is playing a leading role in StoxKart (Discount brokerage platform).



Anshika Aggarwal

Whole Time Director - SMC Investments and Advisors Ltd.

She is a Chartered Accountant and a B. Com (Hons.) graduate from University of Delhi. She is heading SMC's Real Estate Advisory vertical and in a very short span of time, she has managed to establish the business as a dominant player in primary real estate advisory space comprising of both commercial and residential properties.



Ms. Reema Garg

Chief Human Resource Officer, Director-SMC Investments and Advisors Ltd. Director-Moneywise Finvest Ltd.

She holds B.Sc. (Computer Science) from University of Delhi and Masters in Computer Applications (MCA) and pursuing PHD in HR.



Ms. Nidhi Bansal

Whole Time Director – SMC Real Estate Advisors Private Ltd. Director – SMC Comtrade

She is a post graduate in commerce and a fellow member of Institute of Chartered Accountants of India (ICAI).



Mr. Vinod Kumar Jamar

President & Group CFO

He is responsible for managing financial reporting, audit, compliance of tax laws (direct and indirect), planning and capital structure.



Mr. Pravin K. Agarwal

Whole-Time Director- SMC Insurance Brokers Pvt. Ltd.

He actively handles the development and operations of our insurance broking business. He is a man of alternative skills and solutions that has led to SMC's substantial expansion and diversification. He has more than a decade of pivotal work experience in Insurance and Financial Industry.



Mr. Ayush Agarwal

Director - SMC Real Estate Advisors Private Ltd.

Director - Moneywise Finvest Ltd. CIO - SMC Private wealth

He is an MBA (PGP-FMB) from SP Jain Institute of Management and Research, Mumbai, and a graduate from University of Delhi. He is the Chief Investment Officer of SMC Private wealth Vertical at SMC Global Securities Ltd. managing and handling portfolio management activities.



Ms. Akanksha Gupta

Whole Time Director - SMC Insurance Brokers Pvt. Ltd.

She is a member of the Institute of Chartered Financial Analyst (CFA). She is an experienced and confident lady who inspires everyone with her innovative ideas, conviction and new perspectives. Her ability to see the matters of the Company and unfailingly rise to meet the challenges boosts the effectiveness of the group.



Mr. Rajendra P Mahipal

Independent & Non - executive Director - SMC Insurance Brokers Pvt. Ltd.

He holds M. Com degree from Rajasthan University and is also a fellow member of the Institute of Chartered Accountants of India. He is a promoter and director of Pink city Electronics Pvt Ltd and has over 41 years of experience in import Export, Finance, Administration and Capital Market.



Ms. Shweta Aggarwal

Director – SMC Capitals Ltd.

She is a member of the ICAI and has also cleared all levels of Chartered Financial Analyst (CFA) Program from U.S.A. She is responsible for the formation of the business, and spearheads the growth plans and business strategy of the investment banking division.



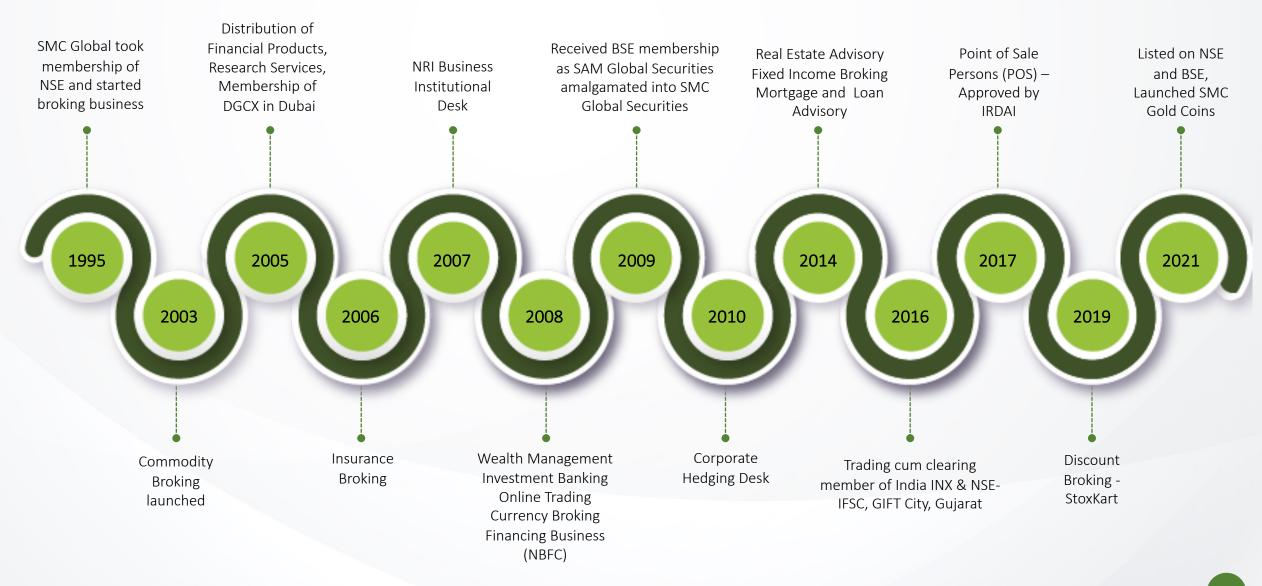
Mr. Suman Kumar

E.V.P - Corporate Affairs & Company Secretary

He leads the Corporate Affairs & legal matters of the SMC Group. He serves as the Executive Vice President (Corporate affairs) & Company Secretary of the SMC Group. He is fellow member of ICSI & a law graduate from University of Delhi.

Key Milestones





Geographical Reach





Awards & Accolades





Key Strengths





- Over 25 Years of Management experience in industry
- Well established and deeply penetrated national brand with strong reputation and good recall
- Group has extensive corporate relationships
- An ever-growing database of corporate and retail clients
- Innovative use of digital technology-enabled capabilities, best-in-class products and services
- Strong network of approx. 2,550 Authorized persons and Sub-brokers, with a footprints covering over 550 cities across India
- Wide range of financial products under one roof
- SMC has earned trust that cements "One Transaction Lifetime Relationship," the belief that centers on managing, growing and protecting the investment of our clients for generations

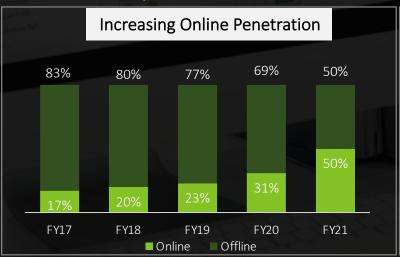


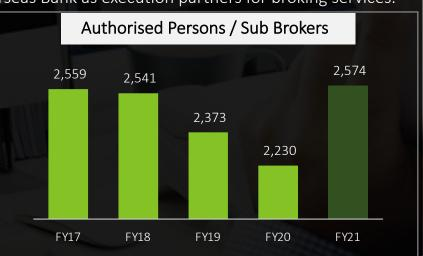


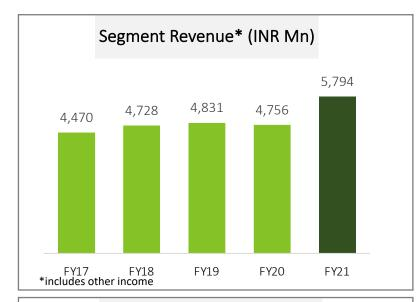
Broking, Distribution & Trading

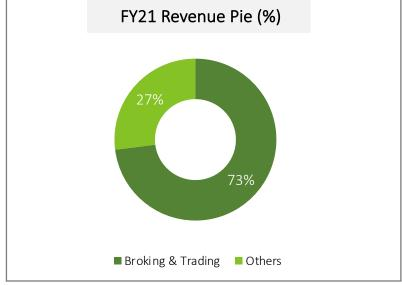


- Broking business comprises of brokerage in dealing in equities, commodities, currency derivatives and other securities on behalf of customers, clearing services across all major stock exchanges and depository services.
- Distribution business encompasses distributing third-party financial products like Mutual Funds, IPOs, FPOs, Corporate FD's and Bonds and various other capital market products.
- This segment also covers wealth and portfolio management services along with providing investment banking services and advisory in real estate and mortgage / loan advisory.
- The company also houses proprietary arbitrage trading through a new generation algorithmic trading/HFT.
- Procurement and placements of debt instruments like G-Secs for various corporate clients is carried out under the fixed income desk.
- SMC has banking tie ups with leading institutions like Punjab National Bank, Federal Bank, United Bank of India, Union Bank of India & Indian Overseas Bank as execution partners for broking services.









Broking

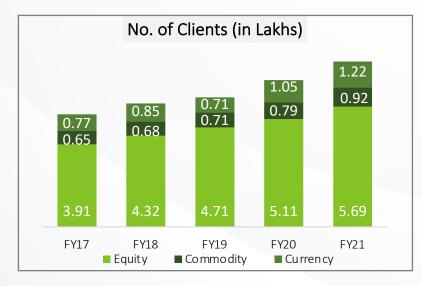


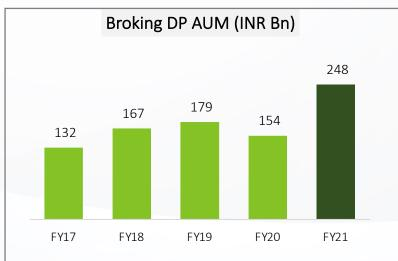
Equity, Commodity & Currency Broking:

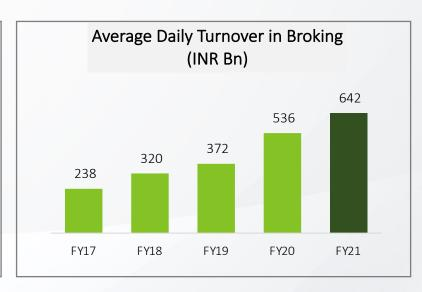
- SMC is serving more than 620K unique clients under the broking segment.
- Equity segment under broking has been successful in generating a combined turnover of approx. INR 146 Tn* in FY21 higher by 34% as compared to previous year's turnover of INR 110 Tn.
- Recorded our highest trading volume of INR 2.4 Tn* in commodity segment and INR 10.6 Tn* under currency segment for FY21.
- Total approx. market Share of 2.1% in equity, 2.6% in commodity and 6% in currency markets.

Clearing Services:

- SMC is a leading name in clearing services whereby it provides clearing & Settlement services to over 300 trading members across multiple stock exchanges.
- Member of NSE, BSE, India INX, NSE IFSC Exchange at GIFT City, MCX, NCDEX, ICEX & MSEI in India and DGCX (Dubai Gold & Commodity Exchange) in UAE.
- SMC is one of the few clearing service providers having a PAN India reach.







3

^{*}Includes turnover from proprietary and clearing services from cash and derivative segments

Discount Broking – StoxKart



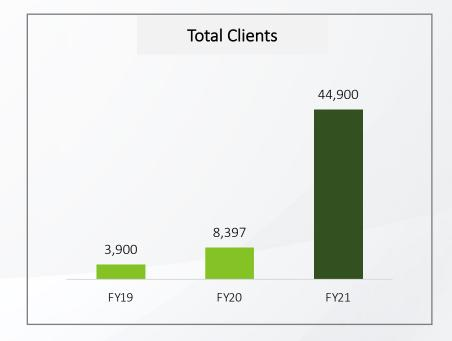
- SMC has successfully launched a Discount broking platform in 2019 under the brand name StoxKart.
- It's a first-of-its-kind in the broking industry where customers are charged only for profitable transactions.
- Optimal usage of existing infrastructure is being leveraged to great cost savings targeting industry competitive prices.
- StoxKart is one of the very few brokers to offer API based trading services which enables the clients to write their own software programs for professional trading.
- StoxKart has already added 44,900 clients in its second full year of operation, and this has the potential to show exponential levels of growth.

Key Features:

- Big Saving in Brokerage Rs.15 flat on intraday trade. Brokerage per executed order regardless of the trade size or time and that too only on the profitable trades.
- Free Delivery Trades Zero brokerage on delivery trades.
- Advanced Charting Facility Advanced and cutting-edge charting tools with 80+ technical indicators on real-time basis.
- Advanced Trading Terminal Seamless user-experience on mobile, browser & desktop trading platforms to help the customers trade on the move.
- Quick Trigger Alert Get quick trigger alerts for price movements, pending orders, executed orders etc.
- Real Time Support A dedicated team of experienced professionals ready to offer any kind of assistance regarding customer queries







Digital Ecosystem for Broking





Client Engagement

 Developing research reports in HTML5 (Mobile Responsive Format).
 Creating campaigns using Social Media, Investor websites like Moneycontrol.com, Web banners, etc with an objective of adding value during prospect's awareness.



Innovative Trading Tools

 Availability of next generation tools for trading such as SMC ACE, SMC Easy Invest, SMC Algotrader, SMC Autotrender, Algo and HFT Trading.



"We are Online"

 Zendesk – the messaging chatbot enables us to identify and segregate anonymous visitors into customers and prospective clients and to address their issue in realtime.



- Next generation advance mobile trading platform 'SMC ACE'
- Provides Robo Advisory to the clients



 Platform for online trading through website and Mobile App



Quantitative Trading Desk(HFT)

 Specialize in automated trading strategies across multiple asset classes through cutting edge in-house trading platform



Digital Presence

Active social media presence on various platforms including Facebook, Instagram, Twitter, LinkedIn, Youtube and Quora.



Knowledge Sharing

Conducted 90+ webinars with 2.50
 Lakhs+ attendees and having speakers from leading institutions viz. NSE, BSE, MCX, NCDEX, etc.



 Customized automated trading platform based on Algorithms.



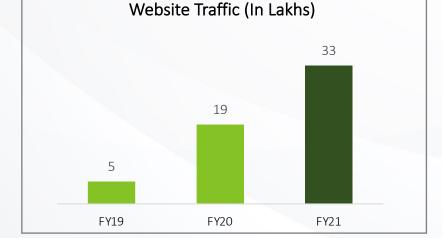
 Online App for investing in mutual funds, FDs and various other financial instruments

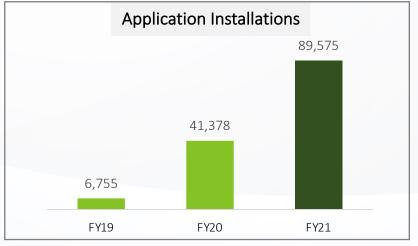


- An In house automated software which is totally unique to the system.
- Our team of software professionals develop various technical and statistical strategies for trading.



- Advance mobile trading app
 Single hand navigation to
- Single hand navigation to important functions
- Advanced Charting tools
- Multiple analysts research based recommendations







 Online KYC platform, a complete paperless & hassle free process

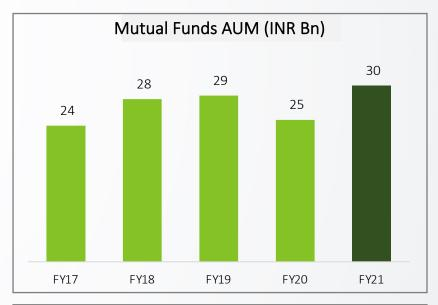


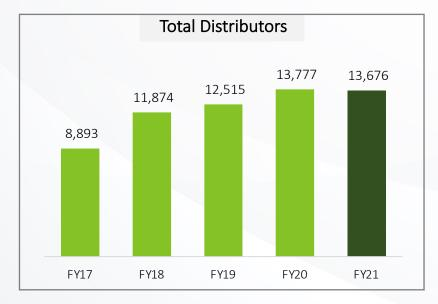
A B2B mobile back office

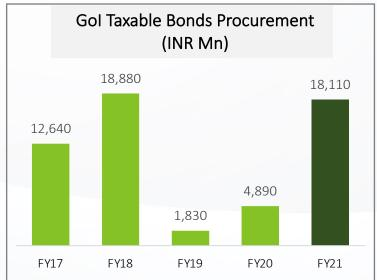
Distribution

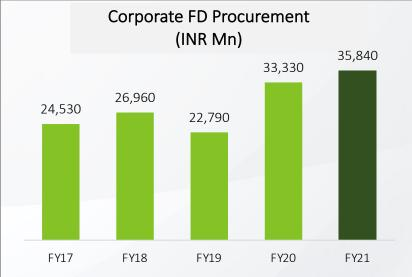


- SMC offers distribution services of financial products including IPO's, Mutual Funds, Company Fixed Deposits, Bonds, through its network of branches and channel partners across India.
- SMC also provides retail financing through NBFC division in IPO's, FPO's & Bonds.
- Pan-India network of 13,500+ independent financial distributors.
- SMC is ranked amongst top 20 syndicators in most of the Debt & Equity Issuances in retail segment.
- Distributing Mutual Fund schemes for all AMCs and has built a cumulative Asset under Management (AUM) of above INR 30,400 Mn+ with more than 60,000+ active SIPs for clients.









Proprietary Trading & Fixed Income



High-Frequency Trading (HFT):

- HFT is a method of trading that uses powerful computer programs to transact a large number of orders in fractions of a second. It uses complex algorithms to analyze multiple markets and execute orders based on market conditions.
- We have an in-house team of software professionals, developing various technical and statistical strategies.

Arbitrage/Algorithm Trading:

- Arbitrage entails fully hedged trading strategies like Cash to Future Arbitrage; NSE to BSE (Cash to Cash Arbitrage); Call Put Parity Arbitrage (Conversion reversal), Box Arbitrage, Special Situation Arbitrage & Future to Future Arbitrage.
- SMC is a major player in arbitrage business with experience of over 23 years having skilled team of more than 285 arbitragers. This proprietary trading is also used as a Treasury Management Tool.

Fixed Income:

- The fixed income desk executes the procurement and placements of a wide range of debt instruments.
- Served more than 1,100 institutional and HNI clients in FY21.
- SMC's total turnover for FY21 stood at INR 32 Bn, in addition to INR 12.26 Bn in the Wholesale Debt Market.
- At this desk, SMC deals with Government securities (G-Sec), State Development Loans (SDLs), Debentures (PSUs, Corporates, NBFCs, Banks), Tax-Free Bonds, Money Market Instruments, Certificate of Deposits, Commercial Papers, Treasury Bills, Perpetual Bonds, Other Debt Market Instruments.
- Serving a broadly diversified client profile consisting of State Electricity Boards, Private & PSU Corporate PFs, Gratuity Trusts, Schools / Universities / Education Institutes, Charitable Trusts, Banks / Mutual Funds / Insurance Companies, Debt Brokers, Corporate Treasuries, HNIs, etc.

Advisory



Wealth Management:

- Total Clients served under wealth management clock over 10,320+ with managed AUM/AUA of INR 4.398 Mn.
- We have our direct sales branches/regional offices at Delhi, Mumbai, Bangalore and Pune.

Portfolio Management:

Under our PMS desk, we focus on buying fundamentally sustainable growing businesses and outperform the benchmark indices by investing in equity and equity related instruments including mutual funds.

Investment Banking:



Real Estate/Mortgage Advisory:

- Fully Integrated real-estate solution provider for end-users, investors & developers.
- Supported by 1,100+ sub-brokers.
- 4,400+ transactions done since 2017 valued at INR 21,506 Mn.
- Tie-ups with leading developers like Godrej, Lodha, Shapoorji, TATA, Shobha, Hiranandani, Adani, etc.
- Mortgage Advisory Tie-ups with leading banks for debt syndication of secured / unsecured loans for retail and corporate borrowers.

Wealth AUM/AUA (INR Mn) 5,370 5,060 4,400 3,470 3,080 FY17 FY18 FY19 FY20 FY21

Marquee Investment Banking Deals



IPO - BRLM

M&A Advisory

Coromandel K Coromandel International Limited

VRL Logistics

Private Equity Debt Public Issue Advisory Lead Manage



Shriram Transport **Finance Company** Limited Debt Public Infrastructure Issue - Lead Bonds - Co Lead Manager Manager

SHRIRAM Kosamattam Finance Limited

Debt Public Issue Lead Manager

Long Term Infrastructure

P

muthoot

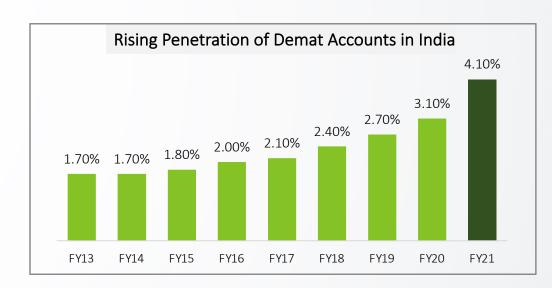
Muthoot Fincorp

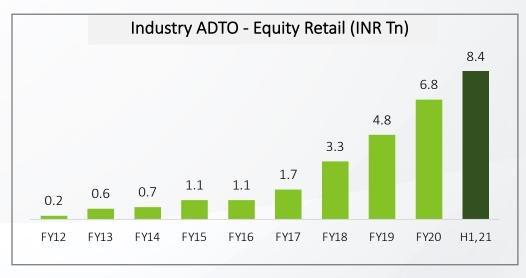


Broking Industry Outlook



- Equity broking industry revenue to log 11-12% CAGR in next five fiscals driven by a growth of 23-25% in turnover volumes as per ICRA.
- High investor awareness, increased retail interest across market segments, easier and faster means to access the markets and continuing FII inflows will continue to boost these numbers.
- Value added service offering becomes a key differentiator amid rising competitive pressure and decreasing interest rates.
- Steady increase in trading activity can be seen with the trading volumes peaking every quarter.
- Significant increase in retail participation is being witnessed in the industry where, the total number of Dematerialized accounts increased to 6.90 Crores in FY21
- While growth momentum is expected to continue, the traction witnessed in FY2021 is expected to stabilize in the coming years.
- Broking income clocked around INR 275-285 Bn in FY21, registering 30-35% growth from INR 210 Bn in FY20. The industry growth rate, however, is expected to moderate in the following fiscal with gradual moderation in transaction volumes.
- ICRA estimates the brokerage industry to clock a record broking income of INR 295-305 Bn at a growth rate of 7-8% from the previous financial year, in FY22. Growing retail share along with increasing interest and other fee income is expected to support profitability.





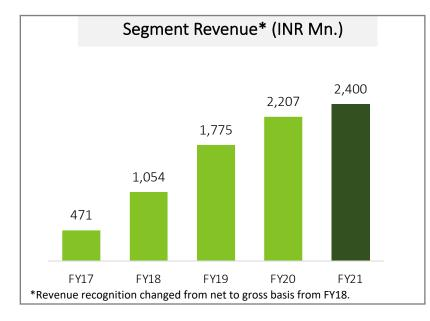


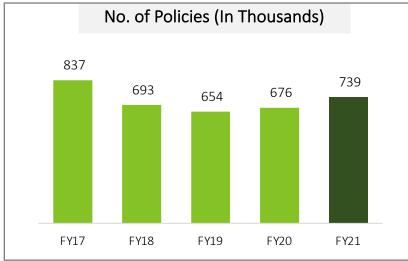
Insurance Broking





- SMC Insurance Brokers Pvt. Ltd. which is a Direct Insurance Broker registered with IRDAI (Insurance Regulatory and Development Authority of India) provides a complete array of services in Life Insurance and General Insurance Category including consulting, risk analysis, policy serving and claim settlement assistance.
- SMC is one of the largest players in India in the General Insurance Retail Broking as well as for Life Insurance in India.
- It provides these services through 5 branches across the country with more than 1,000 employees, 11,100 Point of Sales (POSs) and 370+ Motor insurance Service Providers (MISPs) servicing a retail customer base of more than 700K a year.
- The company operates independently of insurance companies, representing clients and rendering impartial advice to protect client's interests.
- Customers taking insurance through SMC benefit by lower premium and/or better quality of insurance cover, expert consultancy, practical pre-sale advice and efficient post-sale services.





Insurance Broking



General Insurance (GI)

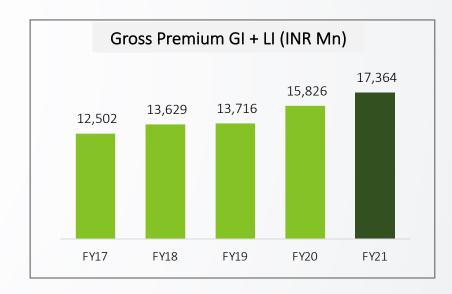
Non-Life / General Insurance contributes around 95% of the total revenues (FY21) of the Company.

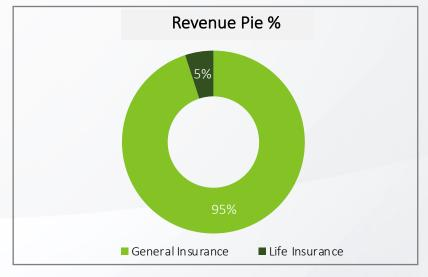
- Within this segment, sales primarily happen through MISP (Motor Insurance Service Provider), POS (Point of Sales person), direct sales channel-foot on the street model.
- SMC caters to a 2% market share in the Motor Insurance segment.
- The General Insurance business segment has following sub verticals under which policies are sold:
 - MISP: Motor Insurance Service Provider
 - GI Retail: Personal Line Products offered i.e. Motor, Health, Travel, Home Insurance etc.
 - GI Corporate: Marine insurance, Fire insurance etc. to corporate, institutional and government bodies.

Life Insurance (LI)

This segment contributed around 5% of the total revenue (FY21) in insurance broking.

- We have a tie up with all the Life Insurance Companies for procuring business with an overall range of 40 45 products to offer to our clients
- Our offerings include varied products viz Term Plans, Market Linked Investment Plans, Endowment plans promising guaranteed returns for varied client requirements.





Insurance Broking - Scalable Business Model



Distribution

- Deep and wide national coverage
- Strong presence in Tier-1 and Tier-2 cities
- Leveraging SMC Global's (Parent) franchisee network

Processes

- Best in industry quality processes
- 100% verification of all leads to ensure no mis-selling
- Emphasis on employee training and development
- Complying to data confidentiality, regulatory compliance and IRDA guidelines

Technology Platform

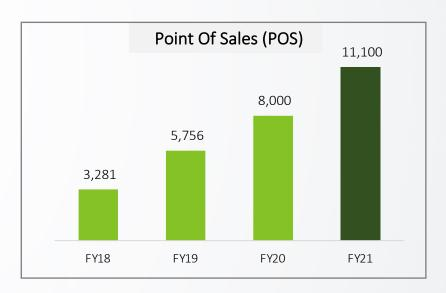
- Deployed 'Aspect Contact Center Solutions Software'
- Software provides tools for efficiency improvement & effective monitoring of employees and processes
- 100% calls are recorded for future reference and training purposes

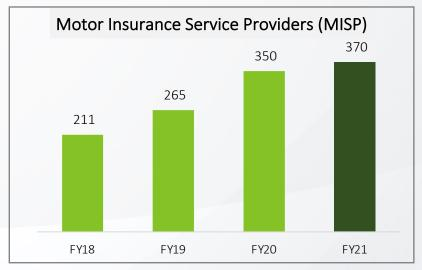
POS Model

- Point of Sale, an individual authorized by IRDA for sales/ servicing of the Insurance policies on behalf of the Company
- Post online training & certification the individual sources pre underwritten Insurance policies (Motor, Travel, Personal accident & home insurance).

MISP model

- MISP guidelines effective Nov 2017 have paved way for large business opportunities through OEM dealers
- First broker in OEM insurance program to successfully launch entire insurance program compliant with MISP guidelines
- First online portal for MISP enrollment training, examination and registration
- First insurer evaluation for Automotive Insurance Program through online RFP by insurers & dealer rating of insurers

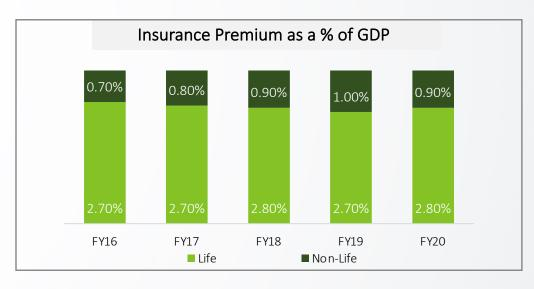


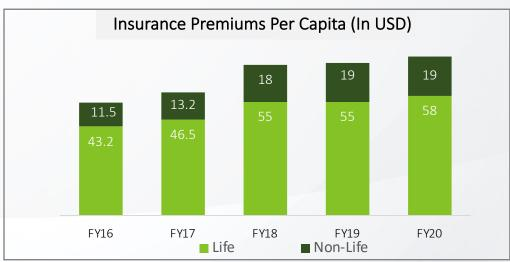


Insurance Industry Outlook



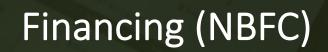
- The insurance industry in India is expected to reach USD 280 Bn. Life insurance industry in the country is expected to grow 12-15% annually over the next three to five years.
- Insurance reach is still low in India. Overall insurance penetration (premiums as % of GDP) in India was 3.76% in FY20, providing a huge underserved market.
- India's insurance penetration was pegged at 3.76% in FY20, with life insurance penetration at 2.82% and non-life insurance penetration at 0.94%. In terms of insurance density, India's overall density stood at USD 78 Bn in FY20.
- Life insurance in India has a huge growth potential. By 2020, it was expected to account for 35% of India's total savings. Gross premium collected by life insurance companies in India increased from INR 2.56 Tn (USD 39.7 Bn) in FY12 to INR 7.31 Tn (USD 94.7 Bn) in FY20.
- In FY21, premium from new business of life insurance companies in India stood at USD 32.1 Bn. Motor insurance accounted for 32.59% of the non-life insurance premiums earned, followed by health insurance at 28.9%.
- The market share of private sector companies in the non-life insurance market rose from 13.12% in FY03 to 55.8% in FY21.
- Higher personal disposable incomes would result in higher household savings that will be channeled into different financial savings instruments like insurance and pension policies.





Investor Presentation Source: IBEF





NBFC Business in numbers





Satisfied Customers ~25,000+



Channel Partners 240+



Employees 111



10+



Branches 3



INR 3,400 Mn+



Loan AUM INR 5,829 Mn+





NNPA % 3.52%



2.7%



Revenue INR 820 Mn+



Total Borrowings/Leverage Ratio INR 2,230 Mn / 0.7x



Secured Loans % 54%



OPEX-AUM 3.5%



Cost of Borrowing % / NIM % 9.50% / 11.5%



Credit Cost-ANR / PCR 3.9% / 43%

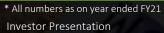
NBFC – Systemically Important (SI)

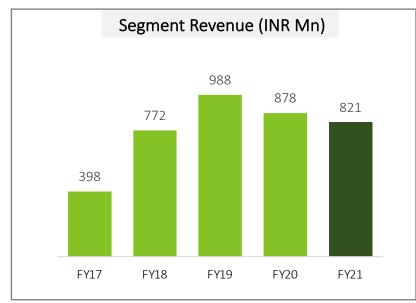


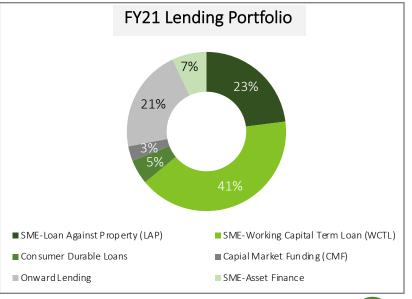


- In the year 2008, SMC started providing financing services through its wholly owned subsidiary, Moneywise Financial Services Pvt. Ltd. (SMC Finance).
- SMC Finance offers a wide bouquet of loan products i.e. SME financing, loan against property, unsecured business loan, personal loan, loan against securities, receivable financing, medical equipment finance and IPO finance, etc. to meet the growing credit requirement.
- The NBFC has a client base of 25,000+ across India and is recognized as Systemically Important non-deposit accepting NBFC.
- The NBFC, is currently focused on capital preservation, given its healthy capital adequacy, strong liquidity position, diversified portfolio mix, the NBFC is confident of successfully dealing with challenges posed by Covid-19 pandemic.

	LAP	WCTL	Asset Finance	Onward Lending	CMF	Consumer Durables	Total
AUM (INR Mn)	1,338	2,385	435	1,212	152	307	5,829
Tenure (Months)	120	36	60	24	3	6	-
Avg. Ticket Size (INR Mn)	24.30	1.70	12.10	27.50	0.50	0.02	-
Return on Investment	13.9%	18.5%	12.3%	14.0%	18.0%	18.0%	16.0%
No. of Clients	55	1,388	36	44	4,285	19,731	25,539







Borrowing Mix Diversification

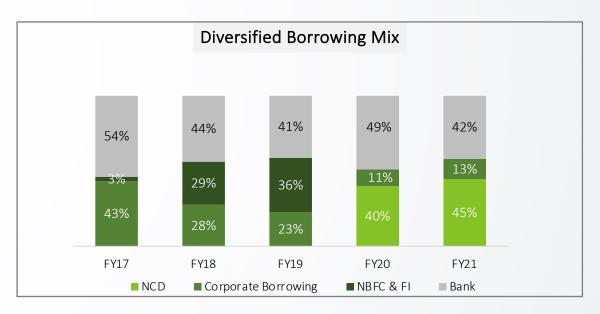


- Increasing diversity in borrowing profile with borrowing from banks & financial institutions
- Continued plan to raise additional funds through diversified sources and through varied instruments

Lending Institutions





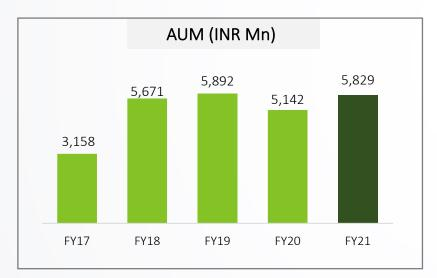


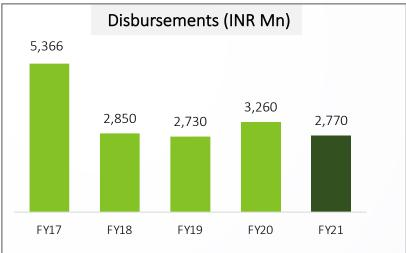
Borrowing program supported by superior ratings

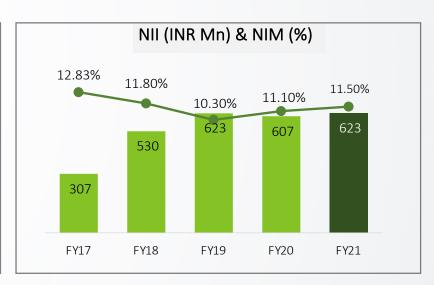
Rating Type	Rating	Rating Agency
Long term bank loans	CARE A(stable)	CARE
Long term bank loans	ICRA A-(stable)	ICRA
NCD	CARE A(stable)	CARE

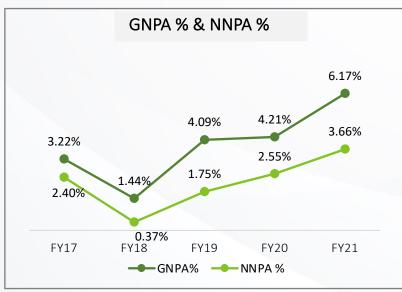
NBFC - Key Business Trends

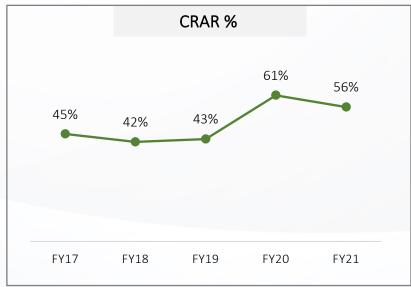


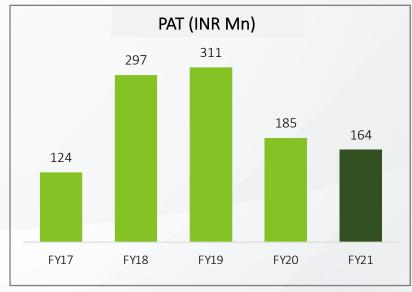








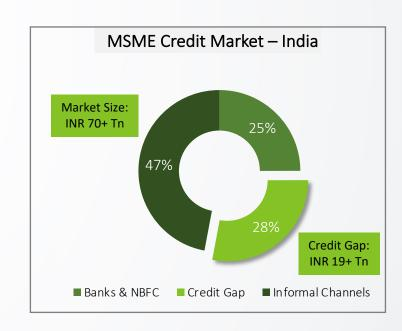




NBFC Industry Outlook



- Non-Banking Finance Companies (NBFCs) have played an important role in the Indian financial system by complementing and competing with banks, and by bringing in efficiency and diversity into financial intermediation.
- NBFCs have evolved considerably in terms of operations, heterogeneity, asset quality and profitability, and regulatory architecture. Going forward, the growing systemic importance and interconnectedness of this sector calls for regulatory vigil.
- The regulatory approach of the Reserve Bank has adapted to the increase in complexity of the
 entities within the NBFC sector as well as the growing significance of NBFCs within the
 financial sector.
- The number of registered MSMEs has grown to 63 Mn units in 2021 at a growth rate of 18.5% from the previous year with the launch of Udyog Aadhaar Memorandum policy promoting business activities in the country.
- India has a large unmet SME credit as less than 20% of these SMEs have access to credit facilities which brings the potential addressable market of INR 19.4 Tn under this credit gap.
- Availability of good credit borrowers supported with rising income levels as demand is being fuelled by economic growth.
- Government polices like "Atmanirbhar Bharat", and "Make in India" promote the facilitating of credit to MSME organizations for which the market is growing at a rate of 12% year on year.



Investor Presentation Sources: SIDBI, IBEF



Consolidated Income Statement



			TVIOTICY WISC. DE WISC.
Particulars (INR Mn)	FY19	FY20	FY21
Operational Income	7,528	7,785	8,929
Total Expenses	5,944	6,599	7,060
EBITDA	1,584	1,186	1,869
EBITDA Margins (%)	21.04%	15.23%	20.93%
Other Income	67	56	86
Depreciation	113	192	180
Interest	629	599	423
Profit (Loss) from Joint Venture	-	- / /	7
РВТ	909	451	1,359
Tax	161	212	358
Profit After tax	748	239	1,001
PAT Margins (%)	9.94%	3.07%	11.21%
Other Comprehensive Income	21	(63)	76
Total Comprehensive Income	769	176	1,077
Basic & Diluted EPS (INR)	6.61	2.11	8.85

Consolidated Balance Sheet



Particulars (INR Mn)	FY20	FY21
ASSETS		
Non-Financial Assets		
Inventories	-	132
Current tax assets (net)	305	224
Deferred tax assets (net)	399	317
Assets held for sale	24	24
Property, plant and equipment	290	268
Capital work - in - progress	5	-
Right to use - Lease	389	350
Other intangible assets	16	17
Intangible work-in-progress	8	1
Other non-financial assets	178	242
Sub-Total Non-Financial Assets	1,614	1,575
Financial Assets		
Cash and cash equivalents (incl. Other Bank balance)	6,548	10,920
Receivables	2,783	2,938
Loans	4,995	5,721
Investments	857	1,171
Other financial assets	1,970	1,549
Sub-Total Financial Assets	17,153	22,299
TOTAL ASSETS	18,767	23,874

Particulars (INR Mn)	FY20	FY21
EQUITY AND LIABILITIES		
Equity		
Share Capital	226	226
Other Equity	6,588	7,501
Non-controlling interest	17	16
Total Equity	6,831	7,743
Non Current Liabilities		
Current tax liabilities (net)	5	15
Provisions	266	234
Other non-financial liabilities	116	170
Sub Total Non Current Liabilities	387	419
Current Liabilities		
Trade Payables	4,350	4,291
Lease Liabilities	360	338
Debt Securities	46	783
Borrowings	1,801	3,801
Other Financial Liabilities	4,992	6,499
Sub Total Current Liabilities	11,549	15,712
Sub Total Liabilities	11,936	16,131
TOTAL EQUITY AND LIABILITIES	18,767	23,874

Standalone Income Statement



Particulars (INR Mn)	FY19	FY20	FY21
Operational Income	4,248	4,219	4,930
Total Expenses	3,627	3,588	3,759
EBITDA	621	631	1,171
EBITDA Margins (%)	14.62%	14.96%	23.75%
Other Income	185	310	215
Depreciation	91	139	118
Interest	382	427	280
PBT	333	375	988
Tax	3	78	287
Profit After tax	330	297	701
PAT Margins (%)	7.77%	7.04%	14.22%
Other Comprehensive Income	8	(61)	74
Total Comprehensive Income	338	236	775
Basic & Diluted EPS (INR)	2.92	2.63	6.20

Standalone Balance Sheet

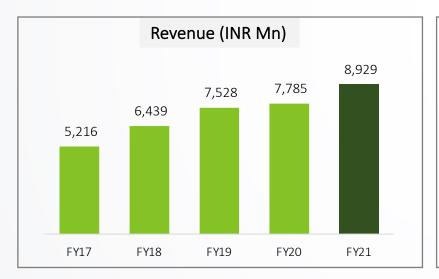


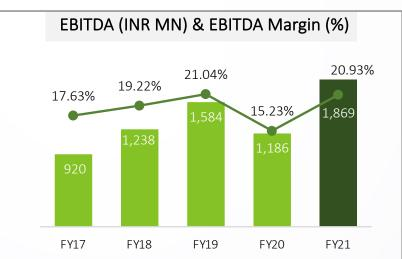
Particulars (INR Mn)	FY20	FY21
ASSETS		
Non-financial Assets		
Inventories	-	132
Current tax assets (net)	161	163
Deferred tax assets (net)	184	80
Property, plant and equipment	232	210
Right to use - Lease	243	264
Other intangible assets	9	8
Intangible work-in-progress	4	-
Other non-financial assets	109	137
Sub-total Non-financial Assets	942	994
Financial Assets		
Cash and cash equivalent (incl. Other Bank balance)	5,622	10,361
Receivables	1,753	2,250
Loans	126	128
Investments	4,400	4,841
Other financial assets	1,310	831
Sub-total Financial Assets	13,211	18,411
TOTAL ASSETS	14,153	19,405

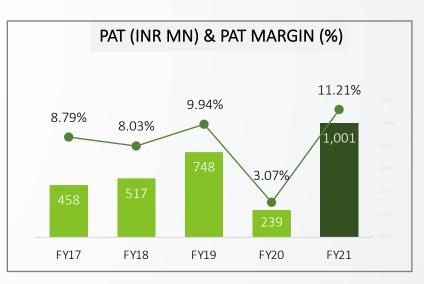
Particulars (INR Mn)	FY20	FY21
EQUITY AND LIABILITIES		
Equity		
Share Capital	226	226
Other Equity	5,877	6,488
Total Equity	6,103	6,714
Non-financial Liabilities		
Provisions	135	128
Other non-financial liabilities	55	84
Sub Total Non-financial Liabilities	190	212
Financial Liabilities		
Trade Payables	2,974	3,779
Lease Liabilities	211	247
Debt Securities	37	, <u>i</u>
Borrowings	615	2,381
Other Financial Liabilities	4,023	6,072
Sub-total Financial Liabilities	7,860	12,479
Sub Total Liabilities	8,050	12,691
TOTAL EQUITY AND LIABILITIES	14,153	19,405

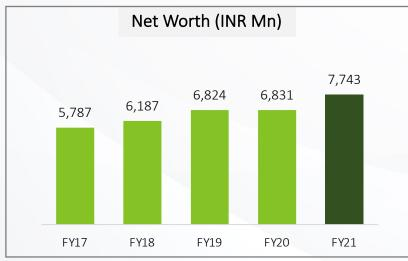
Consolidated Financial Charts

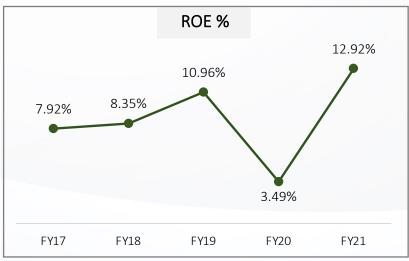


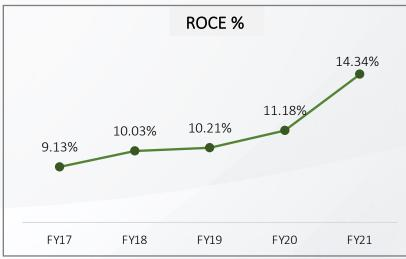






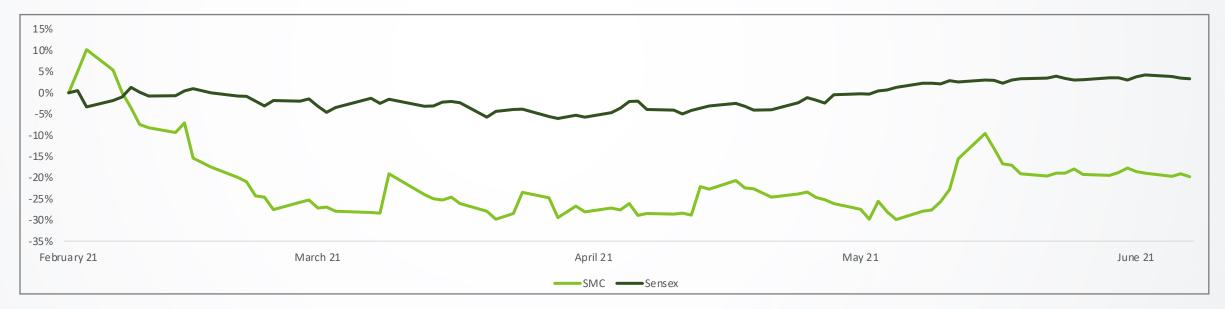




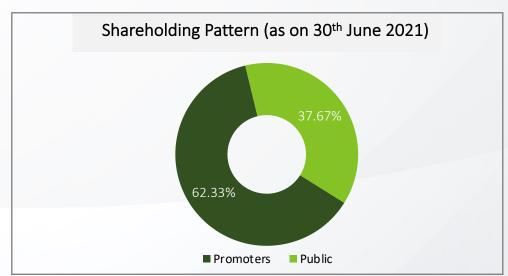


Capital Market Data





Price Data as on 30 th June, 2021	
Face Value	2.0
СМР	77.10
52 Week H/L	109.85/65.00
Market Cap (INR Mn)	8,722.32
No. of Share outstanding (Mn)	113.13
Avg. Trading Volume ('000)	370.44
Avg. Net Turnover (INR Mn)	30.56



Disclaimer



SMC Global Securities Disclaimer:

No representation or warranty, express or implied, is made as to, and no reliance should be placed on, the fairness, accuracy, completeness or correctness of the information or opinions contained in this presentation. Such information and opinions are in all events not current after the date of this presentation. Certain statements made in this presentation may not be based on historical information or facts and may be "forward looking statements" based on the currently held beliefs and assumptions of the management of SMC Global Securities Limited, which are expressed in good faith and in their opinion reasonable, including those relating to the Company's general business plans and strategy, its future financial condition and growth prospects and future developments in its industry and its competitive and regulatory environment.

Forward-looking statements involve known and unknown risks, uncertainties and other factors, which may cause the actual results, financial condition, performance or achievements of the Company or industry results to differ materially from the results, financial condition, performance or achievements expressed or implied by such forward-looking statements, including future changes or developments in the Company's business, its competitive environment and political, economic, legal and social conditions. Further, past performance is not necessarily indicative of future results. Given these risks, uncertainties and other factors, viewers of this presentation are cautioned not to place undue reliance on these forward-looking statements. The Company disclaims any obligation to update these forward-looking statements to reflect future events or developments.

This presentation is for general information purposes only, without regard to any specific objectives, financial situations or informational needs of any particular person. This presentation does not constitute an offer or invitation to purchase or subscribe for any securities in any jurisdiction, including the United States. No part of it should form the basis of or be relied upon in connection with any investment decision or any contract or commitment to purchase or subscribe for any securities. None of our securities may be offered or sold in the United States, without registration under the U.S. Securities Act of 1933, as amended, or pursuant to an exemption from registration there from.

This presentation is confidential and may not be copied or disseminated, in whole or in part, and in any manner.

Valorem Advisors Disclaimer:

Valorem Advisors is an Independent Investor Relations Management Service company. This Presentation has been prepared by Valorem Advisors based on information and data which the Company considers reliable, but Valorem Advisors and the Company makes no representation or warranty, express or implied, whatsoever, and no reliance shall be placed on, the truth, accuracy, completeness, fairness and reasonableness of the contents of this Presentation. This Presentation may not be all inclusive and may not contain all of the information that you may consider material. Any liability in respect of the contents of, or any omission from, this Presentation is expressly excluded. Valorem Advisors also hereby certifies that the directors or employees of Valorem Advisors do not own any stock in personal or company capacity of the Company under review.

For further information please contact our Investor Relations Representatives:



Valorem Advisors Mr. Anuj Sonpal, CEO Tel: +91-22-49039500

Email: smcglobal@valoremadvisors.com