

KNOWLEDGE MARINE & ENGINEERING WORKS LIMITED

Ship Builders, Repairers, Charterers and Marine Contractors CIN: L74120MH2015PLC269596

Date: 16/11/2023

To **BSE Limited** Phiroze Jeejeebhoy Towers Dalal Street Mumbai- 400001

Scrip Code	Symbol	ISIN
543273	KMEW	INEOCJD01011

SUB: Intimation under Regulation 30 of SEBI (Listing Obligations and Disclosure Requirement) Regulations, 2015 – Investor Presentation

Dear Sir/Madam,

Pursuant to regulation 30 of the SEBI (Listing Obligation and Disclosure Requirement) Regulations, 2015, please find enclosed herewith a copy of Investor Presentation of the Company on the Unaudited Financial Results for the half year ended on 30th September, 2023.

The investor Presentation may also be accessed on the website of the Company at www.kmew.in.

You are requested to kindly take the same on your records.

Thanking You

Yours Faithfully
For **Knowledge Marine & Engineering Works Limited**

Ritika
Sharma
Digitally signed by Ritika Sharma
Date: 2023.11.16
09:19:28 +05'30'

Ritika Sharma Company Secretary & Compliance Officer M. No. A40852.



Success Story of Entrepreneurship





Mr. Sujay M Kewalramani Chief Executive Officer

The success story of the KMEW in a short span of time can be attributed to the grit, determination, vision, and perseverance of Mr. Sujay Kewalramani, who, with the support of his family, has established the company as a leading player in a highly complex industry. As a first-generation technocrat entrepreneur, his foresight and focus on execution excellence have been instrumental in shaping the organization into a top-class entity.

CEO Award

Sujay Kewalramani was awarded the title of "CEO of the Year" by the Indian Achievers Award for the year 2022-23 & 2023-24. This award was given to Sujay Kewalramani in recognition of his exceptional professional achievements and significant contributions towards nation building

Capital Dredging Projects

Mr. Sujay Kewalramani specializes in capital dredging projects, demonstrating expertise in managing large-scale port deepening operations

Orderbook Management

He has a proven track record in order book management, having built significant order books worth Rs. 600 Cr for Mercator in 2015 and Rs. 500 Cr for APSEZ in 2017

Asset Management

Managing assets worth Rs. 400 Cr for Mercator Ltd and Rs. 3,000 Cr for Adani Ports and Special Economic Zone Ltd (APSEZ). Effective asset management is crucial for the smooth operation and growth of these organizations

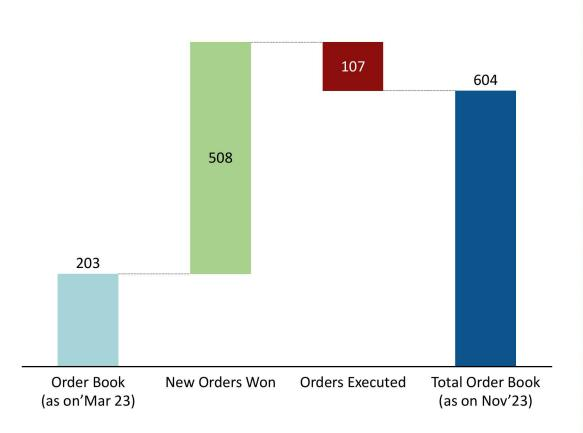
Team Leadership

He has extensive experience in team leadership, having led teams of varying sizes, from 150 to 400 employees This showcases their ability to manage and motivate teams in the shipbuilding and dredging industry

Strong Order Book Position







Waste to Wealth Triumph: Rs 450 Crores of Orders in Bahrain



Successfully making our mark in the Bahrain market, we've secured a substantial order book worth Rs 450 crore by winning Six contracts for the next five years. This accomplishment significantly enhances our business visibility through the waste-to-revenue model.

Charting Success: Key Highlights from KMEW's Noteworthy Achievements



Achieved a remarkable milestone by successfully entering the Bahrain market with a lucrative sand mining contract, marking a significant accomplishment

Successfully executed initial capital and maintenance dredging at Sittwe Port, Myanmar, demonstrating expertise with a project value of Rs. 248 crores and a dredging quantity of 16.73 million cubic meters.

Secured the first international contract individually from the Myanmar Port Authority, amounting to 2.20 million USD for a noteworthy 6-month duration

KMEW is Singularly qualified to bid for dredging contracts amounting to Rs. 300 crores, underscoring industry trust and capability.

Secured the first-ever contract from Mumbai Port Authority, valued at Rs. 34.69 crores (excluding Fuel Consumption Cost), for the exclusive hire of Two Dock Tugs over an impressive 7-year term

KMEW is Exclusively qualified to enter into rock dredging contracts, emphasizing expertise and credibility in this specialized field.

Successfully secured a contract from Paradip Port Authority for the supply, on hire, of a 20 knots speed patrol boat along with manning for a 5-year period, amounting to Rs. 5.03 crores

Successfully deployed River Pearl 10 in fulfilling contractual obligations under Deendayal Port Authority, showcasing operational efficiency

Accomplished successful rock dredging work at Mangrol Fishing Harbour, achieving a significant project value of Rs. 78 crores and executing a rock dredging quantity of 1.25 lakhs cubic meters

Acknowledged as one of the Top 1000 Companies based on Market Capitalization as per BSE, reinforcing KMEW's financial strength and market prominence

Track Record of Execution & Delivery



Began with managing repair and refit operations of ships

Owning, Hiring & Chartering of Anchor Handling Tug to a Private organisation Deployed River Pearl 1 Survey-cum-pilot boat at Kolkata Port for 7 years contract


Flagging off ceremony of River Pearl 1 by Shri Mansukh Mandaviya (Minister of State for Ministry of Shipping GOI) Completion of 1 Million Cubic Meters of Dredging under single order at Kolkata Port by TSHD River Pearl 4

Successful Completion of two and half years of deployment of River Pearl 1 and River Pearl 2 Setup of Branch Overseas at Yangon, Myanmar

Acquisition and major repairs and modification of 1,700 Cubic Meters Trailing Suction Hopper Dredger "River Pearl 8"

Successful deployment of TSHD River Pearl 8 at Sittwe Port, Myanmar First independent international contract from Myanmar Port Authority

Successful entry into the Bahrain market, securing a substantial order book realizing the vision of Waste-to-Wealth Revenue Model



Attained 1st work contract from Kolkata Port trust

Acquisition & conversion of Hopper Barge River pearl 2 into Grab Dredger

Attained work contract from Kandla Port of Walkway fabrication

Introduction of TSHD into the fleet and deployed the same at Kolkata Port for 5 years

Construction of Pilot Boat River Pearl 3 and starting of the work at Vizag Port Successful listing of Company's share at BSE SME Platform on 22nd March 2021

Award of first International Contract from Ministry of External Affairs for Dredging work at Sittwe, Myanmar Acquisition of 1st Rock Dredging Contract from DCI at Mangrol Fishing Harbour

Addition of Hopper Barge River Pearl 11 and Backhoe Dredger River Pearl 12

Deployment of River Pearl 9 into Contract from Visakhapatnam Port

Construction of first ASD Tug River Pearl 10

KMEW - A global player today



Key Services

Dredging

- Capital and Maintenance Dredging of various Major and Minor Ports
- Capital Dredging in Fishing Harbours
- · Dredging and De-Siltation of Rivers
- Sand Mining

Owning, Operating and Chartering of Port Ancillary Crafts

- Pilot Boats and Survey Boats
- Fast Speed Patrol Boats for Security
 & Patrolling Services
- Mooring Boats
- Service Boats

Ship Building and Repair of Marine Crafts

- · Building Ships, Boats etc.
- Repair, refit services of marine crafts

Major Customers

Domestic Contracts

- Deendayal Port Authority
- Haldia Port Authority
- Kolkata Port Authority
- Paradip Port Authority
- Vizag Port Authority
- Dredging Corporation of India
- RKEC Projects Ltd
- Mumbai Port Authority

International Contracts

- Kaladan Multi-Modal Transit Transport
 Project (KMTTP), Sittwe, Myanmar (by
 Ministry of External Affairs)
- Yangon River Dredging Work from
 Mynmar Port Authority
- Secured Five Contract for Sand Mining in Bahrain

Key Highlights

EBITDA margins of 34%+ on a sustainable basis

Revenue and cash flow visibility due to long contract tenures > 2 years

RoCE 57 % (FY 2023)

Lower capex due to in-house capability of designing and building fleets

Securing substantial contracts from international markets, marking our entry into the global arena

Prudent business model with capex investment only post contract wins



Rs. 106.8 Cr

Total Income (H1 FY24)



150+

Employees



Rs. 604 Cr

Orderbook



Dredging Services



What is Dredging

- Process of removal of sediments and debris from the bottom of oceans and harbors to create navigable waterways for shipping traffic at ports
- Reclaiming dredged material to create new land
- Environmental dredging is undertaken to remove pollutants from the water bodies
- Underwater excavation used to mine minerals, sand, gravel and gold
- Dredging of dams and rivers to remove sediments from the reservoir

Dredging Process

Excavation of the material from the sea/riverbed



Transportation of the loosened material using dredger



Deposition of dredged material to spoil area

Dredging Types

Capital Dredging: Removal of sediments which have not been previously dredged. Virgin sediments, channel creation for larger vessels

Maintenance Dredging: Removal of sediments accumulated in the channel since the previous dredging project

KMEW Projects

- · Sittwe Port, Myanmar
- Mangrol Fishing Harbour
- Veraval Fishing Harbour
- Kolkata Port
- Haldia Port
- · Yangoon Port, Myanmar

Dredging Marine Assets: Constructed and Deployed



Vessel	Description	Vessel Speed (Knots)	Gross / Net Vessel Tonnage	Year Built / Rebuilt / Builder	Dimension (L x B x D) mts	Loaded Draft (mts)	Engine Make	BHP / RPM
RP-2	Grab Hopper Dredger deployed at Kolkata Port	6	622 / 201	2016 Dhanotra Engg Works	51.0 x 12.0 x 3.6	3.1	Cummins	325 x 2
RP-4	Trailing Suction Hopper Dredger deployed at Kolkata Port	10	1,520 / 456	2019 IHC Dredgers	76.0 x 13.0 x 5.5	4.0	Smith-Man	900 x 2
RP-8	Trailing Suction Hopper Dredger deployed at Sittwe Port, Myanmar	12	2,326 / 698	2004 Cochin Shipyard	69.9 x 14.6 x5.4	4.6	Catterpillar	1,700 x 2 / 1,000 x 2
RP-11	Self Propelled Hopper Barge deployed at Mangrol port	8	613 / 184	2017	48.6 x 13.0 x 3.25	2.75	Cummins KT-1150	450 x 2 / 1800 x 2
RP-12	Backhoe Dredger deployed at Mangrol Port	-	238 / 77	2010	36.0 x 11.0 x 2.5	1.70	-	-

Application of Port Ancillary Services






Pilot boats are small ships that take maritime pilots to vessels that are arriving at the port. Onboard, the pilot, the ship captain and their crew will assess important information such as the vessel's arrival plan, berthing location and other topics, to ensure safe passage throughout the port.



Patrol Boat

Patrol boats are primarily used to patrol a country's exclusive economic zone (EEZ), but they may also be used in other roles, such as anti-smuggling, anti-piracy, fishery patrols, immigration law enforcement, or search and rescue



It is a ship or boat equipped with hydrographic survey tools to determine underwater topography and to produce high-precision charts. The purpose of the survey vessel is to measure the depth of water, to scan the seabed to locate underwater wrecks and other underwater obstacles, and assess the exact location of buoys, etc




Mooring Boat

Mooring is a procedure to anchor the ship to a fixed or floating element and keep it connected during loading or unloading operations. Safe mooring must withstand several forces, such as wind, the current, the tide and waves



Tug Boat/Service Boat

boat eases manoeuvring operation of vessels by forcing or tugging them towards the port. Mega vessels can never be manoeuvred on their own. Also, with the increased boat size, they need tug boats to carry some of their domains and tow them through narrow water channels



Hopper barges play a crucial role in dredging operations. Hopper Barge are utilized in maintaining and improving navigable waterways. They transport sediment, silt, and other materials removed during dredging maintenance activities, ensuring the waterways remain clear and navigable for vessels

Port Ancillary Crafts: Constructed and Deployed



Vessel	Description	Vessel Speed (Knots)	Gross / Net Vessel Tonnage (tons)	Year Built / Builder	Dimension (L x B x D) mts	Loaded Draft (mts)	Engine Make	BHP / RPM
RP-1	Survey-cum-pilot boat deployed at Kolkata	12	113 / 34	2017 Katale Shipyard	24.5 x 5.5 x 3.0	1.3	Cummins	600 x 2
RP-3	Pilot Boat deployed at Vizag Port	14	34.66 / 10.39	2019 Wadia Shipbuilders	15.6 x 4.2 x 2.3	1.3	Scania	350 x 2 / 2,300
RP-5	Fast Speed Patrol Boat for Coastal & Port Security at Vizag Port	20	33 / 10	2021 Synergy Shipbuilders	14.8 x 4.4 x 2.10	0.9	Cummins	455 x 2 / 2,100
RP-6 RP-7	Mooring Launches deployed at Vadinar, Deendayal Port	11	16 / 5	2021 Synergy Shipbuilders	11.0 x 3.5 x 1.9	1.1	Ashok Leyland	120 x 2 / 2,400
RP-9	Fast Speed Patrol Boat deployed at Vishakapatnam Port	16.4	20 / 7	2022 Synergy Shipbuilders	13.1 x 3.8 x 1.9	0.8	Weichai	326 x 2 /2100
RP-10	Service Boat deployed at Deendayal Port	10.0	122 / 37	2023 Synergy Shipbuilders	21.0 x 7.2 x 3.0	3.0	Cummins	500 x 2 / 1,800



Dredging Industry Dynamics







00

Policy Support

- Sagarmala, a project of Government of India (GOI) in 2015 to set up mega ports; modernize ports and, develop Coastal Economic Zones
- The new Shipbuilding Financial Assistance Policy for Indian shipyards provides financial grant, to Indian shipyards for shipbuilding contracts
- The draft Inland Vessels Bill, 2020 is to address new standards of safety and environment regulation and the current technology changes
- Make in India initiative ensures purchase preference to domestic suppliers/contractors
- First right of refusal, for companies owning Indian flag dredgers, if the rate is within 10% of the lowest valid offer

Other Opportunities

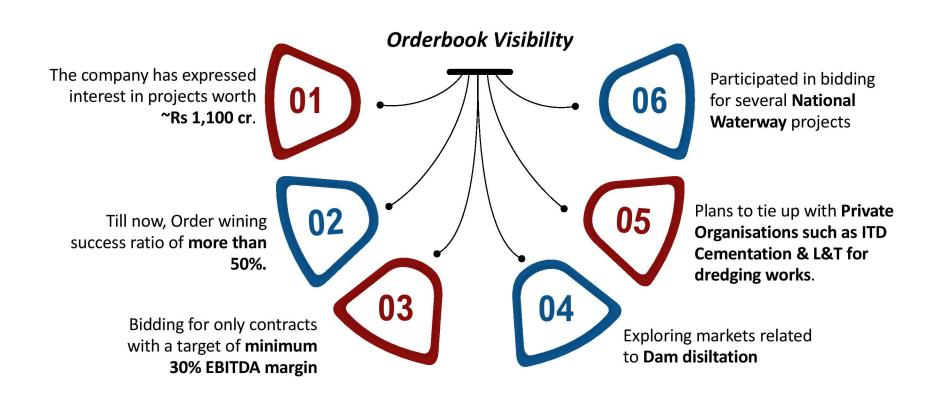
- India dredging market is expected to grow at a CAGR of nearly 4.4% during 2020-2026. The industry is significantly driven by the increasing demand for dredging from its major and non-major port
- Expected annual Indian market size of \$300 Mn and \$100 Mn for maintenance dredging & for capital dredging, respectively
- 95 % cent of Indian foreign trade volume through ports, a huge potential for dredging and ship repair services
- Prevailing market practice of client providing long term contracts, opens room for greater viability of revenue
- Dredging activity has huge potential in India with large number of dams/ lakes in India
- o Indian inland waterways has a **network of 111 National Waterways** consisting of rivers, canals and creeks
- India has 14.5K km inland waterways and 7.5K km of coastline

Growth Opportunities



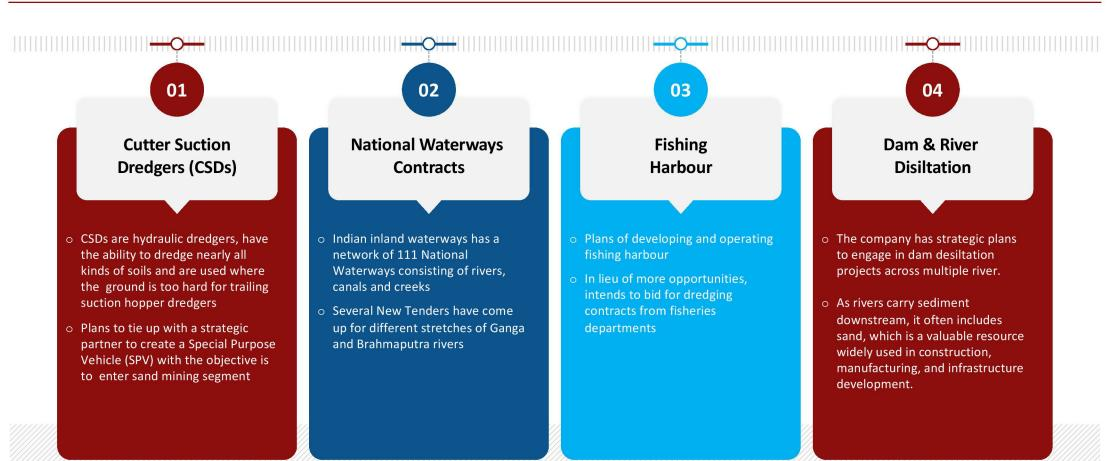
Order Book Visibility

Other Initiatives



Growth Strategies- New Segments







Management Team





SAURABH DASWANI Managing Director

- Responsible for overall management of the organization with over 7 years of experience
- Area of expertise include procurement, new building, vendor management, budgeting etc. Completed PGDA with specialisation in Finance from Symbiosis.



KANAK KEWALRAMANI Whole Time Director and CFO

- Has over 14 years of experience in the field of compliance, law, finance, and taxation
- Qualified Company Secretary from the Institute of Company Secretaries of India.
- Completed LLB and PGDA with specialization in finance from Symbiosis.



SUJAY KEWALRAMANI Chief Executive Officer

- Over 17 years of experience in marine, dredging and shipping industry with an additional experience of ship designing, building and repairing
- Prior experiences include working experience at L&T Shipbuilding, Mercator and Adani Ports and holds degree of M. Sc in Naval Architect & Marine engineering from University of New Orleans
- Awarded "CEO of The Year" by the Indian Achievers' Award 2022-23 & 2023-24



JAGAT JIBAN BISWAS Non –Executive Director

- Hold rich experience of more than 43 years in Marine, dredging and Engineering field and is an Ex HoD of Kolkata Port.
- After graduating from T.S.
 Rajendra, Mumbai in 1978,
 cleared Competency
 Examinations on Nautical
 Sciences from DG (Shipping),
 India.

Management Team





DINESH KEWALRAMANI Chief Operations Officer

- Over 14 years of experience in the field of dredging at various major ports of India
- Track record of executing contracts over Rs. 1,000 crores
- Masters and bachelor's in marine mechanical Engg. from University of New Orleans



PINKESH KEWALRAMANI Chief Technical Officer

- Over 7 years of experience in the field of ship building, repairing, refitting, testing, docking, and dock-planning of marine craft
- Bachelor's in mechanical Engg.
 From Ahmedabad and a Sailing
 Chief Engineer



CAPT. SHAILESH BHAMBHANI Independent Director

- Seasoned maritime professional with 26+ years, driving digital transformation in shipping and managing offshore assets.
- MBA (PgdIB) in International Business, Executive program in Applied Finance from IIM Calcutta, Master (Foreign Going) unlimited, and Sustainable Development Goals certified professional



ASHISH M MOHANDAS Independent Director

- Over 12+ years of experience in the department of Marketing & sales of MNCs across various states in India
- Completed Post Graduate
 Diploma in Marketing from
 Tolani Institute of
 Management Studies, Kutch and Bachelor of Science in
 Mathematics from Mahatma
 Gandhi University, Kottayam



SNEHA DEVCKAR Independent Director

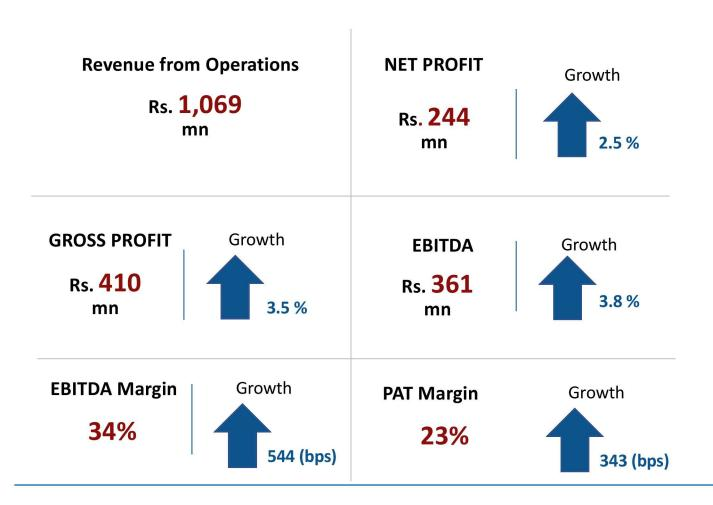
- With over 29 years of experience, an accomplished businesswoman specializing in Insurance and Financial Consultancy
- Completed her BSC in Botany from Mumbai University, Maharashtra



H1FY24 Highlights



Consolidated Financial Highlights



Operational Highlight





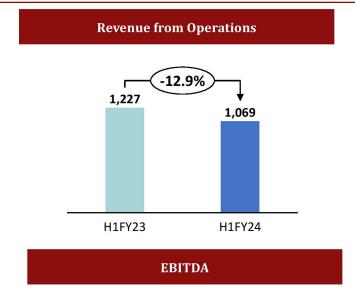
VESSEL UTILISATION

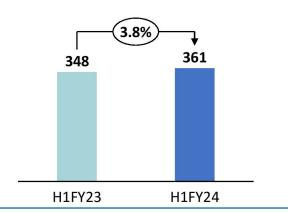
100%

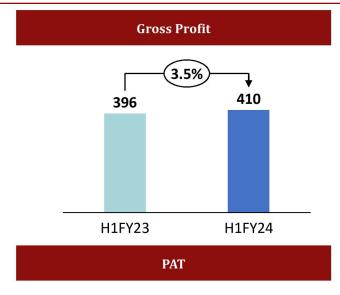
Financial Highlights – H1FY24

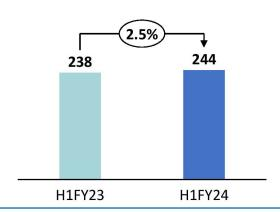


Rs in mn



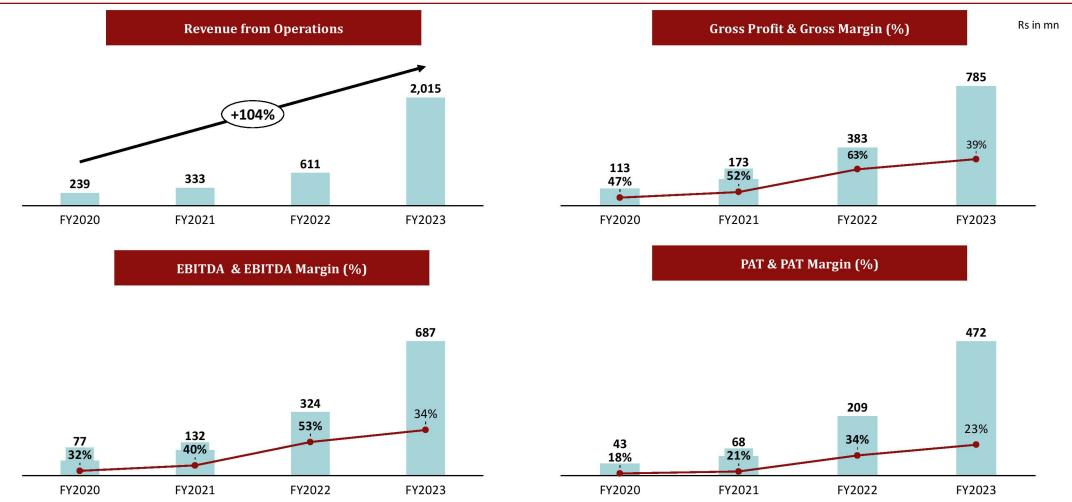






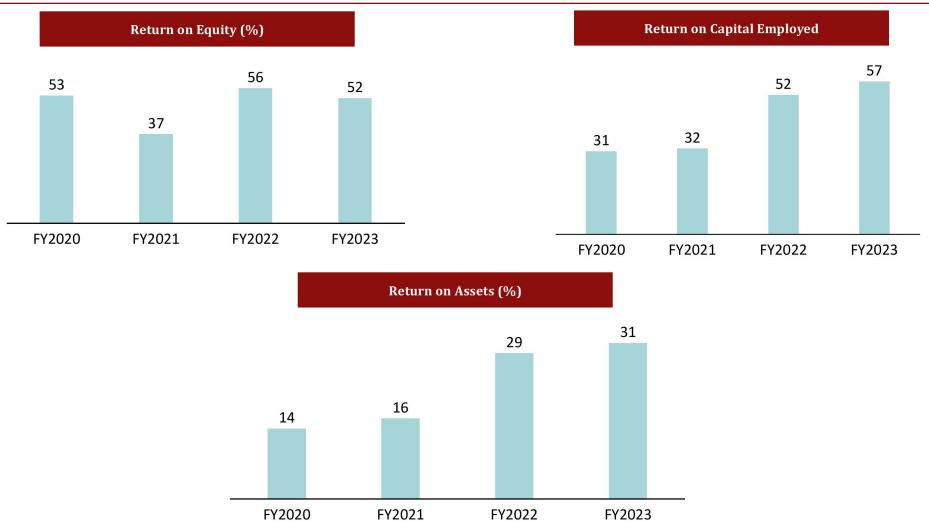
Historical Financial Highlights





Key Ratios






Leverage Profile



(Rs. mn)	Sep-23	Mar-23
Short Term Debt	283.7	199.3
Long Term Debt	47.6	42.1
Total Debt	331.4	241.4
Cash and Cash Equivalents	381.4	655.3
Net Debt / (Net Cash)	(50.1)	(413.9)
Equity	1,582	1,340



All existing debt facilities are aligned with the contract tenure of specific fleets and KMEW typically repays the debt before completion of tenure of any contract

Profit & Loss Statement – H1FY24



Particulars (Rs. Mn)	H1FY24	H1FY23	Y-o-Y Change %	H2FY23	Y-o-Y Change %
Revenue from operations	1,068.8	1,227.1	-12.9%	788.2	35.6%
Cost of Material Consumed	658.8	830.8		399.4	
Employee Expenses	21.0	18.1		21.3	
Other Expenses	27.9	30.4		28.4	
EBITDA	361.1	347.9	3.8%	339.0	6.5%
EBITDA Margin (%)	34%	28%		43%	
Other Income	9.6	3.9		9.9	
Depreciation	27.5	20.6		22.9	
EBIT	343.3	331.2	3.7%	325.9	5.3%
EBIT Margin (%)	32%	27%		41%	
Finance Cost	16.6	9.1		14.2	
Exceptional Items	0.0	0.0		0.0	
Profit before Tax	326.7	322.0	1.4%	311.7	4.8%
Profit before Tax (%)	31%	26%		40%	
Тах	82.4	83.7		78.1	
Profit After Tax	244.2	238.4	2.5%	233.6	4.5%
PAT Margin (%)	23%	19%		30%	
EPS (As per Profit after Tax)	22.4	23.1		22.5	

Balance Sheet



ASSETS (Rs. Mn)	Sep-23	Mar-23
ASSETS		
Non - Current Assets		
Property, plant and equipment	688.1	588.3
Right of Use Assets	0.0	0.0
Capital work-in-progress	37.0	81.0
Intangible Assets	0.0	0.0
Goodwill	0.0	0.0
Financial Assets		
(i) Investments	105.1	121.9
(ii) Loans	0.0	0.0
(iii) Other financial assets	0.0	0.0
Deferred Tax Assets	0.0	0.0
Non - Current Tax Assets	0.0	0.0
Other Non-Current Assets	0.0	0.0
Total Non - Current Assets	830.3	791.2
Current Assets		
Inventories	5.0	11.4
Financial Assets		
(i) Trade receivables	1,602.4	558.0
(ii) Cash and cash equivalents	299.7	559.9
(iii) Bank balances other than (ii) above	0.0	0.0
(iv) Loans	0.0	0.0
(v) Other Financial Assets	0.4	0.0
(vi) Investments	0.0	0.0
Other Current Assets	222.5	168.3
Income Tax Assets (Net)	0.0	0.0
Non-current assets held for sale	0.0	0.0
Total Current Assets	2,129.9	1,297.6
TOTAL ASSETS	2,960.2	2,088.8

Equity & Liabilities (Rs. Mn)	Sep-23	Mar-23
Equity		
Equity Share Capital	108.0	108.0
Other Equity	1473.9	1232.0
Total Equity	1581.9	1340.0
Minority Interest	28.5	26.2
Liabilities		
Non - Current Liabilities		
Financial Liabilities		
(i) Borrowings	47.6	42.1
(ii) Lease Liabilities	0.0	0.0
Provisions	1.9	1.6
Deferred Tax Liabilities, (net)	50.6	43.6
Other Financial liabilities	0.0	0.0
Other Non Current Liabilities	0.0	0.0
Total Non - Current Liabilities	100.2	87.3
Current Liabilities		
Financial Liabilities		
(i) Borrowings	283.7	199.3
(ii) Trade Payables		
(a) total outstanding dues of micro enterprises and small enterprises	3.4	2.5
(b) total outstanding dues of creditors other than micro enterprises and small enterprises	669.7	258.6
(iii) Other Financial Liabilities	0.0	0.0
(iii) Lease liabilities	0.0	0.0
Provisions	231.0	153.9
Current Tax Liabilities (net)	0.0	0.0
Other Current Liabilities	61.7	21.1
Total Current Liabilities	1,249.5	635.3
Total Equity and Liabilities	2,960.2	2,088.8

Cash Flow Statement



Cash Flow Statement (Rs. Mn)	Sep-23	Mar-23	Sep-22
Cash Flow from Operating Activities			
Profit before Tax	326.7	633.8	322.0
Adjustment for Non-Operating Items	34.9	53.6	25.8
Operating Profit before Working Capital Changes	361.6	687.3	347.9
Changes in Working Capital	-562.8	-326.5	15.8
Cash Generated from Operations	-201.3	360.9	363.7
Less: Direct Taxes paid	-75.5	-148.7	-76.9
Net Cash from Operating Activities	-276.7	212.2	286.7
Cash Flow from Investing Activities	-56.9	-227.5	-131.5
Cash Flow from Financing Activities	73.4	349.6	-91.6
Net increase/ (decrease) in Cash & Cash equivalent	-260.2	334.2	63.6
Cash and cash equivalents at the beginning of the year	559.9	225.7	225.7
Effect of exchange rate changes on Cash & Cash Equivalent	0.0	0.0	0.0
Cash and cash equivalents at the end of the year	299.7	559.9	289.3

Company:



Knowledge Marine & Engineering Works Ltd www.kmew.in

Mrs. Kanak Kewalramani Director & Chief Financial Officer kanak@kmew.in

Investor Relations Advisors:



Orient Capital (a division of Link Group)

Mr. Ronak Jain +91 9820950544 ronak.jain@linkintime.co.in

Mr. Rajesh Agrawal +91 9967491495 rajesh.agrawal@linkintime.co.in www.orientcap.com

