Mitsuchem Plast Ltd.

329, Gala Complex, Din Dayal Upadhyay Road, Mulund (W), Mumbai - 400 080, Maharashtra, INDIA.

T: + 91 22 25920055 F: + 91 22 25920077 E: mcpl@mitsuchem.com W: www.mitsuchem.com

CIN: L25111MH1988PLC048925



Date: February 3, 2022

BSE Limited Phiroze Jeejeebhoy Towers, Dalal Street Mumbai- 400001

Script Code: 540078

Sub: Revised Investor Presentation for Q3 FY 2021-22 Ref: Our letter dated February 1, 2022 intimating Investor Presentation for Q3 FY 2021-22

Dear Sir/Madam,

With reference to the above subject, please find enclosed herewith the revised Investor Presentation for Q3 FY 2021-22 of the Company, pursuant to Regulation 30 read with Part A of Schedule III of the SEBI (Listing Obligations and Disclosure Requirements) Regulations, 2015.

Kindly take the same on record.

Thanking you.

Yours truly,

FOR MITSU CHEM PLAST LIMITED ousht Charles

Drishti Thakker **Company Secretary**

Encl: as above



MAXIMISING VALUE GROWING SUSTAINABLY





















MITSU CHEM PLAST LIMITED

Investor Presentation | Q3 FY22

Safe Harbor Statement



This presentation and the accompanying slides (the "Presentation"), which have been prepared by Mitsu Chem Plast Limited ('Mitsu Chem/Mitsu,' the "Company") solely for information purposes and do not constitute any offer, recommendation or invitation to purchase or subscribe for any securities, and shall not form the basis or be relied on in connection with any contract or binding commitment what so ever. No offering of securities of the Company will be made except by means of a statutory offering document containing detailed information about the Company.

This Presentation has been prepared by the Company based on information and data which the Company considers reliable, but the Company makes no representation or warranty, express or implied, whatsoever, and no reliance shall be placed on, the truth, accuracy, completeness, fairness and reasonableness of the contents of this Presentation. This Presentation may not be all inclusive and may not contain all of the information that you may consider material. Any liability in respect of the contents of, or any omission from, this Presentation is expressly excluded.

Certain matters discussed in this Presentation may contain statements regarding the Company's market opportunity and business prospects that are individually and collectively forward-looking statements. Such forward-looking statements are not guarantee of future performance and are subject to known and unknown risks, uncertainties and assumptions that are difficult to predict.

These risks and uncertainties include, but are not limited to, the performance of the Indian economy and of the economies of various international markets, the performance of the industry in India and world-wide, competition, the company's ability to successfully implement its strategy, the Company's future levels of growth and expansion, technological implementation, changes and advancements, changes in revenue, income or cash flows, the Company's market preferences and its exposure to market risks, as well as other risks.

The Company's actual results, levels of activity, performance or achievements could differ materially and adversely from results expressed in or implied by this Presentation. The Company assumes no obligation to update any forward-looking information contained in this Presentation. Any forward-looking statements and projections made by third parties included in this Presentation are not adopted by the Company and the Company is not responsible for such third party statements and projections.



Company Overview

Company Overview





Established in 1990

Leading manufacturer of wide range of products in plastic blow molding, Injection Molding & customized molding catering to specific customer needs



Leading Manufacturer

The company with more than 500 plus SKU's is today catering to more than 30 plus fortune 500 customers in India.

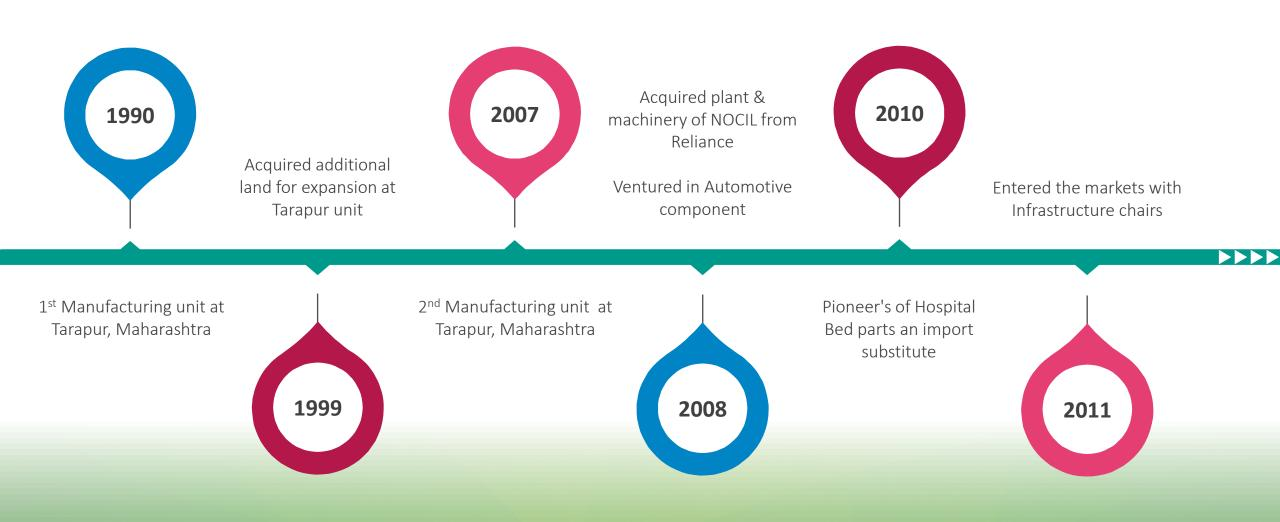


Listed On BSE Mainboard

The Company has emerged as the promising player & has migrated from Maiden IPO (year 2016) to Mainboard of BSE (year 2020) Code - 540078

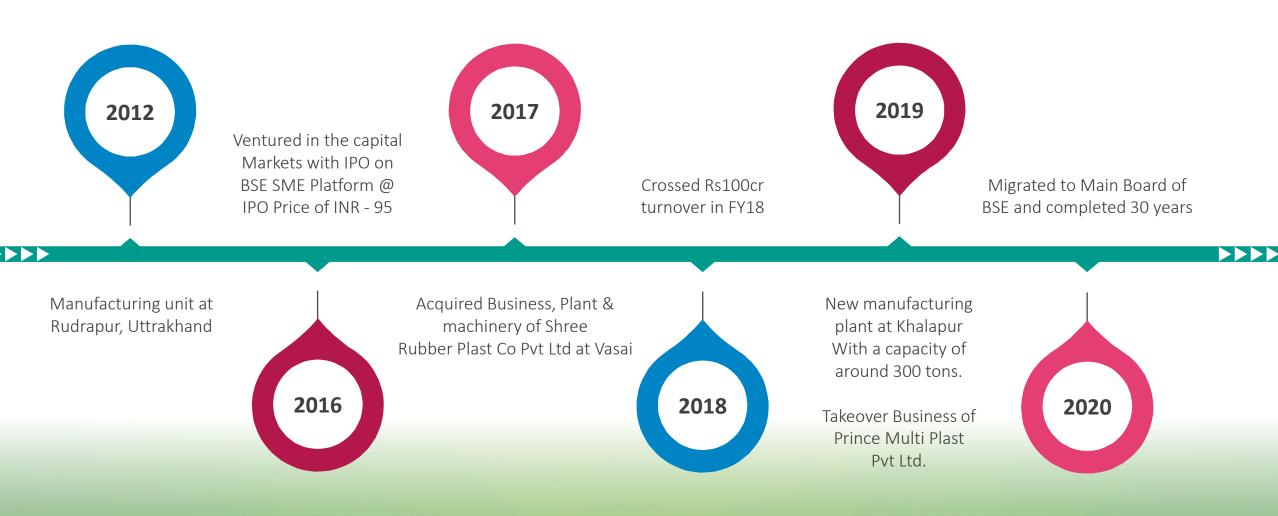
Mitsu Chem Journey





Mitsu Chem Journey





Successful Track Record For Business Acquisitions







NOCIL (Reliance)

Acquired Business plant & machinery



Shree Rubber Plast Co Pvt Ltd.

Acquired Business, Plant & machinery



Prince Multi Plast Pvt Ltd.

Takeover LBM Business Along with Plant & Machinery


Molding Capabilities





BLOW MOLDING

- HDPE, PP, Filled PP
- Pharma, Chemical,Food, Flavor &Fragrances,Automotive,Agrochemicals



INJECTION MOLDING

- HDPE, PP, Filled PP
- Pharma, Chemical,Food, Agrochemicals



CUSTOM MOLDING

- PE, PP, Filled PP
- Pharma, Automotive, Hospital Bed Parts, Auto Filters

Green Initiatives For Sustainable Growth





- O Manufacture of Reusable and Recyclable Products
- O Rain Water Harvesting Systems
- O Using LED's and Motion sensor based tube lights.
- O Transparent Polycarbonate Roof Tops
- O 100% Virgin Material
- O Certified by TFS (Together for sustainability)
- O Plantation drives
- O Using Post consumed resins (PCR) in our multilayer machines


Key Highlights





Strategically Located Manufacturing Units







20,000 sq.FT Tarapur (Maharashtra)



36,000 sq.FT Tarapur (Maharashtra)



73,000 sq.FT Khalapur (Maharashtra)

Mitsu Chem has opened a depot at Delhi to cater the clients of north India.

Well Equipped & Certified Plant



All plants are well equipped with all types testing equipment's

- Drop Tester
- Hydraulic Pump
- Pneumatic Pump
- Digital Weighing Balance
- Melt Flow Screw Gauge
- Digital Vernier Caliper
- Megasonic Thickness Gauge

CERTIFICATIONS

- CE CERTFICATE
- 5-S IMPLEMENTION
- QC METHODOLOGY
- ONLINE TESTING/PDI/CAPA
- MEMBER OF TOGETHER FOR SUSTAINABILITY


Manufacturing with 100% Virgin Quality Raw Material.





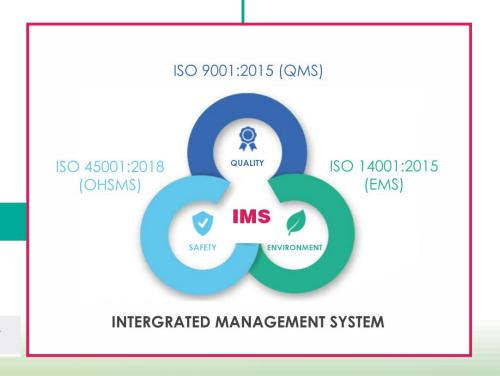






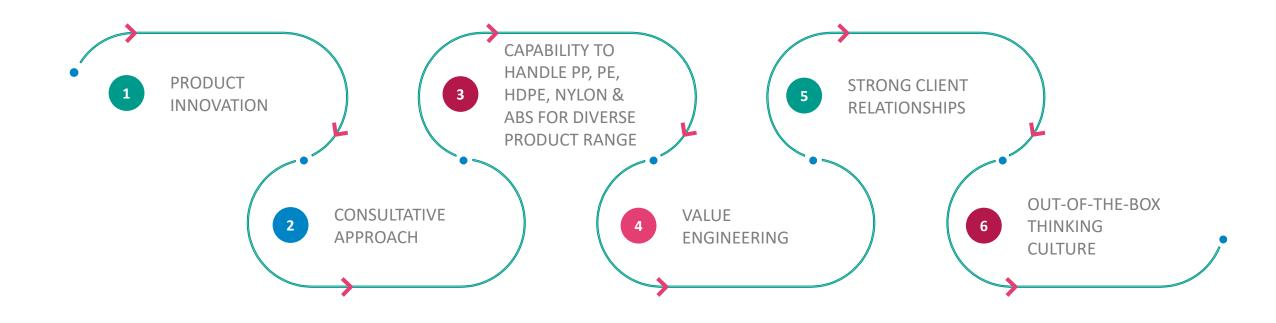






Skills that Differentiate us from Competition







Business Overview

Emerging as a Promising Player in Plastic Molding Industry













INFRASTRUCTURE FURNITURE



MITSU CHEM PLAST LTD.

posses strong capabilities in Injection Molding, Blow Molding and Custom Molding. Through product innovation and value engineering, the company has set new benchmarks in offering quality products and highest customer satisfaction, which has made the 'Mitsu' Brand, a name to be reckoned with.

One Of The Biggest Range Of Best In Quality Packaging Products





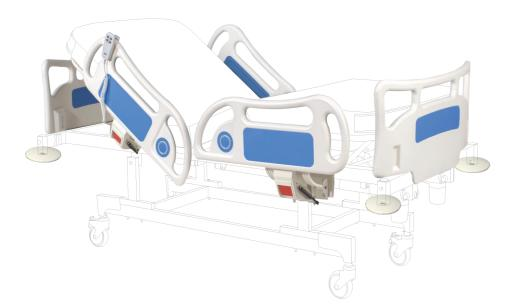
Big Range of Small Containers & Industrial Containers

100 ML to 250 LTRS

Pioneer's In Hospital Bed & Ancillary Furniture



Hospital Bed Furniture Parts



Over Bed Table Top



Bed Side Locker Parts




Rescue & Safety Equipment

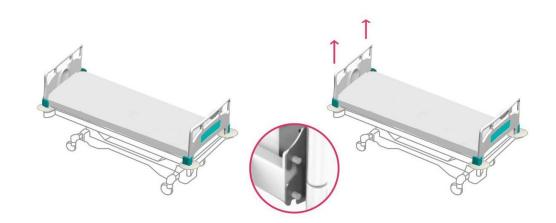














Innovative concept of inbuilt CPR profile on the backside of the bow for CPR emergencies

Customized Infrastructure Furniture A Solution Provider





Impressive aesthetics, robust design and durability has helped growth in this niche Business sections



Plastic Chair Parts



Bus Seat



Plastic Baby Car Seat Shell



Plastic Stadium
Seat



Plastic Corner Support Cap



Front Cap

Custom Molded Automotive Components & Fuel Tank Assemblies

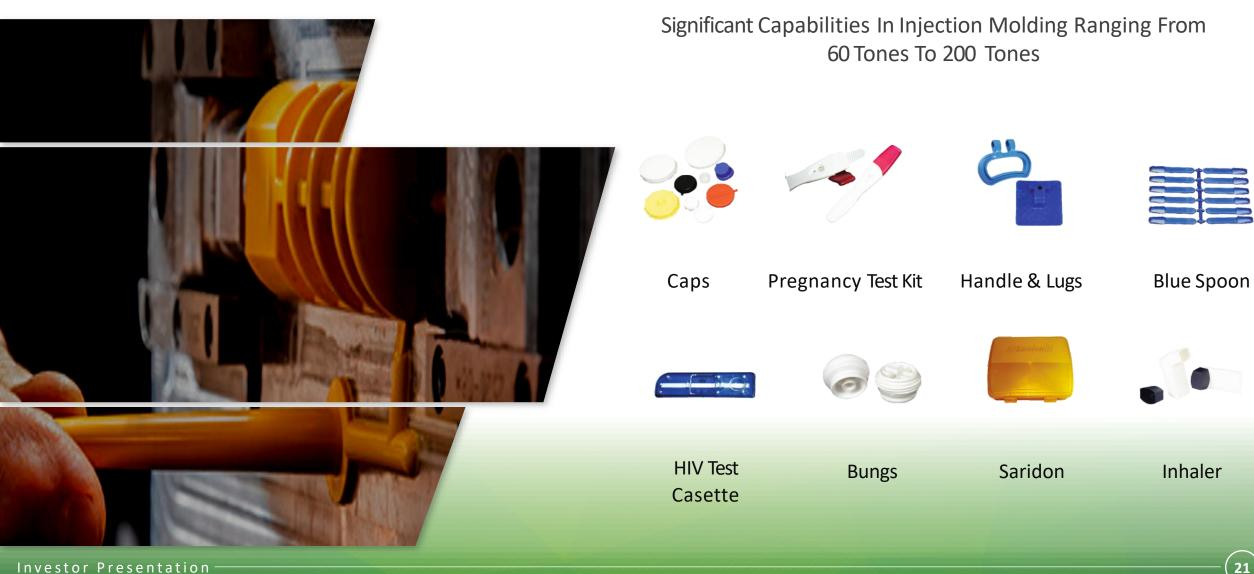


Injection & Blow Molded Custom Automotive Parts



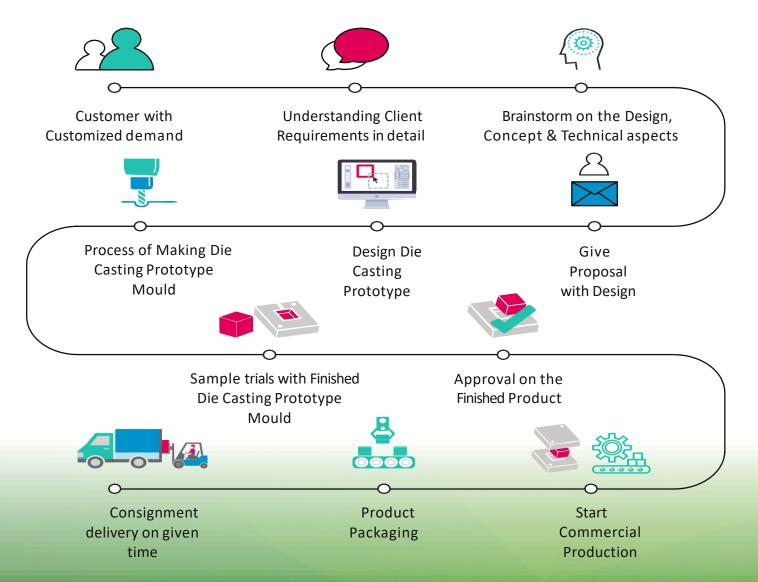
Injection Molding Offerings





Customised Molding Solutions As Per Client Requirements





We provide custom molding solutions to our customers to specifically cater to the customer's requirements and to have an edge over competitors and as per the market trends.

We Make Sure That Your Customised Product Designs Remain Confidential & Protected From other Competitors

COVID - 19 Supplies Range





danio wch DONTOUCH CORONA SWORD allows user to hygienically go about their day-to-day activities without touching contaminated surfaces New Way Of Handshake Lift Buttons Bus/ Train Handle Card Paymen Switch On/Off Lifting Bags Toilet Flush

STRONG DEMAND FOR THE LIQUID CONTAINERS

DONTOUCH CORONA SWORD

More Than 30 Clients Of Fortune 500 Serviced By Us



































Management Team

Eminent Board of Directors





Mr. Jagdish Dedhia Chairman & Whole Time Director



Mr. Sanjay Dedhia
Jt.MD



Mr. Manish Dedhia
Jt.MD & CFO



Mr. Dilip Gosar
Non-Executive Independent
Director



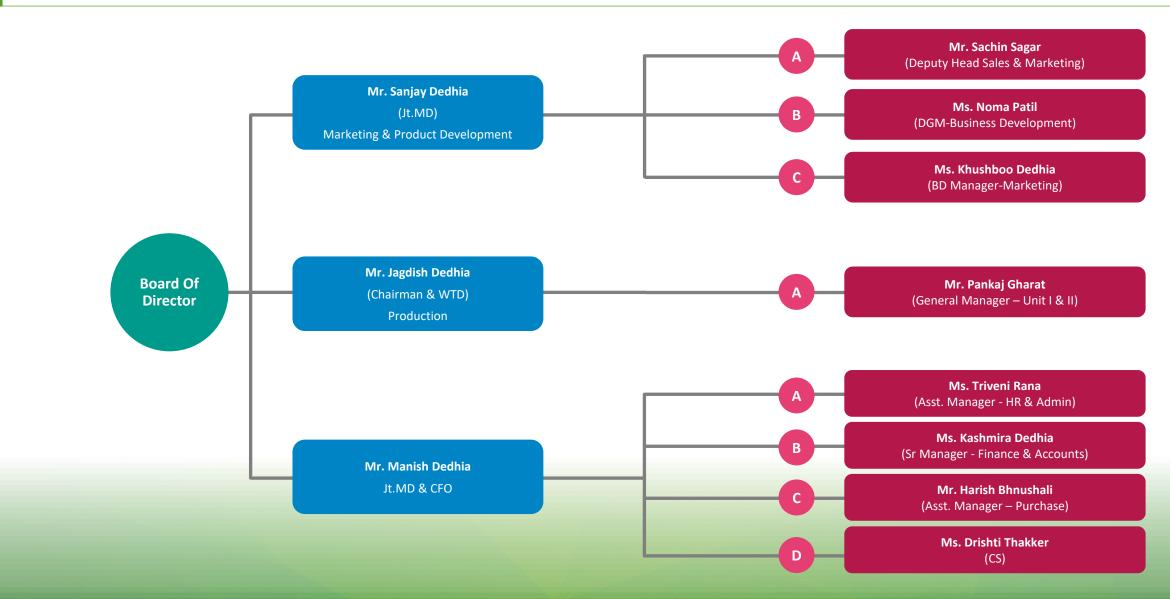
Ms. Neha Huddar
Non-Executive Independent
Director



Mr. Hasmukh Dedhia Non-Executive Independent Director

Management Supported By Well Experienced Professional Team





Plastic Industry offers Opportunities Galore





Domestic Plastic Industry

The total plastic consumption in India is around 15 million tonnes and is expected to go up to 25 million tonnes in the next seven years. India's plastics exports posted a growth of 31.6% at USD 4.59 billion during the period Apr 18-Sep 18 (H1 2018-19) as against USD 3.48 billion in same period during H1 2017-18.Industry expected to Grow at CAGR of 10-12%. The per capita consumption is expected to double, with an investment of \$80bn over the next five years.

Shift from Unorganized to Organized

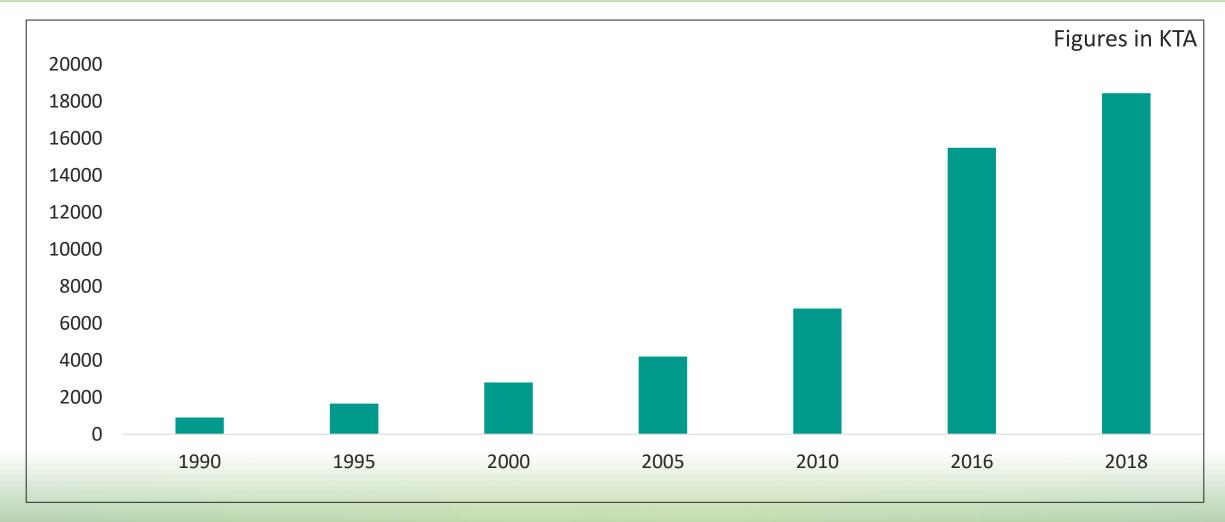
With the implementation of GST and rationalization of tax rates we anticipate the shift from unorganized to organized to be faster, currently 40-45% of plastic industry is still dominated by small and unorganised players in India.

Availability of Raw material & Investments in lateral Industries driving growth

Availability of polymers has become very easy in the domestic market, also investments in lateral industries such as food processing, cold storage & material handling, infrastructure & housing, agriculture, water management and retailing are acting as drivers for the growth of the Plastic Industry.

Consumption of Plastics has been Increasing Consistently

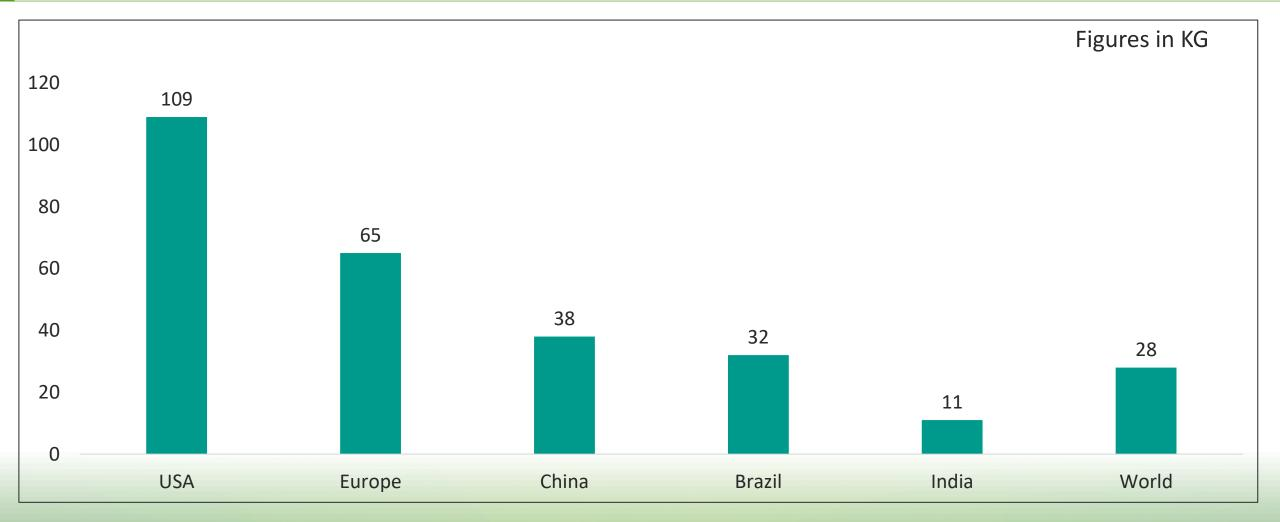




SOURCE: PLASTINDIA FOUNDATION /INDUSTRY ESTIMATE

Enough scope for per capita usage of Plastics to grow in India





SOURCE: PLASTINDIA FOUNDATION /INDUSTRY ESTIMATE



The Way Ahead

Our Future Growth Strategy





New Products



Higher Capacity Utilization



Margin Improvement Higher ROCE New Customers Expanded foot print



Inorganic Growth Opportunities



Focus Areas For Future Growth





Hospital Furniture

As per industry reports the health care sector will need investments of \$245 bn over the next two decade. Indicating addition of to 3.5million beds over this period.

Apart from this there is also high demand from conventional markets for replacement.



Auto Components

The auto component Industry has been growing at 10-12%, India has also become a major export hub growing at 8-10% in FY19 we exported \$15bn worth of components.

Cost effective manufacturing has kept the costs lower by 20-25% as compared to developed countries in US & Europe.



Customised Molding

Customized plastic molding allows for great design flexibility and any type of plastic part can be produced using this manufacturing process, and the molds allow the finished product to be extremely precise.

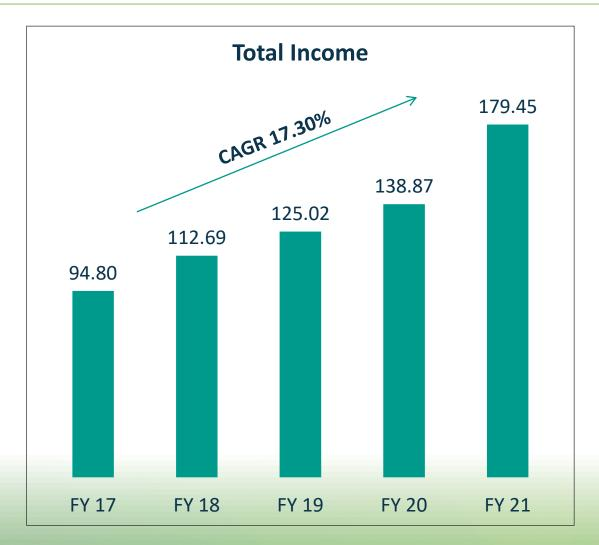
Plastic parts are typically upto 50% lighter in weight than metal parts and converting from metal to plastic can significantly reduce total manufacturing costs.

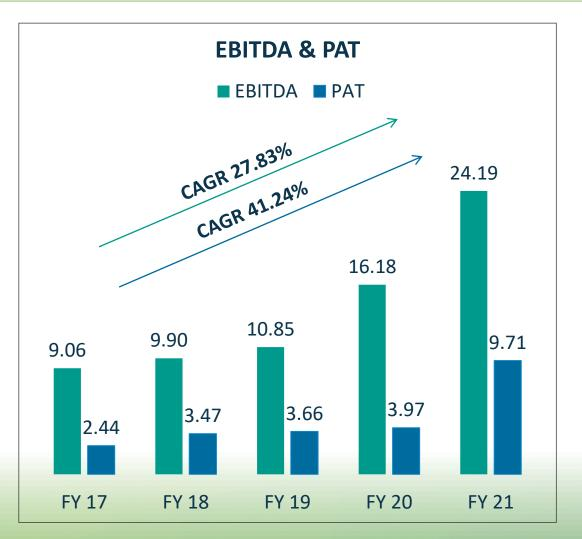


Financial Overview

Last 5 Years Financial Performance Highlights







In ₹ Cr.

Investor Presentation — (35)

Profit & Loss Statement



₹ In Cr.	Mar – 17	Mar – 18	Mar – 19	Mar – 20	Mar – 21
Sales	94.16	112.27	124.76	138.55	178.33
Other Income	0.64	0.42	0.26	0.32	1.11
Expenses	85.74	104.00	114.21	122.69	155.29
EBIDTA	9.06	8.69	10.81	16.18	24.19
EBIDTA(%)	9.56	7.71	8.65	11.65	13.48
Interest	3.84	3.74	4.03	6.35	5.99
Depreciation	1.97	1.90	2.45	4.01	4.42
Profit before tax	3.25	3.05	4.32	5.82	13.83
Net Profit	2.44	2.54	3.59	3.97	9.71
EPS in Rs(diluted)	6.87	6.67	3.00	3.29*	8.02

^{*} Company has allotted Bonus Shares In the ratio 2:1 on 30th January, 2020

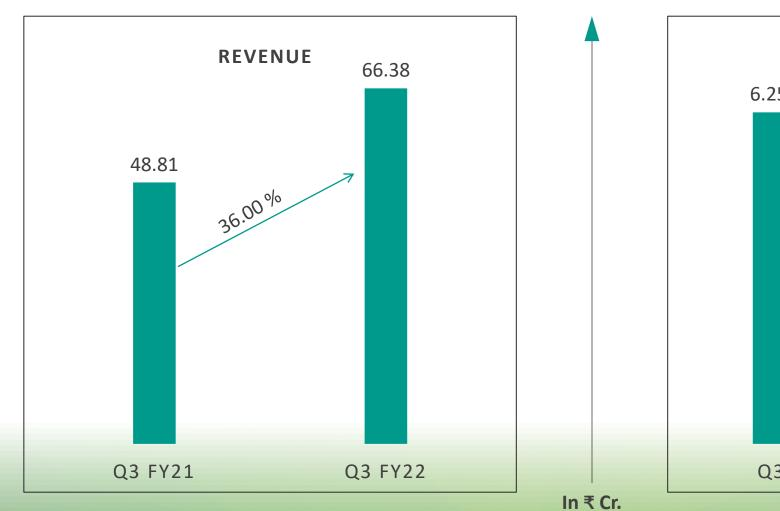
Balance Sheet

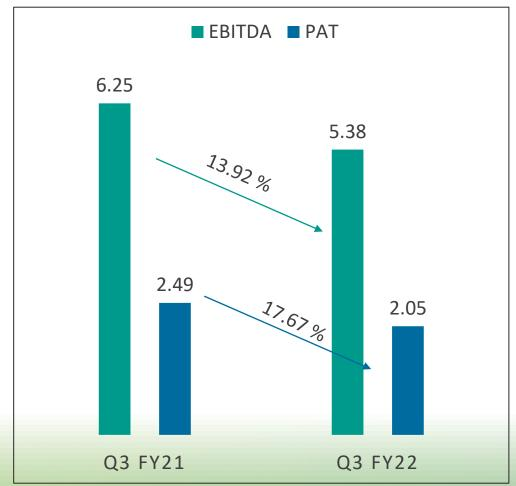


Rs In Cr.	Mar – 17	Mar – 18	Mar – 19	Mar – 20	Mar – 21
Share Capital	3.53	3.88	4.02	12.07	12.07
Reserves	9.15	17.55	22.53	18.10	27.58
Borrowings	34.45	32.26	49.63	57.26	54.33
Other Liabilities	8.99	14.30	22.50	20.13	30.46
Total Liabilities	56.12	67.99	98.68	107.57	124.57
Fixed Assets	23.76	25.39	56.55	59.28	60.31
CWIP	0.00	3.75	0.21	0.41	0.69
Investments	0.08	0.25	0.36	0.88	0.76
Other Assets	32.28	38.60	41.56	47.00	62.81
Total Assets	56.12	67.99	98.68	107.57	124.57

Quarterly Performance Highlights YoY








Note – During the period profitability was impacted by the rise in crude oil price which impacted our raw material prices Also very high global logistic cost for our key customers have held them back from exports

Quarterly Performance



Rs In Cr.	December – 21	September – 21	June – 21	March – 21	December – 20
Sales	66.38	57.27	59.46	52.23	48.81
Other Income	0.12	0.61	0.33	0.14	0.26
Expenses	61.12	52.78	51.81	46.20	42.82
EBITDA	5.38	5.10	7.89	6.17	6.25
EBITDA (%)	8.09%	8.81%	13.26	11.78	12.74
Interest	1.37	1.32	1.35	1.59	1.41
Depreciation	1.23	1.19	1.18	1.13	1.12
Profit before tax	2.78	2.59	5.46	3.50	3.72
Net Profit	2.05	2.46	3.69	2.23	2.49
EPS in Rs	1.70	2.03	3.06	1.82	2.06





Awards & Accolades





Top 100 SME **2014**



Best Supplier Award **2015**Tata Ficosa Automotive System Ltd



Top 100 SME **2016**



Best Innovator ET Polymers **2017**



Best Innovator ET Polymers **2018**



Top 100 SME **2019**



Excellence
In Healthcare **2020**



Excellence in Compliance SME **2020**

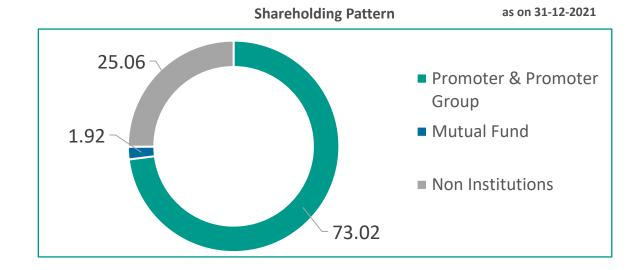
Stock Data



Source - BSE as on 01-02-2022

Share Price (INR)	290.05	
Market Capitalization (INR Cr)	350.17	
No. of Shares Outstanding (Cr)	1.20	
Face Value (INR)	10	
52 week High-Low (INR)	374.70/ 100.00	





Corporate Actions					
Dividend	Ex Date	Bonus	Date		
0.50	19 Sep 2017	2:1	28 Jan 2020		
0.50	23 Aug 2018				
0.50	19 Sep 2019				
0.20	01 Sep 2020				















Thank You

Drishti Thakker investor@mitsuchem.com Mitsu Chem Plast Ltd. 329, Gala Complex, Din Dayal Upadhyay Road, Mulund (W), Mumbai - 400 080 Phone: 022 - 2592 00 55



Vastupal Shah
vastupal@kirinadvisors.com
Kirin Advisors – Investor Relations
103-A, Bal Ganesh Tower CHS,
Dada Patil wadi,
Thane West – 400 602
Phone: 022 4100 2455