

PENNAR INDUSTRIES LIMITED Q4 & FY20 RESULT PRESENTATION

July 2020



Anna Martin Martin Martin

II Im: s



This presentation and the accompanying slides (the "Presentation") have been prepared by Pennar Industries Limited ("Pennar" or the "Company") solely for information purposes and do not constitute an offer to sell or, recommendation or solicitation of an offer to subscribe for or purchase any securities and nothing contained herein shall form the basis of any contract or commitment whatsoever.

The information contained in this Presentation should be considered in the context of the circumstances prevailing at the time and has not been, and will not be, updated to reflect material developments which may occur after the date of the Presentation. The information set out herein may be subject to updating, completion, revision, verification and amendment and such information may change materially. This presentation is based on the economic, regulatory, market and other conditions as in effect on the date hereof. It should be understood that subsequent developments may affect the information contained in this presentation, which neither the Company nor its affiliates, advisors or representatives are under an obligation to update, revise or affirm.

You acknowledge and agree that the Company and/or its affiliated companies and/or their respective employees and/or agents have no responsibility or liability (express or implied) whatsoever and howsoever arising (including, without limitation for any claim, proceedings, action, suits, losses, expenses, damages or costs) which may be brought against or suffered by any person as a result of acting in reliance upon the whole or any part of the contents of this Presentation and neither the Company, its affiliated companies nor their respective employees or agents accepts any liability for any error, omission or misstatement, negligent or otherwise, in this Presentation and any liability in respect of the Presentation or any inaccuracy therein or omission therefrom which might otherwise arise is hereby expressly disclaimed.

Certain statements contained in this Presentation may be statements of the Company's beliefs, plans and expectations about the future and other forward looking statements that are based on management's current expectations or beliefs as well as a number of assumptions about the Company's operations and factors beyond the Company's control or third party sources and involve known and unknown risks and uncertainties that could cause actual results to differ materially from those contemplated by the relevant forward looking statements. Forward looking statements contained in this Presentation regarding past trends or activities should not be taken as a representation that such trends or activities will continue in the future. There is no obligation to update or revise any forward looking statements, whether as a result of new information, future events or otherwise. You should not place undue reliance on forward looking statements, which speak only as of the date of this Presentation.

Discussion Summary

- COVID19: Business Impact
- Results Update
- Company Overview



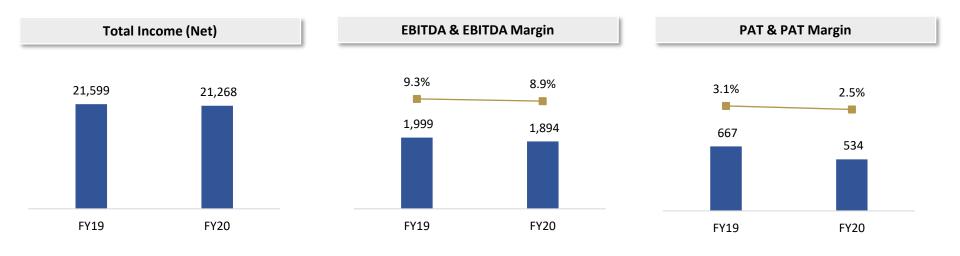
- Consequent to the outbreak of the COVID-19 pandemic and the lockdown/curfew introduced by the Central and State Governments, the operations in the Company's Manufacturing facilities along with corporate offices and retail operations were fully shut down or were disrupted from 23rd March 2020 onwards and continued through the mid of May 2020.
- With the easing in the lockdown/curfew and the Governments permitting operations to be resumed with necessary permission from the local authorities, the Company from Mid of May onwards has resumed operations, in a partial manner.
- Manufacturing activities have commenced, production ramp-up will be based on the improvement in the overall economic activities, lifting of restrictions and Company's estimate of demand.
- The Company has a comfortable liquidity position and has adequate bank limits.
- The Company has embarked upon a Company-wide initiative to bring down costs and conserve cash.
- The drop in sales during the lockdown has impacted the Company's financial performance. These are early days, and the Company is not in a position to gauge with certainty the future impact on operations.
- Our business fundamentals remain strong, with a diversified client base and industry-wide presence Pennar Industries is well placed to overcome this situation.

Discussion Summary

- COVID19: Business Impact
- Results Update
- Company Overview



In Rs Mn



Q4 & FY20: Consolidated Profit & Loss Statement



Particulars (Rs. in Mn)	Q4 FY20	Q4 FY19	ΥοΥ%	FY20	FY19	ΥοΥ%
Revenue From Operations (Net of Taxes)	4,514	5,851	-22.8%	21,066	21,331	-1.2%
Other Income	46	51	-10.4%	203	267	-24.2%
Total Income	4,560	5,902	-22.7%	21,268	21,599	-1.5%
COGS	2,651	3,493	-24.1%	12,579	13,155	-4.4%
Gross Profit	1,909	2,409	-20.7%	8,690	8,443	2.9%
Gross Margin %	41.9%	40.8%	106 bps	40.9%	39.1%	177 bps
Employee Expenses	313	372	-15.8%	1,618	1,529	5.8%
Other Expenses	1,286	1,401	-8.1%	5,178	4,915	5.3%
EBITDA	310	636	-51.4%	1,894	1,999	-5.2%
EBITDA Margin %	6.8%	10.8%	-400 bps	8.9%	9.3%	-35 bps
Depreciation	116	72	60.8%	428	279	53.5%
Finance Cost	183	226	-19.4%	835	752	11.0%
РВТ	11	338	-96.6%	631	968	-34.7%
Tax expense	2	95	-98.1%	97	302	-67.8%
PAT Before MI	9	243	-96.1%	534	667	-19.7%
PAT Margin %	0.2%	4.1%	-391 bps	2.5%	3.1%	-57 bps

Q4 & FY20: Consolidated Balance Sheet Statement



Particulars (Rs. in Mn)	FY20	FY19	Particulars (Rs. in Mn)	FY20	FY19
Equity & Liabilities			Property, Plant And Equipment	5,729	4,40
Equity Share Capital	726	762	Right use of asset	353	(
Other Equity	6,277	5,913	Capital Work-in-progress	334	1,17
Shareholder's Equity	7,003	6,675	Goodwill	32	(
Non Cotrolling Interest	6	2	Other Intangible Assets	143	13
Total Equity	7,009	6,677	Financial Assets		
Non-Current Liabilities			Investments	0.2	0.2
Borrowings	1,023	1,003	Trade Receivables	411	94
Lease liability	329	0			-
Other Financial Liabilities	92	51	Other Financial Assets Income Tax Assets (Net)	103 282	82 104
Provisions	106	86		_	-
Deferred Tax Liabilities (net)	187	268	Other Non-current Assets	148	128
Other Non-Current Liabilities	28	60	Total Non-Current Assets	7,536	6,125
Total Non-Current Liabilities	1,766	1,469	Current Assets		
Current Liabilities			Inventories	4,398	4,386
Borrowings	2,976	3,129	Investments	451	521
Trade Payables	4,789	4,491	Trade Receivables	3,961	4,637
Lease liability	39	0	Cash And Cash Equivalents	328	152
Other Financial Liabilities	764	566	Other Balances With Banks	264	232
Provisions	60	92	Loans	216	195
Income Tax Liabilities	328	156	Other Financial Assets	484	308
Other Current Liabilities	804	856	Other Current Assets	896	881
Total Current Liabilities	9,759	9,290	Total Current Assets	10,998	11,311
Total Equity & Liabilities	18,534	17,436	Total Assets	18,534	17,436



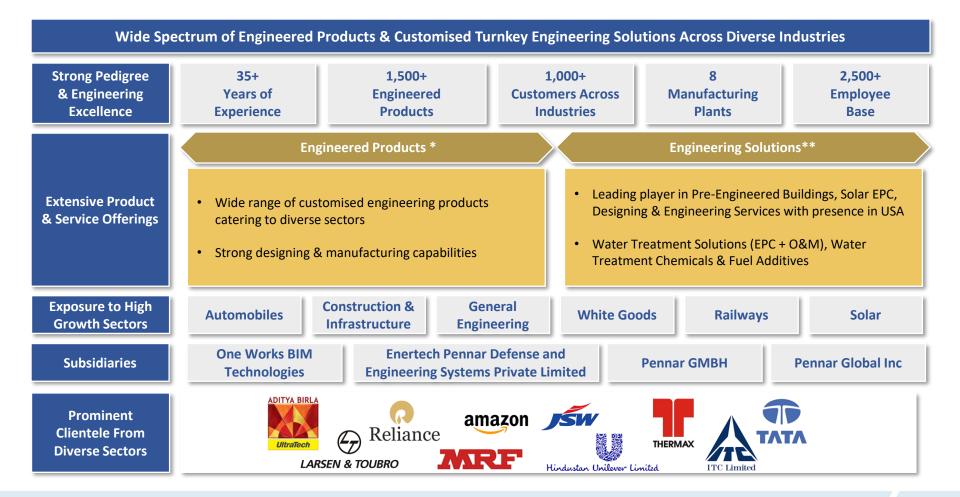
Order book position as on June 30th, 2020

- Robust order book position
 - PEBS Division Rs 3,350 Mn
 - Water Treatment solution Rs 640 Mn
 - Railways division Rs 3,030 Mn

Discussion Summary

- COVID19: Business Impact
- Results Update
- Company Overview



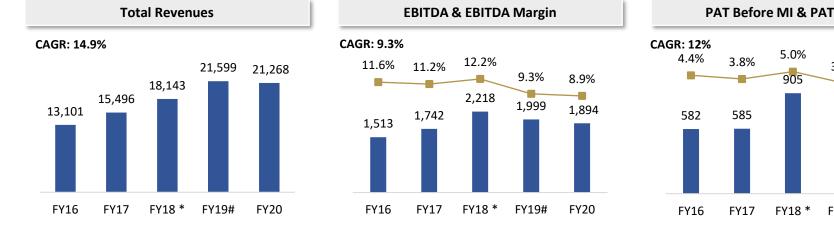


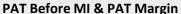
Strong Track Record: Consistent Growth & Improving Profitability

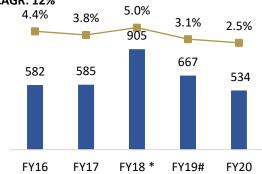


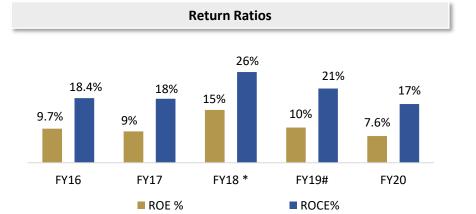
In Rs Mn

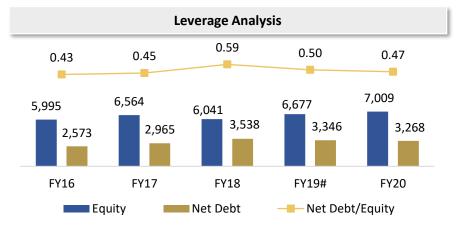
FY14-16 Figures are as per the I-GAAP, FY17-19 Figures are as per IND-AS











* adjusted to exclude exceptional and non-recurring items

Robust Manufacturing Facilities & Pan India Sales Network





Location	Products
Patancheru , Andhra Pradesh	Press Components, Profiles, ESP / Building Products, Sheet Piles / Solar, Railway Components, CRSS, Fabrication
Chennai , Tamil Nadu	Coaches, Auto Profiles, Components / Hydraulics, Building Products
lsnapur , Andhra Pradesh	CRSS, ERW / CDW Tubes, Profiles, Solar
Velchal , Telangana	Strip Galvanizing, Hot Dip Galvanizing
Tarapur , Maharashtra	Solar, Building Products, Auto Profiles, ESP
Sadashivpet , Telangana	Pre-Engineered Building Systems
Mallapur , Hyderabad	Fuel Additives, Water Treatment Chemicals & Solutions

Experienced Leadership & Management Team





Nrupender Rao Executive Chairman



Aditya N. Rao Vice Chairman & Managing Director



P. V. Rao Joint Managing Director



K. Chakravarthy Business head, Enviro



Dayasagar Rao Operations



Y Narasimha Rao Business Head, Steel Products



M. Bhoopal Reddy Business Head, Tubes



Shiva Kumar K Business Head, Industrial Components

Board of Directors





Nrupender Rao Executive Chairman



Aditya N. Rao Vice Chairman, Managing Director



P. V. Rao Joint Managing Director

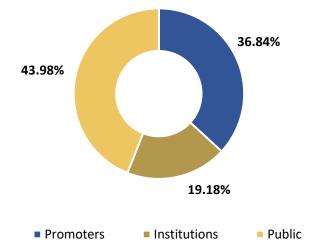


K Lavanya Kumar Executive Director

	Name	Designation	Description
	Eric James Brown	Non-Executive Director	 President and CEO of Pennar Global, Inc. 30+ years of experience
	Vishal Sood	Non-Executive Director	 Managing Director at SAIF partners Earlier worked with Kotak, SSKI and SBI Capital Markets
	Chandrasekhar Sripada	Non-Executive Independent Director	 40+ years corporate career in HRM across Public, Private and Multi-National Companies MBA, MA & PhD
	B Kamalaker Rao	Non-Executive Independent Director	 Serving as Director on Boards of several Government and Public Sector Undertakings Distinguished member of the AP Legislative Council and a Senior Spokesperson for his political party
	Manish Sabharwal	Non-Executive Independent Director	 Member of the Prime Ministers Council on Skill Development and has served on the Planning Commission steering committee on labour and employment for the Eleventh five year plan (2007-12) He is a member of the CII core group on labour reforms
R	Varun Chawla	Non-Executive Independent Director	 9+ years of Investment Banking experience He was one of the founders of myguesthouse.com, acquired by Make My Trip.
	Bharati Jacob	Non-Executive Independent Director	 Extensive experience in venture investing, marketing and financial services. Masters degrees from The Wharton School of University Pennsylvania and XLRI Jamshedpur



Shareholding Pattern – As on 31st March 2020



Key Shareholders – As on 31st March 2020

FPI

Saif India IV FI Holdings Limited		
Mutual Fund		
Franklin India Smaller Companies Fund	5.96%	
DSP Midcap Fund	2.58%	



Thanking You



Sunil Kuram Vice President

Email ID: sunil.kuram@pennarindia.com



Manasi Bodas / Mehul Mehta IR Consultant Contact No: 9821043510 / 9820280325 Email ID: pennar@dickensonworld.com