

August 1, 2022

DCS-CRD

**BSE** Limited

First Floor, New Trade Wing

Rotunda Buildina,

Phiroze Jeejeebhoy Towers

Dalal Street, Fort, Mumbai 400 023

Stock Code: 533229

Listing Compliance

National Stock Exchange of Indio Ltd.

Exchange Plazo. 5th Floor

Plot No. C/T, 'G' Block

Bondra-Kurla Complex

Bandra East, Mumbai 400 051

Stock Code: BAJAJCON

Dear Sirs/Madom.

#### **Sub: Investor Presentation**

Please find enclosed a copy of Investor Presentation for the guarter ended June 30, 2022.

The some may please be taken on record and suitably disseminated to all concerned.

Thonking you,

Yours Sincerely,

For Bajaj Consumer Care Limited

Vivek Mishra

Head (Legal) & Company Secretary

Membership No.: A21901

Encl: os obove



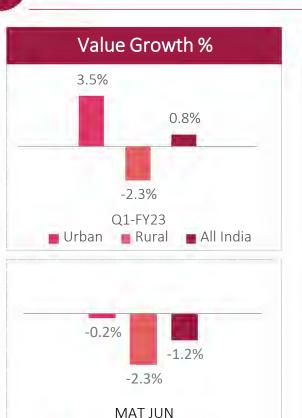






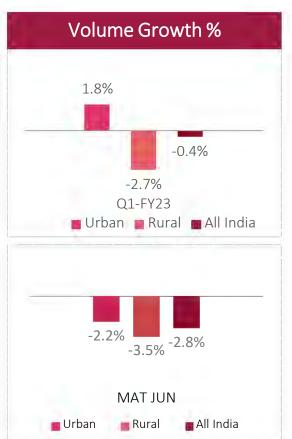
# Hair Oil Market Growth Trends





Rural

All India



## **Key Highlights**

- Hair Oil Market saw muted growth in value terms in Q1 FY23 over same period previous year
- Urban markets have grown while Rural markets declined
- Inflationary pressures continue to impact consumer spending and growth is still subdued in Rural Markets

Urban

# Q1 FY23 Financial Highlights

**EBITDA Margin** 

15.2%

Y-o-Y

-10.1%



Sales **Gross Margin** INR 243.8 Cr 54.6% Y-o-Y Y-o-Y 15.0% -4.1% A&P **EBITDA** INR 45.5 Cr INR 37.0 Cr Y-o-Y Y-o-Y 58.1% -31.0%

# Revenue Growth








Highest ever Quarterly Sales in Q1 FY23 with Value Growth of 15% YoY and 12.8% QoQ











# **Business Highlights**



## General Trade

- Retail Loyalty program has helped build NPD across urban
- Bajaj Star Club program in wholesale has scaled up well
- Rural Billing Efficiency has been steadily scaling up and overall rural has seen sequential scale up

## Modern Trade

- Overall MT has grown by more than 70% on back of significant market share gain in top retailers
- Bajaj 100% Pure Coconut oil has seen promising offtakes

## **E-Commerce**

• E Commerce continues to scale up well with doubling of top-line over same quarter previous year

## **International Business**

- Middle East & Africa region has performed well in the quarter
- Despite external challenges, Infrastructure changes in Nepal has helped in achieving double digit top-line growth
- Slowdown in Bangladesh & RoW business in Q1 FY23 due to lower demand

# ADHO paving its way across TV and Digital



#### TV Media

## YouTube

# Social Media E-





~15 million views on YouTube

2x Hair fall Reduction Campaign on TV

New Hairstyles by Amit Thakur (celebrity hairstylist) campaign launched in Apr & May'22 on Social Media which did very well with a VTR of 12%



3 Crore Reach on Social Media Posts

## E-Commerce



~ 3 Crore Impressions on Search and Visibility

# Bajaj Coco Onion: Marketing Campaign



### TV Media



2x faster hair growth Campaign on TV

## YouTube



~11 million views on YouTube

## Social Media



~6.2 million reach

## Influencers



~1 million reach and 8% engagement rate

- Ileana D Cruz's Instagram page used to announce launch of Bajaj Coco Onion
- Al technology used along with YouTube to build Incremental reach of Non-TV viewing Audience.
  Approximately 75 Lakh people reached on YouTube

# Amla & Coconut Portfolio

**bajaj** consumer care

- Amla Share at All India level continues to be > 3%
- Thrust on large packs continues





## Bajaj 100% Pure Coconut Oil

- Steady progress being made with consistent sales in Q1 FY23 post All India Roll Out during the quarter
- Focus on the Brand to grow business in both General and Modern Trade

## Bajaj Coco Onion

- Good Traction witnessed in MT + E-Com
- Focused TV + Digital Support in Q1 FY23. To continue in Q2
- YouTube + Digital media with focus on Key Metros and large towns

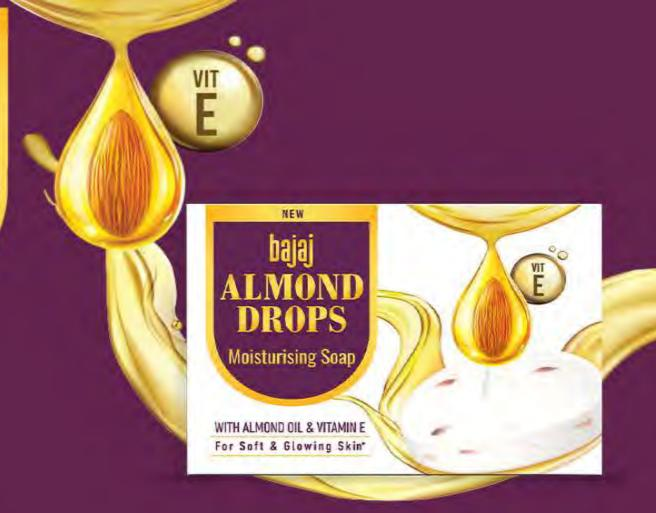
Bajaj Consumer Care



# ALMOND DROPS

Moisturising Soap

Launched in June'22



\*Creative Visualization

# Marketing initiatives to scale up the soap launch



#### A T L

PR Blast

Press Release Event in Delhi (28.06.2022) with Widespread Coverage



Total Reach - 11 Million | Print & digital - 6 Million | Social Media - 5 Million | Influencer Reach - 1..2 Million 2<sup>nd</sup> PR Event Planned in Lucknow in August 2022



#### Aggressive TV plan to build awareness through TV

Go-live – 1st August 2022





#### E-Com

Flipkart | Amazon | Nykaa







#### Digital Media







YouTube Ads



Google Ads

#### Visibility Support

Window Display



End CAP



Floor Stack



Roll Tapes



Posters



Baiai Consumer Care

# Digital Portfolio







- Bajaj 100% Pure Virgin & Cold Pressed Coconut
  Oil launched in June 2022
- Natyv Soul Portfolio now extended to 11 products
- Listing completed on all Major Platforms Amazon , Flipkart and Nykaa
- Both Natyv Soul and Bajaj 100% Pure supported with Digital Media campaigns
- Community Marketing Campaign Started for Natyv Soul in Q1 FY23

# Community Marketing: Natyv Soul



A community is a "tribe" of individuals who have come together for a common cause- a pain point, passion, hobby, profession or life-stage. **80 million** people in India use Facebook groups and globally **1.8 Billion** people connected by over 70 Million Communities

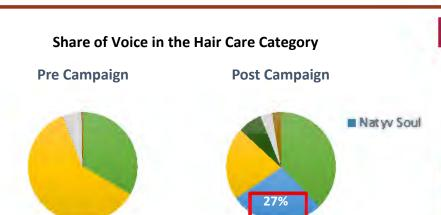
For the purpose of our campaign, we have chosen to target **1.5 million** women who are active participants across Facebook communities related to **hair care and beauty** 

#### Admin-led Campaign

- 1. Drive awareness and education around Natyv Soul as a brand
- 2. Drive visits to the Natyv Soul page on Nykaa

Results at a glance					
Engagement	10,047				
(Reactions + Comments)	10,047				
TOTAL UGCs	3072				
Link Clicks for purchase	1398				

In the Hair Care conversations, we now have a 27% Share of Mentions from 0% a month ago



## **User Generated Content**



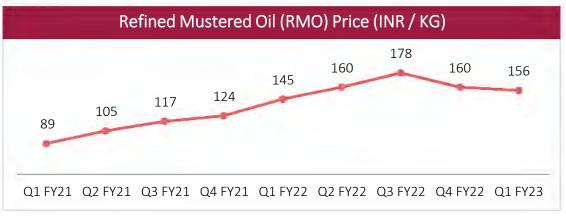
Bajaj Consumer Care \_\_\_\_

- 13



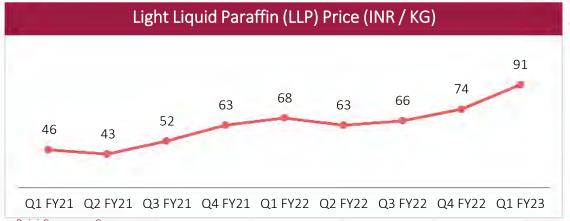
# **Key Raw Materials**





## Refined Mustard Oil (RMO)

Due to the ban in exports of palm oil and imposition of export duty by Indonesia, prices of palm and other edible oils have gone up significantly in Q1. Since the mustard crop in India has been very good, the prices of mustard oil have not gone up in the similar way and are flat vs last quarter



## Light Liquid Paraffin (LLP)

Prices have gone up due to the surge in crude prices post Ukraine war. The overall prices of the input raw material, Base oil, has also gone up due to increase in margins of all refined products. Full impact of the price increase will flow in Q2 FY23

Baiai Consumer Care

# Cost savings initiatives



- To mitigate the inflationary trend, cost saving initiatives are being driven to bring structural reduction in material costs
- Value engineering: Optimisation of specifications of glass and PET bottles
- Alternate vendor development/transportation : Alternate vendor development for CFC/Mustard oil/ Vitamin E etc.

The above initiatives would result in a cost saving of Rs. 5 crores for the year 22-23



## Packing materials

In line with 3R (Reduce, Recycle, Reuse) philosophy, we have taken the following steps in Q1 FY23

**Reduce** consumption of packaging material to reduce carbon footprint and GHG emissions. Optimization of specifications resulting in

- Glass: Reduction in consumption of glass bottles by 8%. This is on top of the 16% done last year
- Laminates: Reduction in consumption by 6%. (Reduced Poly film thickness & reduced height). This is on top of the 14% done last year

## **Operations**

- Key focus areas being reduction in usage of natural resources like water, reduction of carbon footprint and reduction in wastages
- We have started work in the area of water conservation by measuring the water consumption sources, installation of controls at critical places. We have reduced 26% of our water consumption in Q1 FY 23 over same period previous year
- Steps taken in process improvements at the plants has helped in reduction of wastages of certain critical categories like laminates by around 25% over last year

# Financials

# Financial Performance – Q1 FY23 Standalone



Particulars (Values in Rs. Crore)	Q1 FY22	Q4 FY22	Q1 FY23	YoY%	QoQ%
Net Sales	212.0	216.0	243.8	15.0%	12.8%
Other Operating Income	3.3	3.3	2.9	-11.4%	-11.0%
Total Operating Income	215.3	219.3	246.7	14.6%	12.5%
Cost of Goods sold	87.6	94.7	110.7	26.4%	16.9%
Contribution	124.4	121.3	133.1	7.0%	9.7%
% of Sales	58.7%	56.2%	54.6%		
Employee benefit expenses	22.9	19.0	22.7	-0.8%	19.6%
Advertisement & Sales Promotion	28.8	41.0	45.5	58.1%	10.9%
Other Expenses	22.4	26.1	30.8	37.9%	18.3%
EBITDA	53.7	38.6	37.0	-31.0%	-4.1%
% of Sales	25.3%	17.9%	15.2%		
Other Income	8.3	10.6	6.7		
Finance Cost	0.3	0.1	0.1		
Depreciation and Amortisation	1.1	1.2	2.0		
Corporate Social Responsibility	1.3	1.3	1.2		
Profit Before Tax (PBT)	59.2	46.5	40.4	-31.7%	-13.0%
Tax Expenses	10.3	8.1	7.1		
Profit After Tax (PAT)	48.9	38.4	33.4	-31.7%	-13.0%
% of Sales	23.1%	17.8%	13.7%		

Bajaj Consumer Care \_\_\_\_\_

# Financial Performance – Q1 FY23 Consolidated



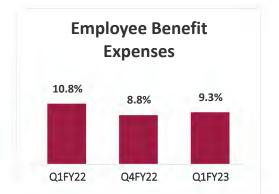
Particulars (Values in Rs. Crore)	Q1 FY22	Q4 FY22	Q1 FY23	YoY%	QoQ%
Net Sales	213.4	215.0	246.5	15.5%	14.7%
Other Operating Income	3.3	3.3	2.9	-11.4%	-11.0%
Total Operating Income	216.7	218.2	249.4	15.1%	14.3%
Cost of Goods sold	87.4	93.8	111.1	27.0%	18.4%
Contribution	126.0	121.1	135.4	7.5%	11.8%
% of Sales	59.0%	56.3%	54.9%		
Employee benefit expenses	23.3	19.4	23.1	-0.7%	19.2%
Advertisement & Sales Promotion	29.5	42.3	46.3	57.1%	9.4%
Other Expenses	22.7	26.5	31.3	37.8%	18.0%
EBITDA	53.8	36.1	37.6	-30.0%	4.1%
% of Sales	25.2%	16.8%	15.3%		
Other Income	8.3	10.6	6.7		
Finance Cost	0.3	0.1	0.1		
Depreciation and Amortisation	1.2	1.4	2.1		
Corporate Social Responsibility	1.3	1.3	1.2		
Profit Before Tax (PBT)	59.2	43.9	40.9	-30.9%	-6.8%
Tax Expenses	10.3	8.1	7.0		
Profit After Tax (PAT)	48.9	35.8	33.9	-30.7%	-5.4%
% of Sales	22.9%	16.7%	13.7%		

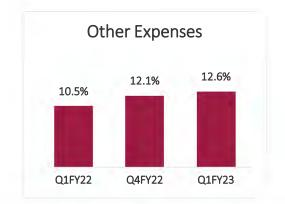
# Expenses To Sales Trend – Standalone













## Disclaimer



No representation or warranty, express or implied, is made as to, and no reliance should be placed on, the fairness, accuracy, completeness or correctness of the information or opinions contained in this presentation. Such information and opinions are in all events not current after the date of this presentation. Certain statements made in this presentation may not be based on historical information or facts and may be based on the currently held beliefs and assumptions of the management of **Bajaj Consumer Care Limited ("Company")** which are expressed in good faith and in their opinion reasonable, including those relating to the Company's general business plans and strategy, its future financial condition and growth prospects and future developments in its industry and its competitive and regulatory environment.

This presentation is for general information purposes only, without regard to any specific objectives, financial situations or informational needs of any particular person. This presentation does not constitute an offer or solicitation of an offer or invitation to purchase or subscribe for any securities, financial instruments or any rights attaching to such securities or financial instruments in any jurisdiction. No part of it should form the basis of or be relied upon in connection with any investment decision or any contract or commitment to purchase or subscribe for any securities. This presentation is confidential and may not be copied or disseminated, in whole or in part, and in any manner

# Thank You

