

03<sup>rd</sup> November, 2020

Listing Department, The National Stock Exchange of India Ltd., "Exchange Plaza",

Bandra Kurla Complex, Bandra (East), Mumbai – 400051

Mumbai – 400051

**Listing Department, Bombay Stock Exchange Ltd.,**Phiroz Jeejeebhoy Towers,
Dalal Street

Mumbai-400 001

Scrip Symbol: TCI Scrip Code: 532349

Sub: Intimation under Regulation 30 of SEBI (Listing Obligation and Disclosure Requirement) Regulations, 2015

Dear Sir/Madam,

In compliance with Regulation 30 of SEBI (Listing Obligation and Disclosure Requirement) Regulations, 2015, please find attached the Investors Presentation for the H1/FY 2020-21 ended on 30<sup>th</sup> September, 2020.

This Presentation is also available on the website of the Company, www.tcil.com.

Corporate

This is for your information and necessary records.

Thanking you, Yours faithfully,

For Transport Corporation of todia Ltd.

Encl: a/a

Company Secreta





Earnings Presentation FY 2020-21 (H1)

## **Group Information**





**Year of Establishment** 



**Group Revenue** 



2.5%

**Moving India's GDP** 



6,900+

**Employee Strength** 



1,400+

**IT Enabled Own Offices** 



12,000

**Trucks in Operations** 

## **Group Overview**



#### **SBU's and Services**

#### **TCI's Joint Venture/Subsidiaries**

#### **Other Group Companies**



FTL/FCL, LTL &
Over-dimensional
cargo services
through Road, Rail
& Sea.



JV with CONCOR (49%) to provide end to end multi modal solutions.



JV with Mitsui & Co (51%) for Auto supply chain solutions for Toyota and other Japanese auto companies in India



99.9% Subsidiary ,offers temperature control Warehousing, Primary & secondary distribution requirements for varied industries from QSR to Retail to Pharma.



100% Subsidiary, undertakes End-to-end transportation and C&F services and country specific Logistics solutions



100% Subsidiary End-toend transportation and C&F services and country specific Logistics solutions



Demerged in 2016, undertakes time sensitive and high value express services by road & air across 40,000 pickup and delivery locations.



Demerged in 2011, undertakes development of the properties of TCI group It also develops large scale Warehouses, Logistics Parks etc



A Single-window 3PL service provider takes care Conceptualization to

**Implementation** 



Leading player in Coastal Shipping, NVOCC & Project Cargo

## **Board of Directors**



Name	Designation

Mr. D P Agarwal Chairman & Managing Director

Mr. Vineet Agarwal Managing Director

Mr. S N Agarwal Non-executive director

Mr. Ashish Bharat Ram Non-executive independent director

Mr. Vijay Sankar Non-executive independent director

Mr. S Madhavan Non-executive independent director

Ms. Gita Nayyar Non-executive independent director

Mr. Ravi Uppal Non-executive independent director

Mrs. Urmila Agarwal Non-executive director

Mr. Chander Agarwal Non-executive director

## **Corporate Governance**







TCI would be taking CSR initiatives through TCI Foundation, TCI Institute of Logistics & TCI Charities under below activities:











#### **TCI Policies**

Company establishes the policies and procedures to ensure full compliances as applicable and to protect interests of all stakeholder. Important policies are: HSE Policy, Code of Conduct, Sexual Harassment Policy, CSR Policy, Risk Management Policy and Whistle Blower Policy. Company also falls under top 500 listed entities and implemented certain additional policies on Dividend Distribution, Material Subsidiaries, Disclosure of Material Information, Preservation of Documents and Records, Nomination and Remuneration.



Policy





#### **Thought Leadership & Recognition**

Joint Study Reports: 4th Joint Study Report by TCI & IIM (2019-20), Anthropological Report by TCI & IIHMR (2019-20), Multi-modal index by TCI & ISB (2020-21)



Awards & Recognition: Winner Innovation in Sustainability & Corporate Social Responsibility (TCI Safe Safar) from AIMA; Marketing Excellence in Logistics & Supply Chain, Diversified Logistics Company of The Year, Cold Chain Rising Star of the Year etc.

Best Processed Food Cold Chain Solution of the Year – ASSOCHAM National Safety Award by FICCI

Best Logistics Service Provider During Lockdown – INDIA TODAY Best Diversified Company – JDA & Kamikaze

In-house Publication: Logistic Focus, Enroute,











#### **Listing, Rating & Certifications**

TCI is listed in two stock exchange i.e. NSE & BSE whereas having Rating & Certifications form the following: ISO 9001:2008, CRISIL: AA-/stable for long term, ICRA: A1+ short term, IATA Certificate











## Domestic Logistics Market Size



	FILE			(3PL)	
Entry Barriers	Low	Medium	High	High	High
Industry Structure	Fragmented	Semi- Organized	Organized	Organized	Organized
Estimated Market Size (Bn USD)	~ 100	~ 10	~ 16	~ 6	~ 1
Estimated CAGR	~10%	~10%	~12%	~18%	~10%
EBDITA Margins %	2-4%	8-11%	3-6%	8-12%	25-35%
TCI's presence	Freight Div.	Freight Div.	TCI CONCOR	TCI SCS &TLI	TCI SW
TCI's Market Position	3 <sup>rd</sup> largest national player	2 <sup>nd</sup> largest national player	4 <sup>th</sup> Largest	Among Top 3	2 <sup>nd</sup> Largest

© 2020 TCI

## Managing the Impact in Current conditions



Health and safety measures across all workplaces

Digital connect with customer

Morale boosting of employees

to partners and other industry players

Central Task forces to implement & audit SOP on protocols for work place, product handling & field operations.

Quarantine facilities for workforce at operation sites

Daily monitoring and audit oversee

Continuing connect with the customers

More than 2.5 lakh emails & 1 lakh calls in 6 months

Overall better receivables collection over last year

Regular virtual meetings, townhall by senior leadership team with workforce on the ground

Augmented digital training with a coverage of 3500 employees

No pay cut of any employee

**Timely vendor payments** 

Raising industry's concerns during lockdown via ASSOCHAM and other GOI organized virtual groups time to time

## Logistics Sector growth drivers



## Short to Medium term drivers

- Specific sector boost: Agriculture, food processing, pharma and chemicals
- Increase demand for warehousing for safety stock with consolidation of locations
- Increase in modern handling systems: pallets, conveyors etc
- Shift towards alternate transport modes including increase in containerization.

## Long term drivers

- Increasing shift to domestic supply chains & advent of global value chains to India
- Changing consumer trends: ecommerce, omni channel, urbanization
- Government thrust on Infrastructure development & focus on multimodal
- Regulatory reforms & digitization in transactions and operations

## Key company USPs

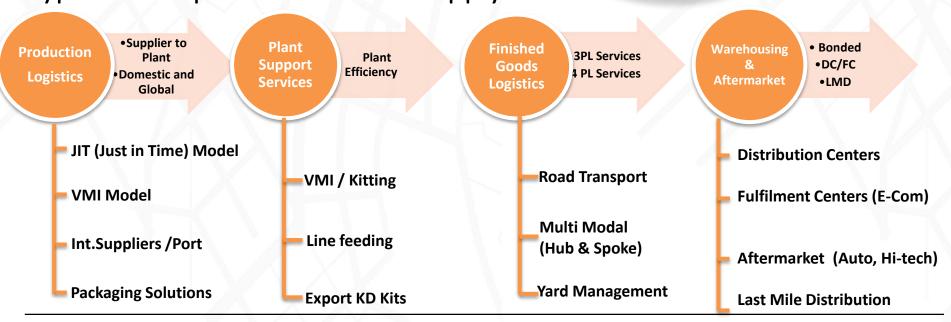




# Complex Supply Chain Design & Execution



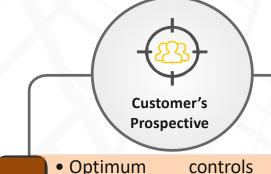
Typical Example: Automotive Supply Chain



© 2020 TCI

## Unique Positioning of 3PL/4PL SCM Business





- Optimum controls on operations and hence better KPIs management.
- High ability to offer customized solutions.
- Long term retention possible as creates customer confidence.
- Less control of operations as fully market dependant.
- Price dependant.



 Optimum as moderate ownership of assets enable us to control outside market

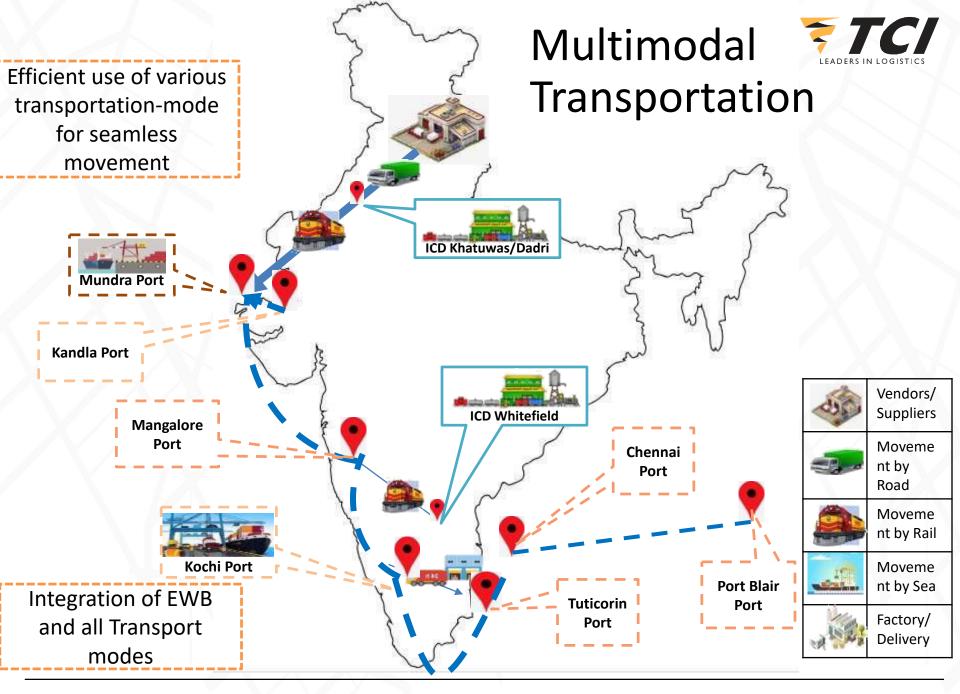
 Less visibility and control as completely under the influence of outside market.



- Better as able to control pricing and some operating cash flow advantage.
- Moderate ROCE.

- Low as supplier dependant.
   Also susceptible to cartels.
- Higher ROCE

SCS Div.'s Moderately Asset Heavy Model



## Large-scale Modern Warehousing



**Auto** 

**Retail & CP** 

Hi-tech

Chemicals

Healthcare

**Cold Chain** 

**E** Commerce

Yards

**Narehousing** 

**Cross dock operations** 














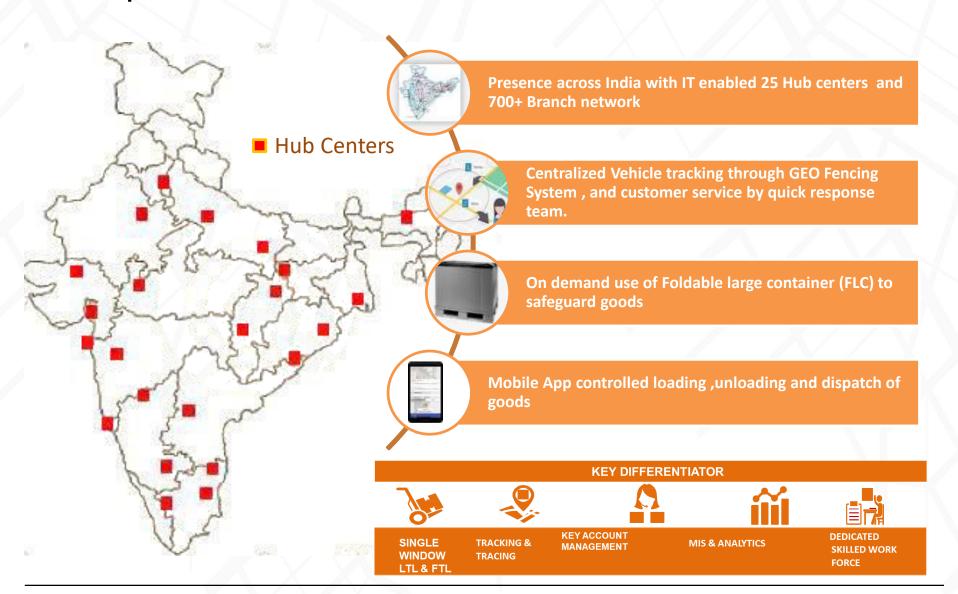




TCI covers 12 million sq. feet of warehousing space - owned/ long leased/ customer owned

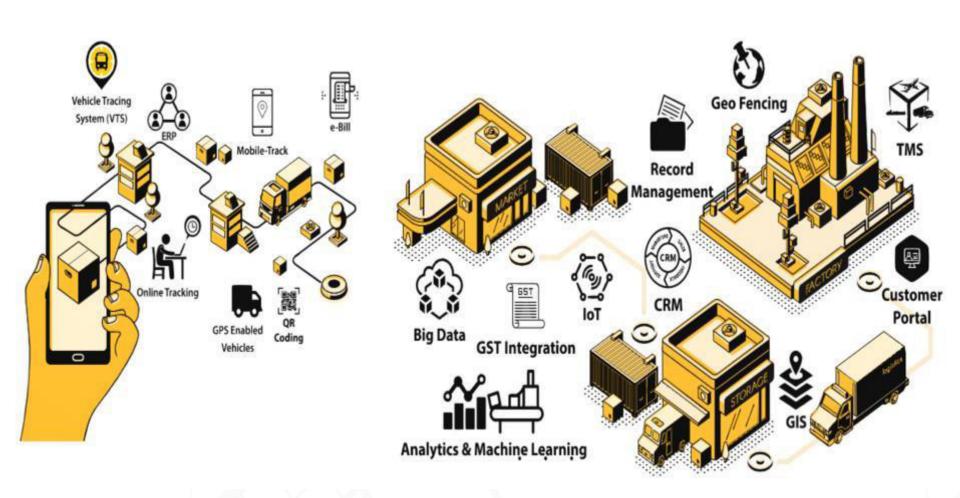
## Largest player having both LTL and FTL capabilities at National Level





## **Technology Driven operations**





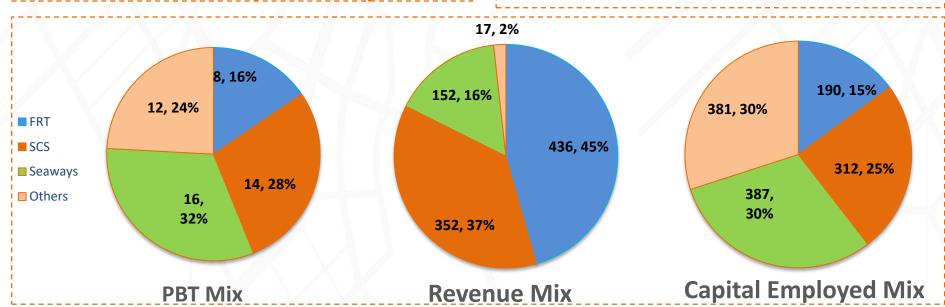
## FY21 H1 Standalone Highlights



Figures in Mn.







# Division-wise Stand-alone Financial Performance



Figures in Mn.

	TCI Freight	TCI say Com	₹ <b>TCI</b> Seaways	# Corp.& Others	<b>Total</b> (2020-21_H1)	<b>Total</b> (2019-20_H1)	<b>Total</b> (2019-20)
Revenue	4358	3517	1517	168	9561	12562	25417
% Growth	-27.9%	-26.7%	-1.2%	-7.8%	-23.9%	3.1%	-1.7%
EBIDTA	153	372	372	130	1027	1286	2617
% of Revenue	3.5%	10.6%	24.5%	76.9%	10.7%	10.2%	10.3%
EBIT	118	195	195	126	634	911	1841
% Growth over LY	-32.1%	-40.5%	-35.3%	17.6%	-30.3%	7.2%	-6.0%
Capital Employed	1896	3118	3872	3806	12692	13222	13477
ROCE %	11.3%	12.4%	10.0%	3.3%	9.8%	14.1%	14.0%

# Corp. & Others consist of unallocated assets of immovable properties , investments and energy division.

## TCI Freight Division

#### **Key Operational Highlights**





3,500 (120)

Trucks & Trailers in operation (owned)



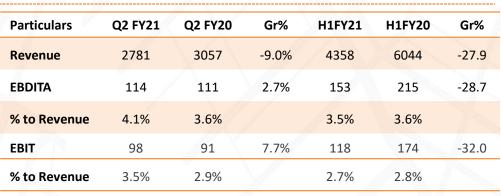
700

**IT Enabled Owned Offices** 



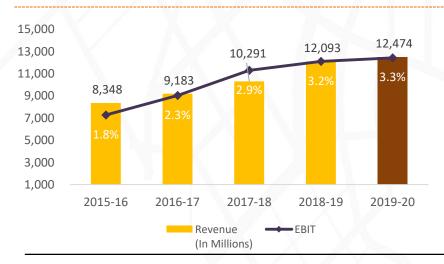
25

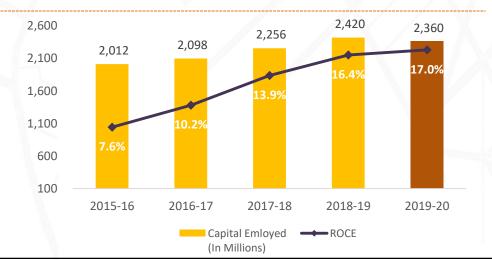
**Strategic Hubs** 



- Able to ramp up operations to 85-90% amid increased movement of goods pent up demand and restocking due to festive season.
- LTL business at around 31% of overall business

#### **Annual Financial Performance**





## TCI Supply Chain Division



#### **Key Operational Highlights**



12 Mn. Sqft.

**Warehousing Area Managed** 



4,000 (1020)

Fleet in operations (Owned)

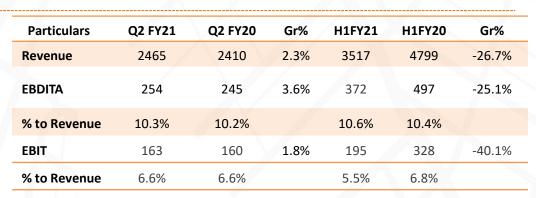


5,000+

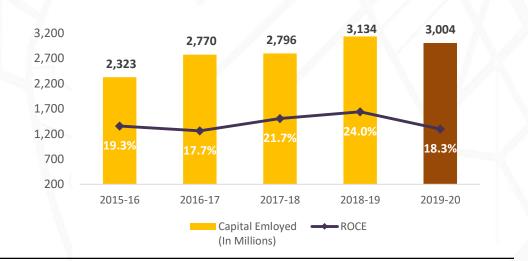
**IBL Pickup per day** 

#### **Annual Financial Performance**





- Registered growth for the quarter amid automotive demand revival and growth in E-commerce & FMCG.
- Margins have been intact and improved due better revenue realization and cost optimization measures.



## **TCI Seaways Division**



#### **Key Operational Highlights**



7

**Cargo Ships** 



7,650 (6350)

**Containers in operations (Owned)** 

Particulars	Q2 FY21	Q2 FY20	Gr%	H1 FY20	H1 FY19	Gr%
Revenue	873	799	9.3%	1517	1535	-1.2%
EBDITA	244	224	8.9%	372	457	-18.6%
% to Revenue	28.0%	28.1%		24.5%	29.7%	
EBIT	155	145	6.8%	195	302	-35.4%
% to Revenue	17.7%	18.2%		12.8%	19.6%	



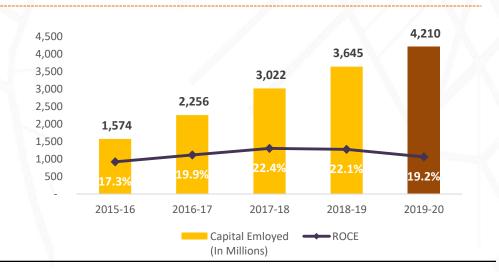
91,880

**Total DWT Capacity** 

- Positive growth over LY even with one ship under dry dock
- High growth in Western sector
  - One new ship deployed in November last year

#### **Annual Financial Performance**





## TCI's Joint Ventures













Revenue

1505 (1890)

147 (258)

1157 (5301)



Y-o-Y Growth

68.7% (-0.1%)

21.8%(372.8%)

-52.2% (13%)



**Capital Employed** 

305 (236)

261 (250)

2354 (2383)



**Key Operational Highlights** 

Operates on assetlight model

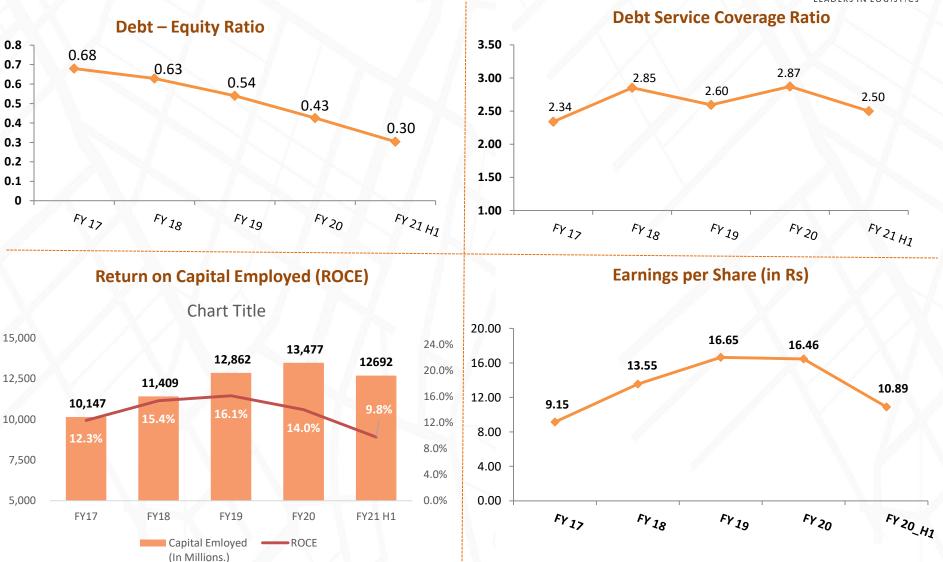
Building upon its capabilities in Chemical Logistics and multimodal integrated logistics solutions

Cold chain services to cater temperature control Warehousing, Primary & secondary distribution requirements.

Focused on automotive logistics

## **Financial Performance**





Ratings: AA (CRISIL-Bankline Credit, upgraded from AA-), A1+ (ICRA-Commercial Paper),

## Standalone Financial Results



Figures in Mn.

**Income Statement** 

**Balance Sheet** 

Particulars (Rs in Cr.)	2019-20	2019-20_H2	2020-21_H2	Particulars (Rs in Mn.)	2019-20	2019-20_H2	2020-21_H2
Freight	22853.6	11364.8	8325.1	1. Non current Assets			
Fieigiit	22033.0	11304.0	0323.1	Property, plant and equipment	7282.2		
Other Sales & Services	2280.0	1038.6	1076.6		234.1		
				Capital work-in-progress	215.8	815.7	286.0
Other Income	282.8	158.8	158.9	Intangible assets	4.5	5.0	33.2
Total Incomo	25416.4	12562.2	0560.6	Investments	888.3		
Total Income	25416.4	12562.2	9560.6	Long term loans and advances	63.3	60.5	34.1
Revenue growth %	-1.68%	3.1%	-23.8%	Other non current assets	458.5	600.6	485.3
november g. c , c				2. Current Assets			
Operating expenses	20271.4	10004.1	7563.1	Inventories	64.9	54.0	64.3
/ \ /	///_		77	Trade Receivables	4544.7	4236.6	3958.0
Other expenses	2527.5	1271.6	970.1	Cash & cash equivalents	178.3	122.1	214.0
Total Expenses	22798.9	11275.7	8533.2	Loans and advances	239.4	228.7	267.6
Total Expenses	22/30.3	112/3./	0333.2	Other current assets	1562.5	1839.2	1524.1
EBITDA	2617.5	1286.5	1027.4	TOTAL	15736.6	15731.7	15157.5
				1. Shareholders Funds		7//	/\/\
EBITDA Margin %	10.3%	10.2%	10.8%	Share Capital	153.7	153.7	153.9
Interest Evnence	323.5	159.4	133.0	Reserves & Surplus	9346.0	8903.7	9791.7
Interest Expense	525.5	133.4	155.0	3. Non Current Liabilities			
Depreciation	776.5	375.9	393.1	Long term Borrowings	1447.7	1443.2	1110.8
Exceptional Item	98.8	98.8	0	Deferred tax Liabilities (net)	297.3	289.2	296.1
PBT	1418.7			Other long term liabilities	19.6	19.4	52.9
PBT Margin %	5.58%			4 Current Lighilities			
				Short term porrowings	2131.3	2346.6	1412.3
Taxes	154.6	22.4	82.9	Trade payables	627.3	689.6	727.2
PAT	1264.1	630.1	418.4	Other current liabilities	1612.3	1832.3	1492.0
170	1202	- 333.1	723	Short term provisions	101.4	54.0	120.3
PAT Margin %	4.9%	5.0%	4.3%	TOTAL	15736.6	15731.7	15157.5

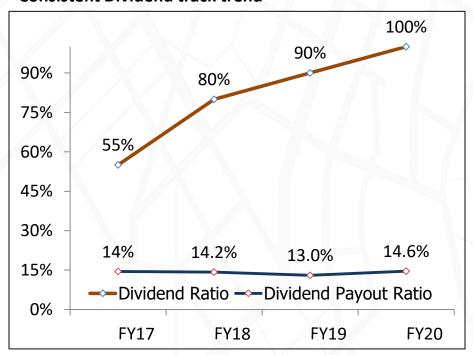
## Market Summary



Market Cap on 30 Sep 20	Rs Mn.	17790
Debt	Rs Mn.	3013
Enterprise Value	Rs Mn.	20608
P/E	Nos	21
EV/EBITDA	Nos	10
52 Week High	Rs/share	312
52 Week Low	Rs/share	121



#### **Consistent Dividend track trend**



	Stock Performan	ce
2001	Initial Investment	18000/- invested in 1000 Equity shares
2006	Share Split	Share Split 5 share of 2/- each for 1 share of 10/-
2011	Demerger of Real Estate Div	Swap ratio one share in TCI developers for 20 shares in TCI
2016	Demerger of XPS Div	Swap Ratio one share in TCI Express for 2 shares in TCI

Dividend Rs 125,575 and Market Value of Investment Rs. 31,80,500 gave 32% CAGR return by Sep '2020.

## Capital Expenditure Plan FY21



Figures in Mn.	Total Actual (FY 2006-07 to 2018-19)	2019-20 Actual	2020-21 Estimated	2020-21 H1
Hub Centers & Small warehouses	4352.4	151.5	350	117.5
Ships	2701.0	509.0	400	0
Containers	676.1	186.7	280	112.1
Trucks & other vehicles	4113.7	240.9	340	65.5
Others (W/H Equip, Wind Energy, IT etc.)	1157.5	25.4	130	2
Total	13000.7	1113.5	1500	297.1

Funding Pattern	Debt	Equity	Internal Accruals	Total
FY 2020-21 Estimated	700	0	800	1500
FY 2019-20 Actual	440	0	674	1114

## **Cautionary Statement**



Statements in this "Presentation" describing the Company's objectives, estimates, expectations or predictions may be "forward looking statements" within the meaning of applicable securities laws and regulations. Actual results could differ materially from those expressed or implied. Important factors that could make a difference to the Company's operations include global and Indian demand supply conditions, cyclical demand and pricing in the Company's principal markets, changes in Government regulations, tax regimes, economic developments within India and other factors. The Company assumes no responsibility to publicly amend, modify or revise any forward looking statement, on the basis of any subsequent development, information or events, or otherwise.

## e-presence



#### Install Us

'Customer App' on Android & iOS



#### Follow Us

https://www.instagram.com/tcilgroup/

#### **TCI Publications**

https://tcil.com/tcil/ publications.html



#### Install Us

Our Blog

'Logistics Focus' on Android & iOS

http://blog.tcil.com/

https://tcil.com/tcil/study-

**Study Reports** 

reports.html



Like Us

#### Follow Us

https://www.youtube.com/c/TCILGroup

https://www.facebook.com/TCI.

TransportCorporationofIndia/



#### **Know About Us**

www.tcil.com





#### Follow Us

https://twitter.com/TCILGroup



#### **Get Linked With Us**

https://www.linkedin. com/company/tci. transportcorporationofindia/



## TCI's health and safety programme

www.tcisafesafar.com

