

SUDARSHAN

Investor Presentation

Q1 FY23

SAFE HARBOR STATEMENT

- This presentation may contain statements which reflect Management's current views and estimates and could be construed as forward-looking statements
- These forward-looking statements involve a number of risks, uncertainties and other factors that could cause actual results to differ materially from those suggested by the forward-looking statements
- These risks and uncertainties include, but are not limited to our exposure to changes in general economic conditions, market, Foreign currency and other risks, changes in government policies/regulations, tax regimes as also technological changes
- The company assumes no responsibility to publicly amend, modify or revise any forward-looking statements,
 on the basis of subsequent development, information or events or otherwise





Our Company at Glance

We are a leading world-class color solutions provider with a focus on exceptional and sustainable results



CONSOLIDATED REVENUES

~\$295 Mn (FY22)



INFRASTRUCTURE

2 Manufacturing plants in Mahad & Roha and a dedicated R&D center in the outskirts of Pune



PEOPLE

50+ sales team 60+ channel partners 2,000+ global workforce



BUSINESS FOCUS

Pigment
Focus. Don't compete
with customers



GEOGRAPHIC REACH

Largest pigment producer in India.
Exports to 85+ countries

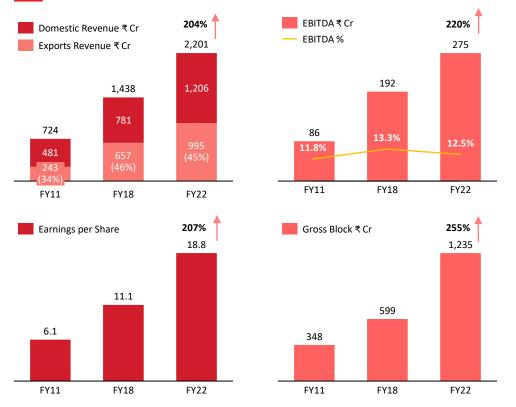


Our Global Presence

We Export to 85+ countries with 50+ sales members



A journey towards a leading world class color solutions provider



A Consistent performance with Sales and Operating profit growing at a CAGR of 11% despite exiting some of the businesses

FY11	FY22
Pigment, Agro Chemical,	A pure play Pigment
Masterbatch businesses	focus
Amongst top 20 pigment	3 rd largest pigment
player	producer globally
Domestic market share	Domestic market share
estimate ~ @ 30%	estimate ~ @ 35%
R&D lab: India	R&D labs: India &
N&D lab. IIIula	Germany
Organic and Inorganic	Development & strong
pigments with revenues	growth of High
largely from Azo and	Performance and
Phthalo pigments	Cosmetics product range
Renewable energy: 0%	Renewable energy: ~30%

Revenue includes Revenue from Operations and Other operating income | EBITDA as percent to Total Income from operations (excluding other income) | EPS is calculated excluding profit/loss from exceptional and extraordinary items | Gross block excluding CWIP at end of period



Pigments Application - a global \$8.6bn market opportunity

We are uniquely placed to offer a comprehensive range high performance and speciality pigments

COATINGS



High performance and special effect for the coating industry

Our key focus area with targeted significant growth in the automotive and decorative segments

PLASTICS



A pallete with a wide spectrum of colors and performance for plastic applications

Leadership position in plastics segment in multiple geographies; attributed to our detailed know-how of the industry

INKS



General purpose and high performance pigments for inks

Focus on niche applications in the ink industry with necessary expertise in offset and liquid ink segments

COSMETICS



Effect pigments for cosmetics & personal care applications

An important growth area for Sudarshan; we continue building capabilities in end application



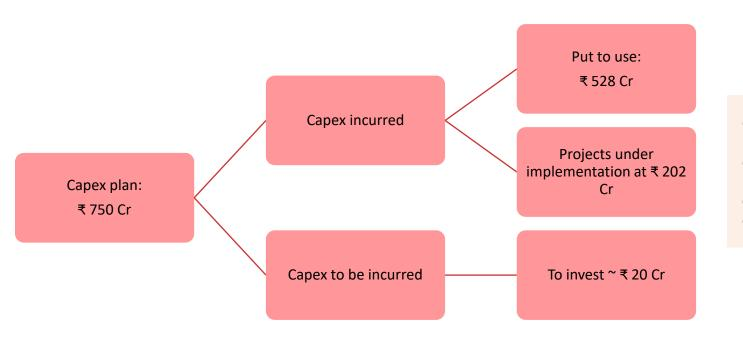
Pigment Industry View

- Input costs continue at an elevated level across multiple intermediates
- Sharp increase in energy costs
- Logistics disruptions continuing leading to cost escalations and tight container availability
- Geo-political risk continues which is impacting demand across major economies
- High inflationary environment leading to volume shrinkage across the globe
- China lockdown has impacted the demand





Investing for growth of our Pigment business



Capex overall revenue potential estimated at ~ ₹ 1,500 Cr at full capacity ramp up over three years



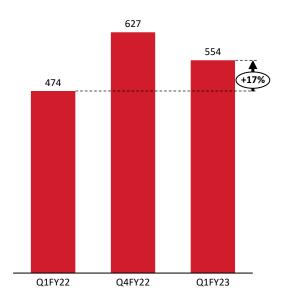


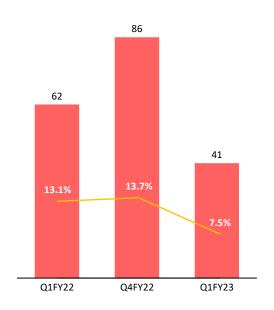
Quarterly Performance Highlights - Consolidated Financials

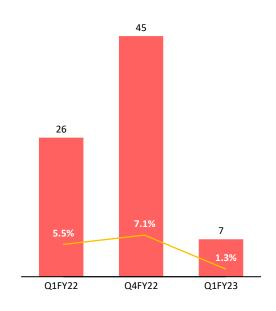
Income from Operations (In ₹ Cr)

EBITDA* (In ₹ Cr & Margin%)

PAT (In ₹ Cr & Margin%)



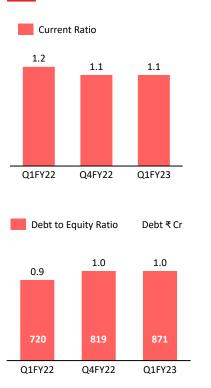


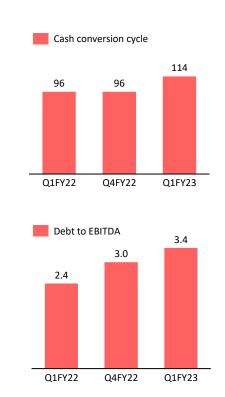


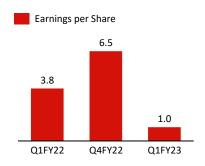


^{*} EBITDA as percent to Total Income from operations (excluding other income)

Quarterly Performance Highlights - Key Ratios







EPS is not annualised

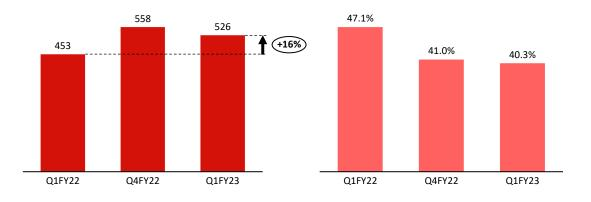


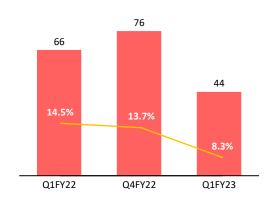
Quarterly Performance Highlights - Pigment Business

Income from Operations (In ₹ Cr)

Gross margin %

EBITDA* (In ₹ Cr & Margin%)



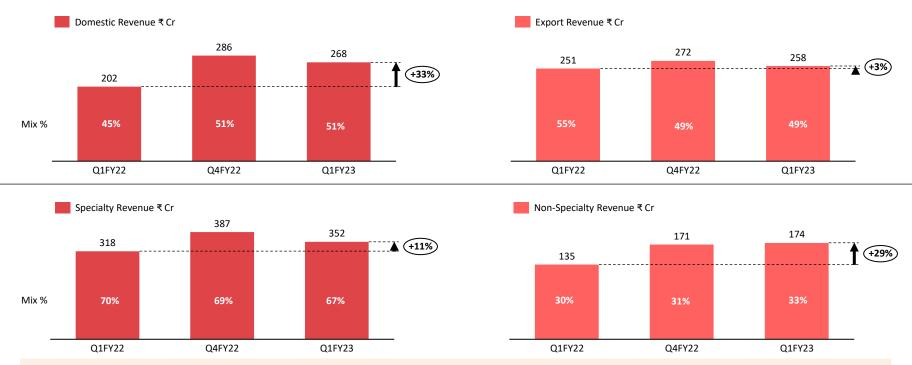


- > Subdued demand across geographies and segments resulting in pricing pressure
- > Impacts due to coal and logistics cost escalation continuing



^{*} EBITDA as percent to Total Income from operations (excluding other income)

Quarterly Performance Highlights - Pigment Business



- > Buying decisions deferment by domestic customers due to volatility in overall prices
- > Export demand is subdued due to geo-political scenario and tightening monetary policy

Revenue includes Revenue from Operations and Other operating income of Pigment business





Business Outlook - FY23 and beyond

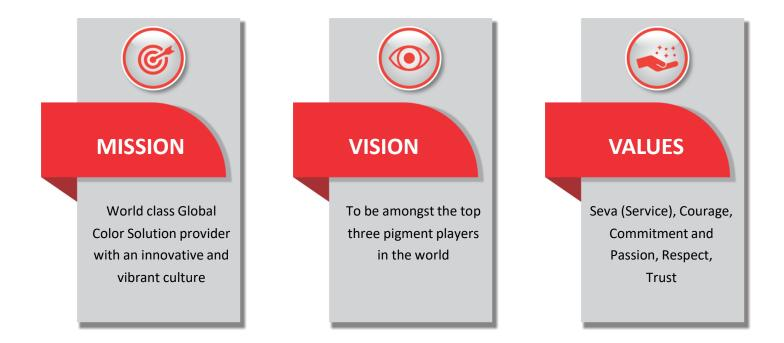
Capex program to drive future growth and bring in EBITDA improvement	Business mix change to continue	Efficiency and continuous improvement focus
 Gradual sales ramp-up of new Capex's expected to drive growth New businesses to move into plant commissioning and sales ramp up phase Commencing execution of cost improvement and value chain integration projects 	 Expanding product portfolio to build globally competitive and comprehensive range Deeper penetration in select International geographies 	 Building one of the most efficient chemical complexes in India and globally, with strong focus on EHS and sustainability Focus on controlling net working capital and inventories to optimize cash conversion cycle
Focus to improve	Return on Capital Employed will continue	e as a key initiative





Our Vision, Mission & Values

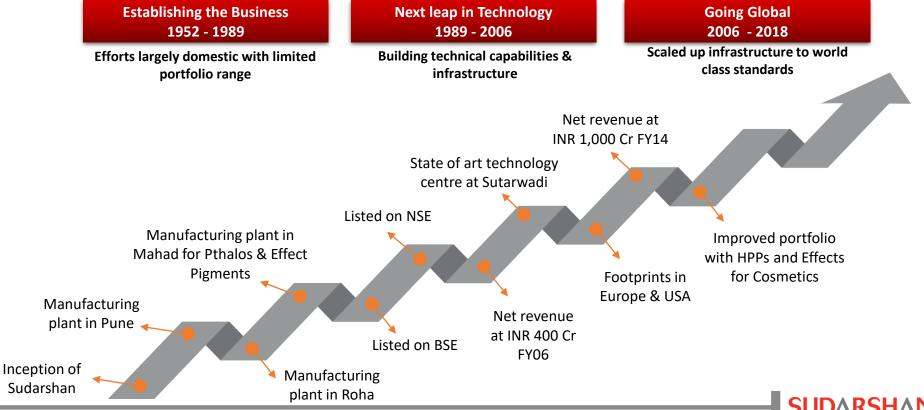
Our growth is fueled by an immense drive to be a leading player in our field





Our Journey

Evolution of Sudarshan from a local player to a global player is result of a well crafted strategy



Our Governance Structure - Board Of Directors

Mr. Pradeep Rathi
(Chairman)

Mr. Rajesh Rathi
(Managing Director)

Mr. Ashish Vij (Whole Time Director)

Mr. D. N. Damania (Non-Executive, Independent Director) Mr. S. Padmanabhan (Non- Executive, Independent Director) Mrs. Shubhalakshmi A. Panse (Non-Executive, Independent Director)

Mr. Naresh T. Raisinghani (Non-Executive, Independent Director)

Mr. Sanjay K. Asher (Non-Executive, Independent Director) Mr. Anuj N. Rathi (Non-Executive, Non-Independent Director)

Mrs. Rati F. Forbes (Non-Executive, Independent Director) **Dr. Deepak Parikh** (Non-Executive, Independent Director)



Our Products Portfolio

Organic Pigments

Azo
Phthalos
HPPs
Dispersions

Coloured material made of organic compound with pigment properties. Commonly used for Coatings, plastics, Inks & Textile applications

Inorganic Pigments

Chromes
Cadmiums
Iron Oxides

Made up of mineral compounds. Are mainly oxides, sulphides of one or more than one metals. Used for plastics and industrial coatings

Effect Pigments

Mica base for industrial and cosmetics

Pigments with mica base and coated with oxides to give shimmer and glow. Mainly used in plastics, automotive coatings, cosmetics applications



The Pigment Approval Cycle

Approval cycle for pigment sales varies across products and Sudarshan Chemicals is well placed in this regard

COATINGS



Coatings remains a prominent focus area with Automotive and Decorative being the key segments

Automotive: 1 to 5 years

Decorative: 6 months to 1

year

PLASTICS



Market leaders in multiple geographies offering wider spectrum of colours and pigment grades.

Plastics: 3 to 6 months

INKS



Focus on niche applications like liquid inks to build competency and strong market share

Inks: ~ 1 month

COSMETICS



Proven track record with significant growth for Sudarshan's progress

Cosmetics: 1 to 2 years



Our Technical Capability

PEOPLE

- 100+ Scientists & Technical resources
- Global experts' panel for competency enhancement
- Analytical & Application Lab experts

INFRASTRUCTURE

- Dedicated site for R&D with investments > USD 10Mn
- State of art equipment for characterization and composition analysis
- Ability to handle crystal modification & surface treatments
- Ability to ensure reproducibility in end application

PROCESS

- Stage Gate Process
- DOE approach to solutions
















Our Infrastructure









SCIL is focused on building capabilities across research, development & technical service.

Manufacturing Site: Roha

Built in 1973; 1100+ trained team members.

Products Manufactured: AZO, HPP, Effect Pigments, Dispersions





Manufacturing Site: Mahad

Built in 1993; 500+ trained team members.

Products Manufactured: B&G, HPP, Effect Pigments



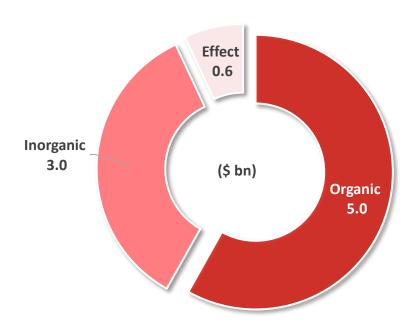


Our Manufacturing Plants with Modern Water Treatment Facility and Certified by BSC and having won Sword of Honour for Safety



Global Pigments Market Overview

Global Colour Pigment Market* - Relevant to Sudarshan



- Our estimate of the Global Colour Pigments Market is ~\$
 10B, market opportunities open to Sudarshan are ~\$ 8.6B.
- Global Organic Pigment market is expected to grow at ~3%
 CAGR over the next 5 years.
- o India is set for strong, sustainable growth in pigment manufacturing with substantial export opportunities.
- Sudarshan is well placed to expand market share for all its applications.
- We expect this strong growth to come from our coatings, inks, plastics and cosmetics segments.

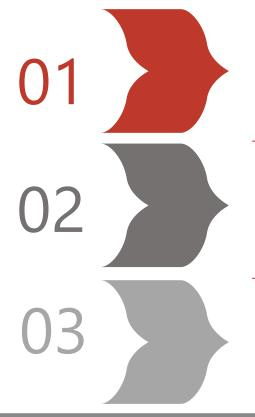


^{*} Excludes Black, White and Metallic Pigments.

Based on internal Pigment industry study and various market research reports

Our Pillars Of Growth

We believe Growth will come from a focused approach to broaden product portfolio and renewed application focus



Product Portfolio

- Enhance Product Portfolio across
- Organic (especially HPPs and Inks)
- Inorganic HPPs
- Effect Pigments
- Solvent Dyes

Application Focus

- Continued focus on decorative coatings and plastics
- Additional focus on automotive coatings, industrial effects & cosmetics

Geographic Presence

Expand global footprint to newer geographies, and gain market shares in US, EU and China



Building Capabilities

We focus on building capabilities across functions to achieve our vision



STRENGTHEN R&D

Faster launch of new and innovative products, faster turnaround time on technical issues.



MANUFACTURING & OPERATIONS EXCELLENCE

Lean & Six Sigma, Capex expansion, strengthening supply chain



COMMERCIAL EXCELLENCE

Improving reach, channel management and customer experience



ENVIRONMENT SUSTAINABILITY

Best in class safety practices, continued efforts towards sustainable energy sources such as solar, windmill etc.



Our Competitive Advantage

We achieve excellent product and process reliability

Product Consistency & Process Control

800+ tests 4000+ specifications Reliable technical information

Laboratories certified by the National Accreditation Board for Testing & Calibration Laboratories **Reliable Service**

Recognized for operational excellence in Supply Chain Management

Environment & Occupational Health

Ensure safety of our plant operatives

Our Certifications

ISO 9001 Six Sigma Oliver Wight Class
A Certificate

ISO 17025:2001

ISO 14001
OHSAS 18001
British Safety Council
5 Star Rating Sword of
Honour



Empowering our society and safeguarding our environment

"SUDHA" (Sudarshan's Holistic Aspiration)

Women Empowerment

1,000+ women

8+ villages

Livelihood initiatives through Paper Bags making projects, Stitching Projects

Health and Community Development

20 Asha Workers (Health Workers) working in 22 villages

Distribution of water purifiers to 38+ rural schools

Clean and safe drinking water facilities to 38+ rural schools

Sanitary Napkins Vending machines in 4 Girls schools

Education

The J. M. Rathi High School provides education to over 2,000 students

Providing education to 376 children in Pune Slum area

Digitalization of 28 rural schools

Environment

Waste Management – Working with 4,000+ families and 9 villages

Our EHS initiatives

Effluent Treatment

Our state of the art effluent treatment facilities and the standards of operation are recognized throughout the region as most stringent

Co-Gen Facility (Steam & power co-generation plant)

Estimated CO2 emission reduction approx. 480,000 Kg/Day

Suspended Particulate matter less than 50mg/Nm3

Uninterrupted power supply to process consistent quality of product

High efficiency will result in less fuel consumption

Wealth Out of Waste

Reduction in green house gases due to installation of Anaerobic Hybrid
Reactor

Installed both primary and secondary sludge where secondary sludge is used in cogen plant as a fuel

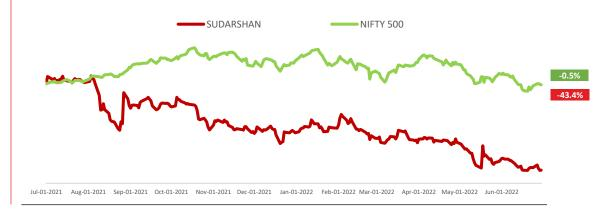
Sudarshan Received Global CSR Award 2020 in Platinum Category for an outstanding achievement in implementing CSR Programme for strengthening core business with Social Commitment



Shareholder Information

Share Information (as at 30 th June 2022)		
NSE Ticker	SUDARSCHEM	
BSE Ticker	506655	
Market Cap (INR mn)	29,020	
% free-float	64.18%	
Free-float market cap	18,624	
Shares Outstanding	6,92,27,250	
3M ADTV (Shares)	2,00,842	
3M ADTV (INR mn)	96.37	
Industry	Specialty Chemicals	

Shareholding Pattern (as at 30 th June 2022)		
Promoters	35.82%	
FIIs and FPIs	6.03%	
Mutual Funds	10.72%	
Others	47.43%	





Awards And Accolades



Brands of Maharashtra



Mahatma Awards 2021 in CSR Excellence



Global CSR Award 2020 Platinum Category



HR Excellence Award 2018
1st in Chemicals & Fertilizer
Sector



Global Clean Village Award -Energy & Environment foundation



Global WasteMet Award 2018
- Gold Category



DMAI Award for Energy Conservation Initiative 2017-18



'Dream Company to Work For' in Chemical Sector World HRD Congress 2017



THANK YOU

Investor Relations at Sudarshan:

Mr. Mandar M. Velankar +91 20 6828 1200 investorrelations@sudarshan.com

CIN: L24119PN1951PLC008409 www.sudarshan.com

Sudarshan Chemical Industries Limited 162 Wellesley Road, Pune, Maharashtra - 411001

