

An ISO 9001 Company

28th May 2022

National Stock Exchange of India Limited Exchange Plaza, Plot No. C/1, G Block, Bandra Kurla Complex, Bandra (E), Mumbai – 400 051 ___ NSE Symbol: WABAG BSE Limited, Floor 25, P J Towers, Dalal Street, Mumbai – 400 001

BSE Scrip Code: 533269

Dear Sir / Madam,

Sub: <u>Presentation on Audited Financial Results for the quarter & year ended 31st March 2022</u>

Pursuant to Regulation 30 of SEBI (Listing Obligations & Disclosure Requirements) Regulations 2015 ("SEBI Regulations"), please find enclosed a presentation on the Audited Financial Results of the Company for the quarter & year ended 31st March 2022 made to Investors/ Analysts.

The aforesaid presentation is also being hosted on the website of the Company, www.wabag.com in accordance with Regulation 46 of the SEBI Regulations.

Kindly take on record the same.

Thanking you,

For VA TECH WABAG LIMITED

R SWAMINATHAN

COMPANY SECRETARY & COMPLIANCE OFFICER

Membership No: A17696

Sustainable solutions, for a better life



No.17, 200 Feet Thoraipakkam - Pallavaram Main Road, Sunnambu Kolathur, Chennai - 600 117, India. Board:+91-44-6123 2323 Fax:+91-44-6123 2324

Email:wabag@wabag.in Web:www.wabag.com





VA TECH WABAG LTD

Results Update Presentation FY 2021 - 22



LIVES
ENGINEERING

CROWTH

Safe Harbour

- This presentation and the accompanying slides (the "Presentation"), which have been prepared by VA TECH WABAG LIMITED (the "Company"), have been prepared solely for information purposes and do not constitute any offer, recommendation or invitation to purchase or subscribe for any securities, and shall not form the basis or be relied on in connection with any contract or binding commitment whatsoever. No offering of securities of the Company will be made except by means of a statutory offering document containing detailed information about the Company.
- This Presentation has been prepared by the Company based on information and data which the Company considers reliable, but the Company makes no representation or warranty, express or implied, whatsoever, and no reliance shall be placed on, the truth, accuracy, completeness, fairness and reasonableness of the contents of this Presentation. This Presentation may not be all inclusive and may not contain all of the information that you may consider material. Any liability in respect of the contents of, or any omission from, this Presentation is expressly excluded.
- This presentation contains certain forward looking statements concerning the Company's future business prospects and business profitability, which are subject to a number of risks and uncertainties and the actual results could materially differ from those in such forward looking statements. The risks and uncertainties relating to these statements include, but are not limited to, risks and uncertainties regarding fluctuations in earnings, our ability to manage growth, competition (both domestic and international), economic growth in India and abroad, ability to attract and retain highly skilled professionals, time and cost over runs on contracts, our ability to manage our international operations, government policies and actions regulations, interest and other fiscal costs generally prevailing in the economy. The company does not undertake to make any announcement in case any of these forward looking statements become materially incorrect in future or update any forward looking statements made from time to time by or on behalf of the company.





Complete Water Treatment Solution Provider...

Pure Play Indian Multinational Water Technology player





TECHNOLOGY FOCUS

- ✓ 90+ IP Rights developed in-house for water treatment technology solutions
- ✓ 3 Global R&D centres in Vienna, Winterthur and Chennai
- ✓ National Water Awards 2019 for 'Best Research / Innovation / Adaptation of New Technology for Water Conservation' by Ministry of Jal Shakti, India



GLOCAL DELIVERY

- ✓ Presence in 25+ countries with a strong execution track record of over 1,400 Plants since 1995
- World class technology at competitive pricing;
 Focussed on projects funded by Central Govt., Multi Lateral Funds and G2G
 Funding
- ✓ Ranked 4th Globally by GWI for ensuring water and sanitation for over 71 Mn people



EP SPECIALIST

- ✓ Core expertise focused on Engineering and Procurement activities; Civil activities outsourced
- ✓ Focus on 'Advanced technology, Value-Added & High Margin' projects
- Enables to remain asset light
- ✓ Marquee and award winning references in Effluent Treatment, Recycle & Reuse, Desalination



PRAGMATIC LEADERSHIP

- ✓ Professional management with average 30 years experience in the sector
- ✓ Independent Board of Directors comprising industry stalwarts with diverse experience
- ✓ Promoter recognised among TOP 20
 Transformative Water Leaders, among TOP 3
 Global Water Leaders and Global Asian of the year 21-22







ESG focused - Sustainable & Responsible Business Practices



Environment

Providing Safe Potable Water through our WTPs & Desalination facilities

Ensuring healthy ecosystem though our Wastewater Treatment & Water Recycle Facilities

Reducing Carbon footprint by generating Green Energy



Social

Employing & training 1500+ Water Professionals across the globe

Implemented 22 CSR
Projects with sectoral focus
on Water, Sanitation and
Skill Development

Created over 17,000 Green Jobs



Governance

Water & Environment integrated in strategic business plan

Alignment to UN SDG 6 (Clean Water & Sanitation for all)

Board level oversight on Water Related Issues through Executive Committee





Corporate Social Responsibility has been our focus....







Total Water Management = Wabag

WABAG's Contribution to Water & Environment over last 2.5 decades


26.5 million m³

27 million m³

2.5 million m³

1.2 million m³

39 MW



Clean Water per day



Wastewater treated per day



Recycled Water per day



Desalinated Water per day



Green Energy per day



People welfare has been our priority....







Index



Key Highlights FY 21 - 22



Quarterly Performance & Business Updates



Order Book Analysis





Key Highlights FY 22



Highlights – FY 22

Wabag continues its "Profitable Growth" journey.....

- Consolidated Total Income of Rs. 30,117 Million
- Consolidated PAT of Rs. 1,319 Million; YoY up by 20%
- Order book of over Rs. 100 Billion including Framework contracts; ~ 3x revenue visibility

Cash and Working Capital focus remains intact.....

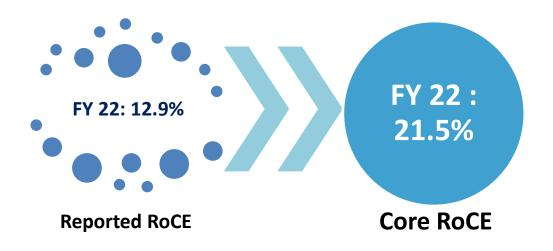
- Another consecutive year of positive operational cash flow generation of Rs. 112 Million on Consolidated basis; Group continues its turnaround from Net Debt to Net Cash of Rs. 96 Million
- **Net Working Capital improves** to 87 days; 10% reduction YoY; **Current Trade Receivables** remains flat despite higher sales YoY

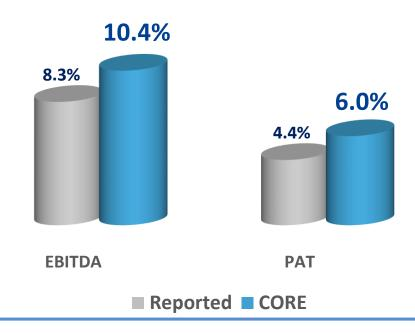
Awards & Recognition

- Mr. Rajiv Mittal recognized as "Global Asian of the Year 2021-22" by Asia One Magazine for his 3 decades of dedication to the water industry.
- Water Digest Water Awards: "Desalination Project of the Year" 30 MLD SWRO plant for Mangalore Refinery and "Best Water Management – Private Sector" - One City One Operator Initiative at Agra and Ghaziabad, India



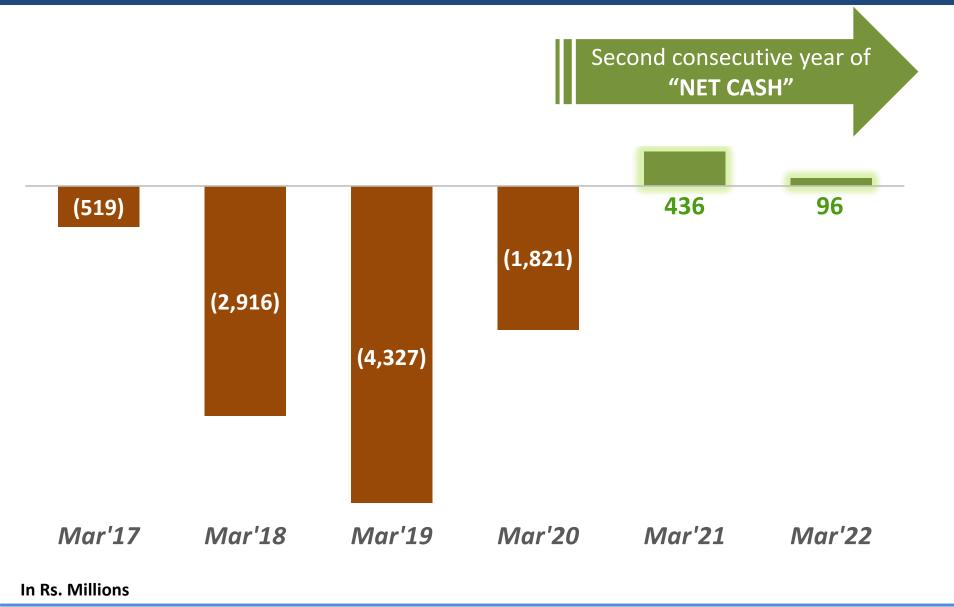
Robust Core Performance







Group continues of Net Cash Positive path...







Highlights – FY 22

Profitable Growth Continues...

- Order Book of over Rs. 100 Bn including framework orders
- Order Intake of over Rs. 36 Bn
- Consolidated Income at Rs. 30 Bn

 YoY 6% ↑
- Consolidated EBITDA of Rs. 2.48 Bn

 YoY 14% ↑
- Consolidated PAT of Rs. 1.32 Bn

 YoY 20% ↑



Altena WWTP, Germany



Business Performance



RESULTS OVERVIEW – Consolidated Profit and Loss

Rs. Millions	Q4 FY 22	Q4 FY 21	YOY %	FY 22	FY 21	YOY %
Total Income	9,015	10,008	(9.9%)	30,117	28,427	6.0%
Revenue from operations	8,919	9,993	(10.7%)	29,793	28,345	5.1%
Cost of Sales	6,830	7,991	(14.5%)	23,057	22,331	3.3%
Total Cost of Operations (TCO)	1,358	1,237	9.8%	4,253	3,827	11.1%
EBITDA	731	764	(4.4%)	2,483	2,188	13.5%
EBITDA margin	8.2%	7.6%		8.3%	7.7%	
Net Interest Cost	94	40	135.4%	299	284	5.4%
Dividend Income	-	-	-	(70)	-	-
Bank Charges	137	166	(17.8%)	514	537	(4.3%)
Gain on Sale/liq. of inv.	(77)	-	-	(77)	-	-
Depreciation & Amortization	25	27	(6.3%)	101	121	(16.5%)
Tax	105	107	(2.1%)	363	295	23.3%
Share of Profits from Associates / MI (Net)	17	42	(60.1%)	(33)	150	(122.0%)
Profit After Tax (Owners)	463	465	(0.4%)	1,319	1,101	19.8%
PAT margin	5.2%	4.7%		4.4%	3.9%	

- Profitable growth
 driven by project mix of
 Industrial &
 International orders
 and execution pace
- Improved Margin
 profile despite cost
 headwinds
- Continued cash focus
 ensured that net
 interest cost and bank
 charges stays under
 control despite topline
 growth





RESULTS OVERVIEW – Standalone Profit and Loss

Rs. Millions	Q4 FY 22	Q4 FY 21	YOY %	FY 22	FY 21	YOY %
Total Income	6,655	7,011	(5.1%)	21,709	18,529	17.16%
Revenue from Operations	6,531	6,997	(6.7%)	21,426	18,431	16.25%
Cost of Sales	5,093	5,663	(10.1)%	16,994	14,508	17.1%
Total Cost of Operations (TCO)	809	718	12.7%	2,513	2,229	12.7%
EBITDA	629	616	2.1%	1,919	1,695	13.3%
EBITDA margin	9.6%	8.8%		9.0%	9.2%	
Net Interest Cost	89	52	72.3%	292	276	5.9%
Dividend Income	-	-	~	(62)	(40)	55.0%
Bank Charges	105	109	(3.9%)	415	420	(1.2%)
Depreciation & Amortization	13	15	(11.3%)	53	61	(12.2%)
Tax	101	112	(10.3%)	299	248	20.6%
Profit After Tax	321	328	(2.1%)	922	730	26.3%
PAT margin	4.9%	4.7%		4.3%	4.0%	

- Execution momentum carried forward through the year resulting in Topline Growth
- Quality of orders
 especially the
 industrial and
 Engineering &
 Procurement ('EP')
 orders, helped to
 speed up execution
- Finance cost remains flat despite higher revenues





RESULTS OVERVIEW – Balance Sheet

De Millione	Consol	idated	Stand	alone
Rs. Millions	Mar'22	Mar'21	Mar'22	Mar'21
Total Equity (Net Worth)	15,259	13,963	12,603	11,679
Non-Current Liabilities	3,071	3,997	2,801	3,518
Trade Payables	9,853	10,777	7,764	8,210
Short Term Borrowings	3,349	2,175	3,251	2,096
Other Current Liabilities	8,491	10,700	4,465	5,866
Total Equity & Liabilities	40,023	41,612	30,884	31,370
Fixed Assets	800	863	632	683
Other Non-Current Assets	9,586	7,701	8,327	6,690
Trade Receivables	13,255	13,496	11,900	12,819
Cash & Bank Balances	4,286	3,713	2,150	2,170
Other Current Assets	12,096	15,839	7,875	9,008
Total Assets	40,023	41,612	30,884	31,370

- Trade receivables
 remain flat despite
 higher sales; better
 billing and collection
 turnover
- Deployment of resources for faster execution, resulted in Lower Trade payables
- driving consecutive
 years of Net cash
 positive status and
 improved Net
 working capital



RESULTS OVERVIEW - Cash Flow Statement

	FY 22			
Rs. Millions	Consolidated	Standalone		
Net cash generated from/(used in) operations	116	(384)		
Net cash generated from/(used) in investing activities	(340)	(398)		
Net cash generated from financing activities	446	482		
Cash and cash equivalents at the end	3,210	1,448		

- Focus on project
 execution ensured
 Positive Group
 operational cash-flow
 - includes investment into KMDA, Howrah HAM Project as per concession requirements





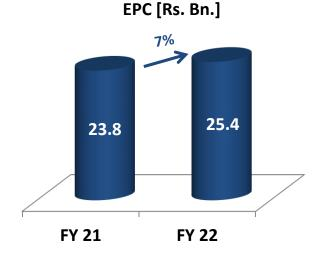
Order Book Analysis

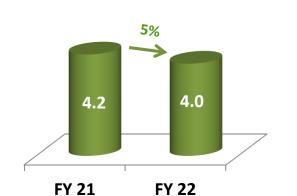


Revenue Breakup – FY 22

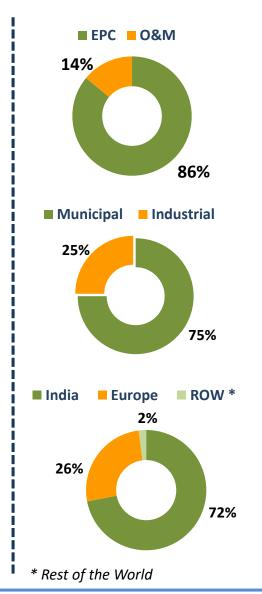
Rs. Millions	EPC		O&M		Total
	Municipal	Industrial	Municipal	Industrial	
Wabag India #	11,799	6,509	2.449	313	21,070
Wabag Overseas	6,821	328	1,143	101	8,393
Total	18,620	6,837	3,592	414	29,463

Including HAM SPVs





O&M [Rs. Bn.]







Key Projects Contributing to Revenue – FY 22

Project Details	Revenue recognized [Rs. Mn]
■ Expansion SWTP 9, Jubail, KSA – STP	2,751
■ Jeddah Airport, KSA – STP	2,159
■ 50 MLD Zarat, Tunisia – Desal	2,031
AGCC, Russia - Integrated Industrial ETP	1,692
JAJMAU, Kanpur – CETP	1,259
MRPL, Karnataka – Desal	1,127
KMDA, Howrah - STP	1,075
■ South Doha, Qatar – STP	991
UPJN, O&M of Agra & Ghaziabad	968
■ Dangote, Nigeria - ETP & RWTP	837





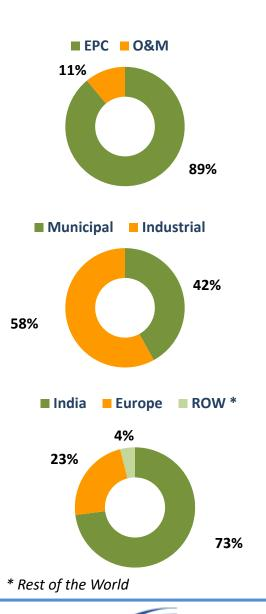
Order Intake Breakup

Rs. Millions	EPC		08	Total	
	Municipal	Industrial	Municipal	Industrial	
Wabag India#	2,992	20,808	2764	180	26,744
Wabag Overseas	8,603	185	884	60	9,732
Total	11,595	20,993	3,648	240	36,476

Including HAM SPVs

Key Orders Received	Order Value (Rs. Mn.)
Ghaziabad – TTRO, India	5,940*
Abu Henes – WWTP, Egypt	778

^{*} Incl. Taxes

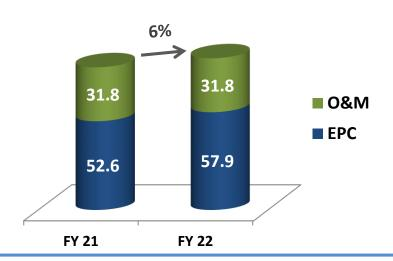


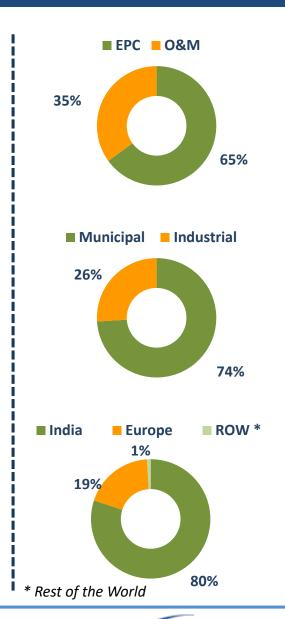


Order Book Composition

Rs. Millions	EPC		08	Total	
	Municipal	Industrial	Municipal	Industrial	
Wabag India #	20,143	20,931	28,011	1,308	70,393
Wabag Overseas	16,539	318	1,544	969	19,370
Framework Contracts					11,307
Total	36,682	21,249	29,555	2,277	101,070

Includes HAM SPVs









Order Book of Rs. 89.8 Bn & Framework Contracts of Rs. 11.3 Bn

Key Contracts in Orderbook

Project Details	Amt [Rs. Mn]
■ UPJN, O&M of Agra & Ghaziabad	15,082
 AGCC, Russia - Integrated Industrial ETP 	10,805
■ BUIDCO, Digha & Kankarbagh – STP & Network	8,138
Hassyan Utico SWRO	7,309
■ GNN, Ghaziabad – TTRO	5,301
■ KMDA, Howrah – STP	2,813
 Jeddah Airport, KSA – STP 	2,523
JAJMAU, Kanpur – CETP	2,439
■ Koyambedu O&M, Chennai – TTRO	1,903
■ Ipsach Biel SWW, Switzerland – WTP	1,825
 Water Supply System, Bhagalpur, India – WTP & Network 	1,590

Key Framework Contracts *

- Libya STP of Rs. 6,114 Mn
- Bomba MED, Libya of Rs. 5,193 Mn





^{*} Contracts wherein Advance Monies / LC awaited, hence not taken in Order Book

Awards and Accolades



Year 2022

Global Asian of the Year 2021-22



Mr Rajiv Mittal (Chairman & MD - VA Tech WABAG) has been recognized as "Global Asian of the Year 2021-22" by Asia One Magazine for his 3 decades of dedication to the water industry.

Water Digest Water Awards



WABAG was conferred with "Desalination Project of the Year" for our 30 MLD SWRO plant for Mangalore Refinery and "Best Water Management – Private Sector" for our One City One Operator Initiative at Agra and Ghaziabad, UP







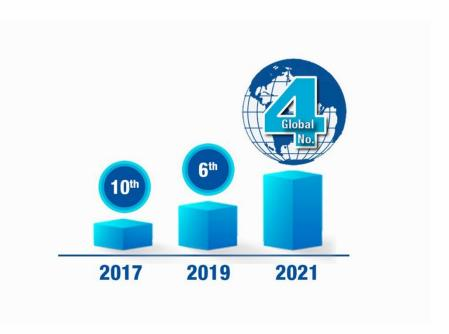
Year 2021

Environment Health Safety (EHS) Excellence Awards



Received 4 Prestigious Recognitions at the Environment Health Safety (EHS) Excellence Awards organized by Confederation of Indian Industry (CII) South Zone

World's Top 50 Private Water Operators



WABAG ranked 4th globally by GWI for ensuring safe & clean drinking water and sanitation for over 71 million people across the globe





Year 2020

Global Water Awards 2020



Distinction Award under "Wastewater Project of the Year" from the Global Water Intelligence for our Koyambedu TTRO Plant, Chennai


National Water Awards 2019





National Water Awards 2019 for 'Best Research /
Innovation / Adaptation of New Technology for
Water Conservation'

Global Water Awards 2020



Highly Commended Award under "Industrial Project of the Year" from the Global Water Intelligence for our Petronas IETP, Malaysia

Water Digest Awards 2019 - 20



Bestowed with 'Best Water Treatment Project – Industrial' & 'Excellence Award for Best CSR in Water Sector' at the Water Digest Water Awards 2019-20







Year 2019

World's top 50 private water operators



WABAG ranked 6th globally among the "World's top 50 private water operators" by Global Water Intelligence

IDA World Congress Awards 2019



Received the "Most Innovative Company" award at the International Desalination Association World Congress 2019

Dun & Bradstreet Infra Award 2019



Honoured with the Dun & Bradstreet Infra Award 2019 for the 140 MLD Dinapur WWTP, Varanasi

Global Water Awards 2019



Distinction Award under "Wastewater Project of the Year for our AMAS WWTP, Bahrain

Water Digest Water Awards 2019



"Best Water Treatment Project - Industrial" at the Water Digest Water Awards 2018-19







Year 2018

Water Management Excellence Awards 2018



Water Management Excellence Award for "Outstanding Contribution in Water Efficiency & Conservation" by ASSOCHAM

Water Digest Water Awards 2018



"Best Water Treatment Project - Industrial" at the Water Digest Water Awards 2018-19

Year 2017

Top 10 Global Water Companies



Ranked among the Top 10 Global Water Companies by GWI for serving over 20 million people globally

Dun & Bradstreet Infra Award 2017



Honoured with the Dun & Bradstreet Infra
Award 2018 for the K&C Valley WWTP, Bengaluru







Year 2016

Global Water Awards 2016




Highly Commended Award under "Water Company of the Year"

Dun & Bradstreet Infra Award 2016



Best Infra Project Award for 100 MLD Nemmeli SWRO Desalination Plant

Global Water Awards 2016



Highly Commended Award under "Industrial project of the Year" for our Dahej Effluent

Treatment Plant, India

Year 2015

Global Water Award 2015



"Industrial Water Project of the Year" for Ujams Industrial Water Reclamation Plant, Namibia

Year 2014

Global Water Award 2014



Distinction Award for "Water Company of the Year"









For further information, please contact

Company:	Investor Relations Advisors :
VA Tech Wabag Ltd. CIN - L45205TN1995PLC030231	Stellar IR Advisors Pvt. Ltd. CIN - U74900MH2014PTC259212
Mr. Skandaprasad Seetharaman, Chief Financial Officer investors@wabag.in	Mr. Gaurang Vasani, Managing Director vgaurang@stellar-ir.com
www.wabag.com	www.stellar-ir.com