12th Floor, Krushal Commercial Complex, Above Shoppers Stop, G. M. Road, Chembur (West), Mumbai - 400089. India : 91 22 42463999 : 91 22 25251589 : 61: office@maninfra.com | : www.maninfra.com | : www.facebook.com/maninfra

Date: 30th August, 2021

To,
The Listing Department
National Stock Exchange of India Limited
Exchange Plaza, Bandra Kurla Complex,
Bandra (East), Mumbai – 400 051

To,
The Corporate Relationship Department
BSE Limited
P. J. Towers, Dalal Street,
Mumbai - 400 001

CM Quote: MANINFRA - EQ

Scrip Code: 533169 (MANINFRA)

Dear Sir / Madam,

Sub: Man Infraconstruction Limited-"Investor Presentation - Q1FY22"

Dear Sir/Madam,

Please find attached the "Investor Presentation - Q1FY22" for your information and records. The same shall also be uploaded on the Company's website.

Request you to take the same on your records.

Thanking you,

Yours faithfully,

For Man Infraconstruction Limited

Durgesh Dingankar Company Secretary

Encl.: as above

CIN: L70200MH2002PLC136849





# MAN INFRACONSTRUCTION LIMITED















**August 2021** 

### Safe Harbor





This presentation has been prepared by and is the sole responsibility of **Man Infraconstruction Limited** (the "Company"). By accessing this presentation, you are agreeing to be bound by the trailing restrictions.

This presentation does not constitute or form part of any offer or invitation or inducement to sell or issue, or any solicitation of any offer or recommendation to purchase or subscribe for, any securities of the Company, nor shall it or any part of it or the fact of its distribution form the basis of, or be relied on in connection with, any contract or commitment thereof. In particular, this presentation is not intended to be a prospectus or offer document under the applicable laws of any jurisdiction, including India. No representation or warranty, express or implied, is made as to, and no reliance should be placed on, the fairness, accuracy, completeness or correctness of the information or opinions contained in this presentation. Such information and opinions are in all events not current after the date of this presentation. There is no obligation to update, modify or amend this communication or to otherwise notify the recipient if the information, opinion, projection, forecast or estimate set forth herein, changes or subsequently becomes inaccurate.

Certain statements contained in this presentation that are not statements of historical fact constitute "forward-looking statements." You can generally identify forward-looking statements by terminology such as "aim", "anticipate", "believe", "continue", "could", "estimate", "expect", "intend", "may", "objective", "goal", "plan", "potential", "project", "pursue", "shall", "should", "will", "would", or other words or phrases of similar import. These forward-looking statements involve known and unknown risks, uncertainties, assumptions and other factors that may cause the Company's actual results, performance or achievements to be materially different from any future results, performance or achievements expressed or implied by such forward-looking statements or other projections. Important factors that could cause actual results, performance or achievements to differ materially include, among others: (a) our ability to successfully implement our strategy, (b) our growth and expansion plans, (c) changes in regulatory norms applicable to the Company, (d) technological changes, (e) investment income, (f) cash flow projections, and (g) other risks.

This presentation is for general information purposes only, without regard to any specific objectives, financial situations or informational needs of any particular person. The Company may alter, modify or otherwise change in any manner the content of this presentation, without obligation to notify any person of such change or changes.

### About the Company







50+

Years of building
Infrastructure across the
Country

Years of quality execution and timely delivery of projects

8+

Years of Real Estate

 $\sim 25 Mn. +$ 

Sq. Feet of residential and commercial construction

**Certified Company** 

ISO 9001:2015

ISO 14001:2015

ISO 45001:2018

1,000+

Happy Families across
Projects developed under
Man Infraconstruction
Limited Group

**Credit Rating** 

Long Term Bank Facilities: CARE A: Stable\*

Short Term Bank Facilities: CARE A2+

<sup>\*</sup> Long Term Bank Facilities have been revised from CARE A- Stable and upgraded to CARE A; Stable

### Vision & Mission





VISION

To be a world class infrastructure construction and Real Estate Development company committed to total customer satisfaction and enhancing shareholder's value, by building on our strengths - innovative designs, superlative quality of material, cutting-edge technology, timely completion and demonstrating the highest standards of workmanship.

MISSION

To strengthen our position as a Market Leader in Infrastructure Construction & Real Estate Development Projects

2012

India's fastest-growing mid-sized companies third time in a row\*

Business Excellence Award from Tata Housing

2018

Top Challenger of the Year from Construction World

2014

Outstanding concrete structure of Vidarbha from Ultratech

Best Safety Practices for Godrej Project from National Safety Council

2019

Most promising delivery from Realty Lion



### **Business Verticals**





#### **Real Estate**

~Rs. 4,000 crore of Cumulative sales in last 8 years

Commitment to quality and timely delivery

Partnering with leading architects and consultants

In-house construction capabilities ensuring timely completion and maximizing returns

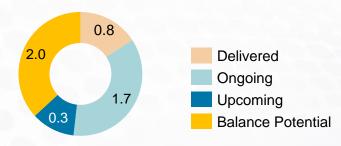
#### ~2 Million

Sq.ft. of Ongoing & Upcoming Real Estate projects

#### 7

Residential Real Estate projects delivered before time

### Real Estate Portfolio (Million Sq.ft.)



#### **EPC Business**

Vast expertise and experience in civil construction of port infrastructure, Residential, Commercial, Industrial & Institutional Buildings

Efficient project monitoring and cost control

Qualified and well-trained team of about 550 employees

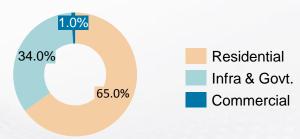
#### ~25 Million

Sq.ft. of Residential & Commercial Building construction executed

#### 7

Private Ports constructed in India (Onshore Infra)

#### Order Book Rs. 722 crore





### Our Journey





1964	1991	1997	2002	2004
Started by Mr. Kishore Shah as a partnership firm engaged in industrial contracting works	Mr. Parag Shah (son of Mr. Kishore Shah) joins the business with professional insights and expertise	Bagged contract for constructing the first international private port in India for P&O Ports (Now DP World) at Nhava Sheva, Navi Mumbai	Man Construction Private Limited was incorporated	Received port infrastructure project for GTI from AP Moller Group, catapulting the company as a key private port contractor in the country



#### Secured two landmark projects executed using MIVAN technology

One of the largest township under Slum Rehab Scheme in Mumbai

Residential complex, 'Orchid Woods' comprising of three towers of 55 storey - One of the tallest structures in western suburbs of Mumbai

Received yet another port infrastructure project for execution Reclamation Work for ICTT Vallarpadam, Kochi – India's 1st Transshipment terminal

Now associated with 5 major ports in India

Awarded the prestigious Government residential project by Pimpri Chinchwad Municipal Corporation under EWS scheme (113 buildings built) Entered the capital markets with an IPO and were subsequently listed on the NSE and the BSE in March 2010; IPO was oversubscribed by over 60 times Ventured into Real Estate
Development with first
Residential Development
project 'Aaradhya Tower' in
Ghatkopar, Mumbai



### Our Journey





2013

2014

2016

2017

2018

Real estate

Mr. Manan Shah (son of Mr. Parag Shah) joins the Company with a passion for

Launched its first mega Real Estate Project 'Atmosphere' in 2014 in partnership with The Wadhwa Group and Chandak Developers



Completed 'Atmosphere' before the scheduled delivery date in 2019

Received large port order worth Rs. 751 crore from BMCT, a wholly owned subsidiary of Port of Singapore Authority (PSA) for execution of Nhava Sheva Terminal 4 - Phase 1 at JNPT, Navi Mumbai



Completed the port work for Nhava Sheva Terminal 4 - Phase 1 in a tight schedule of 24 months

Launched a premium mid-sized **Residential Development project** 'Aaradhya Nine' in Ghatkopar East, Mumbai.

Received an overwhelming response in pre-launch, sold about 60% apartments in pre-launch



Completed 'Aaradhya Nine' before the scheduled delivery date in 2019

Received two work orders worth Rs. 220 crore for constructing residential units under the Pradhan Mantri Awas Yojna (PMAY) **Housing Scheme in** Pune





### Strength of Real Estate Business






Proven track record of quality and timely delivery;

**7** Residential projects delivered - all before the scheduled delivery date

Man Infra (through its SPVs) has invested ~**Rs. 558.5 crores** in own Real Estate Development Projects as on 30<sup>th</sup> June 2021

About **2 million sq. ft.** (Carpet area) of ongoing and upcoming Residential Development Projects.



Joint development model; spreads risk and leverages on partners capabilities as well Capitalizing on Man Infra's execution capabilities leading to better control & margin expansion

Maintain Project Discipline and Tight project monitoring ensuring no cost over runs and margin expansion

Maintain financial discipline with focus on Cash Flow management to manage Project risks and earn high IRR





Sr. No.	Project Name	Name of developing entity	MICL's Stake	Туре	Location	Carpet area (sq ft.)	Area sold as on 30.06.2021 (sq. ft.)	Date of Completion (RERA)	Total Units	Units Sold as on 30.06.2021
1	Aaradhya Eastwind	MICL Developers LLP	99.99%	Residential	Vikhroli, Mumbai	1,02,484	61,075	Sept-22	164	99
2	Aaradhya High Park - Phase 1*	Man Vastucon LLP	99.99%	Total - 4 Residential and 1 Commercial (Aaradhya Primus)	Near Dahisar, Thane	4,20,418	3,81,753	Sept-22	840	781
3	Aaradhya One Earth #	Man Realtors & Holdings P.L.	62.79%	Total - 7 Residential and 1 Commercial (Aaradhya Square)	Ghatkopar, Mumbai	4,54,359	3,21,589	Dec-25	500	361
4	Atmosphere - Phase 2 \$	Atmosphere Realty P.L	17.50%	Total - 3 Residential (Atmosphere O2) and 1 Commercial (The Gateway)	Mulund, Mumbai	7,12,420	3,10,504	Jun-26	1,170	523
5	Insignia ^^	Man Chandak Realty LLP	50%	Residential	Vile Parle, Mumbai	37,040	9,259	Dec-22	46	11
					TOTAL	17,26,721	10,84,180		2,720	1,775

<sup>\* 4</sup> out of 6 towers launched in Phase 1. Further Potential of approximately 15.0 Lakh Sq. Ft. Carpet Area



<sup>#8</sup> out of 9 towers launched till date (1 Commercial tower yet to be launched)

<sup>\$</sup> Further Potential of ~2.4 Lakh Carpet Area

<sup>^</sup> Further Potential of ~2.75 Lakh Carpet Area

# Real Estate – Upcoming Projects





Sr. No.	Project Name	Name of developing entity	MICL's Stake	Туре	Location	~ Carpet area (sq ft.)	Expected Start Date / Date of Completion	Total Units
1	Aaradhya High Park - Phase 1	Man Vastucon LLP	99.99%	2 Residential Towers	Near Dahisar, Thane	2,21,460	Sept-21 / Sept–24	468
2	Aaradhya One Earth	Man Realtors & Holdings P.L.	62.79%	1 Commercial Tower	Ghatkopar, Mumbai	44,000	Dec-22/ Dec-25	14










AMFNITIFS

Aaradhya Primus





















#### AMENITIES

















AMENITIES









Aaradhya Square









AMENITIES

The Gateway









# Real Estate – Completed Projects





Project	Туре	Total Units	No. of Units Sold	Total Carpet Area (sq.ft.)	Carpet Area Sold (sq.ft.)	Completion Date
Atmosphere - Phase 1	Residential	721	716	517,775	512,862	
Aaradhya Nine	Residential	155	155	109,062	109,062	
Aaradhya Residency	Residential	46	46	30,210	30,210	All 7 Dool Fototo
Aaradhya Signature	Residential	27	27	32,590	32,590	All 7 Real Estate Project completed
Aaradhya Saphalya	Residential	5	5	4,244	4,244	well within
Aaradhya Nalanda	Residential	10	10	8,405	8,405	completion time
Aaradhya Tower Reside	Residential	48	48	46,994	46,994	
Completed - Total (B)		1,012	1,007	749,280	744,367	

aaradhya tower





























### Strength of EPC Business









Team Size of about **550 employees**, Qualified and well-trained workforce



Owned Plant & equipment and limited subcontracting result in better execution



Experience in executing high-rise buildings and mass housing developments



Efficient project monitoring and cost control



Commitment to **quality and timely delivery** resulting in repeat business from clients

### Marquee Clientele with excellent client relationships





















































### EPC - Port Infrastructure






#### Constructed the first Private Port of India



Nhava Sheva International Container Terminal

20 Hectares



Bharat Mumbai Container Terminals
Pvt Ltd (BMCT)

#### 90 Hectares



Gateway Terminals India Pvt Ltd (GTI)

29 Hectares



Mundra International Container Terminal (MICT)

#### 23 Hectares



Chennai Container Terminal (CCT)

#### 15 Hectares



International Container
Transhipment Terminal (ICTT)

30 Hectares



Gujrat Pipavav Port Ltd.

### Residential Buildings & Townships







#### Kohinoor Residency

**CLIENT:** Kohinoor Planet Construction Pvt.

Ltd.

AREA: 0.30 Million Sq. Ft.



#### Blue Ridge

**CLIENT:** Flagship Infrastructure Pvt Ltd.

AREA: 1.68 Million Sq. Ft.



#### Anandam City

**CLIENT:** Godrej Properties Limited

AREA: 1.33 Million Sq. Ft.



#### **SRA Township**

**CLIENT**: DB Realty

AREA: 7.32 Million Sq. Ft.



#### PCMC - EWS

**CLIENT**: Pimpri Chinchwad Municipal Corporation (PCMC)

AREA: 2.85 Million Sq. Ft.



#### **Orchid Woods**

**CLIENT**: DB Realty

AREA: 1.95 Million Sq. Ft.



#### Rehab Buildings - Tata Housing

**CLIENT :** Tata Housing Development Co. Ltd.

AREA: 0.86 Million Sq. Ft.

and many more....

### Commercial Buildings / Institutions / IT / Hospitals







#### Kohinoor Commercial Complex

**CLIENT:** Kohinoor Planet Construction Pvt.

Ltd.

AREA: 0.36 Million Sq. Ft.



#### Sai Complex

**CLIENT:** Shirdi Nagar Panchayat

AREA: 0.07 Million Sq. Ft.



Ramsheth Thakur International Sports Complex

**CLIENT:** Thakur Infraprojects Private Ltd.

AREA: 0.10 Million Sq. Ft.



#### Kohinoor Hospital

**CLIENT:** Kohinoor Hospital Trust

AREA: 0.25 Million Sq. Ft.



#### Godfrey Phillips Factory Shed

**CLIENT**: Godfrey Phillips India Ltd.

AREA: 0.10 Million Sq. Ft.



#### Gigaplex IT Park

**CLIENT:** B Raheja Builders Pvt. Ltd.

AREA: 0.52 Million Sq. Ft.



#### Airtel Mobile Switching & Data Centre

**CLIENT:** Bharti Airtel Ltd. **AREA:** 0.06 Million Sq. Ft.



#### Jindal Stainless Steelway Factory

**CLIENT:** Jindal Stainless Steelway Ltd.

AREA: 0.08 Million Sq. Ft.

### EPC - Ongoing Projects







Infrastructure Works

#### ~1.4 Million Of Construction Work

- IPRCL Phase 2
- PCMC EWS Housing
- PCMC Charholi & Ravet







#### Residential Works

#### ~3.4 Million Of Construction Work

- · Atmosphere Phase II
- · Aaradhya High Park- Phase 1
- Insignia Vile Parle





#### Commercial & Institutional Works

#### ~0.2 Million Of Construction Work

- HCL Nagpur
- Aaradhya Primus



### **Experienced Management Team**

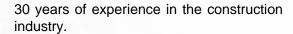






MR. PARAG SHAH

Non-executive Chairman & Promoter



Led the Company as a Managing Director before handing over reins to his son Mr. Manan Shah in 2019

Under his leadership, the Company won the prestigious contract for construction of the first private port in India at Nhava Sheva, JNPT. He continues to guide and provides overall strategic direction to the Company



MR. MANAN SHAH

**Managing Director** 

Leads the EPC and Real Estate Business Development.

Joined the Company in 2013, he was instrumental in growing the Group's Real Estate Business

His tremendous foresight enables the Company to take strategic decisions at every stage of the Company's development



MR. SUKETU SHAH

**Joint Managing Director** 

Leads the project execution team with a technical eye towards detail, successful engineering and resource planning

Associated with the Company for more than 25 years

His leadership skills have enabled the company to execute complex projects successfully



MR. ASHOK MEHTA

**Finance Director** 

A qualified Chartered Accountant, he has over 35 years of experience both in India and abroad in finance, accounts, systems and commercial aspects of the business in trading and manufacturing organizations

He oversees all finance and accounting operations of the Company

### Professional & Independent Board







MR. BERJIS DESAI

**Independent Director** 

A Master of Law from the University of Cambridge, he is an independent legal counsel engaged in Private Client Practice

Retired as Managing Partner of J Sagar Associates, a National Law Firm; he guides the company towards strong corporate governance and culture of compliance



MR. KAMLESH VIKAMSEY

**Independent Director** 

Former President of the Institute of Chartered Accountants of India and a Member of the Audit Advisory Committee to The United Nations and UNICEF

He guides the company in the areas of tax policies, audit & accounting.



MR. DHARMESH SHAH

**Independent Director** 

Member of the Institution of Mechanical Engineers and a Fellow of the Institution of Valuers, he guides the company in overall financial planning and asset allocation



MR. KAVITA UPADHYAY

#### **Independent Director**

A Chartered Accountant, practicing in the name of Kavita B Upadhyay and Associates. She has over a decade of experience in the field of Accounting, Direct and Indirect Taxation, Transfer Pricing and Tax Compliance

### Way Forward







- Asset Light Model to minimize risks
- Select Partner of Choice, Benefit from Partner Capabilities & Develop multiple projects
- To explore new opportunities in Real Estate with enhanced liquidity
- Venturing into global market (USA) for exploring real estate opportunities

#### Capture the Infra Growth Story

- Opportunity driven by Govt. schemes like PMAY to provide 'Housing for All'
- Investment of Rs. 1.42 trillion by 2035 under the Sagarmala Programme for modernization of ports
- Huge investment outlay for Roads, Highways & Bridges to support the growing urbanization

### Q1 FY22 Financial Performance\*





Revenue from Operations#

Rs. 153 crores

Previous year Q1: Rs. 23 crores

**EBITDA** 

Rs. 70 crores

EBITDA Margins at 45.5%

Previous year Q1: Rs. 14 crores

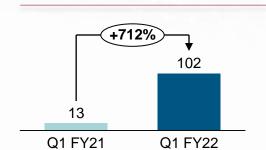
Profit After Tax^

Rs. 33 crores

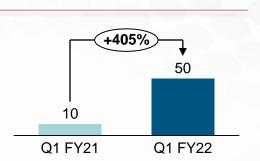
PAT Margins at 20.5%

Previous year Q1: Rs. 2 crores

#### Real Estate Business



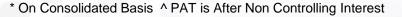
#### **EPC Business**



Order Book of **Rs. 722 crores** (As on 30<sup>th</sup> June 2021) Residential (65%), Infrastructure & Govt. Sector (34%) and Commercial (1%)

### Real Estate Portfolio (Million Sq.ft.)





# Q1 FY22 Consolidated Financial Highlights





Q1 FY22	Q1 FY21	Y-o-Y	Q4 FY21	Q-o-Q	FY21
153.4	22.8	571%	209.4	-27%	427.2
83.6	8.9		169.6		330.6
69.8	13.9	402%	39.8	75%	96.6
45.5%	60.9%		19.0%		22.6%
6.5	5.8		8.3		24.9
1.9	1.6		4.5		9.2
16.8	12.3		18.1		58.4
57.1	5.7	899%	25.4	124%	55.1
12.2	4.4		5.5		21.8
44.9	1.3	3,350%	19.9	126%	33.3
12.1	-1.0		4.4		1.3
32.8	2.3	1,326%	15.5	111%	32.0
20.5%	8.0%		7.1%		7.1%
	153.4 83.6 69.8 45.5% 6.5 1.9 16.8 57.1 12.2 44.9 12.1 32.8	153.4       22.8         83.6       8.9         69.8       13.9         45.5%       60.9%         6.5       5.8         1.9       1.6         16.8       12.3         57.1       5.7         12.2       4.4         44.9       1.3         12.1       -1.0         32.8       2.3	153.4       22.8       571%         83.6       8.9         69.8       13.9       402%         45.5%       60.9%         6.5       5.8         1.9       1.6         16.8       12.3         57.1       5.7       899%         12.2       4.4         44.9       1.3       3,350%         12.1       -1.0         32.8       2.3       1,326%	153.4       22.8       571%       209.4         83.6       8.9       169.6         69.8       13.9       402%       39.8         45.5%       60.9%       19.0%         6.5       5.8       8.3         1.9       1.6       4.5         16.8       12.3       18.1         57.1       5.7       899%       25.4         12.2       4.4       5.5         44.9       1.3       3,350%       19.9         12.1       -1.0       4.4         32.8       2.3       1,326%       15.5	153.4       22.8       571%       209.4       -27%         83.6       8.9       169.6       169.6         69.8       13.9       402%       39.8       75%         45.5%       60.9%       19.0%       19.0%         6.5       5.8       8.3       1.9       1.6       4.5         16.8       12.3       18.1       12.3       18.1       12.4%       12.4%       12.4%       12.4%       12.4%       12.6%       12.1       1.3       3,350%       19.9       126%       12.1       -1.0       4.4       4.4       32.8       2.3       1,326%       15.5       111%

# Q1 FY22 Standalone Financial Highlights





Q1 FY22	Q1 FY21	Y-o-Y	Q4 FY21	Q-o-Q	FY21
51.6	7.2	616%	51.8	0%	119.6
33.1	10.2		48.4		115.9
18.5	-3.0	-	3.5	432%	3.7
35.9%	-		6.7%		3.1%
17.4	23.5		38.0		113.8
1.0	1.0		3.5		6.5
0.1	0.1		0.8		1.2
34.8	19.5	79%	37.1	-6%	109.8
7.6	4.8		5.1		17.4
27.3	14.6	86%	32.0	-15%	92.4
39.5%	47.6%		35.7%		39.6%
	51.6 33.1 18.5 35.9% 17.4 1.0 0.1 34.8 7.6 27.3	51.6       7.2         33.1       10.2         18.5       -3.0         35.9%       -         17.4       23.5         1.0       1.0         0.1       0.1         34.8       19.5         7.6       4.8         27.3       14.6	51.6       7.2       616%         33.1       10.2         18.5       -3.0       -         35.9%       -         17.4       23.5         1.0       1.0         0.1       0.1         34.8       19.5       79%         7.6       4.8         27.3       14.6       86%	51.6       7.2       616%       51.8         33.1       10.2       48.4         18.5       -3.0       -       3.5         35.9%       -       6.7%         17.4       23.5       38.0         1.0       1.0       3.5         0.1       0.1       0.8         34.8       19.5       79%       37.1         7.6       4.8       5.1         27.3       14.6       86%       32.0	51.6       7.2       616%       51.8       0%         33.1       10.2       48.4       48.4         18.5       -3.0       -       3.5       432%         35.9%       -       6.7%       432%         17.4       23.5       38.0       38.0         1.0       1.0       3.5       0.8         0.1       0.1       0.8       37.1       -6%         7.6       4.8       5.1       5.1         27.3       14.6       86%       32.0       -15%

# Historical Financial Highlights - Consolidated





D. (( 0 1 0 ( 1 1 / D. 0 )	N. O	M. 00	N 40	M. 40	N 47
Profit & Loss Statement (Rs. Crs.)	Mar-21	Mar-20	Mar-19	Mar-18	Mar-17
Revenue from Operations	427.2	267.0	371.4	651.6	451.7
Total Expense	330.6	269.7	271.6	452.2	345.9
EBITDA	96.6	-2.7	99.8	199.4	105.8
EBITDA %	22.6%	-1.0%	26.9%	30.6%	23.4%
Other Income	24.9	27.2	31.4	44.2	47.5
Depreciation and Amortisation Expense	9.2	7.1	7.4	8.0	7.7
Finance Costs	58.4	56.9	53.4	55.5	38.7
Profit before Tax	55.1	-34.4	85.5	178.8	112.2
Tax	21.8	-22.2	42.9	69.6	46.8
Profit After Tax	33.3	-12.2	42.6	109.2	65.4
Non Controlling Interest	1.3	-5.1	0.8	42.6	12.5
Profit After Tax after Non-Controlling Interest	32.0	-7.1	41.8	66.5	53.0
PAT Margins (%)	7.1%		10.4%	9.6%	10.6%

Particulars (Rs. Crs.)	Mar-21	Mar-20	Mar-19	Mar-18	Mar-17
Equity Share Capital	49.5	49.5	49.5	49.5	49.5
Other Equity	625.3	620.3	644.5	638.9	604.9
Equity attributable to owners of Man Infraconstruction Limited	674.8	669.8	694.0	688.4	654.4
Non Controlling Interest	18.7	19.1	42.5	73.8	43.1
Total Equity	693.5	688.8	736.5	762.2	697.5
Long Term Borrowings	323.5	363.2	402.8	388.8	248.5
Short Term Borrowings	182.9	33.2	47.4	47.7	47.1
Total Borrowings	506.4	396.4	450.2	436.5	295.6

Particulars (Rs. Crs.)	Mar-21	Mar-20	Mar-19	Mar-18	Mar-17
Total Cash & Cash Equivalents	299.5	156.3	163.1	236.5	343.8

# Historical Financial Highlights - Standalone





Profit & Loss Statement (Rs. Crs.)	Mar-21	Mar-20	Mar-19	Mar-18	Mar-17
Revenue from Operations	119.6	107.0	166.5	192.9	158.4
Total Expense	115.9	108.8	125.7	175.2	130.0
EBITDA	3.7	-1.8	40.8	17.7	28.4
EBITDA %	3.1%	-	24.5%	9.2%	17.9%
Other Income	113.8	96.3	107.5	90.3	66.6
Depreciation and Amortisation Expense	6.5	4.8	4.0	4.8	5.5
Finance Costs	1.2	1.1	1.5	0.9	0.9
Profit before Tax	109.8	88.6	142.8	102.2	88.7
Tax	17.4	19.9	34.3	28.5	29.0
Profit After Tax	92.4	68.7	108.5	73.7	59.6
PAT Margins (%)	39.6%	33.8%	39.6%	26.0%	26.5%

Particulars (Rs. Crs.)	Mar-21	Mar-20	Mar-19	Mar-18	Mar-17
Equity Share Capital	49.5	49.5	49.5	49.5	49.5
Other Equity	881.2	811.2	756.6	678.5	633.7
Total Equity	930.7	860.7	806.1	728.0	683.2
Long Term Borrowings	0.0	0.0	0.0	0.0	0.0
Short Term Borrowings	0.0	0.0	10.4	0.0	0.0
Total Borrowings	0.0	0.0	10.4	0.0	0.0

Particulars (Rs. Crs.)	Mar-21	Mar-20	Mar-19	Mar-18	Mar-17
Total Cash & Cash Equivalents	191.4	61.0	60.3	141.4	219.5
Loans (given to own Real estate SPVs)	528.9	521.1	536.3	423.9	272.7





# Thank You

Company: Man Infraconstruction Limited	Investor Relations: Orient Capital
Name: Ms. Shruti Udeshi	Name: Mr. Deven Dhruva
Email: shruti@maninfra.com	Email: deven.dhruva@linkintime.co.in
CIN: L70200MH2002PLC136849	Tel: +91 98333 73300
www.maninfra.com	www.orientcap.com

Corporate Office: 12th Floor, Krushal Commercial Complex, GM Road, Chembur(W), Mumbai – 400089

**Telephone:** +91 22 4246 3999

Construction: www.maninfra.com | Real Estate: www.miclgroup.in