

July 6, 2020

The General Manager Listing Department BSE Limited Phiroze Jeejeebhoy Towers Dalal Street, Fort **Mumbai – 400 001** The Manager Listing Department National Stock Exchange of India Ltd. "Exchange Plaza" Bandra Kurla Complex, Bandra (E) **Mumbai – 400 051**

STOCK CODE : 509966

STOCK SYMBOL : VSTIND

Dear Sir,

Sub: Annual Report 2020

Pursuant to Regulation 34 of SEBI (Listing Obligations and Disclosure Requirements) Regulations, 2015 as amended, we enclose a copy of the Annual Report for the financial year ended 31st March, 2020 including the Notice of the 89th Annual General Meeting of the Company to be held on 29th July, 2020.

Please take the same on record.

Yours faithfully, For VST INDUSTRIES LIMITED

PHANI K. MANGIPUDI COMPANY SECRETARY

Encl : As above.



VST INDUSTRIES LIMITED

ANNUAL REPORT 2019-20



Welcome to Our 2019-20 Report



Contents

3	Board of Directors & Corporate Information
5	Notice of Meeting
12	Report of the Board of Directors & Management Discussion and Analysis
25	Annexure to the Directors' Report
70	Business Responsibility Report (BRR)
76	Independent Auditors' Report
85	Balance Sheet
87	Statement of Profit and Loss
90	Cash Flow Statement
92	Notes to Financial Statement
118	Operating Results



BOARD OF DIRECTORS & CORPORATE INFORMATION

VST INDUSTRIES LIMITED

BOARD OF DIRECTORS & CORPORATE INFORMATION

D	irectors	
-	II CCIOI S	

NARESH KUMAR SETHI (DIN 08296486)

Chairman

Managing Director

DEVRAJ LAHIRI (DIN 03588071)

S. THIRUMALAI (DIN 00011899)

RAMA BIJAPURKAR (DIN 00001835)

SUDIP BANDYOPADHYAY (DIN 00007382)

RAJIV GULATI (DIN 06820663)

MUBEEN RAFAT * (DIN 02097314)

ANISH GUPTA

Chief Financial Officer

Company Secretary

Auditors

Registered Office

Registrar & Share

B S R & ASSOCIATES LLP Chartered Accountants Hyderabad - 500 034.

PHANI K. MANGIPUDI

1-7-1063/1065, Azamabad, Hyderabad – 500 020, Telangana. Telephone : +91 40 2768 8000 Fax : +91 40 2761 5336 E-mail : investors@vstind.com Website : www.vsthyd.com CIN : L29150TG1930PLC000576

KFin Technologies Private Limited, **Transfer Agents** Karvy Selenium Tower B, Plot No.31 & 32, Financial District, Nanakramguda, Gachibowli, Hyderabad – 500 032, Telangana. Phone : +91 40 6716 2222 Fax : +91 40 2342 0814 E-mail : einward.ris@kfintech.com Website : www.kfinech.com

* Ceased to be a Director with effect from 12th August, 2019.



NOTICE OF MEETING

VST INDUSTRIES LIMITED

NOTICE OF MEETING

NOTICE is hereby given that the Eighty Ninth Annual General Meeting of VST INDUSTRIES LIMITED will be held on Wednesday, 29th July, 2020 at 1.30 p.m. (IST) through Video Conferencing (VC) / Other Audio Visual Means (OAVM) for transacting the following business:

ORDINARY BUSINESS

- 1. To consider and adopt the Audited Financial Statements of the Company for the year ended 31st March, 2020, and the Reports of the Board of Directors and Auditors.
- 2. To declare a Dividend on the Equity Shares for the year ended 31st March, 2020.
- 3. To appoint a Director in place of Mr. Naresh Kumar Sethi [DIN: 08296486] who retires by rotation and being eligible, offers himself for re-appointment.

By Order of the Board PHANI K. MANGIPUDI Company Secretary

Dated this 21st day of May, 2020 Azamabad, Hyderabad-500 020.

NOTES :

- In view of the continuing Covid-19 pandemic, the Ministry of Corporate Affairs (MCA) has vide its circular dated 5th May, 2020 read with circulars dated 8th April, 2020 and 13th April, 2020 (collectively referred to as 'MCA circulars') permitted the holding of the Annual General Meeting (AGM) through VC / OAVM, without the physical presence of the Members at a common venue. In compliance with the provisions of the Companies Act, 2013 (Act), SEBI (Listing Obligations and Disclosure Requirements), Regulations, 2015 (Listing Regulations) and the MCA circulars, the AGM of the Company is being held through VC/OAVM. The deemed venue for the Eighty Ninth AGM shall be the Registered Office of the Company.
- 2. A Member entitled to attend and vote at the AGM is entitled to appoint a proxy to attend and vote instead of himself/herself and the proxy need not be a Member of the Company. Since this AGM is being held through VC/OAVM, physical attendance of Members has been dispensed with. Accordingly, the facility for appointment of proxies by the Members will not be available for the AGM and hence the Proxy Form and Attendance Slip are not annexed to this Notice.
- Corporate Members are requested to send, a duly certified copy of the Board Resolution pursuant to Section 113 of the Companies Act, 2013 authorising their

representative to attend the AGM through VC/OAVM on their behalf and vote through remote e-voting. The Resolution shall be sent to the Scrutinizer by email through its registered email address to saravana1015@gmail.com with a copy marked to evoting@karvy.com.

- M/s. KFin Technologies Private Limited (KFintech) will be providing facility for voting through remote e-voting, for participation in the Eighty Ninth AGM through VC/OAVM and e-voting during the AGM.
- 5. Members may join the Eighty Ninth AGM through VC/ OAVM by following the procedure which shall be kept open for the Members from 1.15 p.m. i.e. 15 minutes before the time scheduled to start the AGM and the Company may close the window for joining the VC/ OAVM 15 minutes after the scheduled time to start the Eighty Ninth AGM. The detailed instructions for participating in the Eighty Ninth AGM through VC/OAVM are given as a separate attachment to this Notice.
- 6. Members may note that the VC/OAVM provided by KFintech, allows participation of at least 1000 Members on a first-come-first-served basis. The large shareholders (i.e. shareholders holding 2% or more shareholding), promoters, institutional investors, Directors, Key Managerial Personnel, the Chairpersons of the Audit Committee, Nomination & Remuneration Committee and Stakeholders Relationship Committee, Auditors, etc. can attend the AGM without any restriction on account of first-come-first-served principle.
- 7. Members attending the AGM through VC/OAVM shall be counted for the purpose of reckoning the quorum under Section 103 of the Act.
- The Register of Members of the Company shall remain closed from Wednesday, 22nd July, 2020 to Wednesday, 29th July, 2020 (both days inclusive) for payment of dividend, if declared.

Valid transfer of shares received at the office of Registrar and Transfer Agents of the Company, KFintech, before the close of business hours on 21st July, 2020 will be registered in time for the transferees to become eligible for dividend, if declared.

Dividend, if declared, will be paid within 30 days from the date of the AGM to those Members whose names appear in the Register of Members of the Company on 29th July, 2020 or to their mandatees, subject however to the provisions of Section 126 of the Companies Act, 2013 or any amendment thereto or re-enactment thereof. In respect of dematerialised shares the dividend will be payable on the basis of beneficial ownership as on 21st July, 2020, as per details to be furnished by National Securities Depository Limited (NSDL) and Central Depository Services (India) Limited (CDSL) for this purpose.

- 9. Brief profile of the Directors proposed to be appointed/ re-appointed is given towards the end of this Notice pursuant to Regulations 26(4) & 36(3) of the Listing Regulations and Secretarial Standard issued by Institute of Company Secretaries of India. None of the Directors is related to one another.
- 10. Members holding shares in physical form should inform the Company's Registrar and Transfer Agents, KFintech of any change in their registered address, mandate/ bank details/e-mail address. Similarly, Members holding shares in electronic form should inform their Depository Participants (DP) of any change in their registered address, mandate/bank details/e-mail address.
- 11. The shares of the Company are under compulsory demat trading. Members holding shares in physical form are requested to convert their shares into dematerialized form in their own interest and for their convenience.
- 12. SEBI has directed listed Companies to use electronic payment modes such as NEFT, RTGS, ECS etc., for payments to the investors. Members are requested to update their bank details such as MICR, IFSC code etc., with the Registrar and Transfer Agents, KFintech by submitting a cancelled cheque, while Members holding shares in electronic form are requested to update such bank details with their respective Depository Participants.
- 13. Members who have multiple folios in identical names or joint names in the same order are requested to intimate the Registrar and Transfer Agents, KFintech about these folios to enable consolidation of all such shareholdings into one folio.
- 14. The Securities and Exchange Board of India (SEBI) vide circular ref no. MRD/DoP/CIR-05/2007 dated April 27, 2007, made PAN the sole identification number for all participants transacting in the securities market, irrespective of the amount of transaction. In continuation of the aforesaid circular, it is hereby clarified that for securities market transactions and off market/private transactions involving transfer of shares of listed companies in physical form, it shall be mandatory for the transferee(s) to furnish copy of PAN card to the Company /Registrar and Share Transfer Agent for registration of such transfer of shares.
- 15. Members holding shares in single name and physical form are advised to make nomination in respect of their shareholding in the Company. The Nomination Form SH 13 prescribed under the Companies Act, 2013 can be obtained from the Registrar and Transfer Agent or

can be downloaded from the Company's website www.vsthyd.com.

- 16. Members are requested to refer to the "Shareholder Referencer" of the Report on Corporate Governance which inter-alia contains details regarding unclaimed dividend. Members wishing to claim dividends that remain unclaimed are requested to correspond with the Registrar and Share Transfer Agents as mentioned above, or the Company Secretary, at the Company's registered office. Members are requested to note that dividends that are not claimed within seven years from the date of transfer to the Company's unclaimed dividend account, will, as per Section 124 of the Companies Act, 2013, be transferred to the Investor Education and Protection Fund (IEPF). Shares on which dividend remains unclaimed for seven consecutive years will also be transferred to the IEPF as per Section 124 of the aforesaid Act, and applicable Rules thereunder.
- 17. The documents referred to in this Notice are open for inspection at the Registered Office of the Company on all working days, except Saturdays & Sundays, between 11.00 a.m. and 1.00 p.m. up to the date of the AGM.
- 18. Pursuant to Section 108 of Companies Act, 2013 read with Rule 20 of Companies (Management and Administration) Rules, 2014 as substituted by the Companies (Management and Administration) Amendment Rules, 2015 and Clause 44 of Listing Regulations, the Company is pleased to offer voting by electronic means to the members to cast their votes electronically on all items of business set forth in this Notice. The detailed instructions for e-voting are given as a separate attachment to this Notice. Members who have cast their vote by remote e-voting prior to the Eighty Ninth AGM may also participate in the AGM through VC/OAVM but shall not be entitled to cast their vote again. Only those Members, who will be present in the Eighty Ninth AGM through VC/OAVM and have not cast their vote on the Resolutions through remote e-voting and are otherwise not barred from doing so, shall be eligible to vote through e-voting system in the AGM by following the same procedure as in the remote e-voting.
- 19. The Company has appointed Mr. Tumuluru Krishna Murty or failing him Mr. B.V. Saravana Kumar, Company Secretaries in Practice, who, in the opinion of the Board are duly qualified persons, as a Scrutinizer who will scrutinize the electronic voting process in a fair and transparent manner. The Scrutinizer shall within a period of three days from the date of conclusion of the Meeting, submit his report of the votes cast in favour or against, if any, to the Chairman of the Company and the result of the same will be disclosed forthwith. The Company has

appointed M/s. KFin Technologies Private Limited as the Agency for the purpose of facilitating the electronic voting.

- 20. In compliance with the above referred MCA circulars and the SEBI circular dated 12th May, 2020, Notice of the AGM along with the Annual Report 2019-20 is being sent only through electronic mode to those Members whose email addresses are registered with the Company/ Depositories. Members may note that the Notice and the Annual Report for 2019-20 will also be available on the Company's website www.vsthyd.com, and websites of the Stock Exchanges i.e. BSE Limited and National Stock Exchange of India Limited at www.bseindia.com and www.nseindia.com respectively.
- 21. Pursuant to Finance Act 2020, dividend income will be taxable in the hands of the Members w.e.f. 1st April, 2020 and the Company is required to deduct tax at source from dividend paid to Members at the prescribed rates. For the prescribed rates for various categories, the shareholders are requested to refer to the Finance Act, 2020 and amendments thereof. The shareholders are requested to update their PAN with the Company/ KFintech (in case of shares held in physical mode) and depositories (in case of shares held in demat mode).

A Resident individual shareholder with PAN and who is

not liable to pay income tax can submit a yearly declaration in Form No.15G/15H, to avail the benefit of non-deduction of tax at source by email to einward.ris@kfintech.com by 11.59 p.m. IST on 21st July, 2020. Members are requested to note that in case their PAN is not registered, the tax will be deducted at a higher rate of 20%.

Non-resident shareholders can avail beneficial rates under tax treaty between India and their country of residence, subject to providing necessary documents i.e. No Permanent Establishment and Beneficial Ownership Declaration, Tax Residency Certificate Form 10F, any other document which may be required to avail the tax treaty benefits by sending an email to einward.ris@kfintech.com. The aforesaid declarations and documents need to be submitted by the shareholders by 11.59 p.m. IST on 21st July, 2020. The formats of the same can be downloaded from the website of the Company, www.vsthyd.com.

22. Since the AGM will be held through VC/OAVM, the Route Map is not annexed to the Notice.

By Order of the Board PHANI K. MANGIPUDI Company Secretary

Dated this 21st day of May, 2020 Azamabad, Hyderabad-500 020. 9

INSTRUCTIONS FOR REMOTE E-VOTING

- 1. Use the following URL for e-voting from KFintech website:https://evoting.karvy.com.
- Members of the Company holding shares either in physical form or in dematerialized form, as on 21st July, 2020, the cutoff date (Record Date), may cast their vote electronically.
- Enter the login credentials [i.e., user id and password mentioned in the Attendance Slip enclosed with this notice]. Your Folio No/DP ID Client ID will be your user ID.
- 4. After entering the details appropriately, click on LOGIN.
- 5. You will reach the Password change menu wherein you are required to mandatorily change your password. The new password shall comprise of minimum 8 characters with at least one upper case (A-Z), one lower case (a-z), one numeric value (0-9) and a special character. The system will prompt you to change your password and update any contact details like mobile, email etc. on first login. You may also enter the secret question and answer of your choice to retrieve your password in case you forget it. It is strongly recommended not to share your password with any other person and take utmost care to keep your password confidential.
- 6. You need to login again with the new credentials.
- 7. On successful login, the system will prompt you to select the EVENT i.e., VST Industries Limited.
- 8. On the voting page, enter the number of shares as on the cutoff date under FOR/AGAINST or alternately you may enter partially any number in FOR and partially in AGAINST but the total number in FOR/AGAINST taken together should not exceed the total shareholding. You may also choose the option ABSTAIN.
- Members holding multiple folios / demat account shall choose the voting process separately for each folio / demat account.
- 10. Cast your vote by selecting an appropriate option and click on SUBMIT. A confirmation box will be displayed. Click OK to confirm else CANCEL to modify. Once you confirm, you will not be allowed to modify your vote. During the voting period, Members can login any number of times till they have voted on the Resolution.

- 11. Once the vote on the Resolution is cast by the Member, he/she shall not be allowed to change it subsequently.
- 12. The Portal will be open for voting from 9.00 a.m. on 25th July, 2020 and closes at 5.00 p.m. on 28th July, 2020.
- Members of the Company who have purchased their shares after the dispatch of the notice but before the cutoff date (21st July, 2020) may contact KFintech at Tel No. 1800 345 4001 (toll free) to obtain login id and password or send a request to einward.ris@kfintech.com
- 14. In case of any queries, you may refer the Frequently Asked Questions (FAQs) for shareholders and e-voting User Manual for shareholders available at the download section of https://evoting.karvy.com or contact KFintech at Tel No. 1800 345 4001 (toll free).

INSTRUCTIONS FOR PARTICIPATING THROUGH VC/ OAVM

- Members will be able to attend the Eighty Ninth AGM through VC/OAVM through the video conferencing platform provided by KFintech. This can be accessed at https://evoting.kfintech.com under shareholders login by using the remote e-voting credentials and selecting the EVENT for the Company's Eighty Ninth AGM. Please note that the Members who do not have the User ID and Password for e-voting or have forgotten the User ID and Password may retrieve the same by following the remote e-voting instructions mentioned in the Notice of AGM to avoid last minute rush. Further, Members can also use the OTP based login for logging in to the e-voting system.
- 2. Members will be required to use internet with a good speed to avoid any disturbance during the Meeting. It is recommended to join the Meeting through Google Chrome for better experience.
- 3. Please note that Members connecting from mobile devices or tablets or through laptops etc. connecting via mobile hotspot, may experience Audio/Video loss due to fluctuation in their respective network. It is therefore recommended to use stable Wi-Fi or LAN connection to mitigate any kind of aforesaid glitches.
- 4. Members can submit questions in advance with regard to the financial statements or any other matter to be placed at the AGM, from their registered email address, mentioning their name, DP ID and Client ID No./Folio No. and Mobile No. to reach the Company's email

address investors@vstind.com at least 48 hours in advance before the start of the meeting i.e. 27th July, 2020 by 1.30 p.m. IST. Such questions by the Members shall be taken up during the Meeting and replied by the Company suitably.

5. Members, who would like to ask questions during the AGM with regard to the financial statements or any other matter to be placed at the Eighty Ninth AGM, need to register themselves as a speaker by sending their request from their registered email address mentioning their name, DP ID and Client ID No./Folio No. and Mobile No. to reach the Company's email address investors@vstind.com at least 48 hours in advance before the start of the meeting i.e. 27th July, 2020 by 1.30 p.m. IST. Those Members who have registered themselves as a speaker will only be allowed to ask questions during the AGM, depending upon the availability of time. The Company reserves the right to restrict the number of speakers depending on the availability of time for the AGM.

GENERAL INSTRUCTIONS


- The Scrutinizer shall, immediately after the conclusion of voting at the AGM, first count the votes cast during the AGM, thereafter unblock the votes cast through remote e-voting and make, not later than 48 hours of conclusion of the AGM, a consolidated Scrutinizer's Report of the total votes cast in favour or against, if any, to the Chairman or a person authorised by him in writing, who shall countersign the same.
- The result declared along with the Scrutinizer's Report shall be placed on the Company's website www.vsthyd.com and on the website of www.kfintech.com immediately. The Company shall simultaneously forward the results to BSE Limited and National Stock Exchange of India Limited, where the shares of the Company are listed.

- 6. During the AGM, the Chairman shall, after response to the questions raised by the Members in advance formally propose to the Members participating through VC/OAVM to vote on the Resolutions as set out in the Notice of the Eighty Ninth AGM and announce the start of the casting of vote through e-voting system. After the Members participating through VC/OAVM, who are eligible and interested to cast votes, have cast the votes, the e-voting will be closed with the formal announcement of closure of the Meeting.
- Only those Members who will be present in the AGM through the VC facility and have not casted their vote through remote e-voting are eligible to vote through evoting in the AGM.
- Members who need assistance or help during the AGM, can contact KFin Technologies Private Limited, Karvy Selenium Tower B, Plot No. 31 & 32, Financial District, Nanakramguda, Gachibowli, Hyderabad – 500 032, Telangana. Phone: +91 40 6716 2222.

DETAILS OF DIRECTORS SEEKING APPOINTMENT/RE-APPOINTMENT AT THE FORTHCOMING ANNUAL GENERAL MEETING

[Pursuant to Regulation 3 of SEBI (Listing Obligations and Disclosure Requirements) Regulations, 2015 and Clause 1.2.5 of Secretarial Standard-2 on General Meetings]

Name of the Director	Mr. Naresh Kumar Sethi
DIN	08296486
Age	54 years
Date of first appointment on the Board	14.12.2018
Qualifications	- Chemical Engineer from IIT Varanasi - MBA from IIM Calcutta
Expertise in specific functional areas	Governance, Marketing, Business Strategy and Transformation Champion
Number of Meetings of the Board attended during the year	5
List of Directorships of other Indian companies	Nil
List of Memberships/Chairmanships of Committees of other Boards	Nil
Relationship with other Directors and Key Managerial Personnel of the Company.	Nil
Shareholding in the Company	Nil



REPORT OF THE BOARD OF DIRECTORS & MANAGEMENT DISCUSSION AND ANALYSIS (MD&A)

VST INDUSTRIES LIMITED

REPORT OF THE BOARD OF DIRECTORS & MANAGEMENT DISCUSSION AND ANALYSIS FOR THE YEAR ENDED 31ST MARCH, 2020

The Directors of your Company have pleasure in presenting before you the Annual Report together with the Audited Statements of Accounts for the year ended 31st March, 2020.

Financial Summary		(₹ Lakhs)
2	2019-20	2018-19
Revenue from Operations	141778	122301
Profit after Tax	30409	22684
Retained earnings brought forward from previous year	38365	32358
Balance available for Appropriation	68774	55042
Amount transferred to General Reserves	3000	2250
Dividend paid	14670	11967
Corporate Dividend Tax thereon	3015	2460
Balance in retained earnings	48089	38365
KEY RATIOS		
Earnings per Share (₹)	196.93	146.90
Dividend per Share (₹)	95.00	77.50

Value creation during the decade has been Compounded Annual Growth Rate (CAGR), 12.3% in Earnings Per Share (EPS) and 7.8% in Dividend Per Share (DPS).

DIVIDEND AND TRANSFER TO GENERAL RESERVE

The Directors are pleased to recommend a dividend of ₹103/- per equity share of ₹10/- each on the paid up equity share capital of the Company, for consideration and approval of Members at the ensuing Annual General Meeting (AGM). It is proposed to carry forward an amount of ₹3000 lakhs to General Reserve.

Pursuant to Regulation 43A of the SEBI (Listing Obligations and Disclosure Requirements) Regulations, 2015 (hereinafter referred to as Listing Regulations), the Company adopted a Dividend Distribution Policy in terms of the requirement which is annexed to this report as **Annexure C**. The Policy is available on the Company's website at http://www.vsthyd.com/i/Dividend-Distribution-Policy.pdf and forms a part of this Report.

MATERIAL CHANGES AND COMMITMENTS

Except as disclosed elsewhere in the Report, there have been no material changes and commitments made between the end of the financial year of the Company and the date of this Report. There has been no change in the nature of business of the Company during the year.

SHARE CAPITAL

The paid up Equity Share Capital as on 31st March, 2020 was ₹ 1544.19 lakhs. The Company has neither issued shares with differential rights as to dividend, voting or otherwise nor issued shares (including sweat equity shares) to the employees or Directors of the Company, under any Scheme.

No disclosure is required under Section 67(3)(c) of Companies Act, 2013 in respect of voting rights not exercised directly by the employees of the Company as the provisions of the said Section are not applicable.

MANAGEMENT DISCUSSION & ANALYSIS REPORT (MD&A)

Based on feedback from Members on the Annual Report and Accounts, this report includes MD&A as appropriate so that duplication and overlap between the Directors' Report and a separate MD&A is avoided and the entire material with Company's state of affairs is provided in a composite and comprehensive document.

INDUSTRY STRUCTURE & DEVELOPMENT

In 2019-20, legal cigarette industry volumes were largely stable. However, the industry continues to face taxation challenges. Industry witnessed another round of tax increase in the Union Budget presented in February 2020.

Non duty-paid cigarettes have benefited from the large price distortion arising from exponential tax hikes in the recent past, adversely affecting legal players and government revenues. Also, harsher regulations such as selling restrictions and ban on sale of loose sticks in key large states continue to pose challenges.

COMPANY PERFORMANCE

In 2019-20, your Company recorded another year of impressive performance with significant growth in both volume and value terms. Performance of key trademarks and increased geographic footprint have helped your Company to further bolster its market position.

Your Company's new age brands, especially 'Total', have contributed significantly in increasing the overall volume base in existing and new markets. Heritage trademarks such as Red Charms and Red Special continue to deliver a strong performance in their respective geographies.

Your Company remains focused on developing and nurturing a vibrant brand portfolio basis strong consumer insights, appealing to various socioeconomic strata across geographies. Your Company continues to further strengthen its position through continued investments in distribution infrastructure and robust trade relationships.

The manufacturing operations of the Company had to be suspended between the later part of March, 2020 and the second week of May, 2020 due to the lockdown directives issued by the State Government and were partially resumed with restricted capacity and manpower in compliance with the applicable guidelines.

Moving forward, COVID-19 pandemic poses significant demand and supply challenges. Your Company is closely monitoring developments across markets to effectively respond to potential disruptions and minimize impact. In all its initiatives, safety of employees remains your Company's foremost priority.

LEAF TOBACCO

Your Company's leaf function has registered a strong performance by procuring quality tobaccos for own manufacturing in line with the increasing volumes. By leveraging its expertise in all varieties of tobaccos, it continues its domestic sales in addition to exports.

The focus is on own development of new varieties and high nicotine tobaccos in view of the changing requirements of tobacco in domestic and in the international market with established customers.

In the backdrop of changing climatic conditions, wherein farming community is unable to realize their investment in agriculture, your Company continues to focus on farmers' interest to sustain the tobacco cultivation. This also has helped to develop backward regions in the leaf growing areas.

It is satisfying to note that your Company's farmers continue to grow tobacco with the lowest pesticide residue levels and low TSNAs (Tobacco Specific Nitrosamines) that are well within international standards.

As part of commitment to social and economic upliftment of the Companies' tobacco growing areas, your Company is continuing the sponsorship of the initiatives like house hold toilets and solar street lighting with an aim to ensure higher standard of living of the farmers and their families.

PRODUCTION AND PLANT MODERNISATION

Your Company continues to give competitive edge to its products in the market place, by offering innovative products to consumers, which have been well received. The focus at the plants has been to enhance capital efficiencies and cost optimization.

RESEARCH & DEVELOPMENT ACTIVITY

Your Company continued to focus on R&D activity, by way of developing quality blends with innovative filter variants for new brands, which have been well accepted by consumers in the market place.

The R&D lab of your Company received a "Certificate of continuation" of ISO 17025:2005, from NABL, Quality Council of India, Government of India, for the year 2019-20.

HUMAN RESOURCE DEVELOPMENT

Your Company recognizes people as the primary source of its competitiveness, and continues its focus to attract and retain the best talent, in an increasingly competitive market place. Our endeavor is to give utmost importance for people development initiatives thereby unleashing their potential and fulfill their aspirations.

The year 2019-20 has been quite significant for Human Resources where several initiatives were taken forward. A series of innovative talent development initiatives like web enabled learning, management development programs and capability 15

building initiatives through development centers were taken up. The belief that 'great performance culture creates great organizations' has been at the core of the Company's approach to its people. Focused efforts are put in this regard, to empower individuals realize their potential.

Your Company continuously works on its engagement strategy initiatives at multiple levels to motivate & engage the employees. This is reflected in the positive employee engagement score, which is at par with the best in class score in the Industry.

As on 31st March, 2020, your Company's work force was 807 employees, with 357 Management staff and 450 Workmen.

Your Company has constituted an Internal Complaints Committee as per the Sexual Harassment of Women at Workplace (Prevention, Prohibition and Redressal) Act, 2013 and the Rules framed there under. No cases were filed during the year under the above Act.

ENVIRONMENT, HEALTH & SAFETY (EHS) AND COMMUNITY SERVICES

448 employees and 105 contract workmen have undergone EHS training and 492 employees and 108 Contract workmen have undergone fire fighting training. Mock drills were also conducted for workers and management during the period to comply with the Company's EHS guidelines.

Half-yearly and Annual EHS audits of the Company's operations were carried out to ensure compliance of EHS requirements. ISO 14001:2015 & OHSAS 18001:2007 surveillance audit was held at Azamabad & Toopran premises by M/s. Rina India Pvt. Ltd., and received a continuation certificate for ISO 14001:2015 & OHSAS 18001:2007 for both Azamabad & Toopran locations.

Your Company received "Green Factory Building Certification with Gold rating" for Toopran factory from CII-Indian Green Building Council, Hyderabad.

Bio-Medical Waste Authorization was received for the Toopran factory from Telangana State Pollution Control Board (TSPCB) for a period of 5 years - 2019 to 2024.

FINANCE

a. Profits

The Profit after Tax of your Company for the year is ₹ 304.09 crores.

During the year, the Company had a strong growth momentum in Profit before Tax by 19.8% in turn leading to a growth of Profit after Tax by 34.1% on account of reduction in corporate tax rate announced by the Government of India.

b. Treasury Operations

Your Company follows a SLR model (Safety, Liquidity and Return) in deployment of earmarked funds.

There are no significant changes (change of 25% or more as compared to the immediately previous financial year) in the key financial ratios of the Company including those listed out and specified under Schedule V (B)(1)(i) read with Regulation 34(3) and 53(f) of the Listing Regulations, as amended.

There has been a positive change to the Return on Net worth by about 13 percentage points as compared to the previous year primarily due to improved performance of the Company and efficient utilization of the shareholder resources.

PARTICULARS OF LOANS, GUARANTEES OR INVESTMENTS

The Company has not taken any loans or given guarantees or made investments in any other Company covered and provided under Section 186 of the Companies Act, 2013 during the year.

RATING

The Credit Rating Information Services India Limited (CRISIL) has re-affirmed the rating of your Company to "FAAA/Stable" for Fixed Deposit Schemes, "AA+/Stable" for Long Term Non-Convertible Debentures and "A1+" for Non-fund based liabilities (Letter of Credit and Bank Guarantee). Your Company has stopped accepting fresh deposits for the past several years.

UNCLAIMED DIVIDENDS

Pursuant to the provisions of Sections 124 and 125 of the Companies Act, 2013, the Company has transferred on due dates, the unpaid or unclaimed dividends for the financial year ended 31st March, 2012 to the Investor Education and Protection Fund (IEPF) established by the Central Government.

Further, as per the provisions of the Investor Education and Protection Fund (Uploading of Information regarding unpaid and unclaimed amounts lying with Companies) Rules, 2012, the Company has uploaded the details of unpaid and unclaimed amounts lying with the Company as on 31st March, 2019 on the website of the Company (www.vsthyd.com), and also on the website of the Ministry of Corporate Affairs, Government of India.

The details of the dividend due for transfer to IEPF as on 31st March, 2020 is given in the Report on Corporate Governance. The Company has completed the process of complying with the provisions of Section 124(6) of the Companies Act, 2013 read with the IEPF Authority (Accounting, Audit, Transfer and Refund) Rules, 2016 and as amended by the Second Amendment Rules of 2017 by transferring 23,392 shares (100 shareholders) on 9th September, 2019.

UNCLAIMED SHARE CERTIFICATES

Your Company has communicated to the Members whose share certificates have been returned undelivered to the Company that these would be transferred to the Unclaimed Suspense Account if not claimed by them, as required under Regulation 34(3) read with Schedule V[F] of the Listing Regulations (hereinafter referred as 'Listing Regulations') as amended.

The status of unclaimed shares as on 31st March, 2020 is given in the Report on Corporate Governance.

CORPORATE GOVERNANCE

In terms of Regulation 34 of the Listing Regulations, a Report on Corporate Governance along with Compliance Certificate issued by the Statutory Auditors of the Company is annexed as "Annexure A" and forms part of this Report.

Your Company has taken adequate steps for strict compliance with the Corporate Governance guidelines, as amended from time to time.

MEETINGS

The Board and Committee Meetings are pre-scheduled and a tentative calendar of the Meetings finalized in consultation of the Directors are circulated to them in advance to facilitate them to plan their schedule. However, in case of special and urgent business needs, the approval is obtained by way of circular resolution. During the year five Board Meetings and four Audit Committee Meetings were convened and held. The details of the Meetings including composition of Audit Committee are given in the Corporate Governance Report. During the year, all the recommendations of the Audit Committee were accepted by the Board.

INTERNAL CONTROL SYSTEMS

- a. Your Company maintains an adequate and effective internal control system commensurate with the size and complexity. Your Company also has well documented Standard Operating Procedures (SOPs) for various processes which are periodically reviewed for changes warranted due to business needs.
- b. Your Company remains committed to improve effectiveness of internal financial controls and processes which would help in efficient conduct of its business operations, ensure security to its assets and timely preparation of reliable financial information.

The policies and procedures laid out by your Company capture the control environment prevalent in the organization. Over a period of three years, the business processes of your Company is reviewed through an internal audit process which reviews the systems on a continuous basis. The objective being to identify potential risk areas and come up with a comprehensive risk mitigation plan.

The Audit Committee of your Board met four times during the year. Review of audit observations covering the operations, consideration of accounts on a quarterly basis and monitoring the implementation audit of recommendations were some of the key areas which were dealt with by the Committee. The Statutory Auditors/ Internal Auditors were invited to attend the Audit Committee Meetings and make presentations covering their observations on adequacy of internal financial controls and the steps required to bridge gaps, if any. The Chief Financial Officer is a permanent invitee to the Audit Committee and other executives of the Company are invited to address, respond or provide clarifications to relevant issues as and when required.

RISK MANAGEMENT

Your Company has constituted the Risk Management Committee as mandated by SEBI for top 500 listed entities which was to be effective from 1st April, 2019. The Committee comprises of Directors and Senior Management as its Members as prescribed under Regulation 21 of the Listing Regulations as amended. The Company Secretary is the Secretary of the Committee.

Your Company has always endeavored to bring together elements of best practices for risk management in relation to existing and emerging risks faced by it at both strategic and operating level. The Company faces a variety of risks from external and internal sources. However, the objective is to be aware of different kinds of risks affecting the business. Rather than eliminating these 17

risks, the decision making process at your Company considers sensible risk taking, and thereby proactive steps are taken to ensure that business is undertaken in an environment which encourages a reasonable amount of risk taking and enables the Company to leverage market opportunities effectively.

The Board is responsible for determining the nature and extent of the principal risks that your Company is willing to take to achieve its strategic objectives and for maintaining sound risk management system. With the support of the Audit Committee, it carries out a review of the effectiveness of your Company's risk management process covering all material risks including strategic, financial, operational and also compliance levels.

Your Company has substantial operations all over the country and competes on the basis of brand appeal, loyalty, price value connotations and strong trade relationships. The Company's position is influenced by the economic, regulatory and political situations both nationally and at a state level and of the competitors. The principal risks impacting your Company's business and steps undertaken to mitigate them are as under:

 Regulatory restrictions could have an impact on long term revenue growth of the Company.

The Company operates under increasingly stringent regulatory regime (COTPA guidelines on packaging and labeling, advertising and promotion). This further gets complicated with adoption of differing regulatory regimes in different states and/or lack of consensus on interpretation/application.

Such restrictive regulations which are subjected to interpretation could result in not only penalties being imposed/loss of reputation, but also impair the Company's ability to communicate with adult smokers and/or to meet consumer expectations through new/ innovative brand launches or geographic expansion.

The Company addresses this risk by engaging in continuous social dialogue with stakeholders and regulatory community through industry bodies. At the same time, it works on developing strategies and capabilities to effectively launch competitive and consumer acceptable brands within the changing regulatory environment.

(ii) Taxation changes could have an impact on short-term revenue growth of the Company.

The Company's business is subjected to GST, excise and other cesses as may be made applicable, which could require the Company to take up product prices and in absence of such action, impact its business. The impact increases when due to changes in economic situation, consumer's disposal income reduces, resulting in downtrading to cheaper cigarettes including non-duty paid cigarettes or alternative tobacco products.

Such risks are addressed by the company through: (a) engagement with tax authorities at levels where appropriate; (b) regular management review to build a well laddered brand portfolio across new segments including new brand creation; and (c) capability buildup through investments in distribution infrastructure to increase geographical spread.

(iii) Regional disruptions could have an impact on short-term revenue growth of the Company as well as reputation.

Regional disturbances through state level restriction on trade or through terrorism and political violence including bandhs, strikes, have the potential to disrupt the Company's business operations. Such disruptions result in potential loss of assets and increased costs due to more complex supply chain arrangements and/or maintaining inefficient facilities.

The Company addresses this risk through developing secure multiple sourcing/delivery (supply chain) strategy and through Insurance cover and business continuity planning.

(iv) Counter party risk could have a potential impact on Company's capital and profitability.

The Company generates positive cash flows which are predominantly invested with financial institutions and mutual funds. Delay and/or default in settlement on maturity of such investments could result in liquidity and financial loss to Company.

Such risks are mitigated through investment based on principle of Safety; Liquidity & Returns (SLR) and with institutions having strong short-term and long-term ratings assigned by CRISIL.

(v) Data risks

The loss or misuse of sensitive

18

information, or its disclosure to outsiders, including competitors and trading partners, could potentially have a significant adverse impact on the Company's business operations and/or give rise to legal liability. For this purpose, the Company has put in place information technology policies and procedures which are reviewed regularly. Further, information technology controls like data back-up mechanism, disaster recovery center, authorization verification, etc. have also been established.

CORPORATE SOCIAL RESPONSIBILITY INITIATIVES

Your Company has formulated a Corporate Social Responsibility Policy with the objective to promote inclusive growth and equitable development of identified areas by contributing back to the society. Over the years, your Company has been involved in various social activities focusing on Health & Sanitation like construction of toilets under Swachh Ghar mission, Environment sustainability and Education.

The Company has with the help of Gramalaya, a non-profit organization constructed toilets in individual homes (of farmers living) in and around Jogulamba-Gadwal district of Telangana where your Company has its operations, under the 'Swachh Ghar' program of your Company. In addition to construction of toilets, the villages and the communities in the area are also sensitized about the importance of health & sanitation. Over 970 household toilets have already been constructed during the financial year and your Company has plans to extend it further to other houses in the same area and thereafter extend it to other areas.

Your Company has taken up an initiative of supporting environment sustainability by installing 300 solar street lights in 30 villages/towns in Jogulamba-Gadwal and Wanaparthy districts of Telangana.

In the field of Education, your Company has under the project Gyandeep supported for the supply of 2361 nos. of desk cum benches to 60 Government schools situated in Jogulamba-Gadwal, Adilabad, Medak and Jangaon districts of Telangana.

Your Company has also partnered with M/s. Akshaya Patra foundation to serve mid-day meals to over 5000 children covering over 129 schools present in and around Hyderabad.

Pursuant to the provisions of Section 135 and Schedule VII of the Companies Act, 2013, the Corporate Social Responsibility (CSR) Committee of the Board of Directors was formed to recommend the policy on Corporate Social Responsibility and monitor its implementation. The composition of the CSR Committee is given in the Annual Report on the CSR activities. The CSR policy is available on the Company's website at : www.vsthyd.com/i/ CSRPolicy.pdf.

The CSR Policy and the Annual Report on CSR activities is annexed herewith as **"Annexure B"** and forms part of this Report.

BUSINESS RESPONSIBILITY REPORT

The Listing Regulations mandates inclusion of Business Responsibility Report (BRR) as part of the Annual Report for top 500 listed entities based on market capitalization. In compliance with the Regulation, the BRR is provided as part of this Annual Report.

RELATED PARTY TRANSACTIONS

The related party transactions entered into by the Company during the year are in its ordinary course of business and on arm's length basis. There were no materially significant related party transactions between your Company and the Directors, Promoters, Key Managerial Personnel and other designated persons which may have a potential conflict with the interest of your Company at large. Prior approval for all the related party transactions is obtained from the Audit Committee.

Form AOC-2 for disclosure of particulars of contracts/arrangements, entered into by your Company with related parties is annexed herewith as **"Annexure D"** and forms part of this Report.

BOARD EVALUATION

Pursuant to the provisions of the Companies Act, 2013 as amended and Listing Regulations, the performance evaluation of the Board, the committees of the Board and individual Directors has been carried out. The manner in which the evaluation has been carried out has been explained in the Corporate Governance Report.

The performance evaluation of the Chairman and the Non-independent Directors was carried out by the Independent Directors. The Board of Directors expressed their satisfaction with the evaluation process.

REMUNERATION POLICY

Nomination and Remuneration Committee has formulated a policy relating to remuneration of directors, key managerial personnel and other employees which has been approved by the Board. The Remuneration Policy and the criteria for determining qualification, position, attributes and independence of a Director are stated in the Corporate Governance Report. The policy is also placed on the website of the Company and can be viewed at http://www.vsthyd.com/documents/ remuneration-policy.pdf.

MEETING OF INDEPENDENT DIRECTORS

The performance of the Non-Executive Director, the Chairman and the Board as a whole is done by the Board and the Independent Directors in their exclusive Meeting as per the policy formulated by the Board in this regard. In addition, the Independent Directors in such Meeting also review their role, functions and duties under the Companies Act, 2013 and the flow of information from the Management.

VIGIL MECHANISM

In terms of Section 177 of the Companies Act, 2013, the Company has formulated a Whistle Blower Policy as a vigil mechanism to encourage all employees and Directors to report any unethical behavior, actual or suspected fraud or violation of the Company's 'Code of Conduct and Ethics Policy' which also provides for adequate safeguard against victimization of person who use such mechanism and there is a provision for direct access to the chairman of the Audit Committee in appropriate/exceptional cases. The details of the Whistle Blower Policy is given in the Corporate Governance Report and also posted on the Company's website at: www.vsthyd.com/ i/WhistleBlower Policy.pdf.

DIRECTORS AND KEY MANAGERIAL PERSONNEL

Directors retiring by rotation

Mr. Naresh Kumar Sethi

Mr. Naresh Kumar Sethi [DIN:08296486], a nominee of the Raleigh Investment Company Limited, a British American Tobacco group Company was appointed as a Director of the Company with effect from 14th December, 2018 whose office is subject to retirement by rotation. His appointment was approved by the Members at the Annual General Meeting held on 28th August, 2019.

Pursuant to Article 93 of the Articles of Association of your Company, Mr. Naresh Kumar Sethi is liable to retire from the Board and being eligible, offers himself for re-election. Your Board recommends his reappointment.

Mr. Naresh Kumar Sethi is not a Director in any other Company in India. He is a Member in CSR Committee, Stakeholders Relationship Committee, Risk Management Committee and the Nomination & Remuneration Committee. Mr. Naresh Kumar Sethi does not hold any shares in the Company and is not related to any other Director of the Company.

Independent Directors

Ms. Rama Bijapurkar

At the Annual General Meeting of the Company held on 28th August, 2019, the Members have approved the appointment of Ms. Rama Bijapurkar as an Independent Director of the Company in accordance with Section 149 of the Companies Act, 2013, with effect from 1st April, 2019 to hold the office for a term of five consecutive years.

Mr. Sudip Bandyopadhyay

At the Annual General Meeting of the Company held on 28th August, 2019, the Members have approved the appointment of Mr. Sudip Bandyopadhyay as an Independent Director of the Company in accordance with Section 149 of the Companies Act, 2013, with effect from 1st June, 2019 to hold office for a term of five consecutive years.

Mr. Rajiv Gulati

At the Annual General Meeting of the Company held on 28th August, 2019, the Members have approved the appointment of Mr. Rajiv Gulati as an Independent Director of the Company in accordance with Section 149 of the Companies Act, 2013, with effect from 26th July, 2019 to hold office for a term of five consecutive years.

Also, the term of Ms. Mubeen Rafat, an Independent Director of the Company, who was appointed for a period of 5 years from 12th August, 2014 has come to an end during the year. The Board of Directors placed on record their appreciation for the contributions made by Ms. Mubeen Rafat to your Company during her tenure as an Independent Director.

All the Independent Directors have given a declaration in terms of Section 149(6) of the Companies Act, 2013 as amended and Regulation 25 of the Listing Regulations as amended for the financial year ended 31st March, 2020, that they meet the criteria of independence. They also declared that they are not aware of any circumstance or situation, which exist or may be reasonably anticipated, that could impair or impact their ability to discharge their duties as an Independent Director with an objective independent judgment and without any external influence. The Board carried out an assessment of the declarations and took the same on record.

None of the Independent Directors are related to any other director of the Company.

Key Managerial Personnel

The Managing Director Mr. Devraj Lahiri, the Chief Financial Officer Mr. Anish Gupta and the Company Secretary Mr. Phani K. Mangipudi are the Key Managerial Personnel as per the provisions of the Companies Act, 2013.

DIRECTORS' RESPONSIBILITY STATEMENT

Pursuant to Section 134(5) of the Companies Act, 2013 your Directors confirm that:

- in the preparation of the annual accounts, the applicable accounting standards have been followed along with proper explanation relating to material departures, if any;
- appropriate accounting policies have been selected and applied consistently. Judgement and estimates which are reasonable and prudent have been made so as to give a true and fair view of the state of affairs of your Company as on 31st March, 2020 and of the statement of profit and loss and cash flow of your Company for the period ended 31st March, 2020;

- proper and sufficient care has been taken for the maintenance of adequate accounting records in accordance with the provisions of the Companies Act, 2013 for safeguarding the assets of your Company and for preventing and detecting fraud and other irregularities;
- the annual accounts have been prepared on a going concern basis;
- 5. proper internal financial controls have been laid down to be followed by your Company and such internal financial controls are adequate and were operating effectively; and
- proper systems to ensure compliance with the provisions of all applicable laws have been devised, and such systems were adequate and operating effectively.

Criteria for selection and appointment of Directors

The Nomination and Remuneration Committee is responsible for identifying, screening, recommending to the Board a candidate for appointment as Director. Based on the recommendation of the Committee, the Board identifies the candidate for the position of Director. While identifying the candidate, inter alia the following are taken into consideration :

- Qualification, experience and expertise;
- Skills, abilities and personal contribution;
- Commitment to spare time to attend Board/Committee and other Meetings as may be necessary;

- Diversity of perspectives brought to the existing Board;
- Existing composition of the Board.

The qualification of the candidate is scrutinized by the Committee considering educational degree, college/institution, professional qualification if any, etc. In addition, there is also a criteria regarding minimum work experience and the positive attributes such as leadership quality, level of maturity, management capabilities, strategic vision, problem solving abilities, etc., on which the candidate is judicially scrutinized.

In case of an internal candidate, the senior management employee is also evaluated on the above criteria before being recommended for promotion as a Director. While considering reappointment of the Directors, their performance evaluation report is considered.

In case of Independent Director, the independence, integrity, expertise, experience and interest pecuniary or otherwise as per the statutory provisions are also assessed before appointment.

SIGNIFICANT & MATERIAL ORDERS PASSED BY THE REGULATORS OR COURTS OR TRIBUNALS

There are no significant or material orders passed by the Regulators, Courts or Tribunals which impact the going concern status of the Company and its future operations. However, Members' attention is drawn to the following:

TAXATION

i. Luxury Tax

The Government of AP introduced levy of luxury tax on cigarettes and its virus

was challenged before the High Court of AP and before Supreme Court which was struck down. The Commercial Tax department claimed that during pendency of the matter before the courts between 1999-2005, your Company had collected luxury tax amounting to ₹ 34.86 crores but not paid to the Government. Your Company denied collecting luxury tax and the litigation on the same is now pending before the appellate authority of the Department and the High Court of Telangana.

ii. Entry Tax

Entry Tax levy by the States of Bihar, West Bengal, Jharkhand and Assam has been challenged before the respective State High Courts by your Company, basis the directions of the Hon'ble Supreme Court. Demand of interest on entry tax was challenged before the High Court of Allahabad and is pending adjudication.

iii. Excise

a. Wrapping Materials

The Excise department has issued show cause notices demanding payment of duty of ₹ 4.51 crores on the ground that Gay Wrappers (printed paper used for wrapping cigarette packets) were manufactured and consumed by your Company without payment of duty during the period April 1996 to July 2015. Demand for the period till March 2002 has been adjudicated and the CESTAT decided in favour of your Company. Department preferred an appeal before the Supreme Court which is pending. Demands for period after March, 2002 till July, 2015 are yet to be adjudicated by the original authority.

b. Tobacco Refuse

Your Company has received show cause

notices demanding recovery of duty on cut tobacco used in the manufacture of tobacco refuse since January 2005 till June 2017 amounting to ₹14.52 crores. Demand for the period till October, 2013 has been adjudicated and the CESTAT decided in favour of your Company. Department preferred an appeal before Supreme Court which is pending. Demands for period after October, 2013 till June, 2017 are yet to be adjudicated by the original authority.

c. Service Tax

Your Company has received show cause notices from the Excise Department seeking to deny CENVAT credit availed on various input services on the ground that the same are not in relation to the manufacture of final products. Upon adjudication, credit on most of the services was allowed in favor of your Company. Some of them have been disputed. Since 2005, the matters are pending before various adjudicating authorities and before the CESTAT and are being effectively contested.

PUBLIC INTEREST LITIGATION (PIL)

i) PIL filed in the Andhra Pradesh High Court (now Telangana High Court) against the Central Government and the cigarette manufacturers including your Company, seeking strict implementation of Cigarettes and Other Tobacco Products (Prohibition of Advertisement And Regulation of Trade and Commerce, Production, Supply and Distribution) Act, 2003 (COTP Act) and applicable Rules has been dismissed as infructuous. Similarly, another PIL filed before the High Court of Bombay seeking directions to prohibit

insurance companies from investing in cigarette companies has been dismissed.

- ii) Your Company has been impleaded in the petition filed in the Supreme Court by an NGO called 'Centre for Transforming India' against the Union of India along with other cigarette manufacturers, Tobacco Institute of India, Bidi Manufacturers and Bidi Manufacturers' Association, seeking prohibition/ban of the manufacture, storage and sale of all forms of tobacco within the territory of India. This is being contested.
- iii) Petitions have also been filed in other courts such as High Court of Madhya Pradesh - Jabalpur, National Green Tribunal, Delhi seeking ban on sale of cigarettes and before High Court of Madhya Pradesh-Indore Bench, seeking directions to mention tar and nicotine content on cigarette packs by the manufacturers.

All of the above are being effectively contested by your Company.

FINANCIAL SERVICES BUSINESS

The Company Petition filed by the Official Liquidator before the High Court of Andhra Pradesh (now Telangana High Court) seeking directions against some of the Ex-Directors of ITC Agro Tech Finance and Investments Limited (ITCATF), the Company in liquidation, into which one of the subsidiaries of your Company, viz. VST Investments Limited was amalgamated, and its related matters are still pending final adjudication. 22

THE CIGARETTES AND OTHER TOBACCO PRODUCTS (PROHIBITION OF ADVERTISEMENT AND REGULATION OF TRADE AND COMMERCE, PRODUCTION, SUPPLY AND DISTRIBUTION) ACT, 2003 (COTPA)

- i. In view of the provisions of COTPA, various restrictions such as ban on advertising in print, visual media and outdoors, regulation of instore advertising, prohibition of sale of cigarettes to persons below the age of 18 years, etc. have been in force. Printing of pictorial warnings on cigarette packets, came into effect from 31st May, 2009 were further revised and the pictorial warning covering 85% of the front and back side of the packets was implemented w.e.f. 1st April, 2016 and is being duly complied with by your Company.
- ii. Your Company had also filed a writ petition in the Hon'ble High Court of Andhra Pradesh challenging The Cigarettes and Other Tobacco Products (Packaging & Labelling) Rules, 2006 and the Amendment Rules 2008, on the grounds inter alia that they are ultra vires of COTPA and therefore the notifications issued there under (including those seeking implementation of graphic health warnings) should be quashed. The said writ petition has been admitted but no interim orders were passed by the Hon'ble Court.
- iii. Before the High Court of Karnataka, a Writ Petition was filed by Tobacco Institute of India (TII) on behalf of your Company and

other manufacturers against the proposed notification dated 15th October, 2014 by Health Ministry to print health warning on both sides of the pack occupying 85% of space. The 85% health warning came into effect from 1st April, 2016. Your Company also filed a Writ Petition before the High Court bench at Dharwad against the implementation of 85% health warning. The Hon'ble Supreme Court on hearing a PIL filed by Health for Millions, constituted a Bench before the Karnataka High Court to hear all the matters relating to graphical health warning. The Writ Petitions filed by TII and your Company were heard before the Bangalore Bench and it was held on 15th December 2017 that the amendment made to the Packaging Rules imposing 85% graphic health warning is ultra vires the Constitution. Against the said Judgment, an appeal was filed by the Ministry of Health before the Supreme Court. A stay has been granted on the said judgement and is pending before the Supreme Court.

REAL ESTATE

The Government of Andhra Pradesh had filed a land grabbing case against your Company in 1991 in relation to a piece and parcel of vacant land which has been under possession and occupation by your Company for over four decades. By its judgment dated 28th July, 2010, the Special Court had held that your Company is not a land grabber but had given the State Government the right to initiate proceedings to recover possession of the land at some future date. Against this part of the judgement, your Company filed a writ petition before the then Hon'ble High Court of Andhra Pradesh to expunge that part of the Order giving such liberty to the Department despite the fact that your Company has already been declared not to be a land grabber. The writ petition is still pending. The State Government has also filed a writ petition in the Hon'ble High Court of Andhra Pradesh seeking to set aside the said judgment of the Land Grabbing Court. An interim Order was passed restraining your Company from changing the status of the land or creating any third party interest therein. Your Company is taking all the necessary steps for speedy disposal of the above writ petitions which are pending before the Court.

One more case of land grabbing was filed by the then Government of Andhra Pradesh against your Company in the year 1989 on a piece of land along with building called 'Lal-e-Zar', before the Special Court. In the year 2010, the Special Court passed a judgment stating that your Company is not a land grabber. After 7 years, the Government of Telangana filed an appeal before the Hon'ble High Court of Telangana and Andhra Pradesh seeking a direction from the court that the nature of the land not to be altered and no third party interest to be created. Your Company filed a counter and vacate stay application seeking permission to construct on the said land. Judgment was pronounced on the vacate stay petition allowing your Company to construct but with certain conditions. The State Government preferred an appeal before the Supreme Court which was dismissed.

PARTICULARS OF EMPLOYEES

The information required pursuant to Section 197 of the Companies Act, 2013 read with Rule 5(1) of the Companies (Appointment and Remuneration of Managerial Personnel) Rules, 2014 as amended in respect of employees of the Company, are annexed herewith as "Annexure E" and forms part of this Report. The statement containing particulars of employees as required under Section 197 of the Act read with Rule 5(2) of Companies (Appointment and Remuneration of Managerial Personnel) Rules, 2014 is provided in a separate annexure forming part of this Report. However, in terms of Section 136 of the Act, the Report and Accounts are being sent to the Members and others entitled thereto, excluding the information on employees' particulars which is available for inspection by the Members at the Registered Office of the Company during business hours on working days of the Company up to the date of the ensuing AGM. In case any Member is interested in obtaining a copy thereof, such Member may write to the Company Secretary of the Company.

The Nomination and Remuneration Committee of the Company has affirmed that the remuneration is as per the Remuneration Policy of the Company.

Your Directors take this opportunity to record their deep appreciation of the continuous support and contribution from all employees of your Company.

ANNUAL RETURN

As required under Section 92(3) of Companies Act, 2013 and Rule 12(1) of Companies (Management and Administration) Rules, 2014, an extract of Annual Return in Form MGT-9 is annexed as **"Annexure F"** and forms part of this Report.

A duly certified and filed copy of the annual return for the financial year 2019-20 will be made available on the website of the Company at www.vsthyd.com after the ensuing Annual General Meeting.

AUDITORS

Statutory Auditors

In compliance with the provisions of Sections 139 and 141 of the Companies Act, 2013 as amended and Companies (Audit and Audit Rules), 2014, including any statutory modification(s), reenactments and amendments thereof, for the time being in force, M/s. BSR& Associates LLP, Chartered Accountants, were appointed as the Statutory Auditors of the Company to hold office from the conclusion of the 85th AGM to the conclusion of the 90th AGM. This was subject to the ratification at every AGM during the aforementioned term of their appointment. However, the requirement of annual ratification has been dispensed with under the Companies (Amendment) Act, 2017 which has been notified on 7th May, 2018. The Report given by the Auditors on the financial statements of the Company is part of the Annual Report. There has been no qualification, reservation or adverse remark in their Report. During the year under review, the Auditors have not reported any matter under Section 143(12) of the Companies Act, 2013 and hence, no detail is required to be disclosed under Section 134(3)(ca) of the Companies Act, 2013.

Secretarial Auditor

Pursuant to the provisions of Section 204 of the Companies Act, 2013 and Rule 9 of the Companies (Appointment and Remuneration of Managerial Personnel) Rules, 2014, the Company appointed *M*/s. Tumuluru and Company Firm as Secretarial Auditor of the Company for the financial year 2019-20. The Secretarial Audit Report is annexed herewith as

"Annexure G" and forms part of this Annual Report.

There are no qualifications, reservations or adverse remarks in the Secretarial Audit Report.

COMPLIANCE WITH

SECRETARIAL STANDARDS

Your Company has complied with applicable Secretarial standards, i.e. on Meetings of the Board of Directors [SS-1] and on General Meetings [SS-2] issued by The Institute of Company Secretaries of India (ICSI) and approved by the Central Government under Section 118(10) of the Companies Act, 2013.

COST ACCOUNTS AND RECORDS

The maintenance of cost accounts and records as specified by the Central Government under Section 148(1) of the Companies Act, 2013 is not required by the Company.

CONSERVATION OF ENERGY, TECHNOLOGY ABSORPTION, FOREIGN EXCHANGE EARNINGS AND OUTGO

Information in accordance with clause (m) of sub-section (3) of Section 134 of the Companies Act, 2013 read with Rule 8 of Companies (Accounts) Rules, 2014 is given in the **"Annexure H"** forming part of this Report.

SUBSIDIARY/ASSOCIATES/JOINT VENTURES

Addition or cessation of subsidiaries, associates or joint ventures is not applicable to the Company as the Company does not have any subsidiary company, associates and joint ventures.

DEPOSITS

Your Company has stopped accepting fresh deposits for several years now. As on 31st March, 2020, your Company does not have any deposits for the purpose of its business, hence details of deposits is not applicable.

UTILISATION OF FUNDS

Your Company has not raised any funds

during the year through preferential allotment or Qualified Institutional Placement, as a result question of providing details of utilization of such funds does not arise.

DEBENTURE TRUSTEES

Your Company does not have any debentures and as a result, creation of debenture trustees does not arise.

THE FUTURE

Despite adverse market conditions, your Company is well placed to exploit opportunities through innovative new brand launches, coupled with expansion of operational areas.

ACKNOWLEDGEMENTS

The Directors are grateful to all valuable stakeholders of the Company viz., customers, shareholders, dealers, vendors, banks and other business associates for their excellent support rendered during the year. The Directors also acknowledge the unstinted commitment and valued contribution of all employees of the Company.

> On behalf of the Board, NARESH KUMAR SETHI Chairman DIN : 08296486

Dated this 21st day of May, 2020 Azamabad, Hyderabad - 500 020.



ANNEXURES TO THE DIRECTORS' REPORT

VST INDUSTRIES LIMITED

ANNEXURE A REPORT ON CORPORATE GOVERNANCE

The Directors present the Company's Report on Corporate Governance for the year ended 31st March, 2020.

1. COMPANY'S PHILOSOPHY ON CORPORATE GOVERNANCE

Your Company considers good Corporate Governance a pre-requisite for meeting the needs and aspirations of its Members and other stakeholders in the Company. The Board of Directors of your Company firmly believes that the same could be achieved by maintaining transparency in its dealings, creating robust policies and practices for key processes and systems with clear accountability, integrity, transparent governance practices and the highest standard of compliance.

2. BOARD OF DIRECTORS

(a) Composition and category of Directors

Name of the Director	Category	No. of outside directorships held *	No. of Memberships/Chair- manships of board committees of other companies [#]
Mr. Naresh Kumar Sethi ^s	Non-Executive Director	Nil	Nil
Mr. Devraj Lahiri	Managing Director	1	Nil
Ms. Rama Bijapurkar	Independent Non-Executive Director	4	3
Mr. Sudip Bandyopadhyay	Independent Non-Executive Director	7	7
Mr. Rajiv Gulati	Independent Non-Executive Director	Nil	Nil
Mr. S. Thirumalai	Non-Executive Director	Nil	Nil

Notes : There are no inter-se relationships between the Board Members.

Except Mr. S. Thirumalai who holds 25 equity shares, none of the other Directors hold any shares in the Company. There are no convertible instruments issued by the Company and hence none held by the Non-Executive Directors during the year ended 31st March, 2020. Also, Mr. S. Thirumalai was reclassified from being an Independent Director to a Non-Executive Director with effect from 26th July, 2019.

- * Other directorships exclude foreign companies, private limited companies, debt listed and alternate directorships.
- # Only Membership in Audit Committee and Stakeholders' Relationship Committee have been reckoned for other Committee Memberships.
- ^s Representing equity interest of promoter group British American Tobacco, U.K.

Directorships and Committees held in other listed companies

Ms. Rama Bijapurkar is on the Board and Member/Chairperson of the Committees* in the following listed companies:-

Name of the Director	Directorship held in the other companies	Name of the Committee	Whether Chairman or Member
	Mahindra & Mahindra Financial Services Ltd. – Independent Director	Audit Committee Stakeholders Relationship Committee	Member Chairperson
Ms. Rama	Nestle India Limited – Independent Director	Stakeholders Relationship Committee	Chairperson
Bijapurkar	Emami Limited – Independent Director	-	-
	ICICI Bank Limited – Independent Director	-	-

Mr. Sudip Bandyopadhyay is on the Board and Member/Chairman of the Committees* in the following listed companies:-

Name of the	Directorship held in the other	Name of the Committee	Whether Chairman
Director	companies		or Member
Mr.Sudip	Wall Street Finance Limited - Director	Audit Committee	Member
Bandyopadhyay		Stakeholders Relationship Committee	Member

* Only Audit & Stakeholders Relationship Committees considered

(b) Attendance of each Director at the Board Meetings and the last Annual General Meeting (AGM)

Name of the Director	No. of Board Meetings held	May 3, 2019	July 26, 2019	August 28, 2019	November 4, 2019	January 22, 2020	AGM held on August 28, 2019
Mr. Naresh Kumar Sethi	5	Yes	Yes	Yes	Yes	Yes	Yes
Mr. Devraj Lahiri	5	Yes	Yes	Yes	Yes	Yes	Yes
Ms. Rama Bijapurkar	5	Yes	Yes	Yes	Yes	Leave of Absence	Yes
Mr. Sudip Bandyopadhyay ¹	5	NA	Yes	Yes	Yes	Yes	Yes
Mr. Rajiv Gulati ²	5	NA	NA	Yes	Yes	Yes	Yes
Mr. S. Thirumalai	5	Yes	Yes	Yes	Yes	Yes	Yes
Mr. Pradeep V. Bhide ³	5	Yes	NA	NA	NA	NA	NA
Ms. Mubeen Rafat ⁴	5	Yes	NA	NA	NA	NA	NA

¹ Appointed as Director w.e.f 1st June, 2019.

- ² Appointed as Director w.e.f 26th July, 2019.
- ³ Resigned as Director w.e.f. 1st July, 2019.
- ⁴ Ceased to be a Director w.e.f. 12th August, 2019.

None of the Independent Non-Executive Directors has any pecuniary relationship or transactions with the Company, its promoters or its senior management which in the judgement of Board may affect the independence of the Director except receiving sitting fees for attending Board/Committee Meetings and commission from the Company.

In the opinion of the Board, the Independent Directors fulfill the conditions specified in these regulations and are independent of the Management.

(c) Other details

The Board of Directors of your Company is routinely presented with all requisite information inter alia as required under the Companies Act, 2013 and the Listing Regulations. Detailed agenda notes containing details required for decision making are circulated to the Directors in advance. The Meetings are held as per the calendar finalized in consultation with the Board Members and the notice and agenda of the Meetings are circulated well in advance.

The Board exercises its powers subject to the provisions of the Companies Act, 2013, Memorandum & Articles of Association, the Listing Regulations and other statutory provisions. The Board reviews the performance and takes on record the actions taken by the Company/Management on its suggestions. The Board meets at least four times a year and the gap between two meetings is not more than 120 days.

None of the Directors on the Board is a Member of more than ten committees or a Chairman of more than five such committees, across all the companies in which he/she is a Director as required under Regulation 26 of the Listing Regulations.

The Board has identified the following core skills/expertise/competencies which are required and available with reference to the business environment in which the Company operates:

Name of the Director	Skills/expertise/competencies of the Director
Mr. Naresh Kumar Sethi	Governance, Marketing and Business Strategy
Mr. S. Thirumalai	Finance & Regulatory
Ms. Rama Bijapurkar	Business Strategy, Marketing & Governance
Mr. Sudip Bandyopadhyay	Business Strategy & Finance
Mr. Rajiv Gulati	Business Strategy & Marketing
Mr. Devraj Lahiri	Business Strategy & Marketing

Independent Directors' Meeting

During the year, the Independent Directors met on 3rd May, 2019 without the presence of Non-Independent Directors and Members of management inter alia to review their role, functions and duties. They further reviewed the guidelines of professional conduct as enumerated in Schedule IV (Code for Independent Directors) to the Companies Act, 2013. During the said Meeting, the Independent Directors reviewed the performance of the Non-Executive Director, including the Chairman and the Board as a whole.

They also assessed the quality, quantity and timeliness of flow of information between the Company management and the Board that is necessary for the Board to effectively and reasonably perform its duties and found them to be satisfactory.

(d) Familiarization Programme for Independent Directors

In order to familiarize the Independent Directors with the Company and to inform them about their roles, rights and responsibilities, the Company conducts orientation programs by various departmental heads such as Legal & Secretarial, Marketing, Finance, Technical, etc. The Independent Director is also taken for a market visit, visit to tobacco growing areas, leaf division and tour of the plant. In addition to the above, any other detail which the Director wants or any other department or function which the Director wants to meet is also arranged. The Policy on Familiarization Programme for Independent Directors and the details of such familiarisation programmes are disseminated on the website of the Company (www.vsthyd.com/i/Familiarisation Program.pdf).

The Board also carried out an assessment of the Independent Directors and confirmed that in its opinion they fulfill the conditions of independence as specified under the Companies Act and the Listing Regulations as amended and are independent of management.

3. AUDIT COMMITTEE

(a) Terms of Reference

The primary objective of the Committee is to monitor and provide an effective supervision of the financial reporting process, to ensure accurate and timely disclosures with highest level of transparency, integrity and quality of financial reporting. The terms of reference of the Audit Committee covers all the matters specified under Section 177 of the Companies Act, 2013 and those enumerated in Regulation 18 of the Listing Regulations. The terms of reference of the Audit Committee are as under :

- 1. Oversight of the Company's financial reporting process and the disclosure of its financial information to ensure that the financial statement is correct, sufficient and credible;
- 2. Recommendation for appointment, remuneration and terms of appointment of auditors of the Company;
- 3. Approval of payment to statutory auditors for any other services rendered by the statutory auditors;
- 4. Reviewing, with the management, the annual financial statements and auditor's report thereon before submission to the Board for approval, with particular reference to :
 - a. Matters required to be included in the Director's Responsibility Statement to be included in the Board's report in terms of clause (c) of sub-section 3 of Section 134 of the Companies Act, 2013;

- b. Changes, if any, in accounting policies and practices and reasons for the same;
- c. Major accounting entries involving estimates based on the exercise of judgment by management;
- d. Significant adjustments made in the financial statements arising out of audit findings;
- e. Compliance with listing and other legal requirements relating to financial statements;
- f. Disclosure of any related party transactions;
- g. Modified Opinion(s) in the draft audit report.
- 5. Reviewing, with the management, the quarterly financial statements before submission to the Board for approval;
- 6. Reviewing with the management, the statement of uses/application of funds raised through an issue (public issue, rights issue, preferential issue, etc.), the statement of funds utilized for purposes other than those stated in the offer document/ prospectus/notice and the report submitted by the monitoring agency monitoring the utilization of proceeds of a public or rights issue, and making appropriate recommendations to the Board to take up steps in the matter;
- 7. Review and monitor the auditor's independence and performance, and effectiveness of audit process;
- 8. Approval or any subsequent modification of transactions of the Company with related parties;
- 9. Scrutiny of inter-corporate loans and investments;
- 10. Valuation of undertakings or assets of the Company, wherever it is necessary;
- 11. Evaluation of internal financial controls and risk management systems;
- 12. Reviewing with the management, performance of statutory and internal auditors, adequacy of the internal control systems;
- 13. Reviewing the adequacy of internal audit function, if any, including the structure of the internal audit department, staffing and seniority of the official heading the department, reporting structure coverage and frequency of internal audit;
- 14. Discussion with internal auditors of any significant findings and follow up thereon;
- 15. Reviewing the findings of any internal investigations by the internal auditors into matters where there is suspected fraud of irregularity or a failure of internal control systems of a material nature and reporting the matter to the Board;
- 16. Discussion with statutory auditors before the audit commences, about the nature and scope of audit as well as post-audit discussion to ascertain any area of concern;
- 17. To look into the reasons for substantial defaults in the payment to the depositors, debenture holders, shareholders (in case of non-payment of declared dividends) and creditors;
- 18. To review the functioning of the Whistle Blower mechanism;
- 19. Approval of appointment of CFO (i.e. the Whole-time Finance Director or any other person heading the finance function or discharging that function) after assessing the qualifications, experience and background, etc. of the candidate;
- 20. Carrying out any other function as is mentioned in the terms of reference of the Audit Committee.

The Audit Committee mandatorily reviews the following information:

- 1. Management discussion and analysis of financial condition and results of operations;
- 2. Statement of significant related party transactions (as defined by the Audit Committee) submitted by management;
- 3. Management letters/letters of internal control weaknesses issued by the statutory auditors;
- 4. Internal audit reports relating to internal control weaknesses;
- 5. The appointment, removal and terms of remuneration of the internal auditor shall be subject to review by the Audit Committee; and

- 6. Statement of deviations:
- a] Quarterly statement of deviation(s) including report of monitoring agency, if applicable, submitted to stock exchange(s) in terms of Regulation 32(1);
- b] Annual statement of funds utilized for purposes other than those stated in the offer document/prospectus/notice in terms of Regulation 32(7).

(b) Composition, Meetings and Attendance during the financial year

		Attendance at the Audit Committee Meetings held on					
Name of the Member	Category	May 3, 2019	July 26, 2019	November 4,	January 22,		
				2019	2020		
Mr. Sudip	Independent Non-	-	Yes	Yes	Yes		
Bandyopadhyay ¹	Executive Director [Chairman]						
Ms. Rama Bijapurkar	Independent Non-	Yes	Yes	Yes	Leave of		
	Executive Director				Absence		
Mr. Rajiv Gulati ²	Independent Non-	-	-	Yes	Yes		
	Executive Director						
Mr. S. Thirumalai	Non-Executive Director	Yes	Yes	Yes	Yes		
Mr. Pradeep V. Bhide ³	Non-Executive Director	Yes	NA	NA	NA		
Ms. Mubeen Rafat ⁴	Independent Non-	Yes	NA	NA	NA		
	Executive Director						

- ¹ Appointed as Chairman of the Committee w.e.f. 28th August, 2019.
- ² Appointed a Member of the Committee w.e.f 26th July, 2019.
- ³ Resigned as Director w.e.f. 1st July, 2019
- ⁴ Ceased to be a Director w.e.f. 12th August, 2019

The representatives of the statutory auditors and internal auditors and the CFO are the permanent invitees and they have attended all the Meetings held during the year. The Company Secretary is the Secretary to the Committee. Minutes of the Audit Committee Meetings are circulated to the Members of the Board of Directors and taken note of.

4. Nomination and Remuneration Committee:

(a) Terms of Reference

Pursuant to Section 178 of Companies Act, 2013 read with Regulation 19 of the Listing Regulations as amended, the terms of reference are as under:

- a) Identify persons who are qualified to become Directors in accordance with the criteria laid down;
- b) Lay down the criteria for appointment at senior management level;
- c) Recommend to the Board, appointment and removal of Directors;
- d) To vet and approve recommendations from the Executive Directors for the appointment and succession of senior managers;
- e) Formulate a criteria for evaluation of every Director's performance;
- f) Formulate criteria for determining qualifications, positive attributes and independence of a Director;
- g) Recommend to the Board, a policy relating to remuneration for Directors, Key Managerial Personnel & other employees;
- h) Recommend to the Board, all remuneration payable to senior management;
- i) Assess, approve or recommend the training and development requirements of Directors and senior management as recommended by the Executive Directors;
- i) Devising a policy on Board Diversity.

(b) Composition, Meetings and Attendance during the financial year

Name of the Member	Category	Attendance at the Nomination & Remuneration Committee Meetings held on		
		May 3, 2019	July 26, 2019	
Ms. Rama Bijapurkar 1	Independent Non-Executive Director	-	-	
Mr. Sudip Bandyopadhyay	Independent Non-Executive Director	-	Yes	
Mr. Rajiv Gulati	Independent Non-Executive Director	-	Yes	
Mr. Naresh Kumar Sethi	Non-Executive Director	Yes	Yes	
Mr. S. Thirumalai	Non-Executive Director	Yes	Yes	
Mr. Pradeep V. Bhide ²	Non-Executive Director	Yes	NA	
Ms. Mubeen Rafat ³	Independent Non-Executive Director	Yes	NA	

1 Appointed as Chairperson of the Committee w.e.f. 28th August, 2019.

2 Resigned as Director w.e.f. 1st July, 2019

3 Ceased to be a Director w.e.f. 12th August, 2019

The Company Secretary acts as Secretary to the Committee.

(c) Remuneration Policy

Purpose

The remuneration policy defines the compensation or remuneration philosophy of the organisation. It specifies about the drivers of the philosophy, where the Company positions itself in the overall industry/market related percentile, who are the comparators for the purpose of remuneration.

Scope

It covers the Executive Directors and management level employees of the Company comprising of senior management, middle management and junior management.

Compensation Philosophy

The Company's compensation philosophy reflects on the guiding principles of aligning with Company objective of sustained improvement in performance, promoting a culture of meritocracy, creating a linkage to corporate & individual performance, market competitiveness and positive influence on the employee contribution and continuity.

The Company's remuneration philosophy aligns with broader HR strategy which reinforces employee value proposition through enabling work environment, empowering and engaging work culture.

The remuneration philosophy is driven by :

- 1. Business performance Remuneration as an effective instrument to enhance performance and therefore link as an optimum mix of individual & company performance.
- 2. Remuneration practices support and encourage meritocracy based on objectivity, fairness & transparency.
- 3. Remuneration policy will act as motivational tool & drive the desired positive behaviors and thus improve the overall organizational health and performance.
- 4. Taking in to the competitive context, remuneration is based on market/industry positioning vis-a-vis relevant competitors.

For determining the market/industry positioning, FMCG, manufacturing form the basket of comparators with primary focus on FMCG sector. The list of the comparators and the positioning of the remuneration structure is reviewed periodically as may be required but at least once in three years in tune with the requirement of the Company.

Employee compensation positioning is determined by his/her performance as assessed on the basis of the applicable performance management system.

Policy Definition

Remuneration policy of the Company has been designed to attract, retain and motivate the employees and Directors of the quality required to run the Company successfully. The remuneration is directly linked to the individual performance and is measurable on specified benchmarks as set by the Company. The remuneration is an optimum mix of fixed and variable pay and comprises of the components as mentioned under:

a. Fixed components: Comprising of (i) Basic salary; (ii) Fixed allowances & perquisites; (iii) Retiral benefits.

b. Variable components: Comprising of performance linked bonus, paid annually.

Individual compensation fixation is as under:

Executive Directors & senior management: Compensation fitment for Executive Directors is in the top quartile or thereabout and for senior management, above the median of the market/industry positioning.

Middle & junior management : Individual compensation fitment in this category is around the median of the market/industry positioning.

The variable component of the salary at the junior management starts at 10% of the total cost of the Company and goes up to 35% for senior management. The variable component for the Executive Directors is subject to statutory provisions and approval of the shareholders.

The Company's performance management system differentiates the executives under four categories and they are accordingly rated based on the agreed key result areas. The reward is linked to the performance rating.

The review of the compensation structure in line with the market shall be done periodically as may be required but at least once in three years. All other perquisites and benefits shall also be reviewed at least once in three years.

Remuneration of Non-Executive Directors

Non-executive directors of the Company are paid sitting fees for attending Board & Committee Meetings, reimbursement of expenses for attending the Meetings and remuneration / commission as a percentage of net profit, as approved by the Members within the overall limit prescribed under the law and they are not eligible for any stock options.

Criteria for selection and appointment of Directors

Criteria for selection and appointment of Directors is given as part of the Board Report.

Criteria for performance evaluation

Pursuant to the provisions of the Companies Act, 2013 and Regulation 19 of the Listing Regulations, criteria for performance evaluation of individual Directors, Board as a whole as well as the Board Committees has been formulated.

Performance of the Directors was evaluated on broad criteria such as contribution to the Board and Committees thereof; contribution to effective Board governance; contribution to the Company and management to achieve its plans, goals, corporate strategy and risk mitigation; level of preparedness; level of participation in the Board and Committee Meetings etc. In addition to the above parameters, the performance of Executive Director was also evaluated against his Key Responsibility Areas (KRAs). The Chairman's performance was evaluated by Independent Directors on above parameters after considering the views of Executive and Non-Executive Directors. Independent Directors were also assessed by the entire Board (excluding the person being evaluated), based on their performance, fulfillment of the Independence criteria and their independence from the management vis-à-vis Code for Independent Directors under Schedule IV of the Companies Act, 2013. A structured format for evaluation of the Directors on the above parameters has been prepared for the purpose. Director being evaluated does not participate in the evaluation process.

The performance of Board Committees were evaluated by the Board on the basis of their achievement of charter and role of each Committee. The performance of Board as a whole was evaluated by the Independent Directors on the basis of its duties and responsibilities as per terms of reference. The evaluation also assesses the Board composition, need for induction/ change in Directors, Board's role in contributing to the growth and progress of the Company, etc.

The overall outcome from the evaluation was that the Board and its individual Directors are performing effectively and that the Board is well supported to focus on strategy, governance and compliance.

(d) Details of remuneration paid to all the Directors for the financial year ended 31st March, 2020

Name	Position	Salary / Remu- neration ₹	Allowances, benefits and contributions to Provident/ Pension and Other Funds ₹	Performance Linked Bonus ₹	Other Remu neration ₹	Commi- ssion ₹	Sitting Fees ₹	Total ₹
Mr. Naresh	Chairman-	-	-	-	83,33,336	80,00,000	4,00,000	1,67,33,336
Kumar Sethi	Non-Executive Director							
Mr. Devraj Lahiri	Managing Director	1,04,76,000	1,11,73,798	1,57,14,000	-	-	-	3,73,63,798
Ms. Rama	Independent Non-	-	-	-	-	55,00,000	6,80,000	61,80,000
Bijapurkar	Executive Director							
Mr. Sudip	Independent Non-	-	-	-	-	47,00,000	7,80,000	54,80,000
Bandyopadhyay	Executive Director							
Mr. Rajiv Gulati	Independent Non-	-	-	-	-	38,00,000	6,00,000	44,00,000
	Executive Director							
Mr. S. Thirumalai	Non-Executive	-	-	-	16,66,664	50,00,000	12,40,000	79,06,664
	Director							
Mr. Pradeep	Chairman-	-	-	-	-	-	2,80,000	2,80,000
V. Bhide ¹	Non-Executive Director							
Ms. Mubeen	Independent Non-	-	-	-	-	-	3,10,000	3,10,000
Rafat ²	Executive Director							

¹ Resigned as Director w.e.f. 1st July, 2019

² Ceased to be a Director w.e.f. 12th August, 2019

The Company has no stock option scheme and hence no stock options have been granted to the Directors.

Benefits for Managing Director include gas, electricity, water, furnishings, medical reimbursement and leave travel concession for self and family, club fees, personal accident insurance, etc. in accordance with the Rules of the Company, the monetary value of such perquisites being limited to ₹ 36,00,000 per annum. In addition, the following perquisites are provided which are not included in the above monetary limit:

- a. Rent free furnished accommodation owned / leased / rental by the Company or housing allowance in lieu thereof, subject to a maximum of 30% of Consolidated Salary;
- b. Contribution to provident fund and superannuation fund up to a maximum of 27% of salary and contribution to gratuity fund up to 8.33% of salary as limited and defined in the Rules of the respective funds, or up to such other limit as may be prescribed under the Income Tax Act, 1961 and the Rules thereunder for this purpose;
- c. Use of Company car for official purposes and telephone at residence and cell phone (including payment for local calls and long distance official calls);
- d. Encashment of unavailed leave as per the Rules of the Company at the time of retirement/cessation of service;
- e. Long service award as per the Rules of the Company;
- f. Costs and expenses incurred by the Company in connection with joining/transfer from one location to another as per the Rules of the Company.

The appointment of Executive Directors is governed by Resolutions passed by the Board of Directors and the Members of the Company, which cover the terms and conditions of such appointment, read with the service rules of the Company. The notice period for Executive Directors is six months as per Article No.101 of Articles of Association of the Company. No significant material transactions have been made with the Non-Executive Directors vis-a-vis the Company. There are no service contracts entered into and no severance fees paid to the Directors.

Performance of the Managing Director is evaluated basis his achievement as determined by the Key Result Areas identified and agreed at the beginning of the year.

(e) Criteria for making payments to Non-Executive Directors

The Board periodically reviews the criteria for making payments to Non-Executive Directors. The Non-Executive Directors are paid sitting fees for attending each Meeting of the Board or its Committee as per the details given below:

	From 1st April to 25th July, 2019	From 26th July, 2019
Board Meeting	- ₹80,000	₹1,00,000
Audit Committee	- ₹70,000	₹1,00,000
Stakeholders Relationship Committee	- ₹30,000	₹ 50,000
Nomination & Remuneration Committee	- ₹50,000	₹ 80,000
Corporate Social Responsibility Committee	- ₹30,000	₹ 80,000
Risk Management Committee	- ₹50,000	₹ 80,000
Strategy Committee		₹ 80,000

Members of the Company have approved payment of Commission not exceeding one percent of the net profits to the Non-Executive Directors of the Company for each of the five financial years commencing from 1st April, 2018. Commission paid to Non-Executive Directors is determined based on their performance evaluation and on the basis of their Memberships in various Committees of the Board.

5. STAKEHOLDERS' RELATIONSHIP COMMITTEE

In terms of Section 178 of the Companies Act, 2013 and Regulation 20 of the Listing Regulations as amended, the Committee inter alia looks after the redressal of investors' complaints, issue of duplicate shares, reviews the work of Registrar and Share Transfer Agents, etc.

		Attendance at the Stakeholders' Relationship Committee Meetings held on			
Name of the Member	Category	May 3, 2019	July 26, 2019	November 4, 2019	January 22, 2020
Ms. Rama Bijapurkar	Independent Non-Executive Director [Chairperson]	Yes	Yes	Yes	Leave of Absence
Mr. Rajiv Gulati	Independent Non- Executive Director	NA	NA	Yes	Yes
Mr. Naresh Kumar Sethi	Non-Executive Director	Yes	Yes	Yes	Yes
Mr. S. Thirumalai	Non-Executive Director	Yes	Yes	Yes	Yes
Mr. Devraj Lahiri	Managing Director	Yes	Yes	Yes	Yes
Ms. Mubeen Rafat ¹	Independent Non- Executive Director	Yes	NA	NA	NA

Composition, Meetings and Attendance during the financial year:

¹ Ceased to be a Director w.e.f. 12th August, 2019

The Company Secretary acts as the Secretary to the Committee.

- i) Name and designation of Compliance Officer : Phani K. Mangipudi, Company Secretary
- ii) Number of shareholders' complaints received and attended during the financial year ended 31st March, 2020

Nature of complaints / queries	Received	Attended	Pending
Non-receipt of annual reports	1	1	Nil
Non-receipt of dividend warrants	109	109	Nil
Non-receipt of share certificates	25	25	Nil
Letters from stock exchanges / SEBI	7	7	Nil

The shareholders/investors complaints and other complaints are normally responded to as prescribed by SEBI under general norms for processing documents, transfers etc., except where constrained by disputes or legal impediments. There are some pending cases relating to disputes over the title to shares in which the Company has been made a party. However, these cases are not material in nature.

6. CORPORATE SOCIAL RESPONSIBILITY COMMITTEE

In compliance with the provisions of Section 135 of the Companies Act, 2013, Corporate Social Responsibility Committee has been constituted.

The terms of reference of the Committee are as under :

- Identify the areas for carrying out the activities and formulate policy to undertake the same;
- Identify the projects, programs for specific area of activity, finalise the budget and earmark the expenditure for each activity and recommend the same to the Board every year;
- To determine the location where CSR activities shall be undertaken;
- To monitor the progress of the projects/activities from time to time;
- To nominate employees who shall be responsible for implementation, execution and monitoring of CSR activities;
- To hire services of external service providers, Non-Governmental Organisations (NGOs), volunteers, professionals, consultants, specialized agencies, etc., if required, to undertake such activities.

Composition, Meetings and Attendance during the financial year

		Attendance at the CSR
Name of the Member	Catagony	Committee Meetings held on
	Category	May 3, 2019
Ms. Mubeen Rafat ¹	Independent Non-Executive Director [Chairperson]	Yes
Mr. Pradeep V. Bhide ²	Non-Executive Director	Yes
Mr. Rajiv Gulati ³	Independent Non-Executive Director	NA
Ms. Rama Bijapurkar	Independent Non-Executive Director	Yes
Mr. Naresh Kumar Sethi	Non-Executive Director	Yes
Mr. S. Thirumalai	Non-Executive Director	Yes
Mr. Devraj Lahiri	Managing Director	Yes

¹ Ceased to be a Director w.e.f. 12th August, 2019

- ² Resigned as Director w.e.f. 1st July, 2019.
- ³ Appointed as Chairman of the Committee w.e.f. 28th August, 2019.

The Company Secretary acts as the Secretary to the Committee.

7. SUBSIDIARY COMPANY

The Company does not have any material subsidiary company as defined in Regulation 16 of the Listing Regulations. Hence, no policy for determining material subsidiaries has been framed.

8. RISK MANAGEMENT

The Company has laid down procedures to inform Board Members about the risk assessment and minimization procedures. The Company has constituted the Risk Management Committee in terms of Regulation 21 of Listing Regulations effective from April 2019.

Composition, Meetings and Attendance during the financial year

Name of the Member	Category	Attendance at the Risk Management Committee Meetings held on May 3, 2019		
Mr. S. Thirumalai	Non-Executive Director [Chairman]	Yes		
Mr. Pradeep V. Bhide 1	Non-Executive Director	Yes		
Ms. Mubeen Rafat ²	Independent Non-Executive Director	Yes		
Mr. Sudip Bandyopadhyay ³	Independent Non-Executive Director	NA		
Ms. Rama Bijapurkar	Independent Non-Executive Director	NA		
Mr. Rajiv Gulati	Independent Non-Executive Director	NA		
Mr. Naresh Kumar Sethi	Non-Executive Director	NA		
Mr. Devraj Lahiri	Managing Director	Yes		
Mr. Anish Gupta	Senior Management	Yes		
Mr. Kalyan Basu	Senior Management	Yes		
Mr. S. Sriram	Senior Management	Yes		

¹ Resigned as Director of the Company w.e.f. 1st July, 2019.

² Ceased to be a Director w.e.f. 12th August, 2019

³ Appointed as Chairman of the Committeee w.e.f. 28th August, 2019.

The Company Secretary acts as the Secretary to the Committee.

9. GENERAL BODY MEETINGS

(i) Location and time of last three Annual General Meetings are as under:

Year	Venue	Date	Time
2018-19	Hotel Taj Krishna, Banjara Hills, Hyderabad	28.8.2019	09.30 a.m.
2017-18	Hotel Taj Krishna, Banjara Hills, Hyderabad	28.9.2018	09.30 a.m.
2016-17	Hotel Taj Krishna, Banjara Hills, Hyderabad	02.8.2017	09.30 a.m.

(ii) The following Special Resolutions were passed by the Members at the last three Annual General Meetings:

Annual General Meeting held on 28th August, 2019

No special resolutions were passed

Annual General Meeting held on 28th September, 2018

Payment of remuneration by way of Commission to Non-Executive Directors

Annual General Meeting held on 2nd August, 2017

No special resolutions were passed

(iii) No special resolution was passed through postal ballot during the year. No special resolution is proposed to be conducted through postal ballot.

10. MEANS OF COMMUNICATION

The quarterly/half yearly financial results are announced within 45 days of close of each quarter. The annual audited financial results are announced within 60 days from the close of the financial year as per the requirements of the Listing Regulations. The aforesaid financial results are disclosed to BSE Limited [BSE] and The National Stock Exchange of India Limited [NSE] where the Company's securities are listed. The quarterly, half yearly and annual financial results are published in Business Standard and in a vernacular newspaper i.e., Andhra Prabha/Nava Telangana. The results along with other official information are also posted on the Company's website viz., www.vsthyd.com.

During the year, there were no presentations made to institutional investors or to the analysts.

The Stock Exchanges viz., BSE and NSE, maintain separate online portals for electronic submission of information. As part of the Listing Regulations compliances, all the disclosures, results and other communications are filed electronically on these online portals.

11. GENERAL SHAREHOLDER INFORMATION

Date, Time and Venue of the Annual General Meeting

29th July, 2020 at 1.30 p.m. (IST) through Video Conference (VC)/Other Audio Visual Means (OAVM).

Financial year : 1st April, 2020 to 31st March, 2021

Financial Calendar 2020-21 [Tentative]

First quarter results	July, 2020
Second quarter and half yearly results	October, 2020
Third quarter results	January, 2021
Annual results	April, 2021

Dates of Book Closure : 22nd July, 2020 to 29th July, 2020 [both days inclusive]

Dividend Payment Date : Within 30 days of the AGM date.

Listing on Stock Exchanges with Stock Code:

S.No.	Name of the Stock Exchange	Stock Code
1	BSE Limited	
	25th Floor, Phiroze Jeejeebhoy Towers, Dalal Street, Mumbai – 400 001	509966
2	National Stock Exchange of India Limited	
	Exchange Plaza, C-1, Block G, Bandra-Kurla Complex, Bandra (E),	VSTIND
	Mumbai – 400 051	

Annual Listing Fees have been paid to the above stock exchanges.

Pariad	¹ B	SE	² NS	SE
Period	High ₹	Low ₹	High ₹	Low ₹
April, 2019	3838.00	3298.20	3675.00	3311.00
May, 2019	3634.05	3341.05	3623.85	3320.00
June, 2019	3568.25	3412.00	3560.05	3420.00
July, 2019	3586.00	3166.80	3870.00	3150.10
August, 2019	3517.75	3276.00	3515.40	3300.00
September, 2019	3800.00	3401.55	3825.00	3407.00
October, 2019	3999.00	3626.65	3999.90	3618.10
November, 2019	4673.00	3812.35	4676.10	3779.95
December, 2019	4399.90	3906.00	4353.75	3966.00
January, 2020	4856.45	4156.70	4848.00	4160.00
February, 2020	4510.75	4060.00	4551.70	4050.00
March, 2020	4198.90	2550.00	4219.95	2536.00

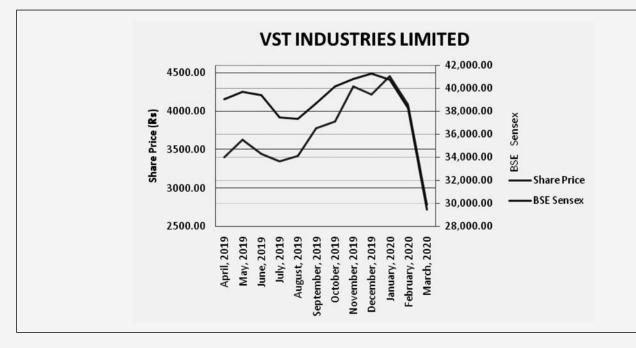
Market Price Data: High/Low during each month in the last financial year (2019-20)

¹ Source – www.bseindia.com

² Source – www.nseindia.com

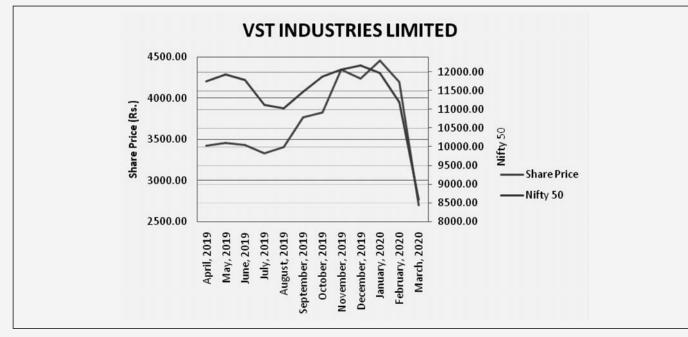
Performance in comparison with BSE Sensex

[based on closing price/Sensex] [Source:www.bseindia.com]



Performance in comparison with Nifty 50

[based on closing price/Nifty 50] [Source: www.nseindia.com]



None of the securities of the Company were suspended from trading during the year.

Registrar and Transfer Agents

As a Member of the Company, you are encouraged to contact the Registrar and Transfer Agents for all your shares related services and queries at the below address:

KFin Technologies Private Limited Karvy Selenium Tower B, Plot No. 31 & 32, Financial District, Nanakramguda, Gachibowli, Hyderabad - 500 032, Telangana. Tel: + 91-40-67161606 Fax: + 91-40-23420814 email: einward.ris@kfintech.com

Contact Person: Mr. Praveen Chaturvedi – General Manager – Corporate Registry Mr. Raghu Veedha – Deputy Manager – Corporate Registry

Share Transfer System

The share transfers which are received in physical form are registered and returned in the normal course within an average period of 15 days from the date of receipt, if the documents are clear in all respects. The Board has delegated the authority for approving transfer, transmission etc., of the Company's securities to the Share Transfer Committee comprising of Managing Director and Company Secretary. A summary of transfer and transmission of shares of the Company approved is placed at the Meeting of the Stakeholders' Relationship Committee.

Requests for dematerialisation of shares are processed and confirmation is given to the respective depositories i.e., National Securities Depository Limited (NSDL) and Central Depository Services (India) Limited (CDSL) within 2 working days from the date of receipt of request. There are no pending share transfers as at 31st March, 2020.

Slab	No. of Shares	%	No. of Shareholders	%
1 - 500	8,85,021	5.73	15,208	95.03
501 - 1000	3,05,679	1.98	425	2.66
1001 - 2000	2,69,829	1.75	191	1.20
2001 - 3000	1,76,027	1.14	72	0.46
3001 - 4000	71,820	0.47	21	0.13
4001 - 5000	53,802	0.35	12	0.08
5001 -10000	2,00,367	1.30	29	0.18
10001and above	1,34,79,375	87.29	42	0.26
Total	1,54,41,920	100.00	16,000	100.00
Physical Mode	3,51,352	2.28	2,097	13.11
Demat Mode	1,50,90,568	97.72	13,903	86.89

Distribution of shareholding as on 31st March, 2020

Dematerialisation of shares and liquidity

With effect from 26th June, 2000, trading in the Company's shares was made compulsory in the dematerialised form. The Company's shares are available for trading in the depository systems of both NSDL and CDSL.

As at 31st March, 2020, 1,50,90,568 equity shares of the Company constituting 97.72% of Issued and Subscribed Capital, were held in depository mode. The processing activities with respect to the requests received for dematerialisation are generally completed within two working days. Under the Depository System, the International Securities Identification Number (ISIN) allotted to the Company's shares is INE710A01016. The annual custody fee for the financial year 2020-2021 will be remitted to NSDL and CDSL, the Depositories, before the due date.

The Company's shares are regularly traded both on BSE and NSE.

Categories of Shareholding as on 31st March, 2020

Category	Number of Shares held	Percentage of Shareholding
Promoters and Associates	49,65,902	32.16
FIIs/FPIs	8,44,514	5.46
Insurance Companies	2,45,471	1.59
Mutual Funds	21,31,973	13.81
Nationalised banks and other banks	16,097	0.10
NRI's and OCB's	1,01,579	0.66
Bodies Corporate	41,81,450	27.08
Indian Public and Others	29,54,934	19.14
TOTAL	1,54,41,920	100.00

Reconciliation of Share Capital Audit

For each quarter of the financial year 2019-20, a qualified Company Secretary in Practice has carried out audit under Regulation 76 of SEBI (Depositories and Participants) Regulations, 2018, as amended to reconcile the total admitted capital with NSDL and CDSL and total issued and listed capital. The audit report confirms that the total issued/paid-up capital is in agreement with the total number of shares in physical form and the total number of dematerialized shares held with NSDL and CDSL and the same is filed with BSE & NSE.

Similarly, the Company obtains from a Company Secretary in Practice, half-yearly certificate of compliance with the share transfer formalities as required under Regulation 40(9) of the Listing Regulations and copy of the same is filed with BSE and NSE.

Outstanding GDRs/ADRs/Warrants or any Convertible Instruments, conversion date and likely impact on Equity

Not applicable as the Company has not made any such issue.

Commodity price risk or foreign exchange risk and hedging activities:

During the year, the Company had managed the foreign exchange risk and hedged to the extent considered necessary. The Company uses forward exchange contracts to hedge its foreign currency exposures related to the underlying transactions, firm commitments and highly probable forecasted transactions. The use of these foreign exchange forward contracts are intended to reduce the risk or cost to the Company and are not intended for trading or speculation purpose. The details of foreign currency exposure are disclosed in Note No. 30 to the Financial Statements.

The Principal raw material used by the Company in manufacture of its finished product i.e. Cigarettes, is tobacco. Factors that influence fluctuations in tobacco prices and availability include farm prices, government's policies, operational issues, natural disasters and economic conditions among others.

The Company's commodity risk is arising from volatility in price and non-availability of tobacco is managed centrally through well-established operations and control processes which includes diversified tobacco sourcing strategy from both dealers and farmers coupled with sourcing in different seasons. There have been no significant changes in the nature of the risk exposures over the last 12 months and there is no futures market in tobacco. Therefore, there are no separate disclosures to offer in terms of the SEBI Regulations/circulars issued from time to time.

Plant Locations

1-7-1063/1065, Azamabad, Hyderabad – 500 020, Telangana. Survey No.288/289, Muppireddy Palli, Toopran, Medak, Telangana.

Address for correspondence Registered Office

VST Industries Limited 1-7-1063/1065, Azamabad Hyderabad – 500 020. Telephone +91 40 2768 8000 Fax: +91 40 2761 5336 Email: investors@vstind.com Mr. Phani K. Mangipudi Company Secretary & Compliance Officer

No fresh credit ratings have been obtained by the Company during the relevant financial year for any debt instruments or any fixed deposit programme or any scheme or proposal of the Company involving mobilization of funds, whether in India or abroad.

13. DISCLOSURES

i) Related Party Transactions (RPT)

There were no materially significant transactions with related parties during the financial year which were in conflict with the interest of the Company as contained under Section 188 of Companies Act, 2013. Suitable disclosures as required by the Indian Accounting Standards [IND AS24] have been made in the notes to the Financial Statements.

The Company has also formulated a policy for determining the Material RPT and the details of such policies for dealing with RPT are disseminated on the Company's website at: (www.vsthyd.com/i/VST RPT Policy1.pdf).

The details of transactions with related parties were placed before the Audit Committee and the Committee has reviewed the same for the year ended 31st March, 2020. The details of RPT are disclosed in Note No. 28 of Notes on Financial Statements to the Accounts in the Annual Report and also in Form AOC-2 attached with the Boards' Report.

ii) Strictures and Penalties

The Company has received notices from the Bombay Stock Exchange and the National Stock Exchange with respect to the composition of the Audit Committee. The Company has immediately reconstituted the composition of the Audit Committee and paid the applicable penalty prescribed under the circular No. SEBI/HO/CFD/CMD/CIR/P/ 2018/77 dated 3rd May, 2018 issued by SEBI. Apart from this, no strictures or penalties have been imposed on the Company by the Stock Exchanges or by SEBI or by any statutory authority on any matters related to capital markets during the last three years.

iii) Vigil Mechanism/Whistle Blower Policy

In terms of Section 177(9) and 177(10) of the Companies Act, 2013 and Regulation 22 of the Listing Regulations, a Whistle blower Policy is formulated to encourage all employees & Directors of the Company to report any unethical behaviour, actual or suspected fraud or violation of the 'Code of Conduct and Ethics Policy' of the Company. The said policy also has provisions for providing a secure environment to such employees acting in good faith and safeguarding them from any adverse action by the management.

The Policy ensures that strict confidentiality is maintained whilst dealing with concerns and also that no discrimination will be meted out to any person for genuinely raised concerns. A Committee has been constituted which looks into the complaints raised. The Committee reports to the Audit Committee. Any matter can be reported at E-mail ID : whistleblower@vstind.com.

In case of disclosure against any Director or in case of no corrective action or non-receipt of response on the disclosure within 30 days, the whistle blower shall have the right to directly approach the Chairman of the Audit Committee. No personnel have been denied access to the Audit Committee in this regard.

- iv) The Company since has not raised any funds through preferential allotment or qualified institutional placement, there is no question of utilization of such funds.
- v) There have been no instances where the Board has not accepted any recommendation of any Committee of the Board which is mandatorily required during the financial year.

vi) Code of Conduct

Your Board of Directors has laid down Code of Conduct & Ethics Policy which is applicable to all Board Members and employees of the Company. This is also posted on the website of the Company [www.vsthyd.com]. The Code lays down the standard of conduct to be followed by all the Directors and Employees in their business dealings and in particular on matters relating to integrity in the work place, in business practices and in dealing with the stakeholders. The Code also contains the duties of Independent Directors as laid down in the Companies Act, 2013.

Declaration

This is to confirm that all the Board Members and senior management personnel have affirmed compliance with the Code of Conduct as adopted by the Company, for the year ended 31st March, 2020.

For VST INDUSTRIES LIMITED DEVRAJ LAHIRI MANAGING DIRECTOR

Hyderabad, 16th April, 2020

vii) Accounting Treatment

In preparation of the financial statements, the Company has followed the accounting principles generally accepted in India, including Accounting Standards specified under Section 133 of the Companies Act, 2013 read with Rule 3 of the Companies (Indian Accounting Standard) Rules, 2015. The accounting policies which are consistently applied have been set out in the Notes to the Financial Statements.

viii) Management

Pursuant to Regulation 26(5) of the Listing Regulations, for the year ended 31st March, 2020, your Company's Board has obtained declarations from the senior management relating to any material, financial and commercial transactions where they have personal interest that may have a potential conflict with the interests of the Company at large.

ix) Shareholders Information

The quarterly results are sent to the stock exchanges on which the Company's shares are listed and also displayed on its own website. During the year there were no presentations made by the Company to analysts.

To expedite the process of share transfers, post approval of Share Transfer Committee, the power has been delegated to Registrar and Transfer Agents – M/s. KFin Technologies Private Limited.

x) Prohibition of Insider Trading

In compliance with the provisions of the SEBI (Prohibition of Insider Trading) Regulations, 2015 as amended, the Company has adopted a Policy for prohibition of Insider Trading for Directors and specified employees and designated persons. The Policy provides for periodic disclosures and pre-clearance for dealing in Company's shares and prohibits such transaction by the Directors and specified employees while in possession of unpublished price sensitive information (UPSI) in relation to the Company and during the period when the Trading Window is closed. The Company has also formulated a policy on inquiry in case of leak of UPSI.

xi) Sexual Harassment of Women at Workplace (Prevention, Prohibition and Redressal) Act, 2013

а.	No. of complaints filed during the financial year	Nil
b.	No. of complaints disposed of during the financial year	Nil
с.	No. of complaints pending as on end of the financial year	Nil

There have been no instances of non-compliance of any requirement of corporate governance, except to the extent disclosed earlier.

xii) Statutory Auditor

The statutory auditor of the Company and all the entities in the network firm/network entity of which the statutory auditor is a part have been paid a total fees of ₹50.54 lakhs for all the services rendered by them during the financial year 2019-20.

xiii) CEO and CFO Certification

The CEO (Managing Director) and CFO certification for the year ended 31st March, 2020 has been annexed at the end of this Report. Similarly, the CEO and CFO have also given quarterly certification on financial results while placing the quarterly financial results before the Board in terms of Regulation 33(2) of the Listing Regulations.

xiv) Adoption of Discretionary Requirements

The Company has complied with all the mandatory requirements of Regulation 34(3) read with Part C of Schedule V of Listing Regulations.

Discretionary requirements under Part E of Schedule II of the Listing Regulations are as under:

a] The Non-Executive Chairman is allowed to maintain a Chairman's office at the Company's expense and also allowed reimbursement of expenses incurred in performance of his duties.

- b) Shareholder rights: The quarterly, half-yearly and annual financial results of the Company are published in newspapers on a pan India basis and are also posted on the Company's website, www.vsthyd.com. Significant events if any, are also posted on this website under the 'Investor relations' section. The complete Annual Report is sent to every Member of the Company.
- c] The auditors have not qualified the financial statements of the Company.
- d] The Company is having separate post of Chairman and Managing Director. Mr. Naresh Kumar Sethi is the Non-Executive Chairman of the Company and Mr. Devraj Lahiri is the Managing Director of the Company.
- e] M/s. Deloitte Haskins and Sells LLP, the firm of Chartered Accountants have been the Internal Auditors for the financial year 2019-20, who report directly to the Audit Committee.

Other discretionary requirements are being reviewed for implementation.

The Company has complied, to the extent applicable to it, and unless otherwise stated, with all the corporate governance requirements specified in Regulation 17 to 27 and Regulation 46(2) of the Listing Regulations as amended, covering the Board of Directors, Audit Committee, Nomination and Remuneration Committee, Stakeholders Relationship Committee, Risk Management Committee, Vigil Mechanism, Related Party Transactions, obligations with respect to the Directors, Independent Directors and senior management, other Corporate Governance requirements and disclosures on the website of the Company.

14. AUDITOR'S CERTIFICATE ON CORPORATE GOVERNANCE

As required under Regulation 34(3) read with Part E Schedule V of the Listing Regulations, the statutory auditor's certificate that the Company has complied with the conditions of corporate governance is given as an annexure to the Boards' Report.

SHAREHOLDER REFERENCER

Pursuant to Section 124 of the Companies Act, 2013 read with the Investor Education and Protection Fund Authority (Accounting, Audit, Transfer and Refund) Rules, 2016, as amended during the financial year 2019-20, unclaimed dividend for the financial year 2011-12 viz., Dividend No.177th amounting to ₹1,28,18,715/- has been transferred to the Investor Education and Protection Fund (IEPF) on 19th August, 2019 and 23,292 ordinary equity shares in respect of which dividends remained unclaimed for a consecutive period of seven years or more have been transferred by the Company to the IEPF as notified and established by the Central Government. Shareholders may claim their unclaimed dividend for the years prior to and including the financial year 2011-12 and the corresponding shares from the IEPF Authority by applying in the prescribed Form No. IEPF-5. This form can be downloaded from the website of the IEPF Authority www.iepf.gov.in.

The dividends for the following years remaining unclaimed for 7 years will be transferred on their respective due dates by the Company to the IEPF established by the Central Government pursuant to Section 125 of the Companies Act, 2013.

Financial	Dividend	Date of	Amount of	Amount of Unpaid Dividend as	Due for transfer to
Year	No.	Declaration	Dividend	on 31.03.2020	IEPF on
			₹	₹	
2012-2013	178	30.07.2013	96,51,20,000	1,34,10,625.00	04.09.2020
2013-2014	179	12.08.2014	108,09,34,400	1,47,51,380.00	16.09.2021
2014-2015	180	12.08.2015	108,09,34,400	1,57,23,330.00	16.09.2022
2015-2016	181	11.08.2016	108,09,34,400	1,53,54,710.00	15.09.2023
2016-2017	182	02.08.2017	115,81,44,000	1,77,16,125.00	06.09.2024
2017-2018	183	28.09.2018	119,67,48,800	1,63,71,952.50	03.11.2025
2018-2019	184	28.08.2019	146,69,82,400	1,90,06,840.00	03.10.2026

Members who have not so far encashed their dividend warrant(s) or have not received the same are requested to seek issue of duplicate warrant(s) by writing to the Company's Registrar & Transfer Agents confirming non-encashment/non-receipt of dividend warrant(s). Shares for which the dividend remains unclaimed for seven consecutive years will be transferred to the IEPF for which notices in this regard have been published in the newspapers and the Members have been individually intimated. Details of such unclaimed dividend and shares are available on the Company's corporate website under the section 'Investor Relations-Unclaimed dividend and shares'.

BANK DETAILS

Members holding shares in physical form are requested to notify the following to the Registrar & Transfer Agents, to facilitate electronic payment.

- particulars of their bank account – name of the bank, branch with complete postal address, account number, MICR and IFSC

Members holding shares in Dematerialised form and not opted for remittance of dividend through NECS are requested to notify the above details to their respective Depository Participants [DPs].

Remittance of Dividend through National Electronic Clearing Service [NECS]

The Company provides the facility of remittance of dividend through NECS to Members provided they maintain accounts with those branches of the banks which have implemented Core Banking System (CBS) and participated in the NECS facility extended by the Reserve Bank of India.

Members holding shares in physical form, who now wish to avail NECS facility, may send their NECS mandate in the prescribed form to the Company. The NECS mandate form can be furnished by the Registrars and Transfer Agents on request or can be downloaded from the Company's website www.vsthyd.com under the section Investor Relations – NECS Mandate Form. Members holding shares in demat form are requested to update their bank account details with their respective Depository Participants [DPs].

DEPOSITORY SERVICES

For guidance on depository services, Members may write to the Registrar and Transfer Agents or to the respective depositories:

National Securities Depository Limited

4th Floor, 'A' Wing, Trade World, Kamala Mills Compound, Senapati Bapat Marg, Lower Parel, MUMBAI – 400 013. Telephone: + 91 22 2499 4200 Fax: + 91 22 2497 2993 / 2497 6351 e-mail: info@nsdl.co.in Website: www.nsdl.co.in

Central Depository Services (India) Limited

Marathon Futurex, A-Wing 25th Floor, N.M. Joshi Marg, Lower Parel, MUMBAI – 400 013. Telephone: + 91 22 2272 3333 / 2272 3224 Fax: + 91 22 2272 3199 / 2272 2072 e-mail: investors@cdslindia.com Website: www.cdslindia.com

INVESTOR GRIEVANCES

Your Company has created exclusive E-mail ID for redressal of investor grievances. The Members can send their queries to the E-mail ID: investors@vstind.com

NOMINATION FACILITY

The facility of nomination can be availed by the Members holding the shares in single name. In cases where the shares are held in joint names, the nomination will be effective only in the event of the death of all the holders. Members are advised to avail of this facility by submitting the nomination in Form No. SH-13 which could be obtained from Registrars–M/s.KFin Technologies Private Limited at the address mentioned above or can be downloaded from the Company's website www.vsthyd.com under the section Investor Relations.

Where the shares are held in dematerialised form, the nomination has to be conveyed by the Members to their respective Depository Participant directly, as per the format prescribed by them.

DETAILS OF UNCLAIMED SHARES

The details of shares remaining in the unclaimed suspense account as required under Regulation 34(3) read with Schedule V[F] of the Listing Regulations are given below:

Particulars	No. of shareholders	No. of shares
Outstanding at the beginning of the year - 1st April, 2019	107	8,914
No. of Members who approached for transfer of shares	7	505
Members to whom shares were transferred - through rematerialisation	0	0
Transferred to IEPF	7	2,299
Outstanding shares lying at the end of the year - 31st March, 2020	93	6,110

The Members who have not claimed the shares still from the above returned undelivered cases are requested to contact the Registrar-M/s.KFin Technologies Private Limited at the address given above.

The voting rights on the shares outstanding in the above suspense account as on March 31, 2020 shall remain frozen till the rightful owner of such shares claims the shares.

Certificate of Non-Disqualification of Directors

[(Pursuant to Regulation 34(3) and Schedule V Para C clause (10)(i) of the SEBI (Listing Obligations and Disclosure Requirements) Regulations, 2015)]

To,

The Members of VST Industries Limited Azamabad, Hyderabad

I, B V Saravana Kumar, Company Secretary in Practice, Partner of Tumuluru & Company have examined the relevant registers, records, forms, returns and disclosures received from the Directors of VST Industries Limited having CIN L29150TG1930PLC000576 and having registered office at Azamabad, Hyderabad – 500 020, Telangana, India (hereinafter referred to as 'the Company'), produced before me/us by the Company for the purpose of issuing this Certificate, in accordance with Regulation 34(3) read with Schedule V Para-C Sub clause 10(i) of the Securities Exchange Board of India (Listing Obligations and Disclosure Requirements) Regulations, 2015 as amended.

In our opinion and to the best of our information and according to the verifications (including Directors Identification Number (DIN) status at the portal www.mca.gov.in) as considered necessary and explanations furnished to us by the Company & its officers, we hereby certify that none of the Directors on the Board of the Company as stated below for the Financial Year ending on 31st March, 2020 have been debarred or disqualified from being appointed or continuing as Directors of companies by the Securities and Exchange Board of India, Ministry of Corporate Affairs, or any such other Statutory Authority.

Sl. No.	DIN	Name of the Director	Designation
1.	08296486	Naresh Kumar Sethi	Non-Executive Chairman
2.	00011899	S. Thirumalai	Non-Executive Director
3.	03588071	Devraj Lahiri	Managing Director
4.	00001835	Rama Bijapurkar	Independent Director
5.	00007382	Sudip Bandyopadhyay	Independent Director
6.	06820663	Rajiv Gulati	Independent Director

For Tumuluru & Company Company Secretaries

Place: Hyderabad Date: 21.05.2020 Signature: sd/-Name: B V Saravana Kumar Partner ACS No.: 26944 C P No.: 11727 * UDIN:A026944B000272156

* The certificate has been issued on 21.05.2020 but UDIN has been generated on 23.05.2020.

Certification by Managing Director (MD) and Chief Financial Officer (CFO)

We, Devraj Lahiri, Managing Director and Anish Gupta, Chief Financial Officer of VST Industries Limited, to the best of our knowledge and belief, certify that :

- 1. We have reviewed the financial statements and the cash flow statement for the year ended 31st March, 2020 and that :
 - a) These statements do not contain any materially untrue statement or omit any material fact or contain statements that might be misleading;
 - b) These statements together present a true and fair view of the state of affairs of the Company and are in compliance with existing accounting standards, applicable laws and regulations.
- 2. There are no transactions entered into by the Company during the year which are fraudulent, illegal or violative of the Company's Code of Conduct and Ethics.
- 3. We are responsible for establishing and maintaining internal controls for financial reporting. We evaluated the effectiveness of internal control systems of the Company pertaining to financial reporting and have disclosed to the Auditors and Audit Committee, deficiencies in the design or operation of such internal controls, if any, of which we are aware and steps taken or proposed to be taken for rectifying these deficiencies.
- 4. We have indicated to the Company's Auditors and to the Audit Committee that :
 - a) there are no significant changes in internal control over financial reporting during the year;
 - b) there are no significant changes in accounting policies during the year; and

c) there are no instances of significant fraud of which we have become aware of that involves management or other employees who have significant role in the Company's internal control system over financial reporting.

DEVRAJ LAHIRI Managing Director DIN: 03588071

ANISH GUPTA Chief Financial Officer

Hyderabad, 21st May, 2020

Independent Auditor's Certificate on the Corporate Governance Report

To The Members of VST Industries Limited

- 1. This Certificate is issued in accordance with the terms of our engagement letter dated 20 March, 2020.
- VST Industries Limited ('the Company') requires Independent Auditor's Certificate on Corporate Governance as per Regulations 17-27, Clauses (b) to (i) of Regulation 46(2) and paragraphs C, D and E of Schedule V of the Securities and Exchange Board of India (Listing Obligations and Disclosure Requirements) Regulations, 2015 ('Listing Regulations') for the period 1 April, 2019 to 31 March, 2020.

Management responsibility

3. The preparation of the Corporate Governance Report is the responsibility of the Management of the Company along with the maintenance of all its relevant supporting records and documents. The Management is also responsible for ensuring that the Company complies with the requirements of Regulations 17-27, Clauses (b) to (i) of Regulation 46(2) and paragraphs C, D and E of Schedule V of the Listing Regulations for the period 1st April, 2019 to 31st March, 2020. This responsibility includes the design, implementation and maintenance of internal control relevant to the preparation and presentation of the Corporate Governance report and applying an appropriate basis of preparation.

Auditor's Responsibility

- 4. Pursuant to the requirements of the Listing Regulations, our responsibility is to certify whether the Company has complied with the conditions of Corporate Governance as stipulated in Listing Regulations for the period 1st April, 2019 to 31st March, 2020.
- 5. We have examined the compliance of the conditions of Corporate Governance by the Company for the period 1 April, 2019 to 31 March, 2020 as per Regulations 17-27, Clauses (b) to (i) of Regulation 46(2) and paragraphs C, D and E of Schedule V of the Listing Regulations. Our examination was limited to procedures and implementation thereof, adopted by the Company for ensuring the compliance of the conditions of the Corporate Governance. It is neither an audit nor an expression of opinion on the financial statements of the Company.
- 6. We conducted our examination in accordance with the 'Guidance Note on Audit Reports and Certificates issued

for Special Purposes' (Revised 2016) issued by the Institute of Chartered Accountants of India ('Guidence Note'). The Guidance Note requires that we comply with the ethical requirements of the Code of Ethics issued by the Institute of Chartered Accountants of India.

7. We have complied with the relevant applicable requirements of the Standard on Quality Control (SQC) 1, Quality Control for Firms that Perform Audits and Reviews of Historical Financial Information, and Other Assurance and Related Services Engagements.

Opinion

- In our opinion and to the best of our information and according to the explanations given to us and representations made by the Management, we certify that the Company has complied with the conditions of Corporate Governance as specified in Regulations 17-27, Clauses (b) to (i) of Regulation 46(2) and paragraphs C, D and E of the Schedule V of the Listing Regulations, as applicable.
- 9. We state that such compliance is neither an assurance as to the future viability of the Company nor as to the efficiency or effectiveness with which the management has conducted the affairs of the Company.

Restrictions on Use

10. This Certificate is issued solely for the purpose of complying with Regulations 17-27, Clauses (b) to (i) of Regulation 46(2) and paragraphs C, D and E of Schedule V of the Listing Regulations for the period 1 April, 2019 to 31 March, 2020 and may not be suitable for any other purpose. Accordingly, we do not accept or assume any liability or duty of care for any other purpose or to any other person to whom this certificate is shown or into whose hands it may come save where expressly agreed by our prior consent in writing.

for B S R & ASSOCIATES LLP Chartered Accountants ICAI Firm Registration Number.: 116231W/W-100024

> SRIRAM MAHALINGAM Partner Membership Number : 049642 ICAI UDIN Number : 20049642AAAABH9364

Place : Hyderabad Date : 21st May, 2020

ANNEXURE B CORPORATE SOCIAL RESPONSIBILITY POLICY

Purpose

The objective of this Policy is to promote inclusive growth and equitable development of identified areas by contributing back to the society.

Functions

The main functions of the CSR Committee are as under:

- Identify the areas for carrying out the activities and formulate proposal/plan to be undertaken;
- To identify the projects, programs for specific area of activity, finalize the budget and earmark the expenditure for each activity and recommend the same to the Board every year;
- To determine the location where the CSR activities shall be undertaken;
- To monitor the progress of the projects/activities from time to time;
- To nominate employees who will be responsible for implementation, execution and monitoring of the CSR activities;
- To hire services of external service providers, Non-Governmental Organizations, volunteers, professionals, consultants, specialized agencies etc., if required, to undertake the said activities;
- Such other functions as may be delegated by the Board.

Areas

The Corporate Social Responsibility (CSR) activities shall be undertaken by the Company in any one or more of the following areas, projects, programs or activities, either new or ongoing or such other areas/activities prescribed by the Companies Act, 2013 to take forward its commitment towards Social Responsibility:

- (i) Eradicating hunger, poverty and malnutrition, promoting preventive health care and sanitation including contribution to the Swachh Bharat Kosh set-up by the Central Government for the promotion of sanitation and making available safe drinking water;
- (ii) Promoting education, including special education and employment enhancing vocation skills especially among children, women, elderly, and the differently abled and livelihood enhancement projects;
- Promoting gender equality, empowering women, setting up homes and hostels for women and orphans; setting up old age homes, day care centres and such other facilities for senior citizens and measures for reducing inequalities faced by socially and economically backward groups;
- (iv) Ensuring environmental sustainability, ecological balance, protection of flora and fauna, animal welfare, agroforestry, conservation of natural resources and maintaining quality of soil, air and water including contribution to the Clean Ganga Fund set-up by the Central Government for rejuvenation of river Ganga;
- (v) Protection of national heritage, art and culture including restoration of buildings and sites of historical importance and works of art, setting up public libraries, promotion and development of traditional arts and handicrafts;
- (vi) Measures for the benefit of armed forces veterans, war widows and their dependents;
- (vii) Training to promote rural sports, nationally recognized sports, Paralympic sports and Olympic sports;
- (viii) Contribution to the Prime Minister's National Relief Fund or any other fund set up by the Central Government for socio-economic development and relief and welfare of the Schedules Castes, the Schedules Tribes, other backward classes, minorities and women;
- (ix) Contribution to incubators funded by Central Government or State Government or any agency or Public Sector Undertaking of Central Government or State Government, and contributions to public funded Universities, Indian Institute of Technology (IITs), National Laboratories and Autonomous Bodies (established under the auspices of

Indian Council of Agricultural Research (ICAR), Indian Council of Medical Research (ICMR), Council of Scientific and Industrial Research (CSIR), Department of Atomic Energy (DAE), Defence Research and Development Organisation (DRDO), Department of Biotechnology (DBT), Department of Science and Technology (DST), Ministry of Electronics and Information Technology) engaged in conducting research in science, technology, engineering and medicine aimed at promoting Sustainable Development Goals (SDGs).

- (x) Rural development projects.
- (xi) Slum area development.
- (xii) Disaster management, including relief, rehabilitation and reconstruction activities.

Investment

The Company shall invest at least two per cent of its average net profits during the three immediately preceding financial years, towards CSR activities. Any surplus arising out of the CSR activities or project or programs shall not form a part of business profit of the Company.

Executing Agencies

The Company may undertake the CSR activities either on its own or through a registered trust or a registered society, NGO or a Company established for this purpose. However, no Director or Key Managerial Personnel or their relatives shall have substantial interest in such, trust, society, NGO or Company. The Company may also collaborate with other companies for undertaking the projects/programs in accordance with the Rules.

Audit

The CSR activities and the expenditure thereon shall be audited by an external auditor who may be appointed by the Committee.

Reporting

The Committee may appoint any executive(s) to monitor the activities and report back to the Committee periodically. The executive(s) shall also ensure that the utilization of funds on such projects and programs are in line with the agreed CSR activities and place its detailed report periodically before the CSR Committee. The Committee shall give a detailed report of the CSR activities to the Board of Directors every year. The Board shall disclose the details of the Policy in its Report and the same shall also be placed on the Company's website.

ANNUAL REPORT ON CSR ACTIVITIES

- 1. The web link to the CSR Policy is www.vsthyd.com/i/CSRPolicy.pdf.
- 2. The current Composition of the CSR Committee: Mr. Rajiv Gulati (Chairman), Ms.Rama Bijapurkar, Mr. Naresh Kumar Sethi, Mr. S. Thirumalai and Mr. Devraj Lahiri.
- 3. Average net profit of the company for last three financial years: ₹ 28,642.59 lakhs
- 4. Prescribed CSR Expenditure : Two per cent of the amount mentioned in item 3 above : ₹ 572.85 lakhs
- 5. Details of CSR spent during the financial year:
 - (a) Total amount to be spent for the financial year: ₹ 572.85 lakhs
 - (b) Amount unspent, if any: Nil
 - (c) Manner in which the amount spent during the financial year is detailed below.

S. No.	CSR project or activity identified	Sector in which the Project is covered	Projects or Programs (1) Local area or other (2) Specify the State and district where projects or programmes was undertaken	Amount outlay (budget) project or programmes wise (₹ Lakhs)	Amount spent on the projects or Programmes Subheads: (1) Direct Expenditure on projects or programmes. (2) Overheads: (₹ Lakhs)	Cumul- ative expenditure upto the reporting period (₹ Lakhs)	implementing
1	Swachh Ghar Mission: Creating awareness on nexus between health and hygiene and construction of household toilets.	Sanitation	In districts of Jogulamba Gadwal in the State of Telangana	347.52	347.52	347.52	Implementing agency
2	Swachh Roshni: Solar Street Lighting	Environment Sustainability	In districts of Jogulamba Gadwal, Wanaparthy, in the State of Telangana	52.96	52.96	52.96	Implementing agency
3	Project Gyandeep: School Infrastructure	Promoting education	In districts of Jogulamba Gadwal, Adilabad, Medak and Jangaon in the State of Telangana	97.37	97.37	97.37	Implementing agency
4	Mid-Day Meal	Eradicating hunger and poverty		75.00	75.00	75.00	Implementing agency
	Total			572.85	572.85	572.85	

RESPONSIBILITY STATEMENT

The CSR Committee of the Company hereby confirms that the implementation and monitoring of CSR Policy is in compliance with CSR objectives and policy of the Company.

RAJIV GULATI Chairman CSR COMMITTEE DIN: 06820663 DEVRAJ LAHIRI Managing Director DIN: 03588071

ANNEXURE C

DIVIDEND DISTRIBUTION POLICY

Purpose

The distribution policy defines the Company's philosophy of sharing its earnings with the shareholders.

Policy

The Board has adopted a progressive dividend distribution policy, based on the principle that the total dividend distributed should be in line with the earnings trend, while taking into account the Company's financial position as well as future capital expenditure needs for machinery replacement and incremental working capital. In addition, changes in macro environment including taxation and regulatory changes will also be considered.

The above factors should be considered by the Board before making any recommendations for the dividend and are subject to the provisions of the Companies Act, 2013.

The Company's payout ratio is around 70% of Company's net profit before extraordinary/exceptional item. Based on the financial position and funds requirement of the Company, the dividend distribution to the shareholders could be enhanced or on the other hand, in periods of uncertainty a lower dividend ratio could be appropriate.

Dividends are declared at the Annual General Meeting of the shareholders based on the recommendation by the Board. The Board may also declare an interim dividend.

The retained earnings after distribution of dividend shall be utilized by the Company to meet its capital expenditure plan, working capital requirements and other business expansion plans.

Therefore, in setting the dividend policy, the Board's aim is to continue to strike a balance between the interests of the business and its shareholders.

ANNEXURE D

FORM No. AOC-2

[Pursuant to clause (h) of sub-section (3) of section 134 of the Act and Rule 8(2) of the Companies (Accounts) Rules, 2014]

Disclosure of particulars of contracts/arrangements entered into by the company with related parties referred to in sub-section (1) of section 188 of the Companies Act, 2013 including certain arm's length transactions under third proviso thereto.

- 1. Details of contracts or arrangements or transactions not at arm's length basis : Nil
 - (a) Name(s) of the related party and nature of relationship
 - (b) Nature of contracts/arrangements/transactions
 - (c) Duration of the contracts/arrangements/transactions
 - (d) Salient terms of the contracts or arrangements or transactions including the value, if any
 - (e) Justification for entering into such contracts or arrangements or transactions
 - (f) Date(s) of approval by the Board
 - (g) Amount paid as advances, if any
 - (h) Date on which the special resolution was passed in general meeting as required under first proviso to Section 188
- 2. Details of material contracts or arrangement or transactions at arm's length basis : Nil
 - (a) Name(s) of the related party and nature of relationship
 - (b) Nature of contracts/arrangements/transactions
 - (c) Duration of the contracts/arrangements/transactions
 - (d) Salient terms of the contracts or arrangements or transactions including the value, if any
 - (e) Date(s) of approval by the Board, if any
 - (f) Amount paid as advances, if any : Please refer the note given below*
- * The details of transactions between the Company and its related parties, names, nature of such contracts/arrangements/ transactions and other details are set out in the Notes to the Financial Statements under Serial No.28.

On behalf of the Board

NARESH KUMAR SETHI Chairman DIN: 08296486

Hyderabad, 21st May, 2020

ANNEXURE E

Particulars of employees pursuant to Section 134(3)(q) of Companies Act, 2013 read with Rule 5(1) of Companies (Appointment and Remuneration of Managerial Personnel) Rules, 2014 and amendments thereof

	Requirements of Rule 5(1)	Deta	ils
i)	Ratio of remuneration of each Director to the median		20.5:1
	remuneration of the employees of the Company for the		9.7:1
	financial year 2019-20.	Ms. Rama Bijapurkar	7.6:1
		Mr. Sudip Bandyopadhyay	6.7:1
		Mr. Rajiv Gulati	5.4:1
		Mr. Devraj Lahiri	45.7:1
		Mr. Pradeep Bhide	0.3:1
		Ms. Mubeen Rafat	0.4:1
ii)	The percentage increase in remuneration of each Director,	Directors	
	Chief Financial Officer, Chief Executive Officer, Company	Mr. Naresh Kumar Sethi #	NA
	Secretary or Manager, if any, in the financial year 2019-	Mr. S. Thirumalai	60.6%
	20	Ms. Rama Bijapurkar ^s	NA
		Mr. Sudip Bandyopadhyay ^s	NA
		Mr. Rajiv Gulati ^s	NA
		Mr. Pradeep Bhide *	NA
		Ms. Mubeen Rafat *	NA
		Key Managerial Personnel	
		Mr. Devraj Lahiri	45.9%
		Mr. Anish Gupta	20.6%
		Mr. Phani K. Mangipudi	22.9%
iii)	The percentage increase in the median remuneration of employees in the financial year 2019-20		3%
iv)	The number of permanent employees on the rolls of Company as on 31st March, 2020		807
~)	Average percentile increase already made in the salaries of employees other than the managerial personnel in the last financial year and its comparison with the percentile increase in the managerial remuneration and justification thereof and point out if there are any exceptional circumstances for increase in the managerial remuneration	Average increase in the salari the managerial personnel in t was a negative of 1.4% in com increase in the managerial ren	the financial year 2019-20 parison with 20.5% positive
∨i)	Affirmation that the remuneration is as per the	Remuneration paid/payable d	uring the financial year
	remuneration policy of the company	2019-20 is as per the Remuner	ution Deline of the Community

As remuneration to Mr. Naresh Kumar Sethi was paid from the financial year 2019-20, comparative details are not being provided.

- ^s Ms. Rama Bijapurkar was appointed with effect from 1st April, 2019. Mr. Sudip Bandyopadhyay was appointed with effect from 1st June, 2019. Mr. Rajiv Gulati was appointed with effect from 26th July, 2019. As the appointments were not for the full previous financial year, comparative details are not being provided.
- * Mr. Pradeep V. Bhide resigned as Director of the Company w.e.f. 1st July, 2019 and Ms. Mubeen Rafat ceased to be an Independent Director w.e.f. 12th August, 2019. As the appointments were not for the full previous financial year, comparative details are not being provided.

ANNEXURE F

FORM NO. MGT-9

EXTRACT OF ANNUAL RETURN

as on the financial year ended on 31st March, 2020

[Pursuant to Section 92(3) of the Companies Act, 2013 and Rule 12(1) of the Companies [Management and Administration] Rules, 2014]

I. REGISTRATION AND OTHER DETAILS

1		
1.	CIN	L29150TG1930PLC000576
2.	Registration Date	10th November, 1930
3.	Name of the Company	VST Industries Limited
4.	Category of the Company	Public Company
5.	Sub-category of the Company	Company having share capital
6.	Registered Office Address of the Company & contact details	1-7-1063/1065, Azamabad Hyderabad – 500 020, Telangana, India Telephone : +91 40 2768 8000 Fax: +91 40 2761 5336 Website: www.vsthyd.com Email: investors@vstind.com
7.	Whether Listed Company	Yes
8.	Name and address of Registrar & Transfer Agents and contact details	KFin Technologies Private Limited Karvy Selenium Tower B, Plot No.31&32, Financial District, Nanakramguda, Hyderabad – 500 032, Telangana, India Tel: +91 40 67162222 Fax:+91 40 23420814 Email: einward.ris@kfintech.com

II. PRINCIPAL BUSINESS ACTIVITIES OF THE COMPANY

All the business activities contributing 10% or more of the total turnover of the company shall be stated:-

Sl.No.	Name and Description of main products/services	NIC Code of the Product/service	% to total turnover of the Company
1	Cigarettes containing tobacco	12003	82.56%
2	Unmanufactured Tobacco	46202	17.44%

III. PARTICULARS OF HOLDING, SUBSIDIARY AND ASSOCIATE COMPANIES

SI.No.	Name and Address of the Company	CIN/GLN	Holding/Subsidiary/ Associate	% of shares held	Applicable Section
-	-	-	-	-	-

IV. SHARE HOLDING PATTERN (Equity Share Capital Breakup as percentage of Total Equity)

(i) Category-wise Share Holding

	No. of Sho		ne beginning of t April, 2019]	the year		No. of Shares held at the end of the year [As at 31st March, 2020]			
Category of Shareholders	Demat	Physical	Total	% of Total Shares	Demat	Physical	Total	% of Total Shares	% Change during the year
A. Promoters									
(1) Indian									
(a) Individual/HUF	0	0	0	0.00	0	0	0	0.00	0.00
(b) Central Government/ State Government(s)	0	0	0	0.00	0	0	0	0.00	0.00
(c) Bodies Corporate	0	0	0	0.00	0	0	0	0.00	0.00
(d) Financial Institutions/Banks	0	0	0	0.00	0	0	0	0.00	0.00
(e) Others	0	0	0	0.00	0	0	0	0.00	0.00
Sub-Total A(1) :	0	0	0	0.00	0	0	0	0.00	0.00
(2) FOREIGN									
(a) Individuals (NRIs/ Foreign Individuals)	0	0	0	0.00	0	0	0	0.00	0.00
(b) Bodies Corporate	49,65,902	0	49,65,902	32.16	49,65,902	0	49,65,902	32.16	0.00
(c) Banks/Fl	0	0	0	0.00	0	0	0	0.00	0.00
(d) Any others	0	0	0	0.00	0	0	0	0.00	0.00
Sub-Total A(2) :	49,65,902	0	49,65,902	32.16	49,65,902	0	49,65,902	32.16	0.00
Total Shareholding of Promoter									
(A)=A(1)+A(2)	49,65,902	0	49,65,902	32.16	49,65,902	0	49,65,902	32.16	0.00
(B) PUBLIC SHAREHOLDING									
(a) Mutual Funds /UTI	25,01,750	250	25,02,000	16.20	21,36,173	150	21,36,323	13.83	-2.37
(b) Financial Institutions/Banks	10,047	4,394	14,441	0.09	11,703	4,394	16,097	0.10	0.01
(c) Central Government/ State Government(s)	0	0	0	0.00	0	0	0	0.00	0.00
(d) Venture Capital Funds	0	0	0	0.00	0	0	0	0.00	0.00
(e) Insurance Companies	2,35,721	9,750	2,45,471	1.59	2,35,721	9,750	2,45,471	1.59	0.00
(f) Foreign Institutional Investors	13,69,514	50	13,69,564	8.87	8,44,464	50	8,44,514	5.47	-3.40
(g) Foreign Venture Capital Investors	0	0	0	0.00	0	0	0	0.00	0.00
(h) Others (Specify)	0	0	0	0.00	0	0	0	0.00	0.00
Sub-Total B(1) :	41,17,032	14,444	41,31,476	26.75	32,28,061	14,344	32,42,405	21.00	-5.75
(2) NON-INSTITUTIONS									
(a) Bodies Corporate	42,18,512	3,181	42,21,693	27.34	41,78,269	3,181	41,81,450	27.08	-0.26
(b) Individuals									
(i) Individuals holding nominal share capital upto ₹ 1 lakh	12,81,755	3,49,142	16,30,897	10.56	13,73,643	2,85,497	16,59,140	10.74	0.18
(ii) Individuals holding nominal share capital in excess of ₹ 1 lakh	1,36,757	41,781	1,78,538	1.16	10,02,485	41,781	10,44,266	6.76	5.60
(c) Others	1,92,242	1,21,172	3,13,414	2.03	3,42,208	6,549	3,48,757	2.26	0.23
Sub-Total B(2) :	58,29,266	5,15,276	63,44,542	41.09	68,96,605	3,37,008	72,33,613	46.84	5.75
Total B=B(1)+B(2) :	99,46,298	5,29,720	1,04,76,018	67.84	1,01,24,666	3,51,352	1,04,76,018	67.84	0.00
Total (A+B) :	1,49,12,200	5,29,720	1,54,41,920	100.00	1,50,90,568	3,51,352	1,54,41,920	100.00	0.00
(C) Shares held by custodians for GDR's & ADR's									
GRAND TOTAL (A+B+C) :	1,49,12,200	5,29,720	1,54,41,920	100.00	1,50,90,568	3,51,352	1,54,41,920	100.00	0.00

ii) Shareholding of Promoters

			ng at the beginning As at 1st April, 2019	'	Shareha (As	% change		
SI. No.	Shareholder's Name	No. of Shares	% of total Shares of the Company	% of Shares Pledged / encumbered to total shares	No. of Shares	% of total Shares of the Company	% of Shares Pledged / encumbered to total shares	in share holding during the year
1	The Raleigh Investment Company Limited	36,20,420	23.45	0	36,20,420	23.45	0	0
2	Tobacco Manufacturers (India) Limited	12,78,942	8.28	0	12,78,942	8.28	0	0
3	Rothmans International Enterprises Limited	66,540	0.43	0	66,540	0.43	0	0
	Total	49,65,902	32.16	0	49,65,902	32.16	0	0

iii) Change in Promoters' Shareholding

	of the	at the beginning ∋ year April, 2019)	Cumulative Shareholding during the year 1st April, 2019 to 31st March, 2020		
	No. of shares	% of total shares of the Company	No. of shares	% of total shares of the Company	
At the beginning of the year	49,65,902	32.16	49,65,902	32.16	
Date wise increase / decrease in promoters shareholding during the year specifying the reasons for increase/ decrease (e.g.allotment/transfer/ bonus/ sweat equity, etc)	-	No change			
At the end of the year	49,65,902	32.16	49,65,902	32.16	

iv) Shareholding Pattern of top ten Shareholders: (other than Directors, Promoters and holders of GDRs and ADRs):

SI. No.	Name	Shareholdi beginning o	f the year	Date	Increase/ Decrease in	Reason	Cumulative Shareholding during the year	
		(As at 1st Ap	oril, 2019)		shareholding		1st April, 31st Marc	
		No. of shares	% of total				No. of	% of total
		THO. OF SHURES	shares of the				shares	shares of the
			Company					Company
1	Bright Star Investments Private Limited	40,07,118	25.95	-	-	Nil Movement	40,07,118	25.95
2	HDFC Trustee Company Limited (Multiple Fund)	13,72,137	8.89	15.11.2019	-2,73,706	Transfer	10,98,431	7.1
3	Matthews India Fund	11,67,175	7.56	09.08.2019 23.08.2019 30.08.2019 06.09.2019 13.09.2019 20.09.2019 27.09.2019 27.09.2019 04.10.2019 11.10.2019 11.10.2019 18.10.2019 25.10.2019 01.11.2019 08.11.2019 25.11.2019 22.11.2019 29.11.2019 29.11.2019 29.11.2019 27.12.2019 27.12.2019 27.12.2019 27.12.2019 03.01.2020 10.01.2020 17.01.2020 24.01.2020 24.01.2020 21.02.2020 28.02.2020 06.03.2020 13.03.2020	-11,168 -47,061 -13,512 -52,125 -8,869 -11,460 -10,190 -670 -5,384 -91 -824 -190 -9,686 -73,626 -66,860 -2,176 -32 -24,764 -3,592 -3,958 -399 -17,112 -12,503 -6,622 -7,057 -3,613 -3,124 -1,993 -2,158 -5,605 -5,065 -1,32,941	Transfer Transfer	11,56,007 11,08,946 10,95,434 10,43,309 10,34,440 10,22,980 10,12,790 10,12,120 10,06,736 10,06,645 10,05,821 10,05,631 9,95,945 9,22,319 8,55,459 8,53,283 8,53,251 8,28,487 8,24,895 8,20,937 8,20,538 8,03,426 7,90,923 7,84,301 7,77,244 7,73,631 7,70,507 7,68,514 7,66,356 7,60,751 7,55,686 6,22,745	7.49 7.18 7.09 6.75 6.70 6.62 6.55 6.52 6.52 6.52 6.52 6.52 6.52 6.52 6.52 6.52 6.52 6.52 6.52 6.52 6.52 6.52 6.51 6.52 6.53 5.54 5.53 5.52 5.34 5.32 5.34 5.32 5.34 5.32 5.34 5.32 5.33 5.20 5.03 5.01 4.99 4.96 4.93 4.89 4.03
4	DSP Blackrock Equity &	5,90,178	3.82	27.03.2020 31.03.2020 07.06.2019	-10,471 -2,554 -9,902	Transfer Transfer Transfer	6,12,274 6,09,720 5,80,276	3.96 3.95 3.7
	Bond Fund			28.06.2019 05.07.2019 12.07.2019 26.07.2019 02.08 2019 09.08 2019 30.08.2019 06.09.2019	-361 -23 -5,849 -30,321 -1,15,688 -4,092 -75,000 -1,36,858	Transfer Transfer Transfer Transfer Transfer Transfer Transfer Transfer	5,79,915 5,79,892 5,74,043 5,43,722 4,28,034 4,23,942 3,48,942 2,12,084	3.7 3.7 3.7 3.7 2.7 2.7 2.2 1.3

60

Shareholding Pattern of top ten Shareholders (other than Directors, Promoters and holders of GDRs and ADRs) (Continued)

SI. No.	Name	Shareholdi beginning c (As at 1st Ap	of the year	Date	Increase/ Decrease in shareholding	Reason	Cumulative S during tl 1st April, 31st Marc	ne year 2019 to
		No. of shares	% of total shares of the Company				No. of shares	% of total shares of the Company
5	The New India Assurance Company Limited	2,35,721	1.53	-	-	Nil Movement	2,35,721	1.53
6	Tata India Consumer Fund	1,59,092	1.03	26.04.2019 02.08.2019 30.08.2019 24.01.2020 20.03.2020	10,000 26,000 25,000 -3,950 -1,00,000	Purchase Purchase Purchase Transfer Transfer	1,69,092 1,95,092 2,20,092 2,16,142 1,16,142	1.10 1.26 1.43 1.40 0.75
7	L&T Mutual Fund Trustee Limited - L&T Emerging Business Fund	1,36,993	0.89	05.04.2019 12.04.2019 26.04.2019 26.04.2019 10.05.2019 17.05.2019 24.05.2019 31.05.2019 07.06.2019 14.06.2019 21.06.2019 21.06.2019 21.06.2019 23.06.2019 26.07.2019 26.07.2019 02.08.2019 02.08.2019 03.08.2019 30.08.2019 30.08.2019 30.08.2019 23.08.2019 30.09.2019 27.09.2019 30.09.2019 27.09.2019 30.00.2019 30.00.2019	1,306 12,646 9,300 5,506 6,799 323 18,041 10,608 1,781 2,063 2,334 5,951 3,533 38,293 1,04,290 13 842 50,835 35,313 51,560 2,509 9,785 227 500 1,236 1,000 3,013 7,122 311 -12,498 -1,00,000	Purchase Purchase	1,38,299 1,50,945 1,60,245 1,65,751 1,72,550 1,72,873 1,90,914 2,01,522 2,03,303 2,05,366 2,07,700 2,13,651 2,17,184 2,55,477 3,59,767 3,59,767 3,59,767 3,59,767 3,59,767 3,59,767 3,59,767 3,59,767 3,59,767 3,59,780 3,60,622 4,11,457 4,46,770 4,98,330 5,00,839 5,10,624 5,10,851 5,11,351 5,12,587 5,13,587 5,16,600 5,23,722 5,24,033 5,11,535 4,11,535	0.90 0.98 1.04 1.07 1.12 1.24 1.31 1.32 1.33 1.35 1.38 1.41 1.65 2.33 2.34 2.66 2.89 3.23 3.24 3.31 3.31 3.31 3.31 3.32 3.33 3.35 3.39 3.39 3.31 2.67
8	IDBI Equity Advantage Fund	1,08,932	0.71	05.04.2019 12.04.2019 26.04.2019 03.05.2019	-580 -559 -941 6	Transfer Transfer Transfer Purchase	1,08,352 1,07,793 1,06,852 1,06,858	0.70 0.70 0.69 0.69
				02.08.2019 02.08.2019 10.01.2020 24.01.2020 21.02.2020 28.02.2020 20.03.2020	2,500 -2,000 -10,027 -1,000 -17,000 15,000 -600	Purchase Transfer Transfer Transfer Transfer Purchase Transfer	1,09,358 1,07,358 97,331 96,331 79,331 94,331 93,731	0.71 0.70 0.63 0.62 0.51 0.61 0.61

Shareholding Pattern of top ten Shareholders (other than Directors, Promoters and holders of GDRs and ADRs) (Continued)

SI. No.	Name	Shareholding at the beginning of the year (As at 1st April, 2019)		Date	Increase/ Decrease in shareholding	Reason	Cumulative S during th 1st April, 31st Marc	ne year 2019 to
		No. of shares	% of total shares of the Company				No. of shares	% of total shares of the Company
9	Investor Education and Protection Fund Authority	79,026	0.51	13.09.2019 27.09.2029 15.11.2019 06.12.2019 31.03.2020	1,286 22,006 -12 -10	Purchase Purchase Transfer Transfer	80,312 1,02,318 1,02,306 1,02,296	0.52 0.66 0.66 0.66
10	TATA Investment Corporation Fund	85,276	0.55	-	-	Nil Movement	85,276	0. 55

v) Shareholding of Directors and Key Managerial Personnel:

SI No.	For each of the Directors and Key	of	g at the beginning the year t April, 2019)	Cumulative Shareholding during the Year 1st April, 2019 to 31st March, 2020		
	Managerial Personnel	· · ·	% of total shares of	<u> </u>	% of total shares	
	DIRECTORS		the Company		of the Company	
1	Mr. Naresh Kumar Sethi	-	-	-	-	
2	Mr. Pradeep V. Bhide ¹	-	-	-	-	
3	Mr. S. Thirumalai	25	0.00	25	0.00	
4.	Ms. Mubeen Rafat ²	-	-	-	-	
5.	Ms. Rama Bijapurkar	-	-	-	-	
6.	Mr. Sudip Bandyopadhyay ³	-	-	-	-	
7.	Mr. Rajiv Gulati ⁴	-	-	-	-	
	KEY MANAGERIAL PERSONNEL					
1	Mr. Devraj Lahiri [Managing Director]	-	-	-	-	
2	Mr. Anish Gupta [Chief Financial Officer]	-	-	-	-	
3	Mr. Phani K. Mangipudi	1	0.00	1	0.00	
	[Company Secretary]					

¹ Resigned as Director w.e.f. from 1st July 2019

² Ceased to be the Director w.e.f. 12th August, 2019

³ Appointed as Independent Director w.e.f. 1st June, 2019

⁴ Appointed as Independent Director w.e.f. 26th July, 2019

V. INDEBTEDNESS

Indebtedness of the Company including interest outstanding/accrued but not due for payment

	Secured Loans excluding deposits	Unsecured Loans	Deposits	Total Indebtedness
Indebtedness at the beginning of the financial year				
i) Principal Amount				
ii) Interest due but not paid				
iii) Interest accrued but not due			/	
Total (i+ii+iii)				
Change in Indebtedness during the financial year			MIL	
Addition			/	
Reduction				
Net Change				
Indebtedness at the end of the financial year				
i) Principal Amount				
ii) Interest due but not paid				
iii) Interest accrued but not due				
Total (i+ii+iii)				

VI. REMUNERATION OF DIRECTORS AND KEY MANAGERIAL PERSONNEL

A. Remuneration to Managing Director, Wholetime Directors and/or Manager

		Devraj Lahiri	Total Amount
SI No.	Particulars of Remuneration	Managing Director	
		₹	₹
1	Gross salary		
	(a) Salary as per provisions contained in Section 17(1) of the Income Tax Act, 1961	3,23,32,800	3,23,32,800
	(b) Value of perquisites under Section 17(2) of the Income Tax Act, 1961	18,53,627	18,53,627
	(c) Profits in lieu of salary under Section 17(3) of the Income Tax Act, 1961	-	-
2	Stock Option	-	-
3	Sweat Equity	-	-
4	Commission - as % of profit - others	-	-
5	Others (Retirals)	31,77,371	31,77,371
	Total (A)	3,73,63,798	3,73,63,798
	Ceiling as per the Act [@5% of profits calculated under Section 198 of the Companies Act, 2013]		20,81,23,946

B. Remuneration to other Directors

SI No.	Particulars of Remuneration	Name of Directors				Total Amount
1	Independent Directors	Ms. Mubeen Rafat		Mr. Sudip	Mr. Rajiv	
			Bijapurkar	Bandyopadhyay	Gulati	
						₹
	Fee for attending Board/ Committee Meetings	3,10,000	6,80,000	7,80,000	6,00,000	23,70,000
	Commission	-	55,00,000	47,00,000	38,00,000	1,40,00,000
	Others-	-	-	-	-	
	Total [1]	3,10,000	61,80,000	54,80,000	44,00,000	1,63,70,000
2	Non-Executive Directors	Mr. Pradeep V.	Mr. Naresh	Mr.		
		Bhide	Kumar Sethi	S. Thirumalai		
	Fee for attending Board/ Committee Meetings	2,80,000	4,00,000	12,40,000	-	19,20,000
	Commission	-	80,00,000	50,00,000	-	1,30,00,000
	Others	_	83,33,336	16,66,664	-	1,00,00,000
	Total [2]	2,80,000	1,67,33,336	79,06,664	-	2,49,20,000
	Total $[B] = [1+2]$	5,90,000	2,29,13,336	1,33,86,664	44,00,000	4,12,90,000
	Total managerial remuneration [A+B]					7,86,53,798
	Overall ceiling as per the Act [@ 6% of profits calculated under Section 198 of the Companies Act, 2013]					24,97,48,736

C. REMUNERATION TO KEY MANAGERIAL PERSONNEL OTHER THAN MD/MANAGER/WTD

SI No.	Particulars of Remuneration	Key Manager		
		Anish Gupta CFO	Phani K. Mangipudi Company Secretary	Total Amount
1	Gross salary	₹	₹	₹
	(a) Salary as per provisions contained in 1961 Section 17(1) of the Income Tax Act,	1,08,75,474	74,58,600	1,83,34,074
	(b) Value of perquisites under Section 1961 17(2) Income Tax Act,	92,072	83,220	1,75,292
	(c) Profits in lieu of salary under Section 17(3) Income Tax Act, 1961	-	-	-
2	Stock Option	-	-	-
3	Sweat Equity	-	-	-
4	Commission	-	-	-
	- as % of profit	-	-	-
	- others	-	-	-
5	Others (Retirals)	6,47,059	2,91,312	9,38,371
	Total	1,16,14,605	78,33,132	1,94,47,737

VII. PENALTIES / PUNISHMENT / COMPOUNDING OF OFFENCES:

	Туре	Section of the Companies Act	Brief Description	Details of Penalty /Punishment/ Compounding fees imposed	Authority [RD/NCLT/ Court]	Appeal made, if any
Α.	COMPANY					
	Penalty					
	Punishment				/	
	Compounding					
В.	DIRECTORS					
	Penalty			MIL	/	
	Punishment					
	Compounding					
C.	OTHER OFFICERS IN DEFAULT	*				
	Penalty					
	Punishment					
	Compounding					

ANNEXURE G SECRETARIAL AUDIT REPORT

For the Financial Year Ended 31 March, 2020

[Pursuant to Section 204(1) of the Companies Act, 2013 and Rule 9 of the Companies (Appointment and Remuneration of Managerial Personnel) Rules, 2014]

To The Members VST Industries Limited Azamabad Hyderabad – 500 020

We have conducted the secretarial audit of the compliance of applicable statutory provisions and the adherence to good corporate practices by VST Industries Limited (hereinafter called the Company). Secretarial Audit was conducted in a manner that provided us a reasonable basis for evaluating the corporate conducts/statutory compliances and expressing our opinion thereon.

Based on our verification of the Company's books, papers, minute books, forms and returns filed and other records maintained by the Company and also the information provided by the Company, its officers, agents and authorized representatives during the conduct of secretarial audit, we hereby report that in our opinion, the Company has, during the audit period covering the financial year ended on March 31, 2020 (herein after called as Audit Period) complied with the statutory provisions listed hereunder and also that the Company has proper Board-processes and compliancemechanism in place to the extent, in the manner and subject to the reporting made hereinafter:

We have examined the books, papers, minute books, forms and returns filed and other records maintained by the Company for the financial year ended on March 31, 2020 according to the provisions of:

- i. The Companies Act, 2013 (the Act) and the rules made there under;
- ii. The Securities Contracts (Regulation) Act, 1956 ('SCRA') and the rules made there under;
- iii. The Depositories Act, 2018 and the Regulations and Bye-laws framed there under;
- iv. Foreign Exchange Management Act, 1999 and the rules and regulations made there under to the extent of
 - a) Foreign Direct Investment
 - b) Overseas Direct Investment (not applicable during the Audit period); and

- c) External Commercial Borrowings (not applicable during the Audit period)
- v. The following Regulations and Guidelines prescribed under the Securities and Exchange Board of India Act, 1992 ('SEBI Act'):
 - a. The Securities and Exchange Board of India (Substantial Acquisition of Shares and Takeovers) Regulations, 2011;
 - b. The Securities and Exchange Board of India (Prohibition of Insider Trading) Regulations, 2015;
 - c. The Securities and Exchange Board of India (Issue of Capital and Disclosure Requirements) Regulations, 2009; Not Applicable for the Audit Period
 - d. The Securities and Exchange Board of India (Share Based Employee Benefits) Regulations, 2014; Not Applicable for the Audit Period
 - e. The Securities and Exchange Board of India (Issue and listing of Debt Securities) Regulations, 2008; Not Applicable for the Audit Period
 - f. The Securities and Exchange Board of India (Registrars to an Issue and Share Transfer Agents) Regulations, 1993 regarding the Companies Act and dealing with client;
 - g. The Securities and Exchange Board of India (Delisting of Equity Shares) Regulations, 2009 and Not Applicable for the Audit Period
 - h. The Securities and Exchange Board of India (Buyback of Securities) Regulations, 1998; Not Applicable for the Audit Period
- vi. We further report that having regard to the compliance system prevailing in the Company and on examination of the relevant documents and records in pursuance thereof, on test check basis, the Company has complied with the following laws applicable specifically to the Company:

- a) Tobacco Board Act, 1975 and Rules made thereunder; and
- b) Cigarette and Other Tobacco Products (Prohibition of Advertisement and Regulation of Trade and Commerce, Production, Supply and Distribution) Act, 2003 and Rules made thereunder.

We have also examined compliance with the applicable clauses of the following:

- Secretarial Standards issued by The Institute of Company Secretaries of India.
- (ii) The Securities and Exchange Board of India (Listing Obligations and Disclosure Requirements) Regulations, 2015.

During the period under review the Company has complied with the provisions of the Act, Rules, Regulations, Guidelines, Standards, etc. mentioned above.

We further report that –

(i) The Board of Directors of the Company is duly constituted with proper balance of Executive Directors, Non-Executive Directors and Independent Directors. The changes in the composition of the Board of Directors that took place during the period under review were carried out in compliance with the provisions of the Act.

The Company received penal notices from BSE Limited and NSE Limited regarding constitution of Audit Committee and the Company immediately reconstituted the Audit Committee and complied with the notices received.

- (ii) Adequate notice is given to all directors to schedule the Board Meetings agenda and detailed notes on agenda were sent at least seven days in advance, and a system exists for seeking and obtaining further information and clarifications on the agenda items before the Meeting and for meaningful participation at the Meeting.
- (iii) Majority decision is carried through while the dissenting members' views are captured and recorded as part of the minutes.

We further report that there are adequate systems and processes in the Company commensurate with the size and operations of the Company to monitor and ensure compliance with applicable laws, rules, regulations and guidelines.

We further report that during the audit period:

a. The Company has spent a sum of ₹ 572.85 lakhs towards Corporate Social Responsibility representing 2% of its average net profits made during the threeimmediate preceding financial years. 2% of the average net profits of the three preceding financial years is ₹ 28,642.59 lakhs

> for Tumuluru & Company Company Secretaries

Place	: Hyderabad	B V Saravana Kumar
Date	: 21st May, 2020	Partner
		ACS NO. 26944
		C. P. No. 11727
		UDIN: A026944B000265050

Note: This report is to be read with our letter of even date by the Secretarial Auditors, which is available on the website of the Company www.vsthyd.com. To, The Members, VST Industries Limited Azamabad, Hyderabad

Our report of even date is to be read along with this letter.

- Maintenance of secretarial record is the responsibility of the management of the company. Our responsibility is to express an opinion on these secretarial records based on our audit.
- 2. We have followed the audit practices and processes as were appropriate to obtain reasonable assurance about the correctness of the contents of the Secretarial records. The verification was done on test basis to ensure that correct facts are reflected in secretarial records. We believe that the processes and practices, we followed provide a reasonable basis for our opinion.

- 3. We have not verified the correctness and appropriateness of financial records and Books of Accounts of the company.
- 4. Where ever required, we have obtained the Management representation about the compliance of laws, rules and regulations and happening of events etc.
- The compliance of the provisions of Corporate and other applicable laws, rules, regulations, standards is the responsibility of management. Our examination was limited to the verification of procedures on test basis.
- 6. The Secretarial Audit report is neither an assurance as to the future viability of the company nor of the efficacy or effectiveness with which the management has conducted the affairs of the company.

for Tumuluru & Company Company Secretaries

Place : Hyderabad Date : 21st May, 2020 B V Saravana Kumar Partner ACS NO. 26944 C. P. No. 11727 UDIN: A026944B000265050

ANNEXURE H

Information under Section 134(3)(m) of the Companies Act, 2013 read with Rule 8(3) of the Companies (Accounts) 2014 and forming part of the Directors' Report for the year ended 31st March, 2020.

A. CONSERVATION OF ENERGY

- 1. 1.5% energy saved in Utilities by replacing the 50HP motors with 30HP motors and machine wise suction line balancing. Air Audit was carried out & measures taken resulting in 2% energy saving.
- 2. Distribution Line losses reduced from 1.8% to 1.0% in Azamabad plant by installing active and passive harmonic filters in the power distribution networks.
- 3. 8.5% overall plant energy consumption reduced in the financial year 2019-20 compared to the financial year 2018-19 by continuous tracking of the online hour to hour consumption and analysis.
- 4. Conducted an energy conservation awareness program for 312 employees.
- 5. Further reduced the SMD energy consumption by 3% in the financial year 2019-20 compared to the financial year 2018-19 by analyzing the machine wise hourly consumption.

B. TECHNOLOGY ABSORPTION

- (i) Efforts made towards technology absorption
 - a. New case packer for high speed packer
 - i. Benefit Improved quality and productivity
 - b. AM 14 tray unloader for KSFT packer.
 - i. Benefit Improved quality and productivity
 - c. 4 packing lines converted to Square format
 - i. Benefit Uniform pack styles, improved quality and productivity
 - d. 2 Packing lines converted to EP Square format
 - i. Benefit Contemporary pack in market
 - ii) In case of imported technology (imported during the last three years reckoned from the beginning of the financial year) :

Year	Details of technology imported		Whether absorbed
2016-17	New CRS drier & silos for PMD at Toopran		Yes
2017-18	Cigarette Density profile, PD & Ventilation test Modules		Yes
	R&D Equipment - GC-MSMS & LC-MSMS		Yes
2019-20	Tray unloader for packing line		Yes
(ii) Expenditure	e incurred on Research and Development	₹ Lakhs	
- On cap	ital account	12.58	
- On revenue account		722.37	
		734.95	

0.54

as a % of Gross Turnover

C. FOREIGN EXCHANGE EARNINGS AND OUTGO

Foreign Exchange earned in terms of actual inflows during the year and the foreign exchange outgo during the year in terms of actual outflows.

	₹ Lakhs			
Total foreign exchange used				
Raw Materials	2465.95			
Spare Parts	63.73			
Capital Goods	1979.11			
Travel, Advertisement, etc.	254.53			
Dividends Paid	4717.61			
Total	9480.93			
Total foreign exchange earned				
Tobacco – CIF	11808.43			
Total	11808.43			
Tobacco – FOB	11767.25			
Total	11767.25			



BUSINESS RESPONSIBILITY REPORT (BRR)

VST INDUSTRIES LIMITED

BUSINESS RESPONSIBILITY REPORT (BRR)

[Pursuant to Regulation 34(2)(f) of SEBI (Listing Obligations and Disclosure Requirements) Regulations, 2015]

SECTION A : GENERAL INFORMATION ABOUT THE COMPANY

1.	Corporate Identity Number (CIN) of the Company	L29150TG1930PLC000576	
2.	Name of the Company	VST Industries Limited	
3.	Registered address	1-7-1063/1065, Azamabad, Hyderabad – 500 020	
4.	Website	www.vsthyd.com	
5.	E-mail id	investors@vstind.com	
6.	Financial Year reported	April, 2019 to March, 2020	
7.	Sector(s) that the Company is engaged in (industrial activity code-wise)	Manufacturing of cigarettes containing tobacco (12003) and unmanufactured tobacco (46202)	
8.	List three key products/services that the Company manufactures/provides (as in balance sheet):	Cigarettes containing tobacco & Unmanufactured tobacco	
9.	Total number of locations where business activity is undertaken by the Company	 (a) Number of international locations : Nil (b) Number of national locations: VST has its Registered Office and regional office in Hyderabad and its factories at Hyderabad and Toopran. It also has regional offices at Delhi, Mumbai, Kolkata, Chennai and Guwahati. 	
10	. Markets served by the Company –	Local/State/National/International: National & International	

SECTION B : FINANCIAL DETAILS OF THE COMPANY

1.	Paid up Capital	₹ 15,44,19,200
2.	Total Turnover	₹ 1,41,778 lakhs
3.	Total profit after taxes	₹ 30,409 lakhs
4.	Total Spending on Corporate Social Responsibility (CSR) as percentage of profit after tax (%)	2%
5.	List of activities in which expenditure in 4 above has been incurred	 (a) Swachh Ghar Mission–Construction of household toilets (b) Swachh Roshni - Solar Street Lighting (c) Project Gyandeep – School Infrastructure (d) Mid-day Meal

SECTION C : OTHER DETAILS

1.	Does the Company have any subsidiary company/companies ?	No
2.	Do the subsidiary company/companies participate in the BR initiatives of the parent company ? If yes, then indicate the number of such subsidiary company(s)	NA
3.	Do any other entity/entities (e.g. suppliers, distributors etc.) that the Company does business with, participate in the BR initiatives of the Company ?	No

SECTION D : BR INFORMATION

1	Details of Directory responsible for PP	The Cornerate Social Pernensibility Committee surrently
1.	Details of Directors responsible for BR	The Corporate Social Responsibility Committee currently comprises of Mr. Rajiv Gulati (DIN : 06820663) as the Chairman, Ms. Rama Bijapurkar, Mr. Naresh Kumar Sethi, Mr. S. Thirumalai and Mr. Devraj Lahiri.
		Mr. S. Sriram, Vice President HR is responsible for executing CSR in the Company. Telephone : +91 040 2768 8000, E-mail : shriram@vstind.com
		The role of Corporate Social Responsibility Committee is as follows :
		 Identify the areas for carrying out the activities and formulate policy to undertake the same;
		 Identify the projects, programs for specific area of activity, finalise the budget and earmark the expenditure for each activity and recommend the same to the Board every year;
		 To determine the location where CSR activities shall be undertaken;
		 To monitor the progress of the projects/activities from time to time;
		 To nominate employees who shall be responsible for implementation, execution and monitoring of CSR activities;
		• To hire wherever required services of external service providers, Non-Governmental Organisations (NGOs), volunteers, professionals, consultants, specialized agencies, etc. if required, to undertake and audit such activities.
2.	The operating principles adopted by the Company supplement the requirements under the	The National Voluntary Guidelines provide for the following nine principles.
	National Voluntary Guidelines	Principle 1 : Ethics, Transparency and Accountability [P1]
		Principle 2 : Products Lifecycle Sustainability [P2]
		Principle 3 : Employees' Well-being [P3]
		Principle 4 : Stakeholder Engagement [P4]
		Principle 5 : Human Rights [P5]
		Principle 6 : Environment [P6]
		Principle 7 : Policy Advocacy [P7]
		Principle 8 : Inclusive Growth [P8]
		Principle 9 : Customer Value [P9]

Details of compliance (Reply in Yes/No)

Jeiui	lis of compliance (Reply in Yes/No)					1		1		
No.	Questions	P 1	P 2	P 3	P 4	P 5	P 6	P 7	P 8	P 9
1.	Do you have a policy/policies for :	Yes	Yes	Yes	Yes	Yes	Yes	Yes	Yes	Yes
2.	Has the policy being formulated in consultation with the relevant stakeholders?	ant								
3.	Does the policy conform to any national/ international standards?			-	-	•		and are a ty Assess		•
4.	Has the policy being approved by the Board? If yes, has it been signed by MD/ Owner/CEO/appropriate Board Director?		The policies are noted by the Board of Directors of the Company. Implementation of policy decision is carried out by the management.							
5.	Does the company have a specified committee of the Board/Director/Official to oversee the implementation of the policy?	emplo Social line wi	yees is c Respon th requi	overseen sibility F rements	by the F Policy is of the C	luman R adminis Compan	esource tered by ies Act,	e Code functior y the CS 2013 ar en by th	n. The C R Com nd the E	orporat mittee i mploye
6.	Indicate the link for the policy to be viewed online?	Policies which are internal to the Company are available on the intranet portal of the Company. Other policies are available on the website of the Company, www.vsthyd.com.								
7.	Has the policy been formally communicated to all relevant internal and external stakeholders?	Yes								
8.	Does the company have in-house structure to implement the policy/policies?	Yes								
9.	Does the company have a grievance redressal mechanism related to the policy/ policies to address stakeholders' grievances related to the policy/policies?	Yes								
10.	Has the company carried out independent audit/evaluation of the working of this policy by an internal or external agency?		l Audit te	-				nt audit c ementatio	-	
3.	Governance related to BR	availa		he Com	pany's v	website	www.vst	nnual R hyd.con	•	is also

SECTION E : PRINCIPLE-WISE PERFORMANCE

Principle 1 : Businesses should conduct and govern themselves with Ethics, Transparency and Accountability

Your Company is committed to adhere to the highest standards of ethical and legal conduct of its business operations. In order to maintain these standards, it has adopted the 'Code of Conduct', which lays down the principles and standards that should govern the actions of the employees and the Board of Directors in the course of conduct of business of the Company. Any actual or potential violation of the Code, would receive appropriate intervention by the Company.

The Company has adopted a 'Whistle blower policy' to highlight any concerns and for a proper redressal of the same.

There were no complaints from shareholders pending at the beginning of the year. The Company received 142 complaints from shareholders during the year and all complaints have been resolved satisfactorily.

Principle 2 : Businesses should provide goods and services that are safe and contribute to sustainability throughout their life cycle

Your Company believes in developing products which are efficient and environment friendly and several steps have been taken in this direction.

The Environment Management practices of the Company focus on conservation of natural resources and waste management.

Further, at the factory locations, the Company endeavors to create jobs for the local communities.

Principle 3 : Businesses should promote the wellbeing of all employees

- 1. Please indicate the total number of employees : 807
- 2. Please indicate the total number of employees hired on temporary/contractual/casual basis : 158
- 3. Please indicate the number of permanent women employees : 15
- 4. Please indicate the number of permanent employees with disabilities: Nil
- 5. Do you have an employee association that is recognized by management: Yes

- 6. What percentage of your permanent employees is members of this recognized employee association? 56%
- 7. Please indicate the number of complaints relating to child labour, forced labour, involuntary labour, sexual harassment in the last financial year and pending, as on the end of the financial year : Nil

No.	Category	No. of complaints	No. of complaints
		filed during the	pending as on end
		financial year	of the financial year
1	Child labour/forced labour/involuntary labour	0	0
2	Sexual harassment	0	0
3	Discriminatory employment	0	0

- 8. What percentage of your under mentioned employees were given safety & skill upgradation training in the last year ?
 - (a) Permanent Employees : 81%
 - (b) Permanent Women Employees: Nil
 - (c) Casual/Temporary/Contractual Employees: 87%
 - (d) Employees with Disabilities: NA

Principle 4 : Businesses should respect the interests of, and be responsive towards all stakeholders, especially those who are disadvantaged, vulnerable and marginalized

Your Company mapped its internal and external stakeholders in a structured way and carries out engagements with employees, customers, suppliers, business partners, etc. It also identifies the interests of its internal stakeholders like employees through feedback surveys and other periodic worker settlement reviews. The external shareholders are mapped through various sales and marketing activities such as trade shows, customer contact programs, channel partner meets, trainings, etc. The Company also commits to Government initiatives like Swachh Bharat. It participates in the events organized by trade associations and contributes by providing inputs when requested.

The Company has supported initiatives towards Agriculture & Horticulture development, Water Management & Harvesting, Training in farming techniques to the farmers etc.

Your Company is involved in various programs for the improvement of living conditions in tobacco growing areas.

Principle 5 : Businesses should respect and promote human rights

The Code of Conduct is applicable to all the employees. There have been no complaints received in the past financial year.

The Company promotes the Code of Conduct which apart from other things ensures that there are no instances of sexual harassment, child labour or discriminatory practices.

Principle 6 : Businesses should respect, protect, and make efforts to restore the environment

All the Company's manufacturing units have policies on environment, health and safety measures in line with the Environment, Health and Safety Practices adopted by the Company.

The units are covered under ISO 14000 environment management system. The Company also monitors hazardous wastes and emissions in its manufacturing units and the wastes and emissions are within permissible limits as laid down by the regulators.

There are no pending EHS show cause notices as at the end of the financial year.

Principle 7 : Businesses, when engaged in influencing public and regulatory policy, should do so in a responsible manner

The Company is a Member of the following trade/chamber/ association:

a) All India Management Association;

- b) Telangana and Andhra Pradesh Chambers of Commerce and Industry;
- c) Confederation of Indian Industry;
- d) Tobacco Institute of India.

Your Company participates in seminars, conferences organized by these associations.

Principle 8 : Businesses should support inclusive growth and equitable development

Your Company is committed to corporate citizenship and sustainability. It has a policy on Corporate Social Responsibility and the focal areas at present being rural sanitation and environment sustainability.

These initiatives are implemented by the Company mainly through Gramalaya, a non-profit organization. The financial and impact details are covered in the Directors' Report and its Annexures.

Principle 9 : Businesses should engage with and provide value to their customers in a responsible manner

There is a consumer case pending during the financial year relating to the Company. This is being dealt with appropriately before the respective consumer forum and your Company does not find them tenable. For receiving and resolving customer complaints there are adequate systems in place to address them. Customers may register their grievances over the dedicated helpline. Your Company adheres to all applicable laws and regulations on product labelling.



INDEPENDENT AUDITORS' REPORT

VST INDUSTRIES LIMITED

INDEPENDENT AUDITORS' REPORT

To the Members of VST Industries Limited

Report on the Audit of the Financial Statements

Opinion

We have audited the financial statements of VST Industries Limited ("the Company"), which comprise the balance sheet as at 31 March 2020, and the statement of profit and loss (including other comprehensive income), statement of changes in equity and statement of cash flows for the year the ended, and notes to the financial statements, including a summary of the significant accounting policies and other explanatory information (hereinafter referred to as the "financial statements").

In our opinion and to the best of our information and according to the explanations given to us, the aforesaid financial statements give the information required by the Companies Act, 2013 ("Act") in the manner so required and give a true and fair view in conformity with the accounting principles generally accepted in India, of the state of affairs of the Company as at 31 March 2020, and profit and other comprehensive income, changes in equity and its cash flows for the year ended on that date.

Basis for Opinion

We conducted our audit in accordance with the Standards on Auditing (SAs) specified under section 143(10) of the Act. Our responsibilities under those SAs are further described in the Auditor's Responsibilities for the Audit of the Financial Statements section of our report. We are independent of the Company in accordance with the Code of Ethics issued by the Institute of Chartered Accountants of India together with the ethical requirements that are relevant to our audit of the financial statements under the provisions of the Act and the Rules thereunder, and we have fulfilled our other ethical responsibilities in accordance with these requirements and the Code of Ethics. We believe that the audit evidence we have obtained is sufficient and appropriate to provide a basis for our opinion on the financial statements.

Key Audit Matters

Key audit matters are those matters that, in our professional judgment, were of most significance in our audit of the Financial statements of the current period. These matters were addressed in the context of our audit of the financial statements as a whole, and in forming our opinion thereon, and we do not provide a separate opinion on these matters. We have determined the matters described below to be the key audit matters to be communicated in our report.

Key audit matters	How the matter was addressed in our audit
Litigations related to taxation and other claims Refer Note 17 and Note 26 to financial statements a tribunals" section in the Reports of the Board of Dire	nd "significant & material orders passed by the regulators or courts or
The Company is subjected to a large number of central and state tax litigations and other claims pending before various judicial forums, which could have a significant impact on the results depending upon the outcome of the matter. The amounts involved are significant, and the application of accounting standards to determine the amount, if any, to be provided as a liability or disclosed as a contingent liability, is inherently subjective. The Company regularly updates and assesses its legal positions with the use of internal and external legal experts. We considered the tax related litigations and other claims a key audit matter, given the size, complexity and number of cases pending and contingency related to other claims.	 We understood the Company's process around the evaluation and continuous re-assessment of tax related liabilities, accounting policy thereof and other claims. Assessed the appropriateness of design and implementation of the Company's controls over assessment of litigations and appropriateness of disclosures. Performed substantive procedures on the underlying calculations

Revenue Recognition

Refer to Note 1 -Significant Accounting Policies to the financial statements

Key audit matters	How the matter was addressed in our audit
Regulatory restrictions and taxation changes may have an impact on the revenue growth of the Company and resultant impact on the price and volume of products sold. Revenue from sale of goods is recognized when effective control over goods is transferred to a customer as per the terms of the contract. This is usually evidenced by a transfer of all of the significant risks and rewards of ownership upon delivery of goods to the customer, which in terms of timing is not materially different to the date of shipping. Revenue is measured at fair value of the consideration received or receivable after deduction of any trade discount, trade incentive and other similar discounts and any taxes or duties collected on behalf of the Government which are levied on sales such as Goods & service Tax, etc. Revenue is one of the key performance indicators of the Company and there could be a risk of Management override of controls to meet targets or expectations. This may result in revenue to be recognized before the control have been transferred to the customer. Further, recognition and measurement of accruals related to trade incentive schemes involves management judgement.	 Our audit procedures included considering the appropriateness of the Company's revenue recognition accounting policies including those pertaining to trade incentive schemes and assessed compliance with the policies in terms of the applicable accounting standards. We tested the design, implementation and operating effectiveness of the Company's key controls including IT controls over measurement and recognition of revenue in accordance with customer contracts. We performed tests of details, on a sample basis, to assess whether the revenue recorded is as per the contract terms. Assessed sales transactions taking place at either side of the balance sheet date as well as credit notes issued after the year end date to determine whether revenue was recognized in the correct period. Assessed the overall trade discounts/ trade incentive issued in the current year in comparison with previous year. Assessed the adequacy of accrual made as at year end toward trade incentive schemes. Other audit procedures specifically designed to address risk of Management override of controls including journal entry testing. Assessed the adequacy of the Company's disclosures in the financial statements.

Other Information

The Company's management and Board of Directors are responsible for the other information. The other information comprises the information included in the Company's annual report, but does not include the financial statements and our auditors' report thereon.

Our opinion on the financial statements does not cover the other information and we do not express any form of assurance conclusion thereon.

In connection with our audit of the financial statements, our responsibility is to read the other information and, in doing so, consider whether the other information is materially inconsistent with the financial statements or our knowledge obtained in the audit or otherwise appears to be materially misstated. If, based on the work we have performed, we conclude that there is a material misstatement of this other information, we are required to report that fact. We have nothing to report in this regard.

Management's and Board of Directors' Responsibility for the Financial Statements

The Company's management and Board of Directors are responsible for the matters stated in section 134(5) of the Act with respect to the preparation of these financial statements that give a true and fair view of the state of affairs, profit/loss and other comprehensive income, changes in equity and cash flows of the Company in accordance with the accounting principles generally accepted in India, including the Indian Accounting Standards (Ind AS) specified under section 133 of the Act. This responsibility also includes maintenance of adequate accounting records in accordance with the provisions of the Act for safe guarding of the assets of the Company and for preventing and detecting frauds and other irregularities; selection and application of appropriate accounting policies; making judgments and estimates that are reasonable and prudent; and design, implementation and maintenance of adequate internal financial controls that were operating effectively for ensuring accuracy and completeness of the accounting records, relevant to the preparation and presentation of the financial statements that give a true and fair view and are free from material misstatement, whether due to fraud or error.

In preparing the financial statements, the management and Board of Directors are responsible for assessing the Company's ability to continue as a going concern, disclosing, as applicable, matters related to going concern and using the going concern basis of accounting unless the Board of Directors either intends to liquidate the Company or to cease operations, or has no realistic alternative but to do so.

The Board of Directors is also responsible for overseeing the Company's financial reporting process.

Auditor's Responsibilities for the Audit of the Financial Statements

Our objectives are to obtain reasonable assurance about whether the financial statements as a whole are free from material misstatement, whether due to fraud or error, and to issue an auditor's report that includes our opinion. Reasonable assurance is a high level of assurance, but is not a guarantee that an audit conducted in accordance with SAs will always detect a material misstatement when it exists. Misstatements can arise from fraud or error and are considered material if, individually or in the aggregate, they could reasonably be expected to influence the economic decisions of users taken on the basis of these financial statements.

As part of an audit in accordance with SAs, we exercise professional judgment and maintain professional skepticism throughout the audit. We also:

- Identify and assess the risks of material misstatement of the financial statements, whether due to fraud or error, design and perform audit procedures responsive to those risks, and obtain audit evidence that is sufficient and appropriate to provide a basis for our opinion. The risk of not detecting a material misstatement resulting from fraud is higher than for one resulting from error, as fraud may involve collusion, forgery, intentional omissions, misrepresentations, or the override of internal control.
- Obtain an understanding of internal control relevant to the audit in order to design audit procedures that are appropriate in the circumstances. Under section 143(3)(i) of the Act, we are also responsible for expressing our opinion on whether the company has adequate internal financial controls with reference to financial statements in place and the operating effectiveness of such controls.
- Evaluate the appropriateness of accounting policies used and the reasonableness of accounting estimates and related disclosures in the financial statements made by the management and Board of Directors.
- Conclude on the appropriateness of the management and Board of Director's use of the going concern basis of
 accounting and, based on the audit evidence obtained, whether a material uncertainty exists related to events or
 conditions that may cast significant doubt on the Company's ability to continue as a going concern. If we conclude that
 a material uncertainty exists, we are required to draw attention in our auditor's report to the related disclosures in the
 financial statements or, if such disclosures are inadequate, to modify our opinion. Our conclusions are based on the
 audit evidence obtained up to the date of our auditor's report. However, future events or conditions may cause the
 Company to cease to continue as a going concern.
- Evaluate the overall presentation, structure and content of the financial statements, including the disclosures, and whether the financial statements represent the underlying transactions and events in a manner that achieves fair presentation.

We communicate with those charged with governance regarding, among other matters, the planned scope and timing of the audit and significant audit findings, including any significant deficiencies in internal control that we identify during our audit.

We also provide those charged with governance with a statement that we have complied with relevant ethical requirements regarding independence, and to communicate with them all relationships and other matters that may reasonably be thought to bear on our independence, and where applicable, related safeguards.

From the matters communicated with those charged with governance, we determine those matters that were of most significance in the audit of the financial statements of the current period and are therefore the key audit matters. We describe these matters in our auditors' report unless law or regulation precludes public disclosure about the matter or when, in extremely rare circumstances, we determine that a matter should not be communicated in our report because the adverse consequences of doing so would reasonably be expected to outweigh the public interest benefits of such communication.

Report on Other Legal and Regulatory Requirements

- 1. As required by the Companies (Auditors' Report) Order, 2016 ("the Order") issued by the Central Government in terms of section 143 (11) of the Act, we give in the **"Annexure A"** a statement on the matters specified in paragraphs 3 and 4 of the Order, to the extent applicable.
- 2. As required by Section 143(3) of the Act, we report that:
 - a) We have sought and obtained all the information and explanations which to the best of our knowledge and belief were necessary for the purposes of our audit;
 - b) In our opinion, proper books of account as required by law have been kept by the Company so far as it appears from our examination of those books;
 - c) The balance sheet, the statement of profit and loss (including other comprehensive income), the statement of changes in equity and the statement of cash flows dealt with by this Report are in agreement with the books of account;
 - d) In our opinion, the aforesaid financial statements comply with the Ind AS specified under section 133 of the Act read with Rule 3 of the Companies (Accounts) Rules, 2014;
 - e) On the basis of the written representations received from the directors as on 31 March 2020 taken on record by the Board of Directors, none of the directors is disqualified as on 31 March 2020 from being appointed as a director in terms of Section 164(2) of the Act;
 - f) With respect to the adequacy of the internal financial controls with reference to financial statements of the Company and the operating effectiveness of such controls, refer to our separate Report in **"Annexure B"**; and
 - g) With respect to the other matters to be included in the Auditors' Report in accordance with Rule 11 of the Companies (Audit and Auditors) Rules, 2014, in our opinion and to the best of our information and according to the explanations given to us:
 - i. The Company has disclosed the impact of pending litigations as at 31 March 2020 on its financial position in its financial statements Refer Note 17 and 26 to the financial statements;
 - ii. The Company did not haveany long-term contracts including derivative contracts for which there were any material foreseeable losses; and
 - iii. There has been no delay in transferring amounts, required to be transferred, to the Investor Education and Protection Fund by the Company.
- 3. With respect to the matter to be included in the Auditors' Report under section 197(16):

In our opinion and according to the information and explanations given to us, the remuneration paid by the company to its directors during the current year is in accordance with the provisions of Section 197 of the Act. The remuneration paid to any director is not in excess of the limit laid down under Section 197 of the Act. The Ministry of Corporate Affairs has not prescribed other details under Section 197(16) which are required to be commented upon by us.

for **B S R & Associates LLP** Chartered Accountants Firm's Registration Number: 116231W/W-100024

> Sriram Mahalingam Partner Membership number: 049642 UDIN: 20049642AAAABI5740

Place: Hyderabad Date: 21st May, 2020

ANNEXURE A TO THE INDEPENDENT AUDITORS' REPORT

Annexure A to the Independent Auditors' report on the financial statements of VST Industries Limited for the year ended 31 March 2020

Report on the matters specified in paragraphs 3 and 4 of Companies (Auditor's Report) Order, 2016 to the aforesaid financial statements under Sub-section 11 of Section 143 of the Companies Act, 2013

(Referred to in paragraph 1 under 'Report on Other Legal and Regulatory Requirements' section of our report of even date)

We report that:

- i. (a) The Company has maintained proper records showing full particulars, including quantitative details and situation of property, plant and equipment;
 - (b) The property, plant and equipment are physically verified by the management according to a phased programme designed to cover all the items over a period of three years which, in our opinion, is reasonable having regard to the size of the Company and the nature of its assets. Pursuant to the programme, a portion of the property, plant and equipment has been physically verified by the management during the year and no material discrepancies have been noticed on such verification.
 - (c) According to the information and explanations given to us and on the basis of our examination of records of the Company, the title deeds of immovable properties, as disclosed in Note 2 on property, plant and equipment to the financial statements, are held in the name of the Company.
- ii. The inventories, except goods in transit, have been physically verified by the Management during the year at reasonable intervals. In our opinion, the frequency of such verification is reasonable. The discrepancies noticed on verification between the physical stocks and the book records were not material.
- iii. According to the information and explanation given to us, the Company has not granted any loans, secured or unsecured, to companies, firms, Limited Liability Partnership or other parties covered in the Register maintained under Section 189 of the Companies Act, 2013 ("the Act"). Accordingly, paragraph 3(iii) of the Order is not applicable to the Company.
- iv. According to the information and explanation given to us, the Company has not granted any loans or made any investments or provided any guarantees or security to the parties covered under Sections 185 and 186. Accordingly, paragraph 3(iv) of the Order is not applicable to the Company.
- According to the information and explanation given to us, the Company has not accepted any deposits from the public in accordance with provisions of Sections 73 to 76 of the Act and the Rules framed thereunder. Accordingly, paragraph 3(v) of the Order is not applicable to the Company.
- vi. To the best of our knowledge and as explained, the Central Government of India has not specified the maintenance of cost records under sub-section (1) of Section 148 of the Act for any of the products of the Company. Accordingly, paragraph 3(vi) of the Order is not applicable to the Company.
- vii. (a) According to the information and explanations given to us and on the basis of our examination of the records of the Company, amounts deducted/ accrued in the books of account in respect of undisputed statutory dues including Provident fund, Employees' state insurance, Income-tax, Goods and Service tax, Duty of customs, Duty of excise, Cess and other material statutory dues have been regularly deposited during the year by the Company with the appropriate authorities.

According to the information and explanations given to us and on the basis of our examination of the records of the Company, no undisputed amounts payable in respect of Provident fund, Employees' state insurance, Income-tax, Goods and Service tax, Duty of customs, Duty of excise, Cess and other material statutory dues were in arrears as at 31 March 2020 for a period of more than six months from the date they became payable.

(b) According to the information and explanations given to us and on the basis of our examination of the records of the Company, there are no dues of Income tax, Duty of customs, Duty of excise, Sales tax and Value added tax which have not been deposited with appropriate authorities on account any dispute. According to the information and explanations given to us, the following dues of Service tax and Goods and Service tax have not been deposited by the Company on account of disputes.

	Name of statute	Nature of dues	Amount in Iakhs (₹)	Period to which the amount relates	Forum where the dispute is pending
	ne Central Excise ct, 1944	Service tax credit ineligibility under Cenvat Credit Rules, 2002	248.82	May 2008 to Sep 2011; Oct 2012 to Sep 2013; Aug 2015 to Mar 2016; Apr 2016 to Mar 2017	Customs, Excise & Service Tax Appellate Tribunal
_	oods and Service ix Act	Goods & Service Tax	96.67	Financial year 2019-20	Commissioner Appeals (Ghaziabad)

- viii. According to the information and explanations given to us, the Company does not have any loans or borrowings from any financial institution or bank or Government nor has it issued any debentures during the year. Accordingly, paragraph 3(viii) of the Order is not applicable to the Company.
- ix. According to the information and explanations given to us, the Company has not raised any money by way of initial public offer or further public offer (including debt instruments) and term loans during the year. Accordingly, paragraph 3(ix) of the Order is not applicable to the Company.
- x. During the course of our examination of the books and records of the Company, carried out in accordance with the generally accepted auditing practices in India, and according to the information and explanations given to us, we have neither come across any instance of material fraud by the Company or on the Company by its officers or employees, noticed or reported during the year, nor have we been informed of any such case by the Management.
- xi. According to the information and explanations given to us and based on our examination of the records on the Company, the Company has paid/ provided for managerial remuneration in accordance with the requisite approvals mandated by the provisions of Section 197 read with Schedule V of the Act.
- xii. In our opinion and according to the information and explanations given to us, the Company is not a Nidhi Company. Accordingly, paragraph 3(xii) of the Order is not applicable to the Company.
- xiii. According to the information and explanations given to us and based on our examination of the records of the Company, transactions with the related parties are in compliance with Section 177 and 188 of the Act where applicable and details of such related party transactions have been disclosed in the Note 28 to the financial Statements as required by the applicable Indian Accounting Standards.
- xiv. According to the information and explanations given to us, the Company has not made any preferential allotment or private placement of shares or fully or partly convertible debentures during the year. Accordingly, paragraph 3(xiv) of the Order is not applicable to the Company.
- xv. According to the information and explanations given to us and based on our examination of the records of the Company, the Company has not entered into any non-cash transaction with the directors or persons connected with him. Accordingly, paragraph 3(xv) of the Order is not applicable to the Company.
- xvi. In our opinion and according to the information and explanations given to us and based on our examination of the records of the Company, the Company is not required to be registered under Section 45-IA of the Reserve Bank of India Act, 1934. Accordingly, paragraph 3(xvi) of the Order is not applicable to the Company.

for **B S R & Associates LLP** Chartered Accountants Firm's Registration Number: 116231W/W-100024

> Sriram Mahalingam Partner Membership number: 049642 UDIN: 20049642AAAABI5740

Place: Hyderabad Date: 21st May, 2020

ANNEXURE B TO THE INDEPENDENT AUDITORS' REPORT

Annexure B to the Independent Auditors' report on the financial statements of VST Industries Limited for the year ended 31 March 2020.

Report on the internal financial controls with reference to the aforesaidfinancial statements under Clause (i) of Sub-section 3 of Section 143 of the Companies Act, 2013

(Referred to in clause (f) of paragraph 2 under 'Report on Other Legal and Regulatory Requirements' section of our report of even date)

Opinion

We have audited the internal financial controls with reference to financial statements of VST Industries Limited("the Company") as of 31 March 2020 in conjunction with our audit of the financial statements of the Company for the year ended on that date.

In our opinion, the Company has, in all material respects, adequate internal financial controls with reference to financial statements and such internal financial controls were operating effectively as at 31 March 2020, based on the internal financial controls with reference to financial statements criteria established by the Company considering the essential components of internal control stated in the Guidance Note on Audit of Internal Financial Controls Over Financial Reporting issued by the Institute of Chartered Accountants of India (the "Guidance Note").

Management's Responsibility for Internal Financial Controls

The Company's management and the Board of Directors are responsible for establishing and maintaining internal financial controls based on the internal financial controls with reference to financial statements criteria established by the Company considering the essential components of internal control stated in the Guidance Note. These responsibilities include the design, implementation and maintenance of adequate internal financial controls that were operating effectively for ensuring the orderly and efficient conduct of its business, including adherence to company's policies, the safeguarding of its assets, the prevention and detection of frauds and errors, the accuracy and completeness of the accounting records, and the timely preparation of reliable financial information, as required under the Companies Act, 2013 (hereinafter referred to as "the Act").

Auditors' Responsibility

Our responsibility is to express an opinion on the Company's internal financial controls with reference to financial statements based on our audit. We conducted our audit in accordance with the Guidance Note and the Standards on Auditing, prescribed under section 143(10) of the Act, to the extent applicable to an audit of internal financial controls with reference to financial statements. Those Standards and the Guidance Note require that we comply with ethical requirements and plan and perform the audit to obtain reasonable assurance about whether adequate internal financial controls with reference to financial statements were established and maintained and whether such controls operated effectively in all material respects.

Our audit involves performing procedures to obtain audit evidence about the adequacy of the internal financial controls with reference to financial statements and their operating effectiveness. Our audit of internal financial controls with reference to financial statements included obtaining an understanding of such internal financial controls, assessing the risk that a material weakness exists, and testing and evaluating the design and operating effectiveness of internal control based on the assessed risk. The procedures selected depend on the auditor's judgement, including the assessment of the risks of material misstatement of the financial statements, whether due to fraud or error.

We believe that the audit evidence we have obtained is sufficient and appropriate to provide a basis for our audit opinion on the Company's internal financial controls with reference to financial statements.

Meaning of Internal Financial controls with Reference to Financial Statements

A company's internal financial controls with reference to financial statements a process designed to provide reasonable assurance regarding the reliability of financial reporting and the preparation of financial statements for external purposes in accordance with generally accepted accounting principles. A company's internal financial controls with reference to financial statements include those policies and procedures that

- pertain to the maintenance of records that, in reasonable detail, accurately and fairly reflect the transactions and dispositions of the assets of the company;
- (2) provide reasonable assurance that transactions are recorded as necessary to permit preparation of financial statements in accordance with generally accepted accounting principles, and that receipts and expenditures of the company are being made only in accordance with authorisations of management and directors of the company; and
- (3) provide reasonable assurance regarding prevention or timely detection of unauthorised acquisition, use, or disposition of the company's assets that could have a material effect on the financial statements.

Inherent Limitations of Internal Financial controls with Reference to Financial Statements

Because of the inherent limitations of internal financial controls with reference to financial statements, including the possibility of collusion or improper management override of controls, material misstatements due to error or fraud may occur and not be detected. Also, projections of any evaluation of the internal financial controls with reference to financial statements to future periods are subject to the risk that the internal financial controls with reference to financial statements may become inadequate because of changes in conditions, or that the degree of compliance with the policies or procedures may deteriorate.

for **B S R & Associates LLP**

Chartered Accountants Firm's Registration Number: 116231W/W-100024

> Sriram Mahalingam Partner Membership number: 049642 UDIN: 20049642AAAABI5740

Place: Hyderabad Date: 21st May, 2020



BALANCE SHEET

VST INDUSTRIES LIMITED

BALANCE SHEET AS AT 31ST MARCH, 2020

₹ in Lakhs

								-
				Note		As at		As at
					31st <i>N</i>	larch, 2020	31st N	arch, 2019
1	٨٩	SETS						
L * .	1		n-Current Assets					
	•		Property, Plant and Equipment	2A		18704.82		21333.73
		(u) (b)	Capital Work-in-Progress	2B		1264.79		29.85
		(c)	Intangible Assets	20 20		5.43		7.24
		(c) (d)	Financial Assets	20		5.40		/.24
		(9)	(i) Investments	3	178.85		225.98	
			(ii) Loans	4	12.30		13.38	
			(iii) Other Financial Assets	5	1.77	192.92	1.77	241.13
		(e)	Deferred Tax Assets (Net)	6		2640.32		3101.46
		(C) (f)	Other Non-Current Assets	7		520.17		111.80
	2	· · /	rrent Assets	,		520.17		111.00
	-		Inventories	8		29773.85		28184.96
		· · /	Financial Assets	0		27770.00		20104.70
		(0)	(i) Investments	9	75119.79		57305.88	
			(ii) Trade Receivables	10	1536.55		1431.74	
			(iii) Cash and Cash Equivalents	11	2622.09		2638.60	
			(iv)Other Bank Balances	12	1123.35		1047.21	
			(v) Loans	4	1.33		1.46	
			(vi)Other Financial Assets	5	0.38	80403.49		62546.10
		(c)	Other Current Assets	7	0.00	6198.11		4935.84
	то	TAL		/		139703.90	-	120492.11
					:	10//00./0	=	120472.11
	EQ	-	AND LIABILITIES					
	1	Equ						
			Equity Share Capital	13	1544.19		1544.19	
			Other Equity		77164.44	78708.63	64858.86	66403.05
	2		bilities					
			n - Current Liabilities					
			Provisions	14		1985.45		1849.74
			rrent Liabilities					
		(a)	Financial Liabilities					
			(i) Trade Payables	15				
			 Total outstanding dues of micro 					
			enterprises and small enterprises		18.86		30.01	
			 Total outstanding dues of creditors 					
			other than micro enterprises and					
			small enterprises		14264.63		8271.35	
			(ii) Other Financial Liabilities	16	2433.97	16717.46	1270.37	9571.73
		(b)	Other Current Liabilities	17		40316.60		41157.51
		_(c)	Current Tax Liabilities (Net)	6		1975.76	-	1510.08
		TAL				139703.90	=	120492.11
Th	e aco	comp	anying notes 1 to 32 form an integral part of the Fine	ancial State	ments.			
Th	is is t	the B	alance Sheet referred to in our report of even date.	С	n behalf of the Boar	d,		
Eo	~ B (2 0 2	Associates LLP	N	ARESH KUMAR SETH	-11	Chairman	
			ation No. 116231W/W - 100024		IN : 08296486		Chairman	
		•	ccountants					-
	lane	ieu A			EVRAJ LAHIRI		Managing	Director
CD			HALINGAM	D	IN:03588071			
	rtner			А	NISH GUPTA		Chief Finar	ncial Officer
			No. 049642		HANI K. MANGIPUD	M		
							Company	Secretary
Hy	dera	ıbad,	21st May, 2020.	Н	yderabad, 21st May	, 2020.		
	_							



STATEMENT OF PROFIT AND LOSS

VST INDUSTRIES LIMITED

STATEMENT OF PROFIT AND LOSS FOR THE YEAR ENDED 31ST MARCH, 2020

				₹ in Lakhs		
		Note	For the year ended 31st March, 2020	For the year ended 31st March, 2019		
1	Revenue from operations	18	137041.98	118410.61		
н	Other Income	19	4736.30	3889.99		
ш	Total Income (I+II)		141778.28	122300.60		
IV	Expenses					
	Cost of Materials Consumed Changes in Inventories of Finished Goods and Work-in-Progress Excise Duty Employee Benefits Expense Depreciation and Amortisation Expense Other Expenses	20 21 22 23	60015.27 (160.01) 13107.03 10242.38 4175.68 12372.76	55964.19 (947.49) 8509.61 9226.12 4134.53 10346.19		
	Total Expenses		99753.11	87233.15		
V	Profit before tax (III-IV)		42025.17	35067.45		
VI	Tax expense: 1) Current tax 2) Deferred tax Profit for the year (V-VI)	6 6	11086.00 529.96 11615.96 30409.21	13076.44 (693.42) 12383.02 22684.43		
	 Other Comprehensive Income A (i) Items that will not be reclassified to profit or loss: Remeasurements of the defined benefit plans (net) Change in Fair Value of Equity instruments (ii) Income tax relating to items that will not be reclassified to profit or loss B (i) Items that will be reclassified to profit or loss: Change in Fair Value of effective portion of Cash flow hedges (ii) Income tax relating to items that will be reclassifed to profit or loss 	6	(314.01) (47.13) 84.44 (205.09) 63.41	(215.40) 23.37 46.14 127.36 (44.48)		
VII	Other Comprehensive Income [A+B]		(418.38)	(63.01)		
IX X	Total Comprehensive Income for the year (VII + VIII) Earnings per equity share (Face Value ₹10 each):		29990.83	22621.42		
	1) Basic (in ₹)	24	196.93	146.90		
	2) Diluted (in ₹)	24	196.93	146.90		
The	accompanying notes 1 to 32 form an integral part of the Financia	l Statemen	ts.			
Thi	s is the Statement of Profit and Loss referred to in our report of even dat	e. On be	ehalf of the Board,			
Fire	B S R & Associates LLP n Registration No. 116231W/W - 100024	DIN :	SH KUMAR SETHI 08296486	Chairman		
	artered Accountants RAM MAHALINGAM	DIN :	AJ LAHIRI 03588071	Managing Director		
	tner mbership No. 049642		i gupta II K. Mangipudi	Chief Financial Officer Company Secretary		
	derabad, 21st May, 2020.		Hyderabad, 21st May, 2020.			

STATEMENT OF CHANGES IN EQUITY FOR THE YEAR ENDED 31ST MARCH, 2020

A EQUITY SHARE CAPITAL

₹ in Lakh	₹	in	Lak	h
-----------	---	----	-----	---

	Balance at the beginning of the reporting year	Changes in equity share capital during the year	Balance at the end of the reporting year
For the year ended 31st March, 2019	1544.19	-	1544.19
For the year ended 31st March, 2020	1544.19	-	1544.19

B OTHER EQUITY

	Res	erve and Su	urplus	Other Co	mprehensive	Income (OCI)	Total
	Capital Redemption Reserve	General Reserve	Retained Earnings	Equity Instru- ments	Cash Flow Hedge	Remeasurement of defined benefit	
						plans (net)	
Balance as at 31st March, 2018	1000.25	23302.15	32358.12	62.62	(4.39)	(53.87)	56664.88
Profit for the year			22684.43				22684.43
Other Comprehensive Income (net of tax)				22.75	82.88	(168.64)	(63.01)
Dividend on							
Ordinary Shares -Final (₹77.5/- per share)			(11967.49)				(11967.49)
Dividend tax thereon			(2459.95)				(2459.95)
Transfer to General Reserve		2250.00	(2250.00)				-
Balance as at 31st March, 2019	1000.25	25552.15	38365.11	85.37	78.49	(222.51)	64858.86
Profit for the year			30409.21				30409.21
Other Comprehensive Income (net of tax)				(41.72)	(141.68)	(234.98)	(418.38)
Dividend on							
Ordinary Shares -Final (₹95/- per share)			(14669.82)				(14669.82)
Dividend tax thereon			(3015.43)				(3015.43)
Transfer to General Reserve		3000.00	(3000.00)				-
Balance as at 31st March, 2020	1000.25	28552.15	48089.07	43.65	(63.19)	(457.49)	77164.44

An amount of ₹ 103/- per ordinary share (2019- ₹ 95/-) is recommended to be paid as dividend by the Board of Directors of the Company, subject to approval of the Shareholders at their Annual General Meeting and has not been recognised as a liability in these financial statements. The amount of total dividend is ₹ 15905.18 Lakhs (2019 - ₹ 14669.82 Lakhs) and income tax thereon is ₹ Nil (2019 - ₹ 3015.43 Lakhs).

Nature and purpose of reserves

- a) Capital Redemption Reserve: The Company has recognised Capital Redemption Reserve on redemption of cummulative preference shares.
- b) General Reserve: The Company has transferred a portion of the net profit of the Company to General Reserve and the same can be utilised by the Company in accordance with the provisions of the Companies Act, 2013.
- c) Retained Earnings: Retained earnings are the profits that the Company has earned till date, less any transfers to general reserve, dividends or other distributions paid to shareholders.
- d) Equity Instruments through Other Comprehensive Income: This Reserve represents the cumulative gains (net of losses) arising on revaluation of Equity Instruments measured at fair value through Other Comprehensive Income, net of amounts reclassified, if any, to Retained Earnings when those instruments are disposed off.
- e) Cash Flow Hedge: This Reserve represents the cumulative effective portion of change in fair value of derivatives that are designated as Cash Flow Hedge. It will be reclassified to profit or loss in accordance with the Company's accounting policy.
- f) Remeasurement of Defined Benefit Plans: This represents net acturial gain/loss arising on account of remeasurement of defined employee benefit plans.

The accompanying notes 1 to 32 form an integral part of the Financial Statements.

This is the Statement of Changes in Equity referred to in our report of even date.	On behalf of the Board,		
For BSR&Associates LLP Firm Registration No. 116231W/W - 100024	NARESH KUMAR SETHI DIN : 08296486	Chairman	
Chartered Accountants SRIRAM MAHALINGAM	DEVRAJ LAHIRI DIN : 03588071	Managing Director	
Partner	ANISH GUPTA	Chief Financial Officer	
Membership No. 049642	PHANI K. MANGIPUDI	Company Secretary	
Hyderabad, 21st May, 2020.	Hyderabad, 21st May, 2020		



CASH FLOW STATEMENT

VST INDUSTRIES LIMITED

STATEMENT OF CASH FLOWS FOR THE YEAR ENDED 31ST MARCH, 2020

₹ in Lakhs

		For the year ended 31st March, 2020	For the year ended 31st March, 2019
Α	Cash Flow from Operating Activities		
	Profit Before Tax	42025.17	35067.45
	Adjustments:		
	Depreciation and Amortisation Expense	4175.68	4134.53
	Profit on sale of Property, Plant and Equipment (Net)	(23.97)	(9.86)
	Unrealised (Gain)/Loss on Exchange (Net)	(46.58)	56.02
	Interest on Loans and Deposits, etc.	(12.57)	(5.80)
	Dividend Income from Non-Current Investments	(4.39)	(4.35)
	Net gain arising on Current Investments measured at FVTPL	<u>(4484.82)</u> 41628.52	<u>(3661.34)</u> 35576.65
	Operating Profit before Working Capital Changes	41028.32	355/0.05
	Adjustments for Movement in Working Capital:	(1010.00)	00.40.75
	Trade Receivables, Advances and Other Assets Inventories	(1313.82) (1588.89)	3342.65 (2897.48)
	Trade Payables, Other Liabilities and Provisions	4960.27	5860.81
	Cash generated from Operations	43686.08	41882.63
	Income Taxes Paid (Net)	(10541.29)	(12866.32)
	Net cash from Operating Activities	33144.79	29016.31
	The cush norm Operating Activities		
В	Cash Flow from Investing Activities		
	Purchase of Property, Plant and Equipment, Intangibles,etc	(2192.16)	(2588.98)
	Sale of Property, Plant and Equipment	26.85	10.16
	Purchase of Current Investments	(344964.00)	(317867.00)
	Sale/ Redemption of Current Investments	331634.91	305632.03
	Dividend Income from Non-Current Investments	4.39 12.75	4.35 5.36
	Interest on Loans and Deposits, etc. Loans realised	1.21	1.70
	Net cash used in Investing Activities	(15476.05)	(14802.38)
		(10 11 0100)	
C	Cash Flow from Financing Activities		
	Dividends (including tax thereon) paid on equity shares	(17685.25)	(14427.44)
	Net cash used in Financing Activities	(17685.25)	(14427.44)
	Net change in cash and cash equivalents	(16.51)	(213.51)
	Opening cash and cash equivalents	2638.60	2852.11
	Closing cash and cash equivalents	2622.09	2638.60
The	e accompanying notes 1 to 32 form an integral part of the Financial St	atements.	
Thi	s is the Statement of Cash Flows referred to in our report of even date.	On behalf of the Board,	
Foi	B S R & Associates LLP	NARESH KUMAR SETHI	Chairman
	m Registration No. 116231W/W - 100024	DIN : 08296486	
Ch	artered Accountants		Managing Director
SR	RAM MAHALINGAM	DIN: 03588071	
		ANISH GUPTA	Chief Financial Officer
	mbership No. 049642	PHANI K. MANGIPUDI	Company Secretary
Hy	derabad, 21st May, 2020.	Hyderabad, 21st May, 2020.	



NOTES TO FINANCIAL STATEMENT

VST INDUSTRIES LIMITED

NOTES TO THE FINANCIAL STATEMENT

SIGNIFICANT ACCOUNTING POLICIES

COMPANY INFORMATION

VST Industries Limited (the 'Company') is a public limited Company domiciled in India with its registered office located at 1-7-1063/1065, Azamabad, Hyderabad - 500020. The Company is listed on the Bombay Stock Exchange (BSE) and the National Stock Exchange (NSE). The Company is engaged inter-alia in manufacture and trading of Cigarettes, Tobacco and Tobacco products.

STATEMENT OF COMPLIANCE

These financial statements have been prepared in accordance with Indian Accounting Standards (Ind AS) notified under Section 133 of the Companies Act, 2013 read with the Companies (Indian Accounting Standards) Rules, 2015 and relevant amendment Rules issued thereafter.

The financial statements have also been prepared in accordance with the relevant presentation requirements of the Companies Act, 2013.

The financial statements were authorised for issue by the Company's Board of Directors on 21st May, 2020.

BASIS OF PREPARATION OF FINANCIAL STATEMENTS

The financial statements have been prepared on accrual and going concern basis. The Accounting Policies are applied consistently to all the periods presented in the financial statements. All assets and liabilities have been classified as current or non-current as per the Company's normal operating cycle and other criteria as set out in the Division II of Schedule III to the Companies Act, 2013. Based on the nature of products and the time between acquisition of assets for processing and their realisation in cash and cash equivalents, the Company has ascertained its operating cycle as 12 months for the purpose of current or non-current classification of assets and liabilities.

The statement of cash flows has been prepared under indirect method.

BASIS OF MEASUREMENT

These financial statements are prepared in accordance with Indian Accounting Standards (Ind AS) under the historical cost convention on accrual basis, except for certain items that are measured at fair value, as explained in the accounting policies. Fair Value is the price that would be received to sell an asset or paid to transfer a liability in an orderly transaction between market participants at the measurement date, regardless of whether that price is directly observable or estimated using another valuation technique. In estimating the fair value of an asset or a liability, the Company takes into account the characteristics of the asset or liability, if market participants would take those characteristics into account when pricing the asset or liability at the measurement date. Fair value for measurement and / or disclosure purposes in these financial statements is determined on such a basis, except leasing transactions that are within the scope of Ind AS 116 – Leases, and measurements that have some similarities to fair value but are not fair value, such as net realisable value in Ind AS 2 – Inventories or value in use in Ind AS 36 – Impairment of Assets.

The preparation of financial statements in conformity with Ind AS requires management to make judgements, estimates and assumptions that affect the application of the accounting policies and the reported amounts of assets and liabilities, disclosure of contingent assets and liabilities at the date of the financial statements, and the reported amounts of revenues and expenses for the year. The estimates and underlying assumptions are reviewed on an ongoing basis. Actual results could differ from those estimates.

Revisions to accounting estimates are recognised in the period in which the estimate is revised if the revision affects only that period; they are recognised in the period of the revision and future periods if the revision affects both current and future periods.

PROPERTY, PLANT AND EQUIPMENT

Property, plant and equipment are stated at acquisition or construction cost, net of accumulated depreciation and accumulated impairment losses, if any. Upon adoption of Ind AS, the Company had elected to measure all its property, plant and equipment at the Previous GAAP carrying amount as its deemed cost on the date of transition to Ind AS i.e., 1st April, 2016.

Cost is inclusive of freight, installation costs, duties and taxes, interest on specific borrowings utilised for financing the assets and other incidental expenses.

All upgradations / enhancements are charged off as revenue expenditure unless they bring similar significant additional benefits.

An item of property, plant and equipment is de-recognised upon disposal or when no future economic benefits are expected to arise from the continued use of asset. Any gains or losses arising on retirement or disposal of property, plant and equipment is determined as difference between the sale proceeds and the carrying amount of the asset and is recognised in the Statement of Profit and Loss.

Property, plant and equipment which are not ready for intended use as on the date of Balance Sheet are disclosed as "Capital work-in-progress".

DEPRECIATION

Depreciation is provided on the straight line method at the rates based on estimated useful life of assets as prescribed under Part C of Schedule II to the Companies Act, 2013 with the exception of the following:

Building on freehold Land20YearsBuilding on Leasehold Land20YearsMotor Vehicles-4Years.

Assets costing ₹ 5,000 or less - fully depreciated in the year of purchase.

Freehold land is not depreciated.

The residual values, useful lives and method of depreciation of property, plant and equipment are reviewed at each financial year end and adjusted prospectively, if appropriate.

INTANGIBLE ASSETS

Intangible assets are stated at cost less any accumulated amortisation and accumulated impairment losses, if any.

Computer Software (including licence fee and cost of implementation / system integration services) is capitalised where ever it is expected to provide future enduring economic benefits. Cost of upgradation/ enhancements is charged off as revenue expenditure unless they bring similar significant benefits.

The useful lives of intangible assets are assessed as either finite or infinite. Finite-life intangible assets are amortised on a straight-line basis over the period of their expected useful lives. Estimated useful lives by major class of finite-life intangible assets are as follows:

Computer software - 4 years

The amortisation period and the amortisation method for finite-life intangible assets is reviewed at each financial year end and adjusted prospectively, if appropriate.

The assessment of infinite life is reviewed annually to determine whether the infinite life continues, if not, it is impaired or changed prospectively basis revised estimates.

IMPAIRMENT OF NON FINANCIAL ASSETS

Assessment for impairment is done at each Balance Sheet date as to whether there is any indication that a non-financial asset may be impaired. Impairment loss, if any, is provided to the extent, the carrying amount of non-financial assets or cash generating units exceed their recoverable amount.

Recoverable amount is higher of an asset's or cash generating unit's fair value less cost of disposal and its value in use. Value in use is the net present value of estimated future cash flows expected to arise from the continuing use of an asset or cash generating unit and from its disposal at the end of its useful life.

Assessment is also done at each Balance Sheet date as to whether there is any indication that an impairment loss recognised for an asset in prior accounting periods may no longer exist or may have decreased, basis the assessment a

reversal of an impairment loss of an asset is recognised in the Statement of Profit and Loss.

DERIVATIVES AND HEDGE ACCOUNTING

Derivatives are initially recognised at fair value and are subsequently re-measured to their fair value at the end of each reporting period. The resulting gain / loss is recognised in the Statement of Profit and Loss immediately unless the derivative is designated as an effective hedging instrument, in which event the timing of recognition in profit or loss / inclusion in the initial cost of non-financial asset depends on the nature of the hedging relationship and the nature of the hedged item.

The Company complies with the principles of hedge accounting where derivative contracts are designated as hedge instruments. At the inception of the hedge relationship, the Company documents the relationship between the hedge instrument and the hedged item along with the risk management objectives and its strategy for undertaking hedge transaction, which can be a fair value hedge or a cash flow hedge.

(i) Fair value hedges

Changes in fair value of the designated portion of derivatives that qualify as fair value hedges are recognised in statement of profit and loss immediately, together with any changes in the fair value of the hedged asset or liability that are attributable to the hedged risk. The change in the fair value of the designated portion of hedging instrument and the change in fair value of the hedged item attributable to the hedged risk are recognised in the statement of profit and loss in the line item relating to the hedged item.

Hedge accounting is discontinued when the hedging instrument expires or is sold, terminated, or exercised, or when it no longer qualifies for hedge accounting. The fair value adjustment to the carrying amount of the hedged item arising from the hedged risk is amortised to profit or loss from that date.

(ii) Cash flow hedges

The effective portion of changes in the fair value of derivatives that are designated and qualify as cash flow hedges is recognised in the other comprehensive income and accumulated as 'Cash Flow Hedge' in Equity. The gains / losses relating to the ineffective portion is recognised in the statement of profit and loss. Amounts previously recognised and accumulated in other comprehensive income are reclassified to profit or loss when the hedged item affects the Statement of Profit and Loss. However, when the hedged item results in the recognition of a non-financial asset, such gains / losses are transferred from equity (but not as reclassification adjustment) and included in the initial measurement cost of the non-financial asset.

Hedge accounting is discontinued when the hedging instrument expires or is sold, terminated, or exercised, or when it no longer qualifies for hedge accounting. Any gains/losses recognised in other comprehensive income and accumulated in equity at that time remains in equity and is reclassified to statement of profit and loss when the underlying transaction is ultimately recognised. When an underlying transaction is no longer expected to occur, the gains / losses accumulated in equity is recognised immediately in the statement of profit and loss.

FOREIGN CURRENCIES

The financial statements are presented in INR, the functional currency of the Company. Items included in the financial statements of the Company are recorded using the currency of the primary economic environment in which the Company operates (the 'functional currency').

Foreign currency transactions are translated into the functional currency using exchange rates on the date of the transaction. Foreign exchange gains and losses from settlement of these transactions and from translation of monetary assets and liabilities at the exchange rate prevailing on reporting date are recognised in the Statement of Profit and Loss.

FINANCIAL INSTRUMENTS

I. Financial Assets

Financial assets are recognised when the Company becomes a party to the contractual provisions of the instrument. On initial recognition, a financial asset is recognised at fair value, in case of financial assets which are recognised at fair value through profit and loss, its transaction cost are recognised in the statement of profit and loss. In other cases, the

transaction cost are attributed to the acquisition value of the financial asset. Financial assets are subsequently classified as measured at

- amortised cost
- fair value through profit and loss ('FVTPL')
- fair value through other comprehensive income ('FVOCI').

Financial assets are not reclassified subsequent to their recognition, except if and in the period the Company changes its business model for managing financial assets.

Trade Receivables and Loans

Trade receivables are initially recognised at fair value. Subsequently, these assets are held at amortised cost, using the effective interest rate ('EIR') method net of any expected credit losses. The EIR is the rate that discounts estimated future cash income through the expected life of financial instrument.

Debt Instruments

Debt instruments are initially measured at amortised cost, or FVTPL or FVOCI till derecognition, on the basis of (i) the entity's business model for managing the financial assets and (ii) the contractual cash flow characteristics of the financial asset.

- (a) Measured at amortised cost: Financial assets that are held within a business model whose objective is to hold financial assets in order to collect contractual cash flows that are solely payment of principal and interest, are subsequently measured at amortised cost using the EIR method less impairment, if any. The amortisation of EIR and loss arising from impairment, if any is recognised in the statement of profit and loss.
- (b) Measured at fair value through other comprehensive income: Financial assets that are held within a business model whose objective is achieved by both, selling financial assets and collecting contractual cash flows that are solely payments of principal and interest, are subsequently measured at fair value through other comprehensive income. Fair value movements are recognized in the other comprehensive income (OCI). Interest income measured using the EIR method and impairment losses, if any are recognised in the Statement of Profit and Loss. On derecognition, cumulative gain or loss previously recognised in OCI is reclassified from the equity to 'other income' in the Statement of Profit and Loss.
- (c) Measured at fair value through profit or loss: A financial asset not classified as either amortised cost or FVOCI, is classified as FVTPL. Such financial assets are measured at fair value with all changes in fair value, including interest income and dividend income if any, recognised as 'other income' in the Statement of Profit and Loss.

Equity Instruments

All investments in equity instruments classified under financial assets are initially measured at fair value, the Company may, on initial recognition, irrevocably elect to measure the same either at FVOCI or FVTPL. The Company makes such election on an instrument-by-instrument basis. Fair value changes on an equity instrument is recognised as 'Other Income' in the Statement of Profit and Loss unless the Company has elected to measure such instrument at FVOCI. Fair value changes excluding dividends, on an equity instrument measured at FVOCI are recognised in OCI. Amounts recognised in OCI are not subsequently reclassified to the Statement of Profit and Loss. Dividend income on the investment in equity instruments are recognised as 'other income' in the Statement of Profit and Loss.

Derecognition

The Company derecognises a financial asset when the contractual rights to the cash flows from the financial asset expire, or it transfers the contractual rights to receive the cash flows from the asset.

Impairment of Financial Asset

Expected credit losses are recognized for all financial assets subsequent to initial recognition other than financial assets in FVTPL category.

For financial assets other than trade receivables, as per Ind AS 109, the Company recognises 12 month expected credit losses for all originated or acquired financial assets if at the reporting date the credit risk of the financial asset has not increased significantly since its initial recognition. The expected credit losses are measured as lifetime expected credit losses if the credit risk on financial asset increases significantly since its initial recognition. The Company's trade receivables do not contain significant financing component and loss allowance on trade receivables is measured at an amount equal to life time expected losses i.e. expected cash shortfall.

The impairment losses and reversals are recognised in Statement of Profit and Loss.

II. Financial Liabilities

Initial recognition and measurement

Financial liabilities are recognised when the Company becomes a party to the contractual provisions of the instrument. Financial liabilities are initially measured at the amortised cost unless at initial recognition, they are classified as fair value through profit and loss. In case of trade payables, they are initially recognised at fair value and subsequently, these liabilities are held at amortised cost, using the EIR method.

Subsequent measurement

Financial liabilities are subsequently measured at amortised cost using the EIR method. Financial liabilities carried at fair value through profit or loss are measured at fair value with all changes in fair value recognised in the Statement of Profit and Loss.

Derecognition

A financial liability is derecognised when the obligation specified in the contract is discharged, cancelled or expires.

Offsetting Financial Instrument

Financial assets and liabilities are offset and the net amount is included in the Balance Sheet where there is a legally enforceable right to offset the recognized amounts and there is an intention to settle on a net basis or realize the assets and settle the liability simultaneously.

INVENTORIES

Inventories are valued at the lower of cost and net realisable value. Cost is computed on a weighted average basis. Cost includes all costs of purchases net of input tax credit availed, conversion costs and other attributable expenses incurred in bringing the inventories to their present location and condition and includes, where applicable, appropriate overhead cost based on normal level of activity. The net realisable value is the estimated selling price in the ordinary course of business less the estimated costs of completion and estimated costs necessary to make the sale.

Obsolete, slow moving and defective inventories are identified from time to time and, where necessary, a provision is made for such inventories.

ASSETS HELD FOR SALE

Non-current assets or disposal groups comprising of assets and liabilities are classified as 'held for sale' when all of the following criteria's are met: (i) decision has been made to sell (ii) the assets are available for immediate sale in its present condition (iii) the assets are being actively marketed and (iv) sale has been agreed or is expected to be concluded within 12 months of the Balance Sheet date. Subsequently, such non-current assets and disposal groups classified as held for sale are measured at the lower of its carrying value and fair value less costs to sell. Non-current assets held for sale are not depreciated or amortised.

CASH AND CASH EQUIVALENTS

Cash and cash equivalents are short-term (three months or less from the date of acquisition), highly liquid investments that are readily convertible into cash and which are subject to an insignificant risk of changes in value.

PROVISIONS AND CONTINGENT LIABILITIES

Provisions are recognised when the Company has a present obligation (legal or constructive) as a result of a past event,

it is probable that an outflow of resources embodying economic benefits will be required to settle the obligation and a reliable estimate can be made of the amount of the obligation. Provisions are measured at the best estimate of the expenditure required to settle the present obligation at the Balance Sheet date.

If the effect of the time value of money is material, provisions are discounted to reflect its present value using a current pre-tax rate that reflects the current market assessments of the time value of money and the risks specific to the obligation. When discounting is used, the increase in the provision due to the passage of time is recognised as a finance cost.

Contingent liabilities are disclosed when there is a possible obligation arising from past events, the existence of which will be confirmed only by the occurrence or non-occurrence of one or more uncertain future events not wholly within the control of the Company or a present obligation that arises from past events where it is either not probable that an outflow of resources will be required to settle the obligation or a reliable estimate of the amount cannot be made.

REVENUE RECOGNITION

Revenue from sale of goods is recognized when effective control over goods is transferred to a customer as per the terms of the contract. This is usually evidenced by a transfer of all the significant risks and rewards of ownership upon delivery of goods to the customer, which in terms of timing is not materially different to the date of shipping. Revenue is measured at fair value of the consideration received or receivable after deduction of any trade discount, incentive and other similar discounts and any taxes or duties collected on behalf of the Government which are levied on sales such as goods and service tax, etc.

Income from export incentives such as duty drawback is recognised on accrual basis.

Interest income is recognized using the effective interest rate (EIR) method.

Dividend income on investments is recognised when the right to receive dividend is established.

EXPENDITURE

Expenses are accounted on accrual basis.

EMPLOYEE BENEFITS

Defined Contribution Plans

Contributions to defined contribution schemes such as employees' state insurance, labour welfare fund, superannuation scheme, employee pension scheme etc. are charged as an expense based on the amount of contribution required to be made as and when services are rendered by the employees. Provident fund contribution in respect of certain employees, who are members of constituted and approved trusts, the Company recognizes contribution payable to such trusts as an expense including any shortfall in interest between the amount of interest realized by the investment and the interest payable to members at the rate declared by the Government of India. In respect of other employees, provident funds are deposited with the government administered fund and charged as an expense to the Statement of Profit and Loss.

The Company makes contribution to defined contribution pension plan. The contribution payable is recognized as an expense, when an employee renders the related service.

Defined Benefit Plans

The Company also makes contribution to defined benefit pension and gratuity plan. The cost of providing benefits under the defined benefit obligation is calculated by independent actuary using the projected unit credit method. Service costs and net interest expense or income is reflected in the Statement of profit and loss. Gain or loss on account of remeasurements are recognised immediately through other comprehensive income in the period in which they occur.

Other Long Term Employee Benefits

The employees of the Company are entitled to compensated leave for which the Company records the liability based on actuarial valuation computed using projected unit credit method. These benefits are funded.

Termination Benefits

Termination benefits, in the nature of voluntary retirement benefits or termination benefits arising from restructuring, are

recognised in the Statement of Profit and Loss. The Company recognises termination benefits at the earlier of the following dates:

- (a) when the Company can no longer withdraw the offer of those benefits; or
- (b) when the Company recognises costs for a restructuring that is within the scope of Ind AS 37 and involves the payment of termination benefits.

Benefits falling due more than 12 months after the end of the reporting period are discounted to their present value.

INCOME TAXES

Income tax expense for the year comprises of current tax and deferred tax. It is recognised in the Statement of Profit and Loss except to the extent it relates to a business combination or to an item which is recognised directly in equity or in other comprehensive income.

Current tax is the expected tax payable/receivable on the taxable income/ loss for the year using applicable tax rates at the Balance Sheet date, and any adjustment to taxes in respect of previous years. Interest income/ expenses and penalties, if any, related to income tax are included in current tax expense.

Deferred tax is recognised in respect of temporary differences between the carrying amount of assets and liabilities for financial reporting purposes and the corresponding amounts used for taxation purposes.

A deferred tax liability is recognised based on the expected manner of realisation or settlement of the carrying amount of assets and liabilities, using tax rates enacted, or substantively enacted, by the end of the reporting period. Deferred tax assets are recognised only to the extent that it is probable that future taxable profits will be available against which the asset can be utilised. Deferred tax assets are reviewed at each reporting date and reduced to the extent that it is no longer probable the related tax benefit will be realised.

Current tax assets and current tax liabilities are offset when there is a legally enforceable right to set off the recognised amounts and there is an intention to settle the asset and the liability on a net basis. Deferred tax assets and deferred tax liabilities are offset when there is a legally enforceable right to set off current tax assets against current tax liabilities; and the deferred tax assets and the deferred tax liabilities relate to income taxes levied by the same taxation authority.

EARNINGS PER SHARE

Basic earnings per share is computed by dividing the net profit for the period attributable to the equity shareholders of the Company by the weighted average number of equity shares outstanding during the period. The weighted average number of equity shares outstanding during the period and for all periods presented is adjusted for events, such as bonus shares, other than the conversion of potential equity shares that have changed the number of equity shares outstanding, without a corresponding change in resources.

For the purpose of calculating diluted earnings per share, the net profit for the period attributable to equity shareholders and the weighted average number of shares outstanding during the period is adjusted for the effects of all dilutive potential equity Shares.

DIVIDEND DISTRIBUTION

Dividend paid (including income tax thereon, if any) is recognized in the period in which the interim dividends are approved by the Board of Directors or in respect of final dividend when approved by shareholders.

LEASES

Leases which are short term that have a lease term of 12 months and low value leases in which a substantial portion of the risks and rewards of ownership are retained by the lessor are classified as operating leases. Payments and receipts under such leases are recognised to the Statement of Profit and Loss on a straight-line basis over the term of the lease unless the lease payments to the lessor are structured to increase in line with expected general inflation to compensate for the lessor's expected inflationary cost increases, in which case the same are recognised as an expense in line with the contractual term.

			U	Gross Block					Accumu	Jated De	Accumulated Depreciation & Amortisation	& Amorti	isation		Net	Net Block
	Balance as at 31.03.2018	Additions	Disposals	Balance as at 31.03.2019	Additions	Disposals	Balance as at 31.03.2020	Balance as at 31.03.2018	For the year	Adjustment on Disposals	Balance as at 31.03.2019	For the year	Adjustment on Disposals	Balance as at 31.03.2020	Balance as at 31.03.2020	Balance as at 31.03.2019
2A. PROPERTY PLANT AND EQUIPMENT																
Land	1724.80	556.42	•	2281.22		•	2281.22	•		•			•		2281.22	2281.22
Buildings on Freehold Land (including roads)	2580.21	3048.58		5628.79	50.25		5679.04	250.47	459.64	•	710.11	313.74	•	1023.85	4655.19	4918.68
Buildings on Leasehold Land	42.81	8.73		51.54	1.77		53.31	7.67	4.12	•	11.79	4.36	•	16.15	37.16	39.75
Plant & Equipment	21340.08	1897.95		23238.03	1189.92	1.26	24426.69	6914.20	3454.10		10368.30	3618.02	0.56	13985.76	10440.93	12869.73
Electrical Installation & Equipment	779.98	330.61		1110.59	140.97	·	1251.56	120.23	97.73	·	217.96	113.25	•	331.21	920.35	892.63
Furniture & Fixtures	206.83	63.73	0.55	270.01	17.85	1.05	286.81	36.70	33.80	0.28	70.22	34.44	0.61	104.05	182.76	199.79
Motor Vehicles	120.80	4.63	8.16	117.27	91.68	66.92	142.03	60.22	32.12	8.16	84.18	35.19	66.40	52.97	89.06	33.09
Office Equipment	206.67	50.45	2.45	254.67	55.40	3.91	306.16	106.46	51.79	2.42	155.83	54.87	2.69	208.01	98.15	98.84
Total Property, Plant and Equipment	27002.18	5961.10	11.16	32952.12	1547.84	73.14	34426.82	7495.95	4133.30	10.86	11618.39	4173.87	70.26	15722.00	18704.82	21333.73
2B. CAPITAL WORK-IN-PROGRESS															1264.79	29.85
2C. INTANGIBLE ASSETS																
Computer Software, etc.	7.03	7.25		14.28			14.28	5.81	1.23		7.04	1.81		8.85	5.43	7.24

Note: The amortisation expense of Intangible assets have been included under "Depreciation and amortisation expense" in the Statement of Profit and Loss.

7.24

5.43

8.85

1.81

7.04

1.23

5.81

14.28

0.00

14.28

7.25

7.03

Total Intangible assets

			Tin Lakhs
		As at 31st March, 2020	As at 31st March, 2019
3.	NON-CURRENT INVESTMENTS		
	Investment in Government/Trust Securities (at amortised cost)		
	National Savings Certificate cost ₹ 500 (Previous Year - ₹ 500)		
	Lodged with Government Authority		
	Investment in Mutual Funds (at fair value through other comprehensive income)		
	HDFC - Top 100 Fund	1.4.55	o. (. / 7
	50,000 units of ₹10 each fully paid up	<u> 14.55</u> 14.55	24.47
	Investment in Equity instruments		
	Other than Trade (at fair value through other		
	comprehensive income)		
	QUOTED		
	Duncan Industries Limited		
	184 Equity Shares of ₹ 10 each fully paid up	0.02	0.02
	Godfrey Phillips India Limited	0.40	11.50
	1000 Equity Shares of ₹ 2 each fully paid up Golden Tobacco Limited	9.42	11.58
	50 Equity Shares of ₹10 each fully paid up	0.01	0.02
	Housing Development Finance Corporation Limited	0.01	0.02
	6,000 Equity Shares of ₹ 2 each fully paid up	97.81	118.04
	HDFC Bank Limited		
	5,000 Equity Shares of ₹ 1 each fully paid up	43.10	57.91
		150.36	187.57
	UNQUOTED		
	Andhra Pradesh Gas Power Corporation Limited	10.04	10.04
	1,39,360 shares of ₹10 each fully paid up	13.94	13.94
	Twin Towers Premises Co-operative Society Limited 10 Shares of ₹ 50 each fully paid up		
	(Cost ₹ 500 , Previous Year - ₹ 500)		
	Tobacco Institute of India - (Limited by Guarantee Maximum		
	Contribution ₹ 10.00 Lakhs)		
	CREF Finance Limited		
	50,00,000 Equity Shares of ₹ 10 each fully paid up		
	ITC Agrotech Finance and Investments Limited		
	23,82,500 Equity Shares of ₹10 each fully paid up	12.04	12.04
		13.94	13.94
	Total of Non-Current Investments	178.85	225.98
	Aggregate amount of Quoted Investments - Market Value Aggregate amount of Other Investments	164.91 13.94	212.04 13.94
		13.74	13.74

4. LOANS Loans to Employees Secured, considered good 1.15 12.30 1.28 Unsecured, considered good 0.18 - 0.18 TOTAL 1.33 12.30 1.46 5. OTHER FINANCIAL ASSETS Balances with Banks: - 0.177 - - On Term Deposits with original maturity of more than 12 months - 1.77 -	ch, 2019 -Current 13.38 - 13.38
Loans to Employees 1.15 12.30 1.28 Secured, considered good 0.18 - 0.18 TOTAL 1.33 12.30 1.46 5. OTHER FINANCIAL ASSETS Balances with Banks: - 0.177 - On Term Deposits with original maturity of more than 12 months - 1.77 -	-
Secured, considered good 1.15 12.30 1.28 Unsecured, considered good 0.18 - 0.18 TOTAL 1.33 12.30 1.46 5. OTHER FINANCIAL ASSETS Image: Constitution of the second secon	-
Secured, considered good 1.15 12.30 1.28 Unsecured, considered good 0.18 - 0.18 TOTAL 1.33 12.30 1.46 5. OTHER FINANCIAL ASSETS Image: Constitution of the second secon	-
Unsecured, considered good 0.18 - 0.18 TOTAL 1.33 12.30 1.46 5. OTHER FINANCIAL ASSETS Balances with Banks: - 0.1 Remains - On Term Deposits with original maturity of more than 12 months - 1.77 -	-
TOTAL 1.33 12.30 1.46 5. OTHER FINANCIAL ASSETS Balances with Banks: - On Term Deposits with original maturity of more than 12 months Lodged with Government Authorities - 1.77 -	13.38
5. OTHER FINANCIAL ASSETS Balances with Banks: - On Term Deposits with original maturity of more than 12 months Lodged with Government Authorities	
Balances with Banks: - On Term Deposits with original maturity of more than 12 months Lodged with Government Authorities - 1.77	
- On Term Deposits with original maturity of more than 12 months Lodged with Government Authorities - 1.77 -	
Lodged with Government Authorities - 1.77 -	
Lodged with Government Authorities - 1.77 -	
Other financial access	1.77
Other financial assets	
Interest accrued on Loans, Deposits, Investments, etc. 0.38 - 0.55	-
Other receivables	
- On account of Foreign Currency Forward Contracts	-
TOTAL 0.38 1.77 121.21	1.77
As at 31st March, 2020 As at 31st Mar	ch, 2019
6. INCOME TAXES	
A. Income tax expense recognised in Statement of Profit and Loss	
Current tax	
	8093.17
Adjustments/(credits) related to previous years - Net	(16.73)
Total Current tax expense (a) 11086.00 13	8076.44
Deferred tax	
Origination and reversal of temporary differences 529.96 (a	693.42)
	, 693.42)
	2383.02
B. Income tax expense recognised in Other Comprehensive Income	
Current tax	
On item that will be not reclassified to statement of profit and loss	
- Related to remeasurement gains/(losses) on defined benefit plans (79.03)	(75.27)
Total Current tax expense (a) (79.03)	(75.27)
Deferred tax	
On item that will be not reclassified to statement of profit and loss	
- Related to remeasurement gains/(losses) on defined benefit plans	28.51
- Related to change in fair value of equity instruments (5.41)	0.62
On item that will be reclassified to statement of profit and loss	
- Related to effective portion of hedging instruments in cash flow hedges (63.41)	44.48
Total Deferred tax expense (b) (68.82)	73.61
TOTAL (a + b) (147.85)	(1.66)
Reconciliation of estimated income tax expense at statutory income tax	
rate to income tax expense reported in Statement of Profit and Loss is as follows:	0.17.15
	6067.45
	34.94%
	253.97
Adjustment :	170.00
	173.23
Impact of remeauremrent of Deferred Tax Assets (net) (refer note below) 881.56	-
Others * 13.34	(44.18)
	383.02
* Others include adjustments related to previous years	

The Company elected to exercise the option permitted under section 115BAA of the Income Tax Act, 1961 as introduced by The Taxation Laws (Amendment) Act, 2019. Accordingly, the Company has recognised Provision for Income Tax and remeasured its Deferred Tax Assets (Net) basis the rate prescribed in the said section.

		As at	31st March, 202	0 As at 31st A	1arch, 2019
C.	Current Tax Liabilities (net of advance tax) *		1975.76		1510.08
	*includes ₹ 2093.52 Lakhs (2019: ₹ 2093.52 Lakhs) relating to disallowed expenditure, tax treatment of certain expenses claimed as deductions, and computation of, or eligibility of certain tax incentives or allowances				
D.	Significant components of Deferred Tax Assets / (Liabilities)				
		Opening Balance	Recognised in profit or loss	Recognised in/reclassified	Closing Balance
20	19-20	Dulunce	profil of loss	in OCI	Dulunce
De	ferred tax assets in relation to:				
	- Employees' separation and retirement	747.38	(217.32)	-	530.06
	- State and Central Taxes, etc,.	3656.13	(809.62)	-	2846.51
	- Cash flow hedges	-	-	21.25	21.25
	- Unrealised loss on Equity instruments carried at FVTPL or FVOCI	-	-	4.79	4.79
	- Other temporary differences	197.31	1.45	-	198.76
	Total deferred tax assets	4600.82	(1025.49)	26.04	3601.37
De	ferred tax liabilities in relation to:		· <u> </u>		
	- Fiscal allowances on Property, Plant and Equipment, etc.	776.61	(604.02)	-	172.59
	- Cash flow hedges	42.16	-	(42.16)	-
	- Unrealised gain on Equity instruments carried at FVTPL or FVOCI	0.62	-	(0.62)	-
	- Unrealised gain on financial assets measured at FVTPL	679.97	108.49	-	788.46
	Total deferred tax liabilities	1499.36	(495.53)	(42.78)	961.05
De	ferred Tax Assets - net	3101.46	(529.96)	68.82	2640.32
20	18-19				
De	ferred tax assets in relation to:				
	- Employees' separation and retirement	668.23	107.66	(28.51)	747.38
	- State and Central Taxes, etc,.	3099.61	556.52	-	3656.13
	- Other temporary differences	172.30	25.01		197.31
	Total deferred tax assets	3940.14	689.19	(28.51)	4600.82
De	ferred tax liabilities in relation to:				
	- Fiscal allowances on Property, Plant and Equipment, etc.	1080.96	(304.35)	-	776.61
	- Cash flow hedges	(2.32)	-	44.48	42.16
	 Unrealised gain on Equity instruments carried at FVTPL or FVOCI Unrealised gain on financial assets measured at FVTPL 	- 379.85	- 300.12	0.62	0.62 679.97
	Total deferred tax liabilities	1458.49	(4.23)	45.10	1499.36
De	ferred Tax Assets - net	2481.65	693.42	(73.61)	3101.46

			st March, 2020		Aarch, 2019
		Current	Non-Current	Current N	Non-Current
7.	OTHER ASSETS				
	Capital Advances	-	459.18	-	50.81
	Advances other than capital advances				
	Security Deposits				
	- With Statutory Authorities	-	0.55	-	0.55
	- Others	-	60.44	-	60.44
	Advances recoverable in cash or in kind or for value to be received	202.96	-	184.86	-
	Other Advances				
	- Prepaid Expenses	416.89	-	241.73	-
	- Balance with Statutory / Government Authorities	5577.29	_	4508.07	-
	Other Receivables *	0.97	_	1.18	-
	TOTAL	6198.11	520.17	4935.84	111.80
	* Includes receivables on account of export incentives	01/0.11			
	includes receivables on account of export incentives				
8	INVENTORIES	As at 3	1st March, 2020	As at 31st	March, 2019
0.	(At lower of cost and net realisable value)				
	Raw Materials including packing materials		24536.14		24549.36
	Work-in-Progress		1064.84		841.23
	Finished Goods		4020.19		2641.62
	Stores and Spares		152.68		152.75
	TOTAL		29773.85		28184.96
	The above includes goods in transit		370.36		
	The cost of inventories recognised as an expense in respect of				
	write- down of inventory to net realisable value.		680.13		4.93
9.	CURRENT INVESTMENTS				
	Other than Trade and quoted - (at fair value through profit or los	is)			
	Investment in Mutual Funds				
	Aditya Birla Sun Life Savings Fund - Growth - Direct Plan		01/5 00		0005 50
	7,89,632 (2019-7,89,632) units of ₹100 each fully paid up Aditya Birla Sun Life Liquid Fund- Growth - Direct Plan		3165.08		2935.52
	31,67,239 (2019- 17,29,463) units of ₹100 each fully paid up		10121.21		5195.93
	Aditya Birla Sun Life Money Manager Fund - Growth - Direct Plan		10121.21		31/3./0
	4,57,589 (2019- 2,09,094) units of ₹100 each fully paid up		1239.71		526.29
	DSP Liquidity Fund - Direct Plan - Growth				
	Nil (2019- 2,90,383) units of ₹1000 each fully paid up		-		7763.07
	HDFC Liquid Fund - Direct Plan - Growth				
	2,85,467 (2019- 1,67,000) units of ₹1000 each fully paid up		11152.10		6142.75
	HDFC Floating Rate Debt Fund - Direct Plan - Wholesale Growth Op 72,28,970 (2019- 72,28,970) units of ₹10 each fully paid up	tion	2557.79		2364.13
	HDFC Money Market Fund - Direct Plan - Growth Option		2337.77		2004.10
	12,262 (2019- Nil) units of ₹1000 each fully paid up		517.44		-
	ICICI Prudential Savings Fund - Direct Plan - Growth				
	8,14,584 (2019- 8,14,584) units of ₹100 each fully paid up		3179.89		2942.02
	ICICI Prudential Liquid Fund - Direct Plan - Growth				
	31,05,624 (2019- 20,72,090) units of ₹100 each fully paid up		9123.75		5727.60
	ICICI Prudential Money Market Fund Option - Direct Plan - Growth		0014 77		
	7,21,454 (2019- Nil) units of ₹100 each fully paid up		2014.77		-

NOTES TO FINANCIAL STATEMENT

₹ in Lakhs

IDFC Cash Fund - Direct Plan - Growth 2,21,820 (2019- Nil) units of ₹1000 each fully paid up 5327.75 Kotak Liquid - Direct Plan - Growth 21,875 (2019- Nil) units of ₹1000 each fully paid up 11050.11 7284.58 Kotak Koney Market Scheme - Direct Plan - Growth 21,875 (2019- Nil) units of ₹1000 each fully paid up 724.73 - Nippon India Low Durotino Fund - Direct Plan - Growth Option 1,12,224 (2019- 1,12,224) units of ₹1000 each fully paid up 3167.92 2963.15 Nippon India Low Durotino Fund - Direct Plan - Growth Option Nil (2019- 1,20,548) units of ₹1000 each fully paid up 5499.29 58 SBI Liquid Fund - Direct Plan - Growth 3,55,473 (2019- 2,71,858) units of ₹1000 each fully paid up 725.81 - 2,42,477 (2019- Nil) units of ₹10 each fully paid up 725.81 - - 2,42,477 (2019- Nil) units of ₹10 each fully paid up 725.81 - - 10 TRADE RECEIVABLES			₹ in Lakhs
2,21,820 (2019- Nil) units of ₹1000 each fully poid up 5327.75 Kotek Liquid - Direet Plan - Growth 11050.11 2,75,230 (2019- 1,22,43) units of ₹1000 each fully poid up 11050.11 Nippon India Low Duration Fund - Direet Plan - Growth Option 724.73 1,12,224 (2019- 1,12,224) units of ₹1000 each fully poid up 3167.92 SBI Liquid Fund - Direet Plan - Growth Option 5499.29 SBI Liquid Fund - Direet Plan - Growth 3155,473 (2019- 2,71,858) units of ₹1000 each fully poid up 725.81 3,55,473 (2019- 2,71,858) units of ₹1000 each fully poid up 725.81 - 12,24,247 (2019- Nil) units of ₹1000 each fully poid up 725.81 - 12,24,2477 (2019- Nil) units of ₹100 each fully poid up 725.81 - 10, TRADE RECEIVABLES 75119.79 57305.88 Aggregate amount of quoted Investments - Market Value 75119.79 57305.88 10, TRADE RECEIVABLES 1431.74 1536.55 1431.74 Unsecured, considered good 1536.55 1431.74 1000.00 10, TADE Cash including, cheques on hand 0.77 0.95 2622.09 2638.60 12, OTHER BANK BALANCES Earmarked Balances - 1000.00 1000.00 <td></td> <td>As at 31st March, 2020</td> <td>As at 31st March, 2019</td>		As at 31st March, 2020	As at 31st March, 2019
2,75,230 (2019: 1,92,493) units of ₹1000 each fully paid up 11050.11 7284.58 Kotak Money Market Scheme - Direct Plan - Growth 724.73 - Nippon India Law Duration Fund - Direct Plan - Growth Option 3167.92 2963.15 Nippon India Liquid Fund - Direct Plan - Growth Option 3167.92 2963.15 Nippon India Liquid Fund - Direct Plan - Growth Option - 5499.29 SBI Liquid Fund - Direct Plan - Growth Option - 5499.29 SBI Sovings Fund - Direct Plan - Growth Option - 5499.29 2,24,247 (2019: 2,71,858) units of ₹1000 each fully paid up 725.81 - 2,24,2477 (2019: Nil) units of ₹100 each fully paid up 725.81 - 2,701 FUND FUND FUND FUND FUND FUND FUND FUND		5327.75	-
21,875 (2019- Nil) units of ₹1000 each fully paid up 724.73 Nippon India Law Duration Fund - Direct Plan - Growth Option 3167.92 1,12,224 (2019 - 1,12,224) units of ₹1000 each fully paid up 3167.92 SBI Laguid Fund - Direct Plan - Growth Option 5499.29 SBI Laguid Fund - Direct Plan - Growth 11051.73 3,55,473 (2019 - 2,71,858) units of ₹1000 each fully paid up 725.81 22,42,477 (2019- Nil) units of ₹10 each fully paid up 725.81 22,42,477 (2019- Nil) units of ₹10 each fully paid up 725.81 22,42,477 (2019- Nil) units of ₹10 each fully paid up 725.81 10 track Excervables 75119.79 Unsecured, considered paod 1536.55 11431.74 1536.55 Unsecured, considered good 1536.55 11431.74 1536.55 11431.74 1536.55 12431.74 1637.65 1000.00 0.777 0.774 2621.32 - On Current Accounts 2621.32 - On Current Accounts 0.777 - On Current Accounts 207.72 - On Current Accounts 207.72 - On Londiamed Ordinary Dividend Account 1123.35		11050.11	7284.58
1,12,224 (2019 - 1,12,224) units of ₹1000 each fully poid up 3167.92 2963.15 Nippon Indic Liquid Fund - Direct Plan - Growth Option 3,55,473 (2019 - 2,71,858) units of ₹1000 each fully poid up 11051.73 7961.55 SBI Sovings Fund - Direct Plan - Growth 22,42,477 (2019 - Nil) units of ₹1000 each fully poid up 725.81 - Total of Current Investments 75119.79 57305.88 - - Migregate amount of quoted Investments - Market Value 75119.79 57305.88 - 10. TRADE RECEIVABLES Unsecured, considered good 1536.55 1431.74 (Refer Note 30) 1054.55 1431.74 TOTAL 1536.55 1431.74 Balances with Banks - - - - On Current Accounts 2621.32 1637.65 1000.00 Cash including cheques on hand 0.77 0.95 2638.60 2652.09 2638.60 12. OTHER BANK BALANCES Earmarked Balances - 0 1007.21 1047.21 TOTAL 1123.35 1047.21 1047.21 1047.21 1047.21 TOTAL 1123.35 1047.21 1047.21 1047.21 1047.21<		724.73	-
Nil (2019- 1,20,548) units of ₹1000 each fully paid up 5499.29 SB Liquid Fund - Direct - Growth 77951.55 SB Savings Fund - Direct Plan- Growth 725.81 2,42,477 (2019- Nil) units of ₹10 each fully paid up 725.81 Total of Current Investments 75119.79 Aggregate amount of quoted Investments - Market Value 75119.79 0. TRADE RECEIVABLES 57305.88 Unsecured, considered good 1536.55 (Refer Note 30) 1536.55 TOTAL 1536.55 Balances with Banks 2621.32 - On Current Accounts 2622.09 Cash including cheques on hand 0.77 O.75AL 123.35 12. OTHER BANK BALANCES 1007.00 Earmarked Balances - - On Unclaimed Ordinary Dividend Account 1123.35 1047.21 1047.21 TOTAL 1123.35 1047.21 1047.21 TOTAL 123.35 2.071HER BANK BALANCES As at 31 ist March, 2020 Earmarked Balances - - On Unclaimed Ordinary Dividend Account 1123.35 1047.21 1047.21		3167.92	2963.15
3,55,473 (2019- 2,71,858) units of ₹1000 each fully paid up 11051.73 7961.55 SBI Sovings Fund - Direct Plan- Growth 22,477 (2019- Nil) units of ₹10 each fully paid up 725.81 - Total of Current Investments 75119.79 57305.88 - Aggregate amount of quoted Investments - Market Value 75119.79 57305.88 - 10. TRADE RECEIVABLES 1536.55 1431.74 Unsecured, considered good 1536.55 1431.74 (Refer Note 30) 1536.55 1431.74 TOTAL 1536.55 1431.74 11. CASH AND CASH EQUIVALENTS 1637.65 1637.65 Balances with Banks 2621.32 1637.65 - On Current Accounts 2622.09 2638.60 21. OTHER BANK BALANCES 0.77 0.95 Earmarked Balances 1047.21 1047.21 TOTAL 1123.35 1047.21 <t< td=""><td></td><td>-</td><td>5499.29</td></t<>		-	5499.29
22,42,477 (2019- Nil) units of ₹10 each fully paid up 725.81 - Total of Current Investments 75119.79 57305.88 Aggregate amount of quoted Investments - Market Value 75119.77 57305.88 10. TRADE RECEIVABLES 1536.55 1431.74 Unsecured, considered good 1536.55 1431.74 TOTAL 1536.55 1431.74 11. CASH AND CASH EQUIVALENTS Balances with Banks 2621.32 1637.65 - On Current Accounts 2621.32 1637.65 1000.00 Cash including cheques on hand 0.77 0.95 2638.60 12. OTHER BANK BALANCES 1123.35 1047.21 1047.21 TOTAL 1123.35 1047.21		11051.73	7961.55
Aggregate amount of quoted Investments - Market Value 75119.79 57305.88 10. TRADE RECEIVABLES Unsecured, considered good (Refer Note 30) TOTAL 1536.55 1431.74 11. CASH AND CASH EQUIVALENTS Balances with Banks 11431.74 1431.74 11. CASH AND CASH EQUIVALENTS Balances with Banks 2621.32 1637.65 - On Current Accounts 2621.32 1637.65 - On Term deposits with original maturity of less than three months Cash including cheques on hand 0.77 0.95 TOTAL		725.81	-
10. TRADE RECEIVABLES Unsecured, considered good 1536.55 1431.74 (Refer Note 30) 1536.55 1431.74 TOTAL 1536.55 1431.74 11. CASH AND CASH EQUIVALENTS Balances with Banks 2621.32 1637.65 - On Current Accounts 2621.32 1637.65 1000.00 Cash including cheques on hand 0.77 0.95 2638.60 12. OTHER BANK BALANCES 2622.09 2638.60 Earmarked Balances . 0.01 Unclaimed Ordinary Dividend Account 1123.35 1047.21 TOTAL 1123.35 1047.21 11431.74 As at 31st March, 2020 As at 31st March, 2020 As at 31st March, 2019 No. of Shares ₹ in Lakhs 5,00,00,000 5000.00 500,00,000 13. EQUITY SHARE CAPITAL 40THORISED 5,00,00,000 500,000 500,00,000 Ordinary Shares of ₹ 10 each 5,00,00,000 500,00,00 500,00,00 500,00,00 ISSUED AND SUBSCRIBED 10000.00 10000.00 10000.00 10000.00	Total of Current Investments	75119.79	57305.88
Unsecured, considered good 1536.55 1431.74 (Refer Note 30) 1536.55 1431.74 TOTAL 1536.55 1431.74 11. CASH AND CASH EQUIVALENTS Balances with Banks 2621.32 1637.65 - On Current Accounts 2621.32 1637.65 - On Term deposits with original maturity of less than three months Cash including cheques on hand 0.77 0.95 TOTAL 2622.09 2638.60 2638.60 12. OTHER BANK BALANCES 1123.35 1047.21 Earmarked Balances 0n Unclaimed Ordinary Dividend Account 1123.35 1047.21 TOTAL 1123.35 1047.21 1047.21 No. of Shares ₹ in Lakh No. of Shares ₹ in Lakh No. of Shares ₹ in Lakh SUITY SHARE CAPITAL 5,00,00,000	Aggregate amount of quoted Investments - Market Value	75119.79	57305.88
(Refer Note 30) TOTAL 1536.55 1431.74 11. CASH AND CASH EQUIVALENTS Balances with Banks 2621.32 1637.65 On Current Accounts 2621.32 1637.65 On Term deposits with original maturity of less than three months Cash including cheques on hand 0.77 0.95 TOTAL 2622.09 2638.60 12. OTHER BANK BALANCES Earmarked Balances 1123.35 1047.21 TOTAL 1047.21 1047.21 TOTAL 1047.21 1047.21 TOTAL 5,00,00,000 500.000 Sourd Startes ₹ 10 each 5,00,00,000 500.000 Cumulative Redeemable Preference Shares of ₹ 100 each 5,0	10. TRADE RECEIVABLES		
TOTAL 1536.55 1431.74 11. CASH AND CASH EQUIVALENTS Balances with Banks 2621.32 1637.65 On Current Accounts 2621.32 1637.65 On Term deposits with original maturity of less than three months Cash including cheques on hand 0.77 0.95 TOTAL 2622.09 2638.60 12. OTHER BANK BALANCES Earmarked Balances 1123.35 1047.21 TOTAL 1047.21 1047.21 TOTAL 1047.21 1047.21 TOTAL 1047.21 1047.21 No. of Shares ₹ in Lakhs No. of Shares ₹ in Lakhs 13. EQUITY SHARE CAPITAL 5,00,00,000 5,00,000.00 <tr< td=""><td>-</td><td>1536.55</td><td>1431.74</td></tr<>	-	1536.55	1431.74
II. CASH AND CASH EQUIVALENTS Balances with Banks Image: Constraint of the second secon		1536 55	1/21 7/
Balances with Banks 2621.32 1637.65 On Current Accounts 2621.32 1637.65 On Term deposits with original maturity of less than three months 0.77 0.95 Cash including cheques on hand 0.77 2622.09 2638.60 12. OTHER BANK BALANCES 2621.32 1047.21 Earmarked Balances 1123.35 1047.21 TOTAL 5,00,00,000 Source Start 31st March, 2019 No. of Shares ₹ in Lakhs No. of Shares ₹ in Lakhs 13. EQUITY SHARE CAPITAL 5,00,00,000 5000.00 5000.00 Cumulative Redeemable Preference Shares of ₹ 100 each 5,00,00,000 50,00,000 5			
• On Current Accounts 2621.32 1637.65 • On Term deposits with original maturity of less than three months 0.777 0.995 Cash including cheques on hand 0.777 2632.09 2638.60 12. OTHER BANK BALANCES 2621.32 2638.60 2638.60 Earmarked Balances 1123.35 1047.21 • On Unclaimed Ordinary Dividend Account 1123.35 1047.21 TOTAL 1123.35 1047.21 No. of Shares ₹ in Lakhs No. of Shares ₹ in Lakhs 13. EQUITY SHARE CAPITAL Ka at 31st March, 2019 No. of Shares ₹ in Lakhs No. of Shares ₹ in Lakhs Ordinary Shares of ₹ 10 each 5,00,00,000 5000.00 SUED AND SUBSCRIBED 10000.00 10000.00 ISSUED AND SUBSCRIBED 1,54,41,920 1544.19 Ordinary Shares of ₹ 10 each fully paid up 1,54,41,920 1544.19			
- On Term deposits with original maturity of less than three months - 1000.00 Cash including cheques on hand 0.77 0.95 TOTAL 2622.09 2638.60 12. OTHER BANK BALANCES 1123.35 1047.21 Earmarked Balances 1123.35 1047.21 - On Unclaimed Ordinary Dividend Account 1123.35 1047.21 TOTAL 1123.35 1047.21 ISUED AND SUBSCRIBED As at 31st March, 2020 As at 31st March, 2019 No. of Shares ₹ 10 each 5,00,00,000 5000.00 SUED AND SUBSCRIBED 50,00,000 5000.00 10000.00 ISSUED AND SUBSCRIBED 1,54,41,920 1544.19 1,54,41,920		2621 32	1637.65
Cash including cheques on hand 0.77 0.95 TOTAL 2622.09 2638.60 12. OTHER BANK BALANCES Earmarked Balances 1123.35 1047.21 - On Unclaimed Ordinary Dividend Account 1123.35 1047.21 TOTAL 1123.35 1047.21 TOTAL 1123.35 1047.21 TOTAL 1123.35 1047.21 TOTAL 1123.35 1047.21 No. of Shares ₹ in Lakhs As at 31st March, 2020 As at 31st March, 2019 No. of Shares ₹ in Lakhs No. of Shares ₹ in Lakhs No. of Shares ₹ in Lakhs 13. EQUITY SHARE CAPITAL 5,00,00,000 5,00,00,000 5,00,00,000 Ordinary Shares of ₹ 10 each 5,00,00,000 5,00,00,000 5,00,00,000 SUED AND SUBSCRIBED 1,54,41,920 1544.19 1,54,41,920 1544.19		-	
12. OTHER BANK BALANCES Earmarked Balances - On Unclaimed Ordinary Dividend Account 1123.35 TOTAL 1123.35 As at 31st March, 2020 No. of Shares ₹ in Lakhs As at 31st March, 2020 No. of Shares ₹ in Lakhs AUTHORISED Ordinary Shares of ₹ 10 each S0,00,000 5000.00 S0,00,000 5000.00 10000.00 ISSUED AND SUBSCRIBED Ordinary Shares of ₹ 10 each fully paid up 1,54,41,920 154,41,920 1544.19		0.77	0.95
Earmarked Balances 1123.35 1047.21 . On Unclaimed Ordinary Dividend Account 1123.35 1047.21 TOTAL 1123.35 1047.21 As at 31st March, 2020 As at 31st March, 2020 No. of Shares ₹ in Lakhs No. of Shares ₹ in Lakhs No. of Shares ₹ in Lakhs No. of Shares ₹ in Lakhs AUTHORISED 5,00,00,000 5000.00 5000.00 Ordinary Shares of ₹ 10 each 5,00,00,000 5000.00 5000.00 ISSUED AND SUBSCRIBED 1,54,41,920 1544.19 1,54,41,920 1544.19	TOTAL	2622.09	2638.60
- On Unclaimed Ordinary Dividend Account 1123.35 1047.21 TOTAL 1123.35 1047.21 As at 31st March, 2020 As at 31st March, 2020 As at 31st March, 2019 No. of Shares ₹ in Lakhs No. of Shares ₹ in Lakhs No. of Shares ₹ in Lakhs 13. EQUITY SHARE CAPITAL	12. OTHER BANK BALANCES		
TOTAL 1123.35 1047.21 As at 31st March, 2020 As at 31st March, 2019 No. of Shares ₹ in Lakhs As at 31st March, 2019 No. of Shares ₹ in Lakhs 13. EQUITY SHARE CAPITAL Juit Author Stares of ₹ 10 each 5,00,00,000 5000.00 5000.00 Ordinary Shares of ₹ 10 each 5,00,00,000 5000.00 50,00,000 5000.00 ISSUED AND SUBSCRIBED Integer for the set of ₹ 10 each fully paid up 1,54,41,920 1544.19 1,54,41,920 1544.19	Earmarked Balances		
As at 31st March, 2020 As at 31st March, 2020 No. of Shares ₹ in Lakhs No. of Shares ₹ in Lakhs AUTHORISED 5,00,00,000 5000.00 Ordinary Shares of ₹ 10 each 5,00,00,000 5000.00 Cumulative Redeemable Preference Shares of ₹ 100 each 50,00,000 5000.00 ISSUED AND SUBSCRIBED 1,54,41,920 1544.19 Ordinary Shares of ₹ 10 each fully paid up 1,54,41,920 1544.19	- On Unclaimed Ordinary Dividend Account	1123.35	1047.21
No. of Shares ₹ in Lakhs No. of Shares ₹ in Lakhs 13. EQUITY SHARE CAPITAL AUTHORISED Ordinary Shares of ₹ 10 each 5,00,00,000 5000.00 Cumulative Redeemable Preference Shares of ₹ 100 each 50,00,000 5000.00 ISSUED AND SUBSCRIBED 1,54,41,920 1544.19 Ordinary Shares of ₹ 10 each fully paid up 1,54,41,920 1544.19	TOTAL	1123.35	1047.21
AUTHORISED Ordinary Shares of ₹ 10 each 5,00,00,000 5000.00 5,00,00,000 5000.00 Cumulative Redeemable Preference Shares of ₹ 100 each 50,00,000 5000.00 5000.00 10000.00 ISSUED AND SUBSCRIBED ISSUED for a ch fully paid up 1,54,41,920 1544.19 1,54,41,920 1544.19			As at 31st March, 2019 No. of Shares ₹in Lakhs
Ordinary Shares of ₹ 10 each 5,00,00,000 5000.00 5000.00 5000.00 Cumulative Redeemable Preference Shares of ₹ 100 each 50,00,000 5000.00 5000.00 10000.00 ISSUED AND SUBSCRIBED ISSUED for the sect of ₹ 10 each fully paid up 1,54,41,920 1544.19 1,54,41,920 1544.19	13. EQUITY SHARE CAPITAL		
Ordinary Shares of ₹ 10 each 5,00,00,000 5000.00 5000.00 5000.00 Cumulative Redeemable Preference Shares of ₹ 100 each 50,00,000 5000.00 5000.00 10000.00 ISSUED AND SUBSCRIBED ISSUED for the sect of ₹ 10 each fully paid up 1,54,41,920 1544.19 1,54,41,920 1544.19	AUTHORISED		
10000.00 10000.00 ISSUED AND SUBSCRIBED 1,54,41,920 Ordinary Shares of ₹ 10 each fully paid up 1,54,41,920 1544.19		5,00,00,000 5000.00	5,00,00,000 5000.00
ISSUED AND SUBSCRIBED Ordinary Shares of ₹ 10 each fully paid up 1,54,41,920 1544.19 1,54,41,920 1544.19	Cumulative Redeemable Preference Shares of ₹ 100 each	50,00,000 5000.00	50,00,000 5000.00
Ordinary Shares of ₹ 10 each fully paid up 1,54,41,920 1544.19 1,54,41,920 1544.19		10000.00	10000.00
	ISSUED AND SUBSCRIBED		
There is no movement in number of Ordinary Shares during the year.	Ordinary Shares of ₹ 10 each fully paid up	1,54,41,920 1544.19	1,54,41,920 1544.19
	There is no movement in number of Ordinary Shares during the year.		

	As at 31st	March, 2020	As at 31st A	Narch, 2019
Details of Shareholders holding more than 5% of ordinary shares Name of the Shareholders Name of the Shareholders	No. Lakhs	% holding	No. Lakhs	% holding
Bright Star Investments Private Limited	40.07	25.95	40.07	25.95
The Raleigh Investment Company Limited	36.20	23.45	36.20	23.45
Tobacco Manufacturers (India) Limited	12.79	8.28	12.79	8.28
Mathews India Fund	6.10	3.95	11.67	7.56
HDFC Trustee Company Limited				
A/c HDFC Midcap Opportunities Fund	10.43	6.76	10.43	6.76
RIGHTS, PREFERENCES AND RESTRICTIONS ATTACHED TO ORDINARY SHAR		0.70		
The Company has only one class of Ordinary Shares outstanding, having a pa		₹10 each, th	at rank pari µ	passu in all
respects including voting rights and entitlement to dividend. 14. PROVISIONS				
Non-Current				
Provision for Employee Benefits				
Retirement and Other benefits (Refer Note 31)		1985.45		1849.74
TOTAL		1985.45		1849.74
15. TRADE PAYABLES				
Payables for Goods and Services				
Total outstanding dues of micro enterprises and small enterprises		18.86		30.01
Total outstanding dues of creditors other than micro enterprises and small e	nterprises	14264.63		8271.35
TOTAL		14283.49		8301.36
DUE TO MICRO AND SMALL ENTERPRISES				
		18.86		30.01
		10.00		30.01
	l of	-		-
 c) Interest paid, in terms of Section 16 of MSMED Act, along with the amour the personnel the provided day during the year. 				
the payment made beyond the appointed day during the year		-		-
d) Interest due and payable for the period of delay in making paymente) Interest accrued and remaining unpaid		-		-
		-		-
f) Interest remaining due and payable - disallowable		-		-
Dues to Micro and Small Enterprises have been determined to the extent such have been identified on the basis of information collected by the Managemen				
	1.			
16. OTHER FINANCIAL LIABILITIES Current				
Unpaid / Unclaimed Dividends		1123.35		1047.21
Security Deposits		3.00		2.98
Other Liabilities		5.00		2.70
- On account of Foreign Currency Forward Contracts		84.44		_
- Others (including payable for property, plant and equipment, etc.)		1223.18		220.18
TOTAL		2433.97		1270.37
There is no amount due and outstanding to be credited to Investor Education	and	2400.77		12/0.3/
Protection Fund as at the year end.	unu			
17. OTHER CURRENT LIABILITIES				
Advances from Customers		8529.86		7886.55
Statutory Liabilities		31786.74		33270.96
TOTAL		40316.60		41157.51
The Company has ongoing disputes relating to tax matters under various Central a The Company has reviewed all its pending litigations and proceedings and believ defend all such pending disputes vigorously. However, pending disposal of disputes,	es that it h	as valid bases	for appeals a	nd intends t

The Company has reviewed all its pending litigations and proceedings and believes that it has valid bases for appeals and intends to defend all such pending disputes vigorously. However, pending disposal of disputes, as a matter of prudence, it has adequately recognised the disputed amount in the books wherever required and is reflected above under 'Statutory Liabilities' - ₹ 14748.72 Lakhs (2019: ₹ 13898.52 Lakhs)

Contingent liabilities where applicable are disclosed in the financial statements (Refer note 26).

	31st March, 2020	31st March, 2019
18. REVENUE FROM OPERATIONS		
Particulars in respect of sales (Gross)		
Cigarettes*	113034.13	94381.45
Unmanufactured Tobacco	23877.96	23889.66
	136912.09	118271.11
Other Operating Income		
Scrap Sales	113.01	115.14
Other receipts	16.88	24.36
TOTAL * net of trade promotions - ₹ 4169.83 Lakhs (2019 - ₹ 2546.55 Lakhs)	137041.98	118410.61
19. OTHER INCOME		
Interest on Loans and Deposits, etc.	12.57	5.80
Dividend Income from:	12.57	5.00
Equity Instruments measured at FVOCI held at the end of reporting period	4.39	4.35
Other gains and losses from:	4.07	4.00
Net gain recognised on sale of property, plant and equipment, etc.	23.97	9.86
Net gain arising on financial assets mandatorily measured at FVTPL*	4484.82	3661.34
Gain on foreign exchange (Net)	109.36	119.91
Other non-operating Income	101.19	88.73
TOTAL	4736.30	3889.99
* Includes ₹ 3297.91 Lakhs (2019 - ₹ 2813.03 Lakhs) being net gain arising on sale of Investme		
20. COST OF MATERIALS CONSUMED		
Raw Materials Consumed *	24549.36	22767.59
Opening Stock Purchases	60002.05	57745.96
TUICIUSES	84551.41	80513.55
Less: Closing Stock	24536.14	24549.36
TOTAL	60015.27	55964.19
The above includes cost of unmanufactured tobacco sold - Value ₹ 20745.05 Lakhs	00013.27	
(2019 - ₹ 21041.45 Lakhs).		
* Includes Packing Material		
· · · · · · · · · · · · · · · · · · ·		
21. CHANGES IN INVENTORIES OF FINISHED GOODS AND WORK-IN-PROGRESS		
(a) (Increase) / Decrease in Finished Goods	0/41/0	17/0 51
Opening Stock	2641.62	1742.51
Closing Stock	4020.19	2641.62
	(1378.57)	(899.11)
(b) Increase / (Decrease) in Excise Duties on Finished Goods	1442.17	126.01
(c) (Increase) / Decrease in Work-in-Progress		
Opening Stock	841.23	666.84
Closing Stock	1064.84	841.23
	(223.61)	(174.39)
TOTAL	(160.01)	(947.49)
22. EMPLOYEE BENEFITS EXPENSES		
Salaries and wages	9269.77	8241.48
Contribution to Provident and other funds	445.10	447.34
Staff welfare expenses	527.51	537.30
TOTAL	10242.38	9226.12
	10242.30	7220.12

For the year ended For the year ended

	For the year ended 31st March, 2020	For the year ended 31st March, 2019
23. OTHER EXPENSES		
Insurance Consumption of Stores and Spares Power and Fuel	220.76 678.81 900.79	165.13 608.70 890.30
Rent	334.35	326.61
Repairs		
Buildings	67.08	58.24
Machinery	118.89	98.34
Others	61.97	34.67
Rates and Taxes	935.46	835.20
Outward Freight	1857.91	1762.80
Sales Promotion Expenses	961.89	487.50
Distribution Expenses	532.10	249.90
Miscellaneous Promoteta Auditara (cas nota (c) halau)	4666.46	4125.40 46.25
Payment to Auditors (see note (a) below) Corporate Social Responsibility (see note (b) below)	50.54 572.85	40.25
Directors' Sitting Fees & Commission	412.90	161.40
-		
TOTAL	12372.76	10346.19
(a) Payment to Auditors		
Audit fees	30.00	30.00
Fees for audit related services, Limited Reviews, etc.	14.00	8.00
Fees for certification	3.25	5.55
Reimbursement of expenses	3.29	2.70
	50.54	46.25
(b) Corporate Social Responsibility (CSR)		
CSR amount required to be spent as per Section 135 of the Companies Act, 2 read with Schedule VII thereof, by the Company during the year is ₹ 572.85 La (2019 - ₹ 495.75 Lakhs).		
The details of actual expenditure related to CSR is as under:		
(i) On Construction / Acquisition of any asset	-	-
(ii) For purposes other than (i) above (Revenue account)	572.85	495.75
	572.85	495.75
The Company does not carry any provisions in respect of expenditure under CSR for the current year and previous year.		
24. EARNINGS PER SHARE		
Earnings per Share is computed as under:		
(a) Profit for the year (₹ in Lakhs)	30409.21	22684.43
(b) Weighted average number of Ordinary Shares	1,54,41,920	1,54,41,920
(c') Basic Earnings Per Share (Face Value per Share - ₹ 10) ₹	196.93	146.90
(d) Diluted Earnings Per Share (Face Value per Share - ₹ 10) ₹	196.93	146.90
25. EXPENDITURE ON RESEARCH & DEVELOPMENT		
On Capital account	12.58	300.92
On Revenue account	722.37	681.48
	734.95	982.40
	/ 34.95	

26. CONTINGENT LIABILITIES AND COMMITMENTS

(a) Contingent Liabilities

(i) Claims against the Company not acknowledged as debts ₹ 101.17 Lakhs (2019 - ₹ 44.40 Lakhs) These Comprise -

Excise duty, service tax and customs duty matters ₹ 96.92 Lakhs (2019 - ₹ 40.15 Lakhs)

Other matters related to employees / ex-employees, etc. ₹ 4.25 Lakhs (2019 - ₹ 4.25 Lakhs)

- (ii) In addition to the above, the Company is subject to certain other litigations, in the ordinary course of business and the industry in which it operates in, which are pending.
- (iii) It is not practicable for the Company to estimate the closure of these issues and the consequential timings of cash outflowsand estimate of financial effect, if any, in respect of the above as its determinable only on occurrence of uncertain future events/receipt of judgements pending at various forums.

(b) Commitments

Estimated amount of contracts remaining to be executed on Capital Account (not provided for) - ₹ 3779.44 Lakhs (2019 - ₹ 718.31 Lakhs).

27. FUTURE LEASE OBLIGATIONS

		₹ in Lakhs
28. RELATED PARTY TRANSACTIONS DURING THE YEAR	For the year ended	For the year ended
	31st March, 2020	31st March, 2019
(a) Company having significant influence		
British American Tobacco Group		
- Dividends paid, to		
 The Raleigh Investment Company Limited 	3439.40	2805.82
 Tobacco Manufacturers (India) Limited 	1215.00	991.18
 Rothmans International Enterprises Limited 	63.21	51.57
(b) Remuneration to Key Managerial Personnel		
(i) Non - Executive Directors		
Mr. Naresh Kumar Sethi (w.e.f. 14th December, 2018)		
Mr. S Thirumalai		
Mr. Sudeep Bandyopadhyay (w.e.f. 1st June, 2019)		
Ms. Rama Bijapurkar (w.e.f. 1st April, 2019)		
Mr. Rajeev Gulati (w.e.f. 26th July, 2019)		
Mr. Pradeep V. Bhide (upto 1st July, 2019)		
Ms. Mubeen Rafat (upto 11th August, 2019)		
Mr. Ramakrishna V Addanki (upto 14th December, 2018)		
Mr. Raymond S Noronha (upto 12th April, 2018)		
Dividend Paid	0.02	0.02
Remuneration	100.00	-
Sitting fees and Commission	312.90	161.40
(ii) Executive Directors		
Mr. Devraj Lahiri		
Remuneration:		
- Short - term benefits	341.87	236.85
- other remuneration	31.77	19.29
(iii) Other Key Managerial Personnel		
Mr. Anish Gupta, Chief Financial Officer		
Mr. Phani Mangipudi, Company Secretary		
Remuneration:	105.50	101.01
- Short - term benefits	185.10	131.04
- other remuneration	9.38	7.63
Dividend Paid		

29. SEGMENT REPORTING	For the year ended 31st March, 2020	For the year ended 31st March, 2019
The chief operating decision-maker (CODM) evaluates the Company's performance and allocates resources at an overall level considering the business and industry its operates in. Accordingly, the Company's business activity primarily falls within a single operating segment viz. Tobacco and related products. Therefore, the disclosures as per Ind AS 108 - 'Operating Segments' is not applicable.		
Geographical segments considered for disclosure mainly consists of sales within India and sales outside India, information in respect thereof is as under:		
a) Sales within India	125103.66	103515.88
b) Sales outside India	11808.43	14755.23
	136912.09	118271.11
The entire activity pertaining to sales outside India is carried out from India, hence all segment assets are considered entirely to be in India.		

30. FINANCIAL INSTRUMENTS AND RELATED DISCLOSURES

A CAPITAL MANAGEMNET

The Company's financial strategy aims to provide adequate capital to its business for growth on a going concern basis thereby creating sustainable stakeholder value. The Company funds its operations mainly through internal accruals.

B CATEGORIES OF FINANCIAL INSTRUMENTS - FAIR VALUE MEASUREMENT AND FAIR VALUE HIERARCHY

The fair value of the financial assets and liabilities is defined as the price that would be received to sell an asset or paid to transfer a liability in an orderly transaction between market participants at the measurement date. Methods and assumptions used to estimate the fair value are consistent with those used for the earlier period.

Financial assets and liabilities are measured at fair value as at Balance Sheet date as under:

- i) The fair value of investment in government securities and quoted investment in equity shares is based on the current bid price of respective investments as at the Balance Sheet date.
- ii) The fair value of investments in mutual fund units is based on the net asset value ('NAV') as stated by the issuers of these mutual fund units in their published statements as at Balance Sheet date. NAV represents the price at which the issuer will issue further units of mutual fund as well as the price at which issuers will redeem such units for the investors.
- iii) The fair values of the derivative financial instruments has been determined using valuation techniques with market observable inputs such as foreign exchange spot rates and forward rates as at end of reporting period, yield curves, volatility, etc., as applicable.
- iv) Cash and cash equivalents (except for investments in units of mutual fund), trade receivables, trade payables and other current financial assets and liabilities (except derivative financial instruments), have fair values that approximate to their carrying amounts due to their short-term nature.

Fair value of the financial instruments have been classified into various fair value hierarchies based on the following three levels:

- Level 1 Quoted prices for identical assets or liabilities in an active market.
- Level 2 Directly or indirectly observable market inputs, other than Level 1 inputs; and
- Level 3 Inputs for the assets or liabilities that are not based on observable market data (unobservable inputs).

If one or more of the significant inputs is not based on observable market data, the fair value is determined using generally accepted pricing model based on a discounted cash flow analysis, with the most significant input being the discount rate that reflects the credit risk of counterparty.

The following table shows the carrying amount and fair value of financial assets and liabilities, including their levels in the fair value hierarchy:

Particulars	Note	Fair Value	As at 31st A	1 0000			
Particulars						B1st March, 2019	
		Hierarchy (Level)	Carrying	Fair	Carrying	Fair	
		(Level)	Value	Value	Value	Value	
FINANCIAL ASSETS							
Measured at Fair value through OCI							
i) Equity Instruments	3	Level 1 Level 3	164.91 13.94	164.91	212.04	212.04	
ii) Equity Instruments	3	Level 3		13.94	13.94	13.94	
Sub-total			178.85	178.85	225.98	225.98	
Measured at Fair value through Profit and							
i) Investment in Mutual Funds	9	Level 1	75119.79	75119.79	57305.88	57305.88	
Sub-total			75119.79	75119.79	57305.88	57305.88	
Derivatives measured at fair value							
i) Foreign exchange forward contracts	5	Level 2	-	-	120.66	120.66	
Sub-total			-	-	120.66	120.66	
Measured at amortised cost							
i) Investments in Government Securities	3	-					
ii) Loans	4	-	13.63	13.63	14.84	14.84	
iii) Other Financial Assets	5	-	2.15	2.15	2.32	2.32	
iv) Trade receivables	10	-	1536.55	1536.55	1431.74	1431.74	
v) Cash and cash equivalents	11	-	2622.09	2622.09	2638.60	2638.60	
vi) Other bank balances	12	-	1123.35	1123.35	1047.21	1047.21	
Sub-total			5297.77	5297.77	5134.71	5134.71	
Total financial assets			80596.41	80596.41	62787.23	62787.23	
FINANCIAL LIABILITIES							
Derivatives measured at fair value							
i) Foreign exchange forward contracts	16	Level 2	84.44	84.44	-	-	
Sub-total			84.44	84.44	-	-	
Measured at amortised cost							
i) Trade Payables	15	-	14283.49	14283.49	8301.36	8301.36	
ii) Other financial liabilities	16	-	2349.53	2349.53	1270.37	1270.37	
			16633.02	16633.02	9571.73	9571.73	
Sub-total							

There were no significant changes in the classification and no significant movements between the fair value hierarchy classifications of assets and liabilities during current financial year.

C. FINANCIAL RISK MANAGEMENT OBJECTIVES

The Company's risk management framework anchored in its policies and procedures and internal financial controls aim to ensure that the Company's business activities that are exposed to a variety of financial risks namely liquidity risk, market risks, credit risk and foreign currency risk are identified at an early stage and managed within acceptable and approved risk parameters in a disciplined and consistent manner and in compliance with applicable regulations.

Liquidity Risk

Liquidity risk is the risk that the Company will not be able to meet its financial obligations as they become due. Cash flow from operating activities provides the funds to service the financial liabilities on a day-to-day basis. The Company's approach in managing liquidity is to ensure that it will have sufficient funds to meet its liabilities when due without incurring unacceptable losses. In doing this, management considers both normal and stressed conditions. The Company maintained a cautious liquidity strategy, with a positive cash balance throughout the year ended 31st March, 2020 and 31st March, 2019.

The Company's Current assets aggregate to ₹ 116375.45 Lakhs (2019 - ₹ 95666.90 Lakhs) including Current investments, Cash and cash equivalents and Other bank balances of ₹ 78865.23 Lakhs (2019 - ₹ 60991.69 Lakhs) against an aggregate Current liability of ₹ 59009.82 Lakhs (2019 - ₹ 52239.32 Lakhs) and Non-current liabilities of ₹ 1985.45 Lakhs (2019 - ₹ 1849.74 Lakhs) on the reporting date. Further, the Company's total equity stood at ₹ 78708.63 Lakhs (2019 - ₹ 66403.05 Lakhs). Accordingly, liquidity risk or the risk that the Company may not be able to settle its dues as they become due does not exist. This excludes the potential impact of extreme circumstances that cannot be reasonably predicted, such as natural disasters.

Market Risks

The Company does not trade in equity instruments; it continues to hold certain investments in equity for long term value accretion which are measured at fair value through Other Comprehensive Income. The value of investment in such equity instruments as at 31st March, 2020 is ₹ 178.85 Lakhs (2019 - ₹ 225.98 Lakhs).

The Company's investments are predominantly held in fixed deposits and debt schemes of mutual funds. The decision making is centralised and administered under a set of approved policies and procedures guided by the principles of safety, liquidity and returns. This ensures that investments are only made within acceptable risk parameters after due evaluation.

Fixed deposits are held with highly rated banks and companies and have a short to medium tenure and accordingly, are not subject to interest rate volatility. Investment in debt schemes of mutual funds are susceptible to market price risk that arise mainly from change in interest rate from time to time which may impact the return and value of such investments. However, given the relatively short tenure of underlying portfolio of such mutual fund schemes in which the Company has invested, such price risk is not significant.

As the Company is debt-free and its liabilities do not carry interest, the exposure to interest rate risk from the perspective of Financial Liabilities is negligible.

Credit Risk

Credit risk is the risk of financial loss to the Company if a customer or counter-party fails to meet its contractual obligations. The Company's customer base is large and diverse and credit is extended in business interest in accordance with well laid out guidelines issued centrally. Exceptions, if any, are approved by appropriate authority after due consideration of the customers credentials and financial capacity, trade practices and prevailing business and economic conditions. Our historic experience of collecting receivables is high and accordingly, the credit risk is low. Hence, trade receivables are considered to be a single class of financial assets.

The value of Trade Receivables as at 31st March, 2020 is ₹ 1536.55 Lakhs (2019 - ₹ 1431.74 Lakhs)

Further, the Company maintains exposure in cash and cash equivalents, term deposits with banks, government securities, money market liquid mutual funds and derivative instruments with financial institution. The Company has set counter-parties limits based on multiple factors including financial position, credit rating, etc.

The Company's maximum exposure to credit risk as at 31st March, 2020 and 31st March, 2019 is the carrying value of each class of financial assets.

Foreign Currency Risks

The Company undertakes transactions denominated in foreign currency (mainly US Dollar, Euro and Pound Sterling) which are subject to the risk of exchange rate fluctuations. Financial assets and liabilities denominated in foreign currency, arising out of such transactions, are also subject to reinstatement risks.

The Company has established risk management policies to hedge the volatility arising from exchange rate fluctuations in respect of firm commitments and highly probable forecast transactions, through foreign exchange forward contracts. The proportion of forecast transactions that are to be hedged is decided based on the size of the forecast transaction and market

conditions. As the counterparty for such transactions are Scheduled banks, the risk of their non-performance is considered to be insignificant.

The use of these foreign exchange forward contracts are intended to reduce the risk or cost to the Company and are not intended for trading or speculation purpose.

The information on such Derivative Instruments is as follows:

Forward exchange contracts designated under Hedge Accounting that were outstanding on respective reporting dates:

		As at 31st N	1arch, 2020	As at 31st N	1arch, 2019
Currency Pair	Currency	Виу	Sell	Вυу	Sell
USD / INR	INR	-	3002.34	-	3648.18

The aforesaid hedges have a maturity of less than 1 year as on respecting reporting dates.

The carrying amount of foreign currency denominated financial assets and liabilities, are as follows:

₹ in Lakhs

		As at 31st A	Aarch, 2020	As at 31st N	1arch, 2019
Currency Pair	Currency	Assets	Liabilities	Assets	Liabilities
USD / INR	INR	1130.16	58.02	1168.65	1.18
EUR / INR	INR	-	928.41	-	1.58
CHF / INR	INR	-	102.95	-	-

Hedges of foreign currency risk and derivative financial instrument

Foreign exchange forward contracts that are designated as cash flow hedges and qualify for hedge accounting are fair valued at each reporting date and the resultant gain or loss is recognised in Other Comprehensive Income under 'Cash Flow Hedge' in Equity to the extent considered highly effective and are reclassified into the statement of profit & loss upon occurrence of the hedged transactions. Gain or loss on derivative instruments that are either not designated as cash flow hedges or designated as cash flow hedges to the extent considered ineffective is recognised in the statement of profit and loss.

The movement in the cash flow hedging reserve in respect of designated cash flow hedges is summarised below:

		₹ in Lakhs
Particulars	2020	2019
At the beginning of the year	78.49	(4.39)
Add: Changes in the fair value of effective portion of matured cash flow hedges during the year	(5.54)	(145.59)
Add: Changes in the fair value of effective portion of outstanding cash flow hedges during the year	(84.44)	120.66
Less: Amounts transferred to the statement of profit and loss on occurrence of transaction during the year	115.41	(152.29)
(Less)/Add: Deferred tax At the end of the year	<u>63.41</u> (63.49)	<u>(44.48)</u> <u>78.49</u>

Foreign Currency Sensitivity

A 1% strengthening of the INR against key currencies to which the company is exposed (net of hedges) would have led to the profit before tax for the year ended 31st March, 2020 to be lower by ₹ 0.41 Lakhs (2019 - ₹ 11.66 Lakhs) and total equity (pre-tax) as at 31st March, 2020 would change by ₹ 0.41 Lakhs (2019 - ₹ 11.66 Lakhs).

A 1% weakening of the INR against these currencies would have led to an equal but opposite effect.

General Risk Assessment

The Company, to the extent possible, has considered the risks that may result from the uncertainity relating to COVID-19 pandemic and its impact on the carrying amounts of trade receivables, investments, financial instruments and effectiveness of its hedges. Based on the Company's analysis of the current indicators of the future economic condition on its business and the estimates used in its financial statements, the Company does not foresee any material impact in the recoverability of the carrying value of the assets. The risk assessment is a continuous process and the Company will continue to monitor the impact of the changes in future economic conditions on its business.

31. EMPLOYEE BENEFIT PLANS

Employee Retirement Benefit Plans of the Company include Provident fund, Retirement Allowances, Gratuity, Pension and Leave Encashment. These plans expose the Company to a number of actuarial risks such as investment risk, interest rate risk, longevity risk and inflation risk. The Company has developed policy guidelines within the applicable statutory framework, for allocation of assets to different classes with the objective of maintaining the right balance between risks and long-term returns. Further, investments are well diversified, such that the failure of any single investment would not have a material impact on the overall level of assets.

Description of Plans

(i) Provident Fund :

Eligible employees of the Company receive benefits under the Provident Fund which are defined contribution / benefit plans wherein both the Company and the employees make monthly contributions equal to a specified percentage of the covered employees' salary. These contributions are made to the Funds administered and managed by the Govt. of India / Company's own Trust. The Company's own trust plan envisages guarantee of interest at the rate notified by the Provident Fund authority. The Company's contributions along with interest shortfall, if any, are charged to revenue in the year they are incurred. Expenditure for the year amounted to ₹ 272.24 Lakhs (2019 - ₹ 246.70 Lakhs).

Major Category of Plan Assets as a % of the Total Plan Assets of the Company's Own Provident Fund Trust :

		2020	2019
Central Government Securities	[%]	18.0	22.1
State Government Securities	[%]	41.8	41.7
High Quality Corporate Bonds	[%]	35.4	32.7
Equity Instruments	[%]	4.2	3.5
Cash and cash equivalent	[%]	0.6	0.0

(ii) Retirement Allowance

The Company has an unfunded defined benefit retirement allowance scheme for its employees in the workmen category. Liability with regard to such scheme is determined on actuarial valuation performed by an independent actuary at each balance sheet date using projected unit credit method and charged to revenue in the period determined - ₹ 331.43 Lakhs; (2019-₹ 498.86 Lakhs). Consequently, Liability recognised in the Balance sheet as at 31st March, 2020 ₹ 1947.61 Lakhs; (2019-₹ 1821.78 Lakhs).

(iii) Gratuity :

In accordance with 'the Payment of Gratuity Act, 1972' of India, the Company provides for gratuity, a defined retirement benefit plan (the 'Gratuity Plan') covering eligible employees. Liabilities with regard to such Gratuity Plan are determined on actuarial valuation performed by an independent actuary at each balance sheet date using projected unit credit method and are charged to revenue in the period determined. The Gratuity Plan is a funded Plan administered by Company's own Trust which has subscribed to " Group Gratuity Scheme" of Life Insurance Corporation of India.

(iv) Pension Fund:

The Company has a defined contribution pension scheme to provide pension to the eligible employees. The Company makes monthly contributions equal to a specified percentage of the covered employees' salary to a notified pension scheme under National Pension Scheme of the Government of India. The Company's contributions are charged to revenue in the period they are incurred -₹ 99.40 Lakhs (2019 -₹ 79.00 Lakhs).

In addition to the above, the Company has a funded defined benefit pension scheme for its employees in the workmen category. Liability with regard to such defined benefit plan are determined on actuarial valuation performed by an independent actuary at each balance sheet date using projected unit credit method and are charged to revenue in the period determined. This plan is administered by the Company's own Trust which has subscribed to "Group Pension Scheme" of Life Insurance Corporation of India.

(v) Leave Encashment

The Company has a leave encashment scheme whereunder, leaves are both accumulating and non-accumulating in nature. The expected cost of accumulating leaves expected to be paid/availed as a result of the unused entitlement that has accumulated as at the balance sheet date is determined on actuarial valuation performed by an independent actuary at each balance sheet date using projected unit credit method and are charged to revenue in the period determined. The Scheme its fully funded by way of subscription to the "Leave Encashment" of Life Insurance Corporation of India. Compensation, if any, for non-accumulating leaves is charged to revenue in the period in which the absences occurs.

		T			
	Particulars	As at 31st Mo Gratuity	arch, 2020 Pension	As at 31st N Gratuity	arch, 2019 Pension
A Co	nponents of Employer Expense				
Rec	ognised in Profit or Loss				
i)	Current Service Cost	89.59	5.97	139.67	5.97
ii)	Past Service Cost	-	-	-	-
iii)	Net Interest Cost	(23.32)	(2.43)	(21.01)	(2.99)
iv)	Total expense recognised in the statement of profit and loss	66.27	3.54	118.66	2.98
	Remeasurements recognised in Other Comprehensive Income				
~)	Return on plan assets (excluding amounts included in Net interest cost)	33.46	0.87	14.75	0.59
vi)	Effect of changes in demographic assumptions	-	-	0.36	(0.11)
vii)	Effect of changes in financial assumptions	548.11	5.87	-	-
viii)	Changes in asset ceiling (excluding interest income)	-	-	-	-
ix)	Effect of experience adjustments	(269.45)	(4.85)	196.16	3.65
x)	Total remeasurements included in Other Comprehensive Income	312.12	1.89	211.27	4.13
xi)	Total defined benefit cost recognised in Profit and Loss and Other Comprehensive Income (iv+x)	378.39	5.43	329.93	7.11
"Contr	rrent service cost and net interest cost for the year pertaining to Pensic ibution to Provident and other funds" under Note 22. The remeasureme Comprehensive Income.				
B Ne	t Asset/(Liability) recognised in Balance Sheet				
i)	Present value of Defined Benefit Obligation	4385.39	97.29	4201.70	108.49
ii)	Fair Value of Plan Assets	4362.00	119.80	4181.77	136.43
iii)	Status [Surplus/(Deficit)]	(23.39)	22.51	(19.93)	27.94
C Ch	anges in Defined Benefit Obligation (DBO)				
i)	Present value of DBO at the beginning of the year	4201.70	108.49	3751.20	95.53
ii)	Current Service Cost	89 59	5 97	139.67	5 97

Current Service Cost 89.59 5.97 139.67 5.97 ii) iii) Past Service Cost iv) Interest Cost 297.07 7.18 275.30 7.03 Remeasurement (gains)/losses: v) Effect of changes in demographic assumptions 0.36 (0.11)Effect of changes in financial assumptions 548.11 5.87 Changes in asset ceiling (excluding interest income) Effect of experience adjustments (269.45)(4.85)196.16 3.65 vi) Curtailment Cost/(Credits) _ _ _ _ vii) Settlement Cost/(Credits) viii) Benefits paid (160.99)(481.63) (25.37)(3.58)ix) Present value of DBO at the end of the year 4385.39 97.29 4201.70 108.49 **D** Change in Fair Value of Assets i) Plan Assets at the beginning of the year 4181.77 136.43 3719.95 130.58 320.39 9.61 296.31 10.02 ii) Interest Income iii) Remeasurement gains/ (losses) on plan assets (33.46)(0.87) (14.75)(0.59) 374.93 iv) Actual Company Contributions 341.25 v) Benefits paid (481.63) (25.37)(160.99)(3.58)vi) Plan Assets at the end of the year 4362.00 119.80 4181.77 136.43

-	
~	
\cap	
9	
S	
\circ	
_	
~	
\mathbf{N}	
_	
~	
\cap	
<u> </u>	
$\mathbf{\Sigma}$	
_	
S	
`≻`	
-	
~	
~	
_	

				₹ in Lakhs
Particulars	As at 31st Ma Gratuity	arch, 2020 Pension	As at 31st M Gratuity	arch, 2019 Pension
E Estimate of Employers' Expected Contribution for the next year	69.26	17.21	406.12	17.82
F Acturial Assumptions				
i) Discount Rate (%) ii) Expected Return on Plan Assets (%)	6.50 6.50	6.50 6.50	7.50 7.50	7.50 7.50

The estimates of future salary increases, considered in actuarial valuations take account of inflation, seniority, promotion and other relevant factors such as supply and demand factors in the employment market.

G Investment details of the Plan assets

In the absence of detailed information regarding plan assets which are funded with Life Insurance Corporation of India, the composition of each major category of plan assets, the percentage or amount of each category to the fair value of plan assets is not disclosed.

H Basis used to determine the Expected Rate of Return on Plan Assets

The expected rate of return on plan assets is based on the current portfolio of assets, investment strategy and market scenario. In order to protect the capital and optimize returns within acceptable risk parameters, the plan assets are well diversified.

I Sensitivity Analysis

The Sensitivity Analysis below has been determined based on reasonably possible change of the respective assumptions occurring at the end of the reporting period, while holding all other assumptions constant. These sensitivities show the hypothetical impact of a change in each of the listed assumptions in isolation. While each of these sensitivities holds all other assumptions constant, in practice such assumptions rarely change inisolation and the asset value changes may offset the impact to some extent. For presenting the sensitivities, the present value of the Defined Benefit Obligation has been calculated using the projected unit credit method at the end of the reporting period, which is the same as that applied in calculating the Defined Benefit Obligation presented above. There was no change in the methods and assumptions used in the preparation of the Sensitivity Analysis from previous year. ₹ in Lakhs

		DBO as at 31st March, 2020	DBO as at 31st March, 2019
1.	Discount Rate + 100 basis points	4208.23	4090.96
2.	Discount Rate - 100 basis points	4790.57	4552.47
3.	Salary Increase Rate + 1%	4664.12	4479.40
4.	Salary Increase Rate - 1%	4301.95	4133.34
Mate	urity Analysis of the Benefit Payments		
	Year 1	473.61	602.16
	Year 2	440.47	502.70
	Year 3	530.92	473.41
	Year 4	385.41	555.70
	Year 5	523.26	417.38
	Next 5 Years	1403.27	1727.00

32. COMPARATIVE FIGURES

The Comparative figures for the previous year have been re-arranged to conform with the current year presentation of the accounts.

Hyderabad, 21st May, 2020.

	As per our report of even date.	On behalf of the Board,						
	For BSR& Associates LLP Firm Registration No. 116231W/W - 100024	NARESH KUMAR SETHI DIN : 08296486	Chairman					
	Chartered Accountants	DEVRAJ LAHIRI DIN : 03588071	Managing Director					
	SRIRAM MAHALINGAM Partner	ANISH GUPTA	Chief Financial Officer					
M	Membership No. 049642	PHANI K. MANGIPUDI	Company Secretary					

Hyderabad, 21st May, 2020.



OPERATING RESULTS

VST INDUSTRIES LIMITED

OPERATING RESULTS

Operating Results 2011-2020

	2011	2012	2013	2014	2015	2016	2017	2018	2019	2020
REVENUE FROM OPERATION (GROSS)	139964	160276	162607	163121	172308	206299	226130	135864	118411	137042
EXCISE DUTY	81811	91833	95739	84203	88692	117984	133891	41106	8510	13107
OPERATING PROFIT	14257	20977	18031	21811	24257	23740	24774	29399	35312	41465
OTHER INCOME (NET)	1711	2572	2625	3244	1809	2020	2008	2462	3890	4736
DEPRECIATION & AMORTISATION	2442	2483	2250	2657	3190	3102	3692	3916	4135	4176
PROFIT BEFORE TAX &										
EXTRAORDINARY ITEM	13526	21066	18406	22398	22876	22658	23090	27945	35067	42025
PROFIT AFTER TAX &										
EXTRAORDINARY ITEM	9501	14251	12625	15015	15221	15311	15153	18189	22684	30409
OTHER COMPREHENSIVE							(129)	62	(63)	(418)
INCOME AFTER TAX										
TOTAL COMPREHENSIVE INCOME	9501	14251	12625	15015	15221	15311	15024	18251	22621	29991

Equity, Liabilities and Assets 2011-2020

	2011	2012	2013	2014	2015	2016	2017	2018	2019	2020
SHARE CAPITAL	1544	1544	1544	1544	1544	1544	1544	1544	1544	1544
OTHER EQUITY	24900	27475	28867	31280	33124	35499	52353	56665	64859	77165
SHAREHOLDER'S FUNDS	26444	29019	30411	32824	34668	37043	53897	58209	66403	78709
PROPERTY, PLANT AND EQUIPMENT, INTANGIBLE ASSETS AND CAPITAL										
WORK-IN-PROGRESS (NET)	15249	16353	17523	20913	19778	21468	22083	22930	21371	19975
OTHER ASSETS (NET OF LIABILITIES*)	11195	12666	12888	11911	14890	15575	31814	35279	45032	58734
NET ASSETS EMPLOYED	26444	29019	30411	32824	34668	37043	53897	58209	66403	78709

Performance 2011-2020

	2011	2012	2013	2014	2015	2016	2017	2018	2019	2020
EARNINGS PER SHARE (Rs.)	61.5	92.3	81.8	97.2	98.6	99.2	98.1	117.8	146.9	196.9
DIVIDEND PER SHARE (Rs.)	45.0	65.0	62.5	70.0	70.0	70.0	75.0	77.5	95.0	103.0
DIVIDEND ^	6949	10037	9651	10809	10809	10809	11581	11967	14670	15905
RETURN ON CAPITAL EMPLOYED (%)	35.9	49.1	41.5	45.7	43.9	41.3	27.9	31.4	34.1	38.1

* Borrowings - Nil

^ Excludes Income Tax on Dividend, if any

₹ in Lakhs



VST INDUSTRIES LIMITED