

Caplin Point Laboratories Limited CORPORATE OFFICE : Ashvich Tower, 3rd Floor, No.3, Developed Plots Industrial Estate, Perungudi, Chennai – 600096. Phone : +91 44 24968000 / +91 80127 72888 E-mail : info@caplinpoint.net / Website : www.caplinpoint.net CIN : L24231TN1990PLC019053

11.08.2020

BSE Limited Department of Corporate Relationship 1st Floor, New Trade Ring, Rotunda Building, Phiroze jeejeebhoy Towers, Dalal Street, Mumbai – 400 001. Scrip Code: 524742

National Stock Exchange of India Ltd., Department of Corporate Services, Exchange Plaza, 5th Floor, C-1, Block G, Bandra Kurla Complex, Bandra (E), Mumbai – 400 051. Scrip Code: CAPLIPOINT By BSE Listing

By NEAPS

Dear Sirs,

SUB: CORRIGENDUM TO INVESTORS PRESENTATION FOR JUNE, 2020

Further to our letter dated August 10,2020 regrading outcome of the Board Meeting, in the Investors Presentation submitted to Stock Exchanges along with Un-audited Financial Results for the quarter ended June 30,2020, we wish to inform you that there was an inadvertent typographical error in slide number 29 of the said presentation under shares information wherein the total debt had been erroneously mentioned as INR 291 crores instead of INR 29.1 crores. Hence, the total debt should be read as INR 29.1 crores.

We herewith enclose the revised Investors Presentation for June, 2020.

Kindly take the revised Investor Presentation on your records.

Thanking you,

Yours Faithfully, Caplin Point Laboratories Limited

Company Secretary Enclosure: Revised Investor Presentation

Regd. Off. : "NARBAVI", No. 3, Lakshmanan Street, T.Nagar, Chennai - 600 017. Tamil Nadu, India. Ph.: +91 44 28156653.

Unit I : No. 85/3, Suthukeny Village, Mannadipet Commune, Puducherry - 605 502. Ph.: 95242 32888 / 95242 32006.

Unit II : No. 19, Chinnapuliyur Village, Sirupuzhalpettai (Post), Gummidipoondi Taluk, Thiruvallur District - 601 201. Ph.: 9445391317.

Unit III : Plot No. 44, 8th Avenue, Domestic Tariff Area, Mahindra World City, Chengalpattu Taluk, Kanchipuram District-603 004.

Unit IV 🛛 : Survey No. 895 & 897, Guruvarajakandigai, Sirupuzhalpettai (Post), Gummidipoondi Taluk, Thiruvallur District - 601 201. Ph.: 9788459333 / 69333.

Unit V 🔰 : Ashvich Tower, 2nd Floor, No. 3, Developed Plots Industrial Estate, Perungudi, Chennai – 600 096. Ph.: +91 44 24968000.



Investor Presentation June, 2020

Proving Remedies BRINGING SMILES to People

CIN: L24231TN1990PLC019053 | BSE: 524742 | NSE: CAPLIPOINT | ISIN: INE475E01026 |DUNS:86-148-4556 | WWW.CAPLINPOINT.NET ©2018, Caplin Point Laboratories Limited – All Rights Reserved.



The Presentation is to provide the general background information about the Company's activities as at the date of the Presentation. The information contained herein is for general information purposes only and based on estimates and should not be considered as a recommendation that any investor should subsCribe / purchase the company shares. The Company makes no representation or warranty, express or implied, as to, and does not accept any responsibility or liability with respect to, the fairness, accuracy, completeness or correctness of any information contained herein.

This presentation may include certain "forward looking statements". These statements are based on current expectations, forecasts and assumptions that are subject to risks and uncertainties which could cause actual outcomes and results to differ materially from these statements. Important factors that could cause actual results to differ materially from our expectations include, amongst others, general economic and business conditions in India and abroad, ability to successfully implement our strategy, our research & development efforts, our growth & expansion plans and technological changes, changes in the value of the Rupee and other currencies, changes in the Indian and international interest rates, change in laws and regulations that apply to the Indian and global pharmaceuticals industries, inCreasing competition, changes in political conditions in India or any other country and changes in the foreign exchange control regulations in India. Neither the company, nor its Directors and any of the affiliates or employee have any obligation to update or otherwise revise any forward-looking statements. The readers may use their own judgment and are advised to make their own calculations before deciding on any matter based on the information given herein.

No part of this presentation may be reproduced, quoted or circulated without prior written approval from Caplin Point Laboratories Ltd.



Content

1	Q1FY21 Highlights
2	Understanding Caplin
3	Growth engines of Caplin
4	More about Caplin



Headquarter, Chennai



Content


1	Q1FY21 Highlights	
1.1	Quarter Highlights	
1.2	Robust revenue growth coupled with stable margins	
1.4	P&L for the Quarter & Year	
2	Understanding Caplin	
3	Growth engines of Caplin	
4	More about Caplin	

CP-I plant at Suthukeny, Puducherry

4

Quarter Highlights





- Consolidated Total Revenue up 25% to INR 247 Cr in Q1FY21 vs INR 197 Cr in Q1FY20
- ▶ EBITDA at INR 78 Cr, up 9% YoY compared to INR 72 Cr in Q1FY20
- ▶ EPS grew by ~ 9% from INR 6.64 in Q1FY20 to INR 7.21 in Q1FY21
- Free Cash Flow stood at INR 86.49 Cr for Q1FY21. Cash and Cash Equivalents at INR 375 Cr as on 10 August 2020.
- ▶ Inventory stood at INR 189.71 Cr for Q1FY21 as against INR 238 .23 Cr in Q4FY20
- Receivables maintained at 93 days in Q1FY21

LATAM Business Highlights

- Manufacturing of own API started in CMO at Vizag, targeting reduction in costs of 10-15% for Top 10 products. Also targeting self-sufficiency/import substitution for 5 Critically important APIs in the next 2-3 Qtrs.
- Company building up a war chest of Cash Surplus for potential acquisition or greenfield opportunities in current markets.
- Development of 150 new formulations specifically targeting 3 therapeutic areas viz. Injectables used in Hospitals, Psychiatric and Neuropsychiatric products for Brand Marketing and Anti-Cancer products.
- Company's e-commerce platform 'QuetenX', part of 10X healthcare portal, continues to show strong traction, reaching unique B2B customers in Latin America

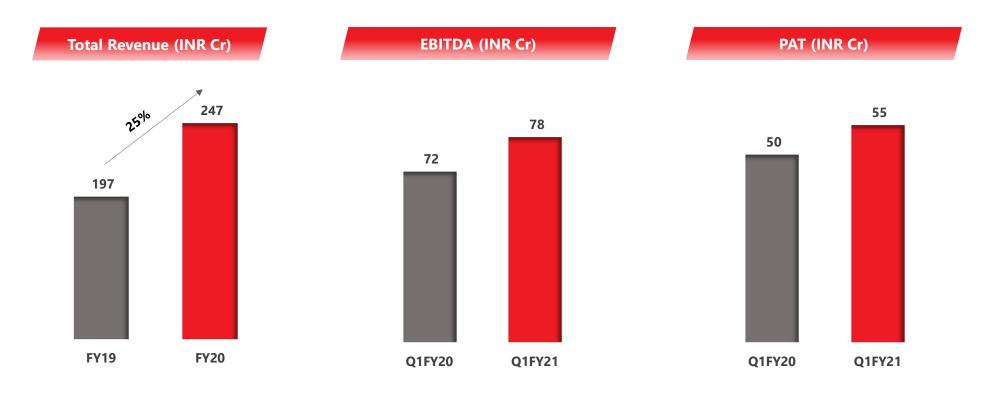


US Business Highlights

- Company received 2 ANDA approvals in Q1. Company expects 6 ANDAs to be approved before Mar 2021. Targets filing 4 more ANDAs within Mar 2021. Filing target for FY22 15 ANDAs.
- Launched 5 products as on date in US, with another 4 to be launched shortly. Launched products market share around 8 ~ 12%.
- Company in advanced discussions with partners for extending US products to Canada and Australia. Targets filing 9 products in Canada and 3 in Australia within next 12 months.
- Land procurement and design drawing for API facility completed. Construction expected to be completed within 12-15 months. DMF compilation work under progress for API, for both alternate source and primary source for own ANDA filings.

Robust quarterly revenue growth coupled with stable margins

Caplin Point Laboratories Limited



Revenue continues its strong momentum with margins being muted due to increased expenditure as a result of acquisition of subsidiaries in LATAM, increased R&D expenditure for US business and sale of products from pre-acquisition inventory in its subsidiaries

6

P&L for the Quarter - Consolidated



Value (INR Cr)	Q1FY21	Q1FY20	YoY (%)	Q4FY20	QoQ (%)
Revenue from Operation	240.08	192.55	24.7%	215.23	11.5%
Other Income	6.49	4.47	45.3%	19.63	-66.9%
Total Revenue	246.57	197.02	25.1%	234.86	5.0%
Cost of Goods sold	108.80	85.18	27.7%	- 111.43	-2.4%
Gross Profit	131.28	107.37	22.3%	103.80	26.5%
Gross Profit Margin (on Rev from Ope)	54.7%	55.8%		48.2%	
Employee Benefit Expenses	25.87	15.59	66.0%	18.53	39.6%
Research and Development expenses	11.22	9.25	21.3%	15.76	-28.8%
Other operating expenses	22.59	15.15	49.1%	15.70	43.8%
Total expenditure	59.68	39.99	49.2%	49.99	19.4%
EBITDA	78.09	71.85	8.7%	73.44	6.3%
EBITDA Margin	31.7%	36.5%		31.3%	
Depreciation and Amortisation	8.96	7.39	21.3%	8.40	6.6%
EBIT	69.13	64.46	7.2%	65.04	6.3%
EBIT Margin	28.0%	32.7%		27.7%	
Finance Cost	0.51	0.01		0.17	
Profit Before Tax	68.62	64.45	6.5%	64.87	5.8%
PBT Margin	27.8%	32.7%		27.6%	
Тах	14.07	14.39		16.01	-12.1%
Profit after Tax	54.55	50.06	9.0%	48.86	11.6%
PAT Margin	22.1%	25.4%		20.8%	



Content

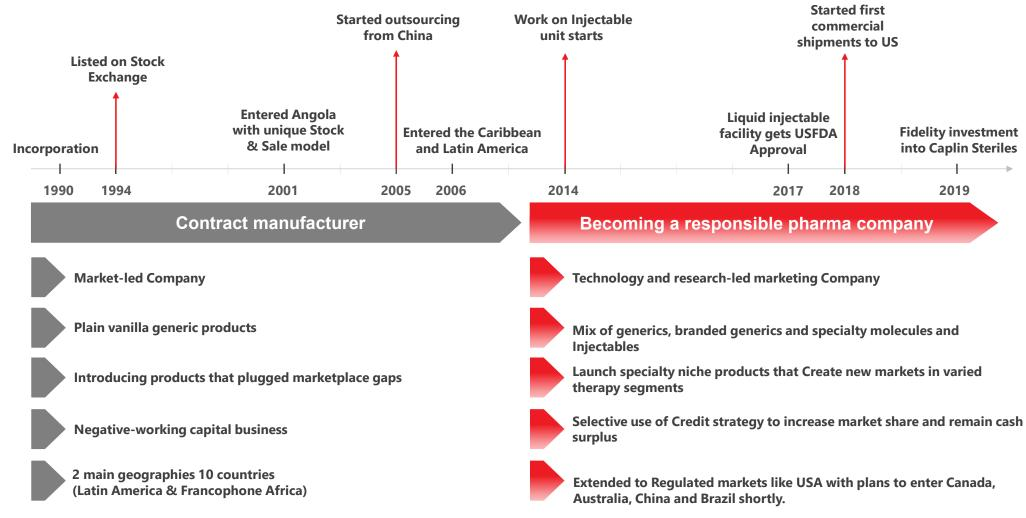
1	Q1FY21 Highlights	-
2	Understanding Caplin	
2.1	Transformation across the decades	4
2.2	Caplin's core business	
2.3	Diversified Product Portfolio with a balanced product mix	
2.4	Smart mix of manufacturing and outsourcing; Product capacities	-
2.5	Building Research & Development Capabilities	
2.6	Delivered Robust Profitable Growth & Returns over the decade	
3	Growth engines of Caplin	
4	More about Caplin	

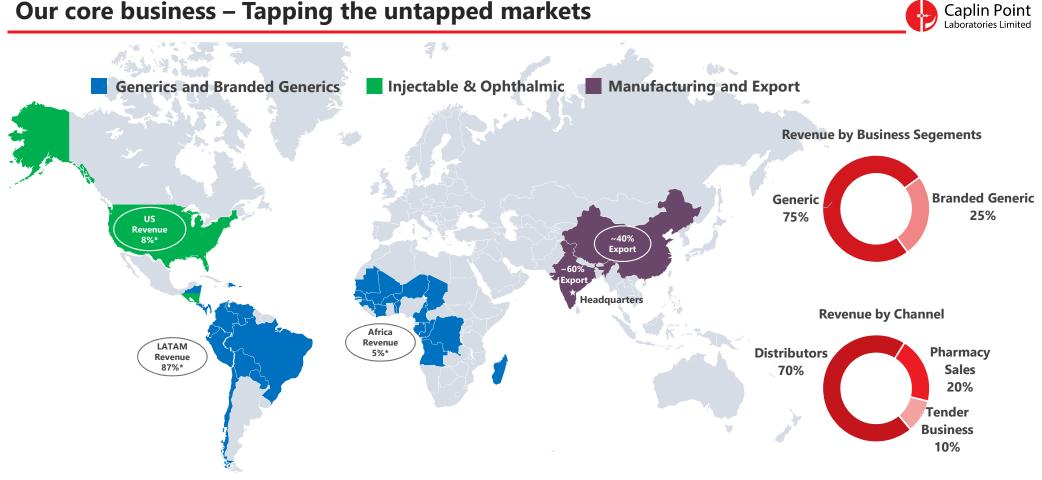


CP-IV plant at Gummidipoondi, Chennai

Transformation across the decades

Caplin Point Laboratories Limited





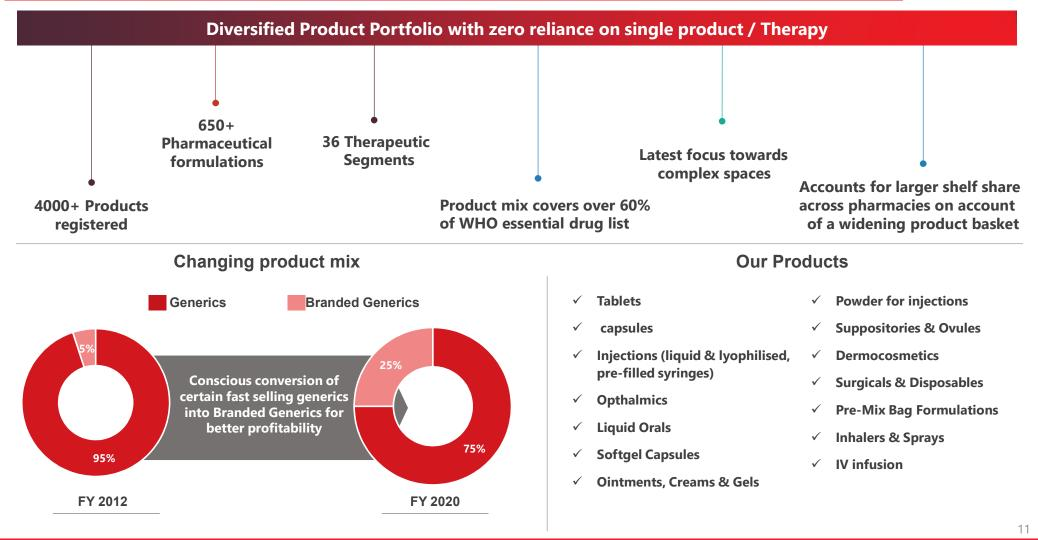
Our core business – Tapping the untapped markets



* Region wise net revenue split for FY20.

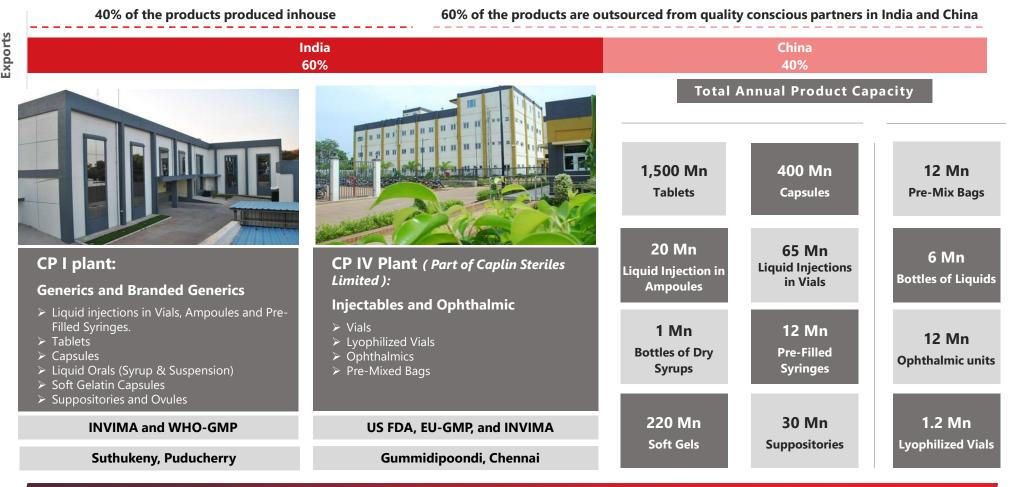
Diversified Product Portfolio with a changing product mix





Smart mix of manufacturing, outsourcing; product capacities

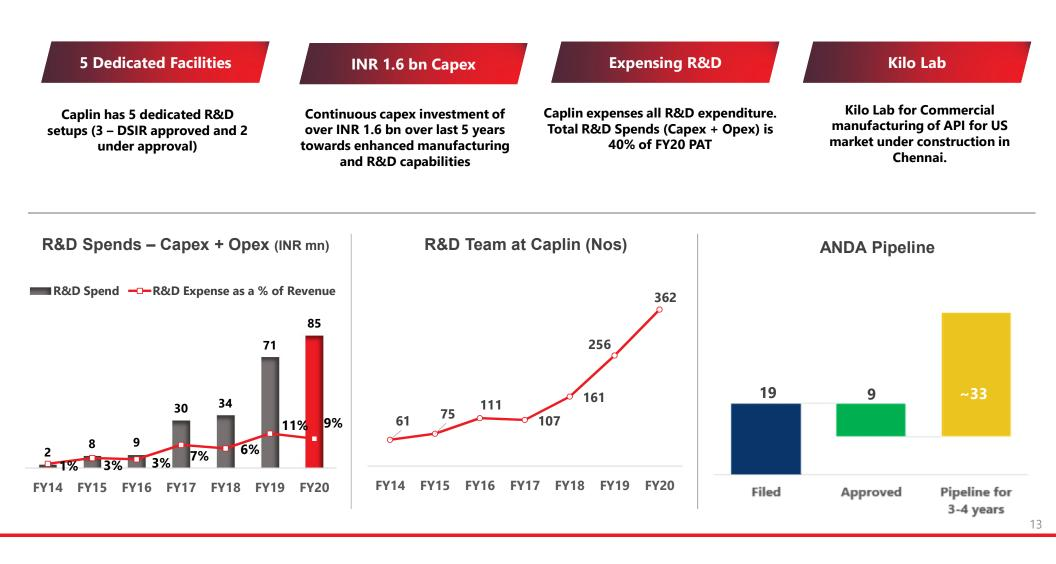




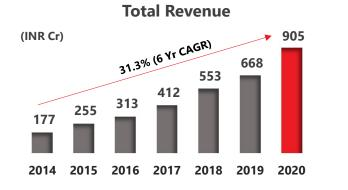
Caplin's smart strategy of balanced manufacturing and outsourcing makes it possible to be a lean organisation as well as de-risk against cost escalations, currency fluctuations and other headwinds

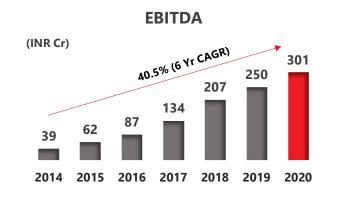
Building Research & Development Capabilities

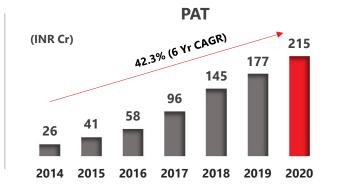


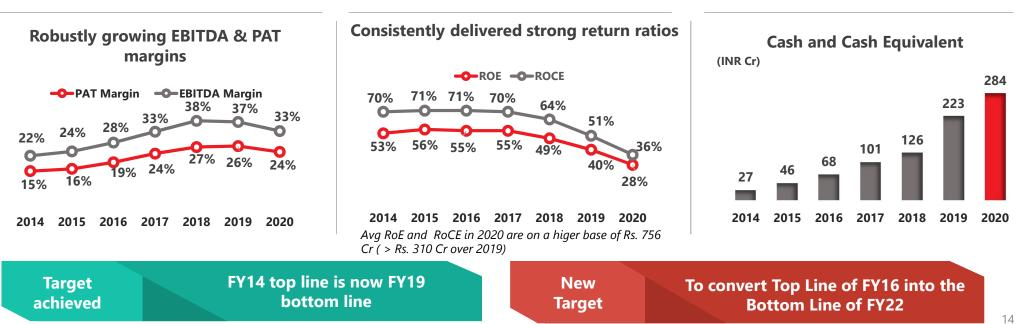


Delivered Robust Profitable Growth & Returns over the years









Caplin Point



Content

1	Q1FY21 Highlights	
2	Understanding Caplin	
3	Growth engines of Caplin	
2.1	Caplin's growth engines	
2.2	Core business	
2.3	US Business	
2.4	Scaling up the value chain	
2.5	Strong balance sheet	
2.6	Entering China	

Amaris Clinical - CrO Clinic, Chennai

4 Appendix

あり

and the second

14

Caplin's growth engines



Core business to grow at historical pace ...

Caplin's core business which is focused on Latin America and Francophone Africa is expected to grow at above industry-average pace with margins expected to improve with inCreased branded generics business

... with US Business to boost the growth ...

Aspirations to have exceptional compliance record and focus on niche products which continues to be in shortage in US market, Caplin believes US business to be one of it's primary engines that will drive growth

... backed by enhanced value chain ...

Backward and forward integration to help save cost, capture more market and control supply chain which is expected to boost earnings

... Strong balance sheet and ...

Caplin's DNA of remaining debt-free and self-sustenance is highlighted by inCreasing Cash surplus over the years. Strong Balance sheet of Caplin acts as an anchor for our long term vision

... Expansion into other geographies

Caplin plans to enter more regulated markets such as Canada, Mexico and Australia in the near to medium term horizon

01 | Core business to grow at historical pace...

Overview

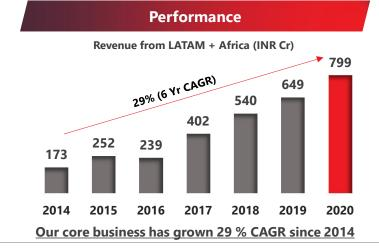
Caplin Point

LATAM

- No. 1 Indian player in Central America
- InCreased its LATAM footprint from two countries to 12 countries within a decade
- Entry into Pharmacy sales through Healthcare portal, for higher margins and offtake

<u>Africa</u>

- One of the first few Indian pharmaceutical companies to extend to West Africa with Brand Marketing
- High Recognition of CPL's brands aCross Francophone and Portuguese Africa



Pharmacy automation

- ✓ To increase profitability and augment strong capabilities in the Supply Chain,
 - ✓ 'QuetenX', part of 10X Healthcare portal, continues to show strong traction, reaching unique B2B customers in Latin America

Strategy

Bottom of the Pyramid

✓ Continued focus on the Bottom of the Pyramid, Creating a stickiness factor for Caplin's products

Expansion

- ✓ Increasing focus to larger Latin American countries such as Chile, Colombia and expansion in Mexico and Bolivia
- Working on additional 150 formulations specifically targeting 3 expansion areas – Hospital Injectables, Neuropsychiatric products in Brand Marketing and Anti-Cancer products.

End to end business model

✓ Acquisition of distributors in LATAM region to Create a end to end business model with total control over export, import and distribution

Caplin's Healthcare portal facilitated sales during uncertain times of COVID-19



02 | ... with US business to boost the overall growth...



Overview

- Invested ~Rs.450 Crore in Capex and Opex in the last 5 years through internal acCruals to enter the US and Regulated markets
- Entered US Market in 2017-18 with launch of Ketorolac Inj, currently owned by Baxter
- Launched 5 products in total in the US, through partners such as Fresenius Kabi, Baxter and Meitheal.
- Signed new Distribution deal with Xellia Pharmaceuticals to launch 5 more products in the short to medium term in US.

Injectable plant Inspection history

Plant has undergone 3 US FDA and 2 EU GMP audits successfully since 2016

Date	Authority	Observations/ 483 / Warning letter
June 2019	USFDA	2 observations of procedural nature
October 2018	USFDA	No observations
October 2016	USFDA	2 observations of procedural nature
May 2015	EU GMP	No Critical observations
Sep 2018	EU GMP	No Critical observations

Creating the brand Caplin in US market

- Strengthening the US Credentials by entering niche high value Injectable and Ophthalmic segment
- ✓ Filing a mix of Simple and Complex injectables in US in our own name
- ✓ Planning to have front end presence in the US market to launch own label & expand. Likely to be completed before end 2022.

Strategic Partner

- ✓ Company entered US market with a strategic investment from Fidelity which is known to be a long term knowledge partner with over 50% of worldwide private investments into Healthcare. This helps bringing us access to a powerful investment platform spanning Asia, Europe and the US.
- ✓ Fidelity invested INR 218 Cr. in Caplin Steriles (Caplin's US business) for minority stake.

Focused on a niche segment

✓ The Company believes in focusing on this niche segment as there's a chronic gap between demand and supply in Injectables in the US market, resulting in frequent shortages. Also this segment has seen lesser price erosion comparatively due to these shortages.

Strategy

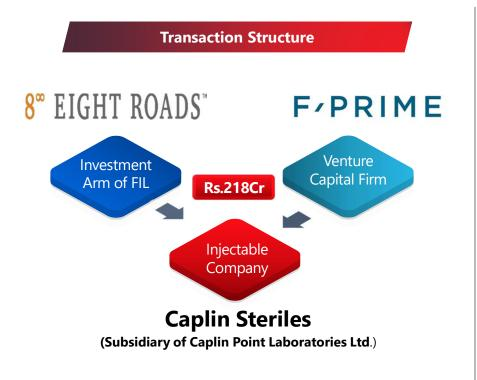
Capacity expansion

- ✓ 3x Capacity expansion completed at Caplin Steriles Plant CP-4
- API Backward integration plan for US business is on track and expected to be completed by Q2FY22

19

"Capital Plus" partner for Caplin Steriles Ltd.





Objective Increase R&D capabilities to include Complex Injectable and Ophthalmic

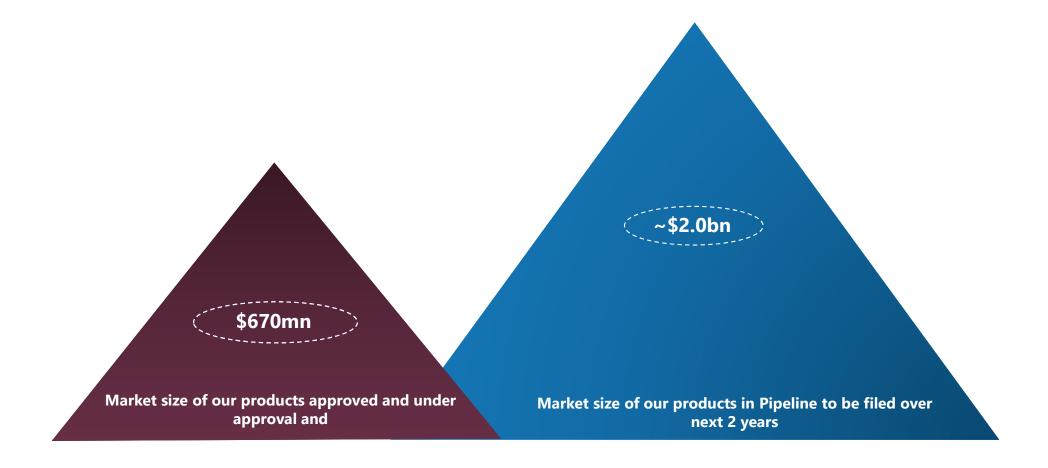
- products portfolio and enhance capacities at Plant.
 Eight Roads and F-Prime Capital Fidelity together bring access to a
- Eight Roads and F-Prime Capital Fidelity together bring access to a powerful investment platform spanning Asia, Europe and the US.

Key Transaction Highlights

- Caplin Steriles Ltd, subsidiary of Caplin Point Laboratories Ltd. will cater to the rapidly growing demand for **injectable products** in the regulated markets, especially the **US and other Regulated Markets**.
- Eight Roads Ventures and F-Prime Capital invests 218Cr for Minority stake, with cash infusion coming into Caplin Steriles Ltd.
- **Fidelity** known to be a long term knowledge partner with over 50% of worldwide private investments into Healthcare.
- The subsidiary has already filed **19 ANDAs** on its own and through partners with the **US FDA**, with **9 approvals till date**.

Market opportunity in US



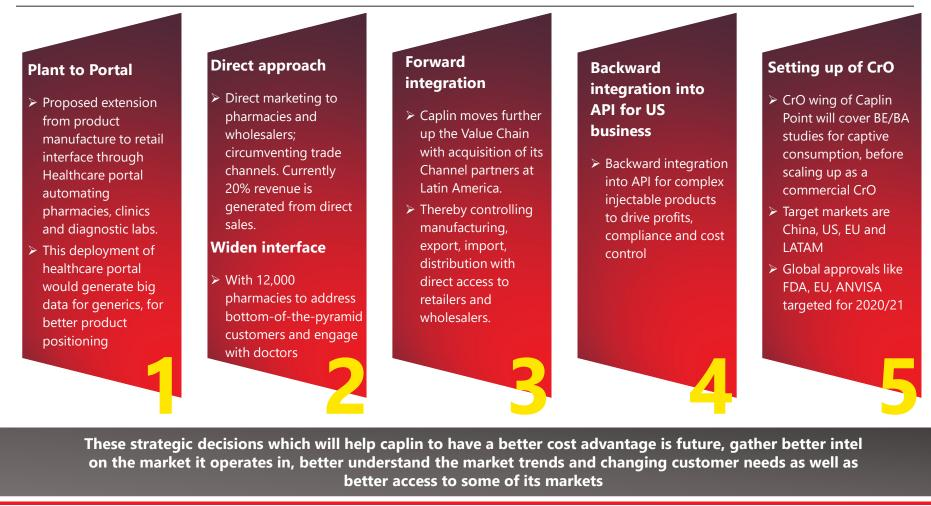


Overall market opportunity for Caplin in near future in US is about ~\$2.7bn

03 | ... backed by enhanced value chain...

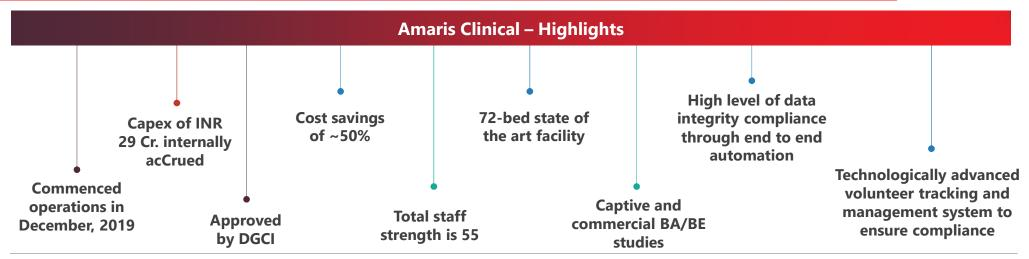


Our strategic decisions which will help us in scaling up value chain



Amaris Clinical - CrO Division of Caplin Point





Regulatory clearance targeted



Andrew Alliance - Auto Pipetting System



The pipetting robot. This liquid handling robot ensures fully traceable and reproducible experiments by automation of complete laboratory workflows – using conventional pipettes and labware

Hamilton Automated Sample Access Manager (Sam HD)

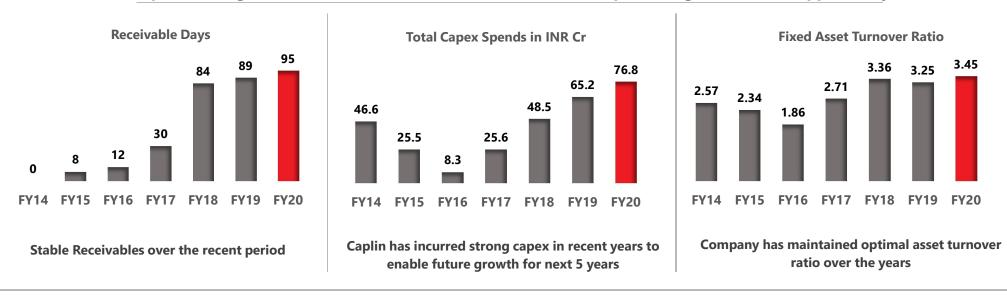


State of the Art Technology

- ✓ A first of its kind in India, SAM HD is a completely automated sample management system ensuring high integrity and speed of processing
- ✓ Amaris Clinical is the first CrO in India to have this Automated Storage System



Caplin's strong balance sheet acts as a anchor for it's vision of perceiving an 'Invisible opportunity'



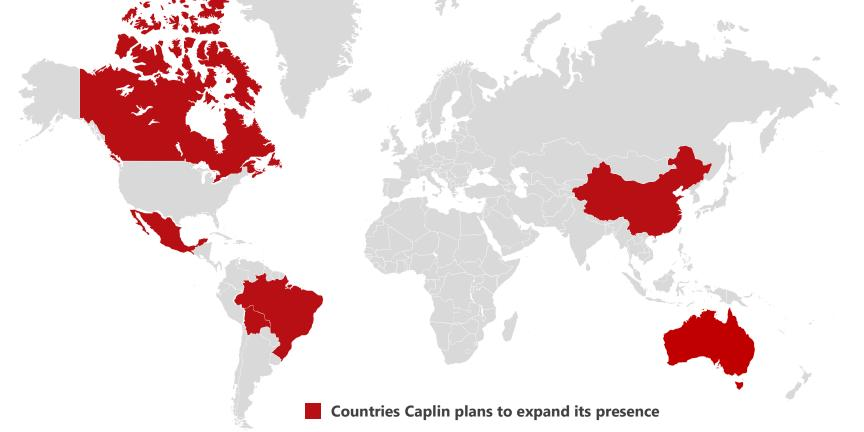
Caplin has acquired its Channel Partners in Nicaragua, Honduras, Ecuador & Guatemala in FY 20

Caplin is a net debt free company

05 | ... Expansion into other geographies



Caplin has made a strategic decision to enter lucrative developed markets with its US portfolio and other countries in LATAM market with its wide generics LATAM portfolio




Entering china remains our long term target given the current disruption in market due to COVID 19



Content





R&D centre

Experienced and visionary BOD & Management





Mr. C.C. Paarthipan Chairman

- ✓ 30+ Years of experience in the pharmaceutical industry
- ✓ Spearheading the group in its multi-pronged growth approach
- ✓ First Gen Entrepreneur with a focus towards bottom of the pyramid



Dr. Sridhar Ganesan Managing Director

- ✓ 35+ Years experience in Pharmaceutical Industry
- ✓ Previously, held leadership positions in several international assignments
- ✓ The Government of India's Pharmaceutical Export Promotion Council of India has designated him as an "Honorary Expert"
- ✓ Has been a Faculty in BITS



Mr. D.P. Mishra Director

- ✓ 30+ years experience in the area of Medicines and formulations
- ✓ Post Graduate in Chemistry



Dr. K.C. John Independent Director

- ✓ 30+ years experience in spheres of technology & entrepreneurship
- ✓ Holds Ph.D from IIM Ahmedabad
- ✓ Visiting Professor at Great Lakes Institute
- ✓ Associated with the global digital communication leader Qualcomm [Fortune 500]

Experienced and visionary BOD & Management (cont'd)





Dr R Ravichandran Independent Director

 ✓ Management and Finance professional, having rich experience of 38+ years in manufacturing and services



D Sathyanarayanan Independent Director

- ✓ 30+ years experience in application dev. & implementation
- ✓ MS from Stanford University and bachelors from IIT-Madras



Dr. C K Gariyali, IAS Independent Director

- ✓ Retired IAS Officer and holds a Doctorate in Women Studies
- ✓ Was Principal SeCretary to the Governor of Tamil Nadu from 2005-08
- ✓ Was SeCretary to Hon'ble CM of Tamil Nadu
- ✓ Worked with various International Agencies like World Bank etc.



Mr V Thirumalai Independent Director

- ✓ 50+ years experience in the field of finance, HR, management & industrial relations
- ✓ Post Graduate in Commerce

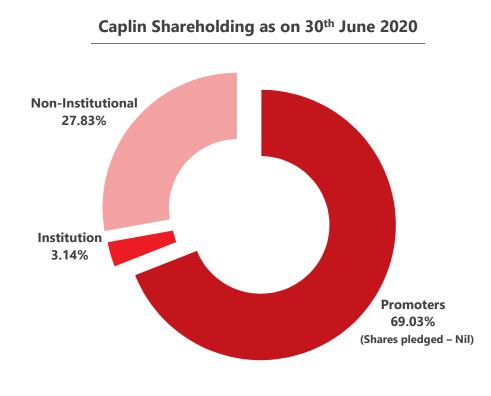


R Viswanathan Independent Director

- ✓ Retired ambassador of India to Argentina, Uruguay & Paraguay – 2007 to 2012
- ✓ Latin American expert, widely renowned for his initiatives bringing Latin America closer to India.

Shareholder Information





Share Information (as on 30th June 2020)		
NSE Ticker	CAPLIPOINT	
BSE Ticker	524742	
Market Cap (INR Cr)	2,363	
% free-float	30.97%	
Free-float market cap (INR Cr)	732	
Total Debt (INR Cr)	29.1	
Cash & Cash Equivalents (INR Cr)	368	
Shares Outstanding	7,56,42,750	
3M ADTV (Shares)*	2,59,786	
3M ADTV (INR Cr)*	9.24	
Industry	Pharmaceuticals	

*Source: NSE

Our Products







"Caplin Point" and The Caplin Point Logo are trademarks of Caplin Point Laboratories Limited. In addition to Company data, data from market research agencies, Stock Exchanges and industry publications has been used for this presentation. This material was used during an oral presentation; it is not a complete record of the discussion. This work may not be used, sold, transferred, adapted, abridged, copied or reproduced in whole on or in part in any manner or form or in any media without the prior written consent. All product names and company names and logos mentioned herein are the trademarks or registered trademarks of their respective owners.