



Regd. Office: JSW Centre. Bandra Kurla Complex, Bandra (East), Mumbai - 400 051

CIN. : L27102MH1994PLC152925

Phone : +91 22 4286 1000 Fax : +91 22 4286 3000 Website : www.jsw.in

JSWSL: SECT: MUM: SE: 2020-21

October 23, 2020

1. National Stock Exchange of India Ltd.

Exchange Plaza
Plot No. C/1, G Block
Bandra – Kurla Complex
Bandra (E), Mumbai – 400 051
NSE Symbol: JSWSTEEL

Kind Attn.: Mr. Hari K, President

(Listing)

2. BSE Limited

Corporate Relationship Dept.
Phiroze Jeejeebhoy Towers
Dalal Street, Mumbai – 400 001
Scrip Code No.500228

Kind Attn: The General Manager (CRD).

Sub:

Investor/Analyst Presentation - Regulation 30 of the Securities Exchange Board of India (Listing Obligations and Disclosure Requirements) Regulations, 2015, ("Listing Regulations 2015")

Dear Sir,

Pursuant to Regulation 30 of the Listing Regulations, 2015, we enclose herewith for your information a copy of the presentation to Analysts for the Q2 FY 2020-21 ended on 30.09.2020.

This is for the information of your members and all concerned.

Thanking you,

Yours faithfully,

For JSW STEEL LIMITED

Lancy Varghese Company Secretary

JINDAL Part of O. P. Jindal Group
JINDAL, Part of O. P. Jindal Group



JSW Steel Limited

Q2 FY 2020-21 Results

Presentation

October 23, 2020

Key highlights – Q2 FY21



	✓ Revenue from operations : ₹ 19,264 crore
Consolidated	✓ Operating EBITDA: ₹ 4,414 crore
performance	✓ Net Profit/(Loss): ₹ 1,595 crore
	✓ Net Debt to Equity: 1.43x and Net Debt to EBITDA: 4.73x
Operational performance	 ✓ Operated at 86% average utilization vs 66% in Q1 FY21 ✓ Fully operationalized four captive mines in Odisha & two mines in Karnataka ✓ Overall dispatches from captive mines constituted 27% of iron ore requirements ✓ 1.2 MTPA Wire Rod Mill at Vijayanagar commissioned, trial production underway
Other highlights	✓ Winner of the prestigious Steelie Awards 2020 by World Steel Association in the category of "Excellence in communications programmes"





Business Environment Operational Performance

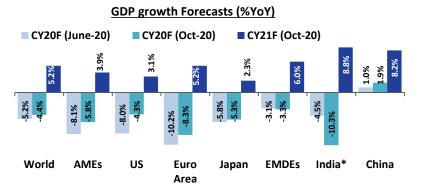
Financial Performance

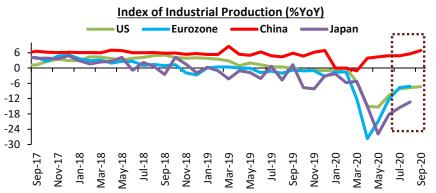
Forward Guidance & Projects Update



Global economy







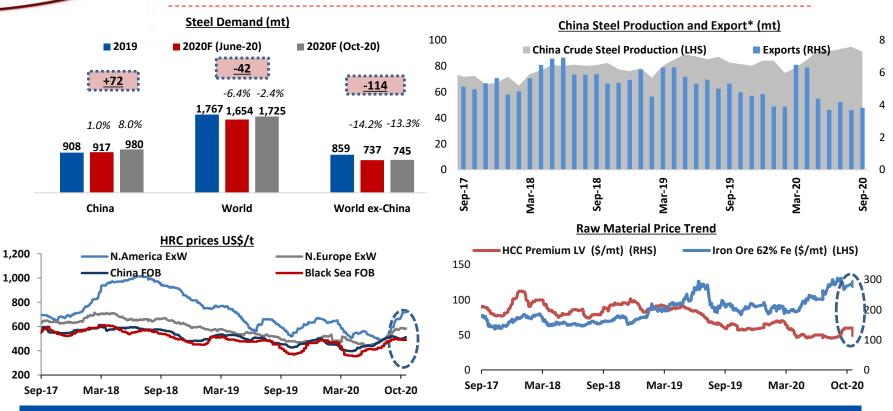
- IMF revised CY20 Global GDP to contract by 4.4% (5.2% earlier).
 Global growth expected to rebound and increase by 5.2% in CY21 on the back of swift policy measures
- Recent PMI and IP prints of the US indicate a faster than expected recovery. Fed's accommodative stance and likely fiscal stimulus supportive for economic growth
- Business sentiments in EU and Japan are improving which bodes well for a gradual economic recovery
- China's Q3CY20 GDP growth of 4.9% reflects strong economic progress. Faster than anticipated recovery in investment, manufacturing and services
- Synchronised monetary and fiscal policy measures have limited the impact of economic fall out in the near term, accommodative monetary stance likely to aid momentum
- Re-emergence of infections inducing localised and targeted lockdowns pose risks to the outlook

Unwavering resolve on policies to aid growth, waves of re-infections pose risks to the outlook



Global steel



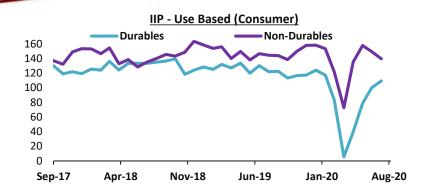


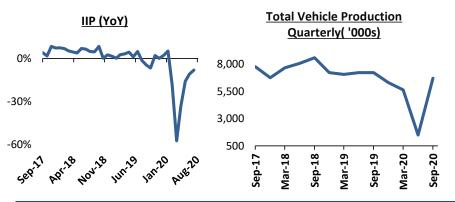




Indian economy







- Broad based economic recovery is underway- Business sentiments improved substantially over the recent months.
 Manufacturing PMI prints activities reflects strong rebound, while service sector is gradually stabilizing
- Recovery in Automotive sector, notably in two wheelers and passenger vehicle is better than anticipated
- Rural economy is resilient, aided by good monsoon, stimulus measures focused on increasing rural income and consumption. Further structural reforms like farm bill augurs well for the rural sector
- Lower crude oil price, normal monsoon and accommodative stance of RBI are key positives for the economy, while elevated level of inflation is a matter of concern
- Supportive government policies and measures to aid economic recovery during the remainder of FY21
- India well placed to reap benefits from global supply chain realignments currently underway

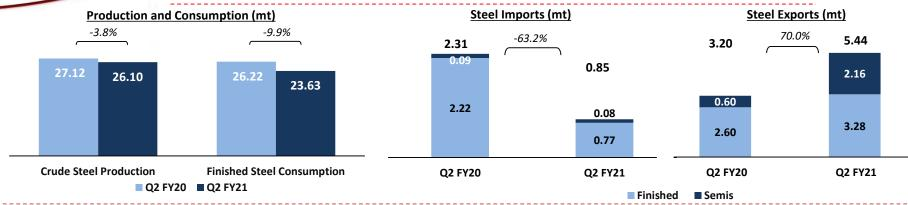
Supportive fiscal and monetary measures to expedite recovery

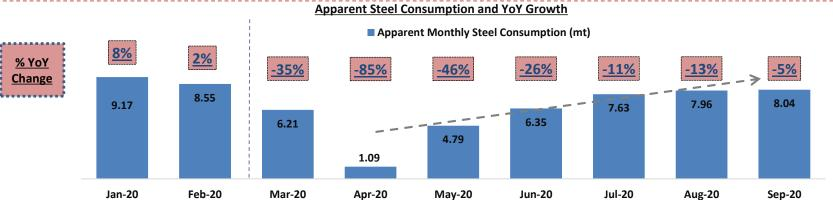


Source: MOSPI, SIAM

Indian steel- Quarterly







Sharp rebound in steel demand from recent lows





Business Environment Operational Performance

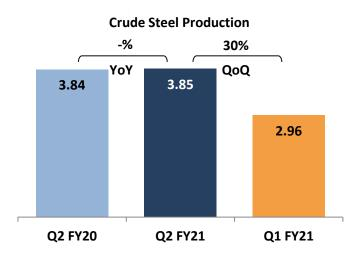
Financial Performance

Forward Guidance & Projects Update

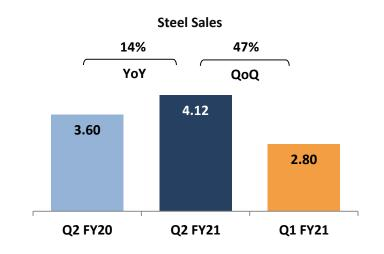


Quarterly volumes- standalone





	Q2 FY20	Q2 FY21	Q1 FY21
Flat	2.71	2.84	2.05
Long	0.82	0.77	0.45

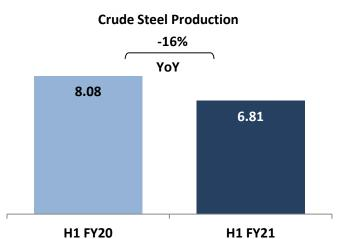


	Q2 FY20	Q2 FY21	Q1 FY21
Flat	2.58	3.12	1.99
Long	0.85	0.77	0.46
Semis	0.17	0.22	0.35

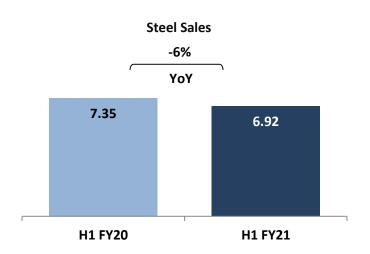


Half Yearly volumes- standalone





	H1 FY20	H1 FY21
Flat	5.62	4.89
Long	1.87	1.22

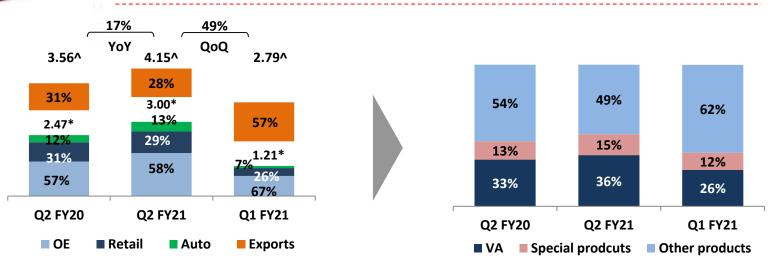


	H1 FY20	H1 FY21
Flat	5.25	5.11
Long	1.78	1.23
Semis	0.33	0.58







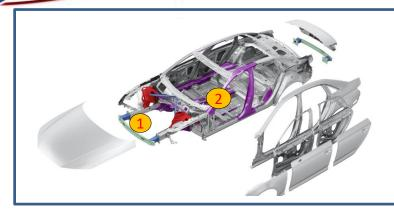


- Overall sales volumes increased by 17% YoY and 49% QoQ
- Domestic sales grew by 22% YoY and about 2.5 times QoQ, on the back of strong recovery in domestic demand
- Automotive Steel sales increased by 33% yoy, despite an overall decline in domestic automotive production by 7%
- Overall Value added & Special products sales grew by 29% YoY (51% of overall sales) mainly driven by strong automotive sales and increased offtake from consumer packaging, appliances and solar segment



Product approval status in Q2 FY21





High Strength Steel (HSS) & Advance High Strength Steel (HSS)

grade for automotive - Load bearing, Safety parts & Crash parts.

- 1. Front Frame & Axle (SAPH440, JSH490R, JSH540 HRPO)
- 2. A Pillar, Rocker, Reinforcement (SPC980DUB CRCA)



High permeability Electrical steel for improving Efficiency & meeting compressor key requirements

Motor Compressor segment(50C600 P)

AC Motor(50C1000 & 50C700P)



A special product @ Hybrid grade

(characteristic mix of Full process /Semi
process) for fan & mixer core

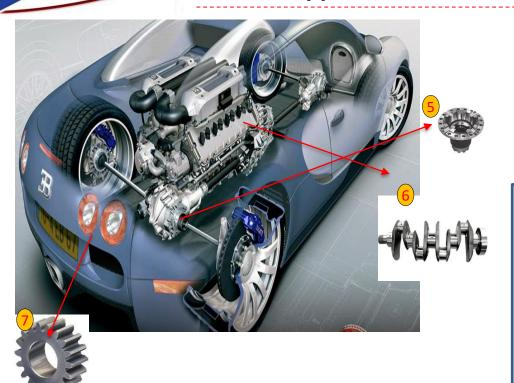
Fan Motors(50SP660DHybrid)

Motor for Appliances(50SP660DHybrid)



Product approval status in Q2 FY21 (continued)





Special forging alloy steel grade for auto OEMs, with better hardening characteristics

- 5. Differential Case (SAE1141M)
- 6. Crankshaft (Cr38+N2)
- 7. Gears(18CrNiMo7-6)

Bearing grade auto Wind Mill, with better specific steel purity characteristics

8. Bearing (100CrMo7)







15 Grades under approval in Q2 FY21





Business Environment Operational Performance

Financial Performance

Forward Guidance & Projects Update



Financials – standalone



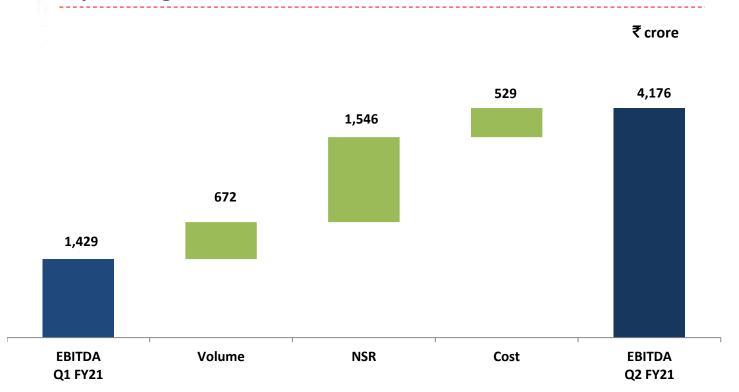
₹ crore

Particulars	Q2 FY21	Q2 FY20	Q1 FY21
Revenue from operations	16,797	15,520	10,293
Operating EBITDA	4,176	2,796	1,429
Other Income	151	188	154
Finance Cost	885	1,075	933
Depreciation	924	874	867
Profit before Tax	2,518	1,035	(217)
Tax Expenses / (Credit)	826	(1,882)	(71)
Profit after Tax	1,692	2,917	(146)
Diluted EPS*	7.00	12.07	(0.61)

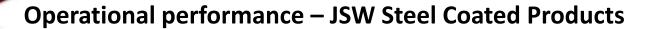


Operating EBITDA movement – standalone











Million tonnes

Volumes	Q2 FY21	Q2 FY20	Q1 FY21
Production	0.51	0.42	0.30
Sales	0.61	0.43	0.33

₹ crore

Key P&L data	Q2 FY21	Q2 FY20	Q1 FY21
Revenue from Operations	3,782	2,788	2,049
Operating EBITDA	288	153	28
Profit after Tax	172	157	(31)







Production (net tonnes)	Q2 FY21	Q2 FY20	Q1 FY21
Plate Mill	54,137	58,106	57,035
Utilization (%)	22%	25%	23%
Pipe Mill	-	15,746	4,175
Utilization (%)	-	11%	3%

Sales (net tonnes)	Q2 FY21	Q2 FY20	Q1 FY21
Plate Mill	51,719	53,333	53,210
Pipe Mill	447	7,020	4,611

USD mn

Key P&L data	Q2 FY21	Q2 FY20	Q1 FY21
Revenue from Operations	35.85	59.12	46.35
EBITDA	17.24	(11.21)	(11.40)







Operational (net tonnes)	Q2 FY21	Q2 FY20	Q1 FY21
HRC Production	4,501	87,337	26,954
HRC Sales	20,837	98,063	48,865

USD mn

Key P&L data	Q2 FY21	Q2 FY20	Q1 FY21
Revenue from Operations	18.43	49.58	29.39
Operating EBITDA	(10.52)	(31.56)	(12.54)







Production (tonnes)	Q2 FY21	Q2 FY20	Q1 FY21
Rolled Products (Bars, Wire Rod & Rails)	61,919	116,547	72,406
Grinding Ball	10,713	14,350	12,725

Sales (tonnes)	Q2 FY21	Q2 FY20	Q1 FY21
Rolled Products (Bars, Wire Rod & Rails)	50,622	117,875	73,801
Grinding Ball	7,514	13,835	17,911

Euro mn

Key P&L data	Q2 FY21	Q2 FY20	Q1 FY21
Revenue from Operations	43.35	92.12	62.42
Operating EBITDA	(12.59)	(6.89)	(7.01)





JSW Ispat Special Products Ltd (JV of AION Capital and JSW Steel)

₹ crore

Key P&L data	Q2 FY21	Q2 FY20	Q1 FY21
Revenue from Operations	955	660	595
Operating EBITDA	62	(1)	(35)
Net Profit After Tax	241	(114)	(154)



Financials – consolidated



₹ crore

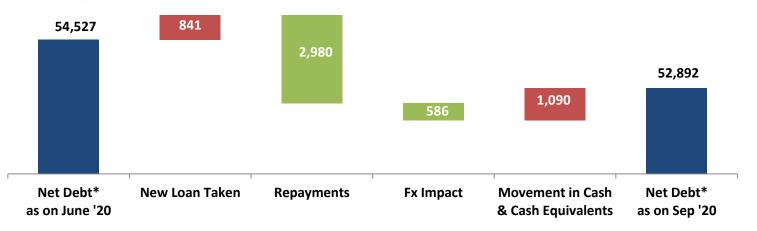
Particulars	Q2 FY21	Q2 FY20	Q1 FY21
Revenue from operations	19,264	17,572	11,782
Operating EBITDA	4,414	2,731	1,341
Other Income	152	156	132
Finance Cost	959	1,127	1,016
Depreciation	1,149	1,057	1,047
Share of Profit/ (Loss) of Joint Ventures	47	(15)	(53)
Profit Before Tax	2,505	688	(643)
Tax Expenses / (Credits)	910	(1,848)	(61)
Profit after Tax	1,595	2,536	(582)
Diluted EPS *	6.59	10.59	(2.34)



Net debt movement – consolidated







Particulars	30.09.2020	30.06.2020	30.09.2019
Net Debt (crore)	52,892	54,527	49,640
Cash & cash equivalent (crore)	7,664	8,754	10,322
Net Debt/Equity (x)	1.43	1.54	1.36
Net Debt/EBITDA (x)	4.73	5.74	3.23



^{*} Net Debt excludes Acceptances

Q2 FY21 Results – Drivers of Performance



Volumes	 Operated at 86% capacity utilization vs 66% in Q1 Sales volumes higher by 49% QoQ; on the back of strong recovery in domestic demand
Realisation	 Net sales realization increased by 11% QoQ, driven by higher steel prices, higher proportion of domestic sales and favorable product mix
Operating Costs	 Impact of lower coking coal price partially offset by higher iron ore cost Favorable operative leverage given higher utilization
Depreciation	■ Depreciation was higher given ramp-up of mining operations
Finance Cost	■ Reduction in Finance Cost QoQ due to 27 bps reduction in WAIR



Agenda



Business Environment Operational Performance

Financial Performance

Projects Update



Key Project updates-Dolvi



5 to 10 mtpa expansion

- Doubling steel making capacity from 5 mtpa to 10 mtpa- To enhance capacity of flat products portfolio
- Captive Power-175 MW WHRB and 60 MW CPP to harness flue gases and steam from CDQ
- Coke oven Phase 2-Second line of 1.5 mpta coke oven battery along with CDQ
- Commissioning during Q4 FY21







Key Project updates- Vijayanagar



CRM1 complex capacity expansion (0.85 mtpa to 1.80 mtpa)

- Two CGL lines of 0.45 mtpa each
- New 1.2mtpa Continuous Pickling line
- Commissioning in phases during H2 FY21

Color Coating line (0.3 mtpa)

Commissioning by March 2021

Coke Oven plant

- 1.5 mtpa Coke Oven battery
- Part of cost savings project, commissioning during H2 FY22

Pellet plant

- 8 mtpa Pellet plant
- Part of cost savings project, commissioning during Q3 FY21







Key Project updates- others



Vasind and Tarapur: Downstream projects

- ➤ Modernisation-cum-capacity enhancement projects
 - Increase in GI/GL capacity by 1.08 mtpa
 - Increase in colour coating capacity by 0.28 mtpa
 - Commissioning in phases during H2 FY21

Kalmeshwar- Capacity enhancement of PPGL by 0.22 mtpa

Commissioning by March 2021







JSW Steel Branded Portfolio









Advanced Roofing Technology

Beautiful Inside, Beautiful Outside



Premium Al-Zn Colour Coated Sheets

Roofs that add beauty to your home



Premium GALVALUME Coil & Sheets

Cost-effective Galvalume sheets that stand the test of time



100% eco-friendly galvalume sheets



Premium Al-Zn Colour Coated Sheets

Excellent and innovative mix of colour and durability



Colour Coated Sheets

Cost-effective coloured roofing solutions





Premium Hot Rolled Sheets





Pure TMT Bars

Foundation to every strong structure



Premium GC Sheets

Finest quality steel roofs



Premium AL-Zn Sheets

Anti-corrosive sheets that stand the test of time





Steel Toilet

Quality sanitation is everyone's right



Forward looking and cautionary statement



Certain statements in this report concerning our future growth prospects are forward looking statements, which involve a number of risks, and uncertainties that could cause actual results to differ materially from those in such forward looking statements. The risk and uncertainties relating to these statements include, but are not limited to risks and uncertainties regarding fluctuations in earnings, our ability to manage growth, intense competition within Steel industry including those factors which may affect our cost advantage, wage increases in India, our ability to attract and retain highly skilled professionals, time and cost overruns on fixed-price, fixed-time frame contracts, our ability to commission mines within contemplated time and costs, our ability to raise the finance within time and cost client concentration, restrictions on immigration, our ability to manage our internal operations, reduced demand for steel, our ability to successfully complete and integrate potential acquisitions, liability for damages on our service contracts, the success of the companies in which the Company has made strategic investments, withdrawal of fiscal/governmental incentives, impact of regulatory measures, political instability, legal restrictions on raising capital or acquiring companies outside India, unauthorized use of our intellectual property and general economic conditions affecting our industry. The company does not undertake to update any forward looking statements that may be made from time to time by or on behalf of the company.

