Sportking India Ltd.

(Govt. Recognised Three Star Export House)

Regd. & Corporate Office: Vill. Kanech, Near Sahnewal, G.T. Road, Ludhiana-141120 Ph. (0161) 2845456 to 60 Fax: 2845458

Admn. Office : 178, Col. Gurdial Singh Road, Civil Lines, Ludhiana-141001 Ph. (0161) 2770954 to 55 Fax : 2770953 E-mail : sportking@sportking.co.in CIN No. L17122PB1989PLC053162

Website : www.sportking.co.in GST No.:03AAACS3037Q1ZA

SIL/2022-23/BSE

14.05.2022

To Listing Department BSE Limited Phiroze Jeeheebhoy Towers, Dalal Street, Mumbai-400001

Sub: Investor's Presentation

Dear Sir,

Pursuant to Regulation 30 and other applicable provisions of SEBI (Listing Obligations and Disclosure Requirements), Regulations 2015, please find attached herewith copy of Investor's Presentation with respect to Performance of the Company for the quarter and financial year ended March 31, 2022.

You are requested to take the above mentioned information on your records.

Yours truly,

For SPORTKING INDIA LIMITED

COMPANY SECRETARY

(ACS: 34171)

WORKS: *SPORTKING SYNTHETICS, Vill. Kanech, Near Sahnewal, G.T. Road, Ludhiana-141120 Ph.: (0161) 2845456, 57, 59, 60 Fax: 2845458

*SPORTKING PROCESSOR, Village Barmalipur, Near Doraha, G.T. Road, Ludhiana - 141416 Ph.: (01628) 244152, 244153

*SPORTKING INDUSTRIES, Village Jeeda, NH-15, Kotkapura Road, Bathinda-151201 Ph.: (0164) 2767763, 544, 644, 744 Fax: 2767844



SAFE HARBOR



This presentation and the accompanying slides (the "Presentation"), which have been prepared by **Sportking India Ltd** (the "Company'), have been prepared solely for information purposes and do not constitute any offer, recommendation or invitation to purchase or subscribe for any securities, and shall not form the basis or be relied on in connection with any contract or binding commitment whatsoever. No offering of securities of the Company will be made except by means of a statutory offering document containing detailed information about the Company.

This Presentation has been prepared by the Company based on information and data which the Company considers reliable, but the Company makes no representation or warranty, express or implied, whatsoever, and no reliance shall be placed on, the truth, accuracy, completeness, fairness and reasonableness of the contents of this Presentation. This Presentation may not be all inclusive and may not contain all of the information that you may consider material. Any liability in respect of the contents of, or any omission from, this Presentation is expressly excluded.

Certain matters discussed in this Presentation may contain statements regarding the Company's market opportunity and business prospects that are individually and collectively forward-looking statements. Such forward-looking statements are not guarantees of future performance and are subject to known and unknown risks, uncertainties and assumptions that are difficult to predict. These risks and uncertainties include, but are not limited to, the performance of the Indian economy and of the economies of various international markets, the performance of the industry in India and world-wide, competition, the company's ability to successfully implement its strategy, the Company's future levels of growth and expansion, technological implementation, changes and advancements, changes in revenue, income or cashflows, the Company's market preferences and its exposure to market risks, as well as other risks. The Company's actual results, levels of activity, performance or achievements could differ materially and adversely from results expressed in or implied by this Presentation. The Company assumes no obligation to update any forward-looking information contained in this Presentation. Any forward-looking statements and projections made by third parties included in this Presentation are not adopted by the Company and the Company is not responsible for such third-party statements and projections.

All Maps used in the presentation are not to scale. All data, information, and maps are provided "as is" without warranty or any representation of accuracy, timeliness or completeness.

Sportking

Business Overview



OVERVIEW



Established in 1989

Export to more than 30 Countries

Owns **3** State of the art manufacturing facilities

Diversified Product Range

Manufacturing facilities with Modern Technology



Revenue

+65%

Rs. 2,154 Crs



EBITDA

+185% **Rs. 596 Crs**

Margin at 28%



PAT

+384%

Rs. 409 Crs

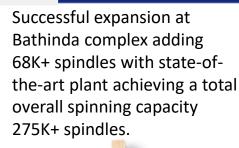
Margin at 19%

JOURNEY SO FAR















Setting up of a Dye



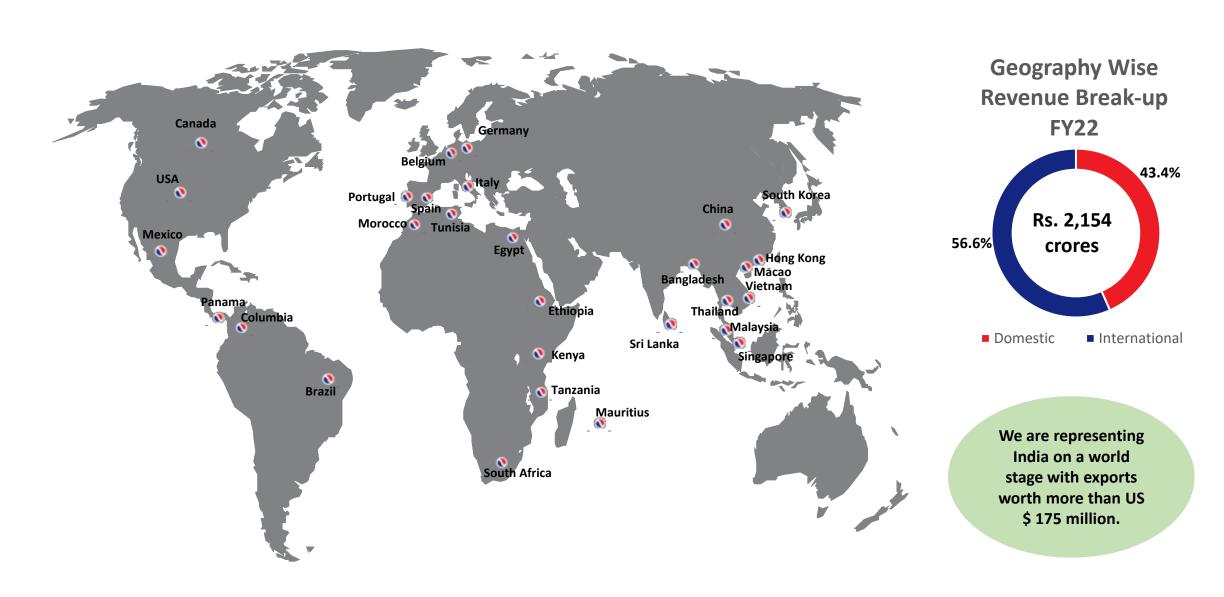


Spinning increased by greenfield expansion with installation of 12K+ cotton spindles to 19K+ Spindles at Ludhiana (2nd unit) for manufacture of synthetic yarn. Capacity expanded from time to time. Present installed capacity-66K+ spindles

Initial started with Greenfield expansion with installation of 57K+ Cotton Spindles at Bathinda for manufacture of Cotton /Polyester Yarn.

PRESENCE ACROSS THE GLOBE





MANUFACTURING FACILITIES & CAPACITIES





Units	Manufacturing	Installed Capacities
Unit I - Spinning Unit	Acrylic/Blended Acrylic Polyester Yarn/ Blended Polyester Cotton yarn	65,904 Spindles
Unit II - Dye House	Support to Unit No. I & III for their synthetic fibre/ yarn dyeing processing	15-20 MTPD
Unit III - Spinning Unit	compact/contaminatio n free cotton / Polyester cotton blended yarn	2,08,800 Spindles

Capacity utilisation of all units more than 95%

TECHNOLOGICAL EDGE



- Technologically advanced machineries to support our manufacturing infrastructure
- Robust control practices in place to ensure consistent quality of our products
- Use of modern testing instruments such as:
 - HVI
 - _ AFIS
 - Uster Classimat
 - Uster Tensest
 - Uster Hairiness tester





















STRATEGIC ADVANTAGES







Rail & Roads : Helps in better connectivity with other parts of India.



Inland Container Depot(ICD): ICD at Bathinda/Ludhiana for import/export clearances & regular road transport/train service availability between company's unit/ICD and different seaports.




The variable price of electricity will be Rs. 5.00 per Unit for the industry as announced by the Punjab Govt. w.e.f. 1st January 2018.



Electricity Duty and Infrastructure Development Fund of 13.33%. of the cost of power (for the existing unit at Bathinda) has been waived by the Government of Punjab

PRODUCT RANGE







100% Cotton Yarns

- 100% cotton combed compact yarns in normal and sublime quality for knitting and weaving
- 100% cotton combed compact slub
- 100% cotton combed Eli twist



Polyester/Cotton Blended Yarns

- Polyester/cotton combed yarns
- Polyester/ cotton Melange yarns




Fancy Yarns

Jaspe yarns, Jaspe slub yarns, injection slub yarns and snow yarns.



Dyed Yarns

■ 100 % cotton and PC blended dyed yarns



Acrylic & Acrylic/Polyester Blended Yarns

- 100% Acrylic high bulk yarns
- 100% Acrylic Non bulk yarns
- Acrylic/ polyester blended high bulk yarns

SALES & MARKETING





Focus on excellence

Focus on delivering best & premium quality products to most quality conscious brands and customers.



Customer Driven Innovation

As a result of changing trends in both domestic & international markets accompanied with customer centric approach, our innovation initiatives are customer driven.



We have established ourselves as a prime producer of premium quality yarns and also as one of the largest exporters of cotton yarns to the most quality conscious garment brands across the globe

Sale of products through dedicated dealer/agents & directly

A strong team of dedicated dealers/agents in domestic as well as international markets



Dedicated marketing team

Located at corporate office ensuring quick responses to customer queries amidst continuously evolving market trends.

MARQUEE CUSTOMERS























BOARD OF DIRECTORS



Raj Kumar Avasthi

Chairman & Managing Director

- Raj Kumar Avasthi aged 76 years is experienced in Designing & Manufacturing of Apparel/Textile Business from last 54 years
- He is instrumental in the development of the company from 6K+ spindles 1995 to 275K spindles in 2019, a growth of 45 times during a span of 24 years

Munish Avasthi Managing Director

- Munish Avasthi aged 48 years is having rich experience in Spinning/Textile Industry from last 28 years.
- The day-to-day operations of the company are looked after by him. He has been also awarded First Generation Entrepreneur Award for Textile Mills by Cotton Association of India in April 2018.

Naresh Jain

Executive/Whole Time Director

- Naresh Jain has enormous experience and exposure in managing textile and garment business.
- He is working as an executive/Whole time director of the company since 2009

Prashant Kochhar

Non-Executive Independent Director

- Prashant Kochhar is a renowned Fellow Chartered Accountant and Senior Partner in Khattak Kochhar & Co
- He manages the client base comprising of corporate clients & specializes in the areas of International Consulting and Taxation (Oil & Gas), Service Tax and Corporate Finance

Sandeep kapur

Non-Executive Independent Director Hapreet Kaur Kang Non Executive Independent Director

- Dr. Sandeep Kapur is professor of business management at Punjab Agricultural University, Ludhiana, India (PAU).
- He established
 Technology Marketing
 and IPR cell at PAU
 and designed various
 IPR related training
 courses. He has
 about 35 research
 papers to his credit in
 journals of national
 and international
 repute
- Ms. Harpreet Kaur Kang has done Graduation in Advance Business Program in International Business and International Marketing from Harvard University, USA.
- From the last 20 years she is working as a faculty member for MBA and BBA students teaching various subjects including International Business, Consumer Behaviour, etc.

MANAGEMENT TEAM



Praveen Kumar Gupta Chief Financial Officer

- Praveen Kumar Gupta is a Chartered Accountant & Company Secretary with experience of over 38 years
- He looks after overall works related to Finance, Finalization of company's Balance sheet, Direct/Indirect taxation, Exports & Imports, key business decisions, etc.

Shiv K. Sharma President- Production

- Shiv K. Sharma is a B.Tech with an experience of over 37 years
- He look after the overall Project Implementation, Production, Development, and Maintenance of the company's Bathinda spinning unit

D. S. Yadav President – Pers. & Admin.

- D. S. Yadav has a Master Degree with specialization in Labour Welfare & Personnel Management & Industrial Relation with an experience of over 33 years
- He is responsible for overall handling & controlling of Personnel, Industrial Relations, HRD, Labour Welfare & General Administration of the company Ludhiana Units

Rashim Jindal President – Raw Material & Marketing

- Rashim Jindal is an MBA (Marketing) with over 28 years of experience
- He looks after overall Marketing with respect to both Domestic & International markets
- Raw materials is also under his purview

Ravi Parkash Gupta EA to MD

- Mr. RP Gupta is a M.Tech (Textile) with over 35 years of experience
- He looks after the overall Commercial Operations of the company

CERTIFICATES & COMPLIANCES





Sportking



BUSINESS STRENGTHS



01 Product Range

Well diversified range of products suitable for use in manufacture of woven and knitted fabrics for summer and winter wear

02 Focus on Quality

Ensuring supply of highquality yarns consistently

03 Customer centric Approach

Ensuring full customer satisfaction in terms of quality , prices, timely execution of orders and prompt after sales services



04 Competitive Prices

Sportking enjoys price leadership status in all of the market segments due to its ability to supply high quality products regularly and consistently at the most competitive prices

05 Customer Queries resolution

Quick responses to customer queries and willingness to develop new products to meet customer requirement

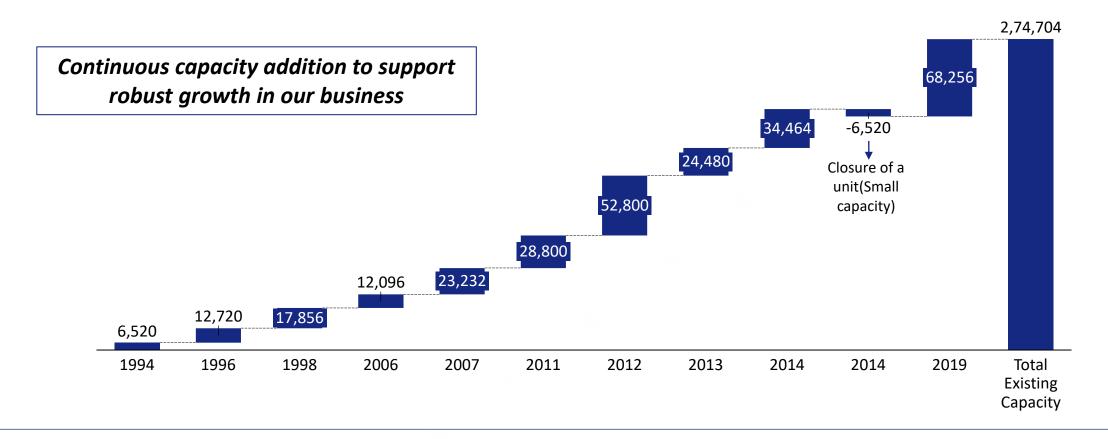
06 Brand Launching

Crystal - cotton yarn made with imported cotton

Sublime - High end quality yarn made with Indian selected cotton to achieve excellence in yarn parameters

CAPACITY BUILTUP OVER THE YEARS





Status of ongoing expansion project

- 1st Phase capacity addition 40,800 spindles
- Unit- Bathinda unit
- Commercial Operations to begin from June/July 2022

New expansion project

- 2nd phase capacity addition- 10MW Rooftop Solar Power(inhouse consumption) with 63,072 spindles
- Unit- Bathinda unit
- Commercial operations likely to begin- Solar Power- May/June 20222
- Spindles- Q4 FY 2022-23

Sportking



DELIVERED STRONG GROWTH WITH SUSTAINED MARGINS



YoY Highlights Q4FY22



+44%

Rs. 593 crores



Operating EBITDA

+52%

Rs. 154 crores

Margin at 26%

Operating PBT

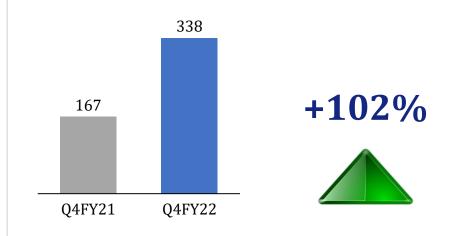
+126%

Rs. 134 crores

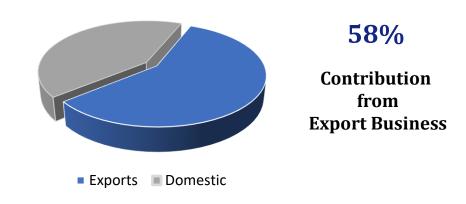
Margin at 23%



Growth in Export Businesses

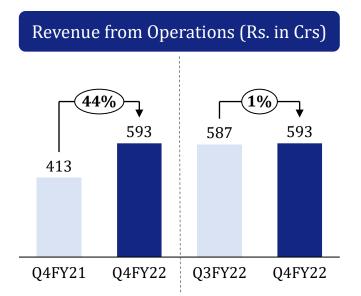


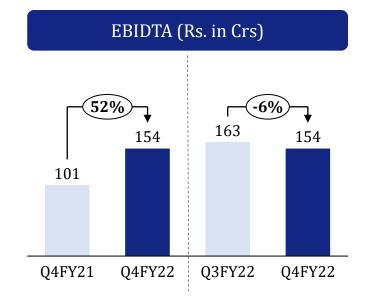
Q4FY22 Revenue Contribution

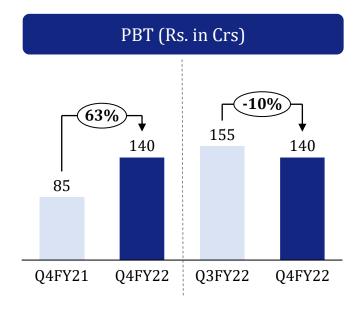


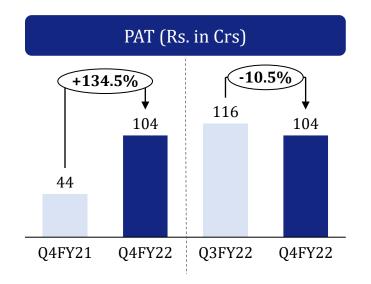
Q4FY22 PERFORMANCE (YOY/QOQ)

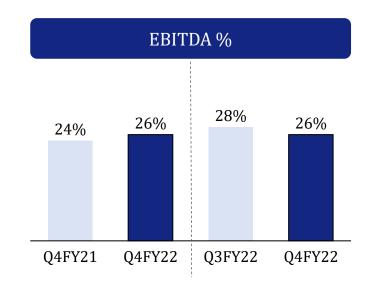


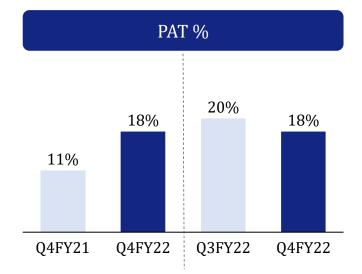












Q4 & FY22 PROFIT & LOSS



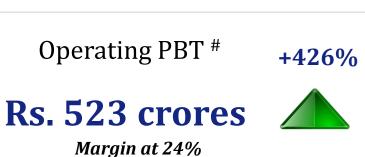
Profit & Loss statement (Rs. in Crs)	Q4FY22	Q4FY21	Y-o-Y	Q3FY22	Q-o-Q	FY22	FY21	Y-o-Y
Revenue from Operation	593	413	44%	587	1%	2154	1306	65%
Raw Material Cost	337	226		312		1181	785	
Purchase of Finished goods	0	0.1		0		0.2	0.4	
(Increase) / Decrease In Stocks	-4	1		13		-14	10	
Power Cost	29	28		30		120	112	
Gross Margin	231	158	47%	232	0%	867	399	118%
Gross Margin %	39%	38%		40%		40%	31%	
Employee Cost	27	25		28		105	87	
Other Expenses	50	32		41		166	103	
EBITDA	154	101	52%	163	-6%	596	209	185%
EBITDA %	26%	25%		28%		28%	16%	
Other Income	10	13		10		44	52	
Depreciation	10	7		4		29	36	
Finance cost	6	4		6		24	19	
РВТ	140	85	64%	155	-10%	547	140	291%
PBT Margin %	24%	21%		26%		25%	11%	
Exceptional Items	0	22		0		0	22	
Tax	36	19		39		138	33	
PAT	104	44	135%	116	-11%	409	85	384%
PAT Margin %	18%	11%		20%		19%	7%	
Earnings per share (EPS) (Rs.)	78	33		87		308	63	

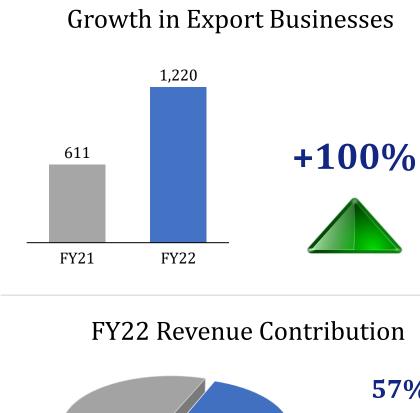
DELIVERED STRONG GROWTH WITH SUSTAINED MARGINS

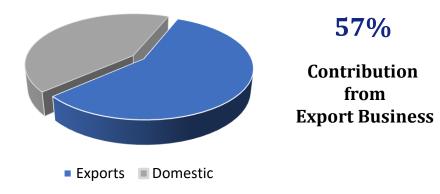


Highlights FY22









ANNUAL FINANCIAL CHARTS

FY18

FY19

FY20

FY21

FY22

FY18

FY19

FY20

FY21

FY22

FY18

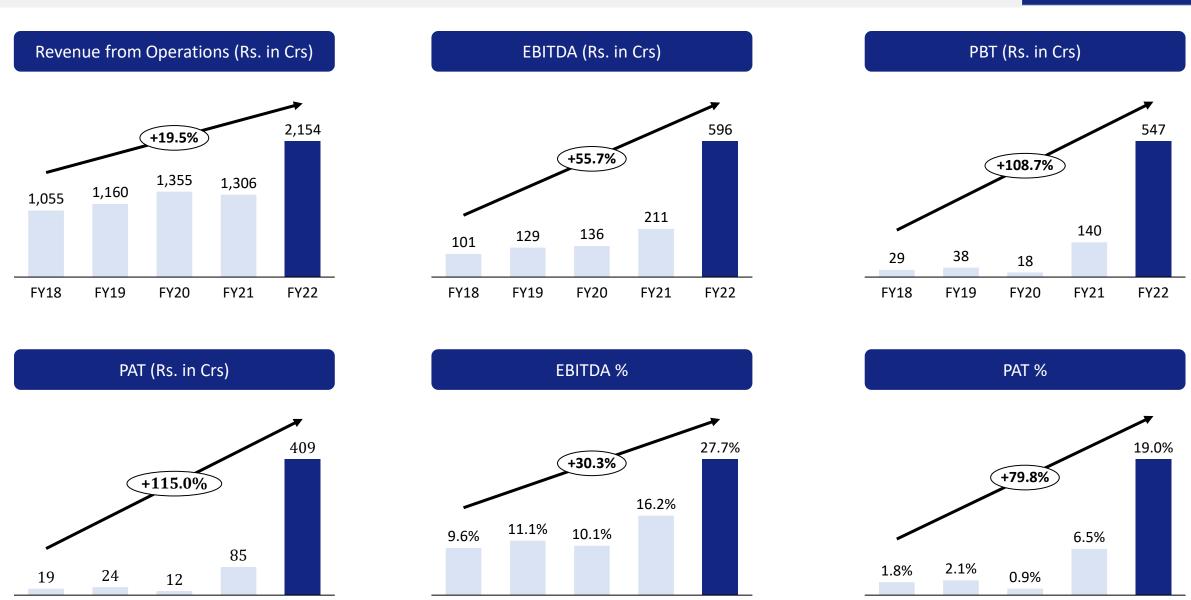
FY19

FY20

FY21

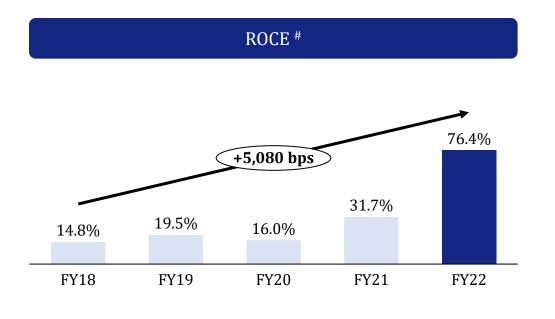
FY22

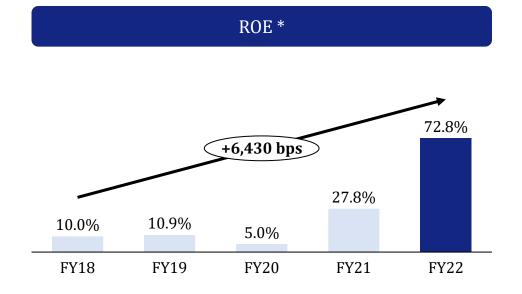




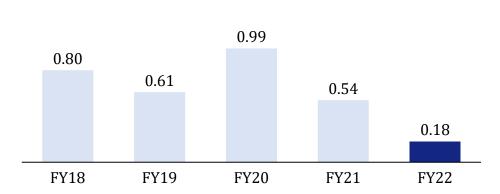
KEY FINANCIAL RATIOS



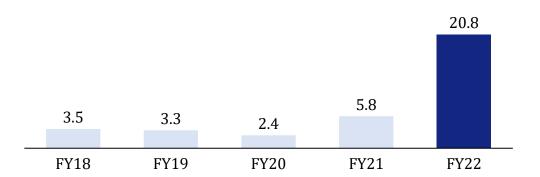




Interest Coverage ratio



Long term Debt/Equity Ratio



PROFIT & LOSS STATEMENT



Profit & Loss statement (Rs. in Crs)	Mar'22	Mar'21	Mar'20	Mar'19	Mar'18
Revenue from Operation	2154	1306	1355	1161	1055
Raw Material Cost	1181	785	901	756	682
Purchase of Finished goods	0	0	1	1	1
(Increase) / Decrease In Stocks	-14	10	7	-2	13
Power Cost	120	112	113	96	95
Gross Margin	867	399	334	309	175
Gross Margin %	40%	31%	25%	27%	25%
Employee Cost	105	87	97	83	74
Other Expenses	166	103	100	97	89
EBITDA	596	209	136	129	101
EBITDA %	28%	16%	10%	11%	10%
Depreciation and Amortisation Expense	44	52	63	54	56
Finance Costs	29	36	58	39	29
Other Income	24	19	3	2	13
РВТ	547	140	18	38	29
PBT Margin %	25%	11%	1%	3%	3%
Exceptional Items	-	22	-	-	-
Tax	138	33	6	14	10
PAT	409	85	12	24	19
PAT Margin %	19%	7%	1%	2%	2%
Earnings per share (EPS) (Rs.)	308	63	9	17	4

BALANCE SHEET STATEMENT



Equity & Liabilities (₹ in Cr)	Mar'22	Mar'21
Equity Share Capital	13	4
Other Equity	754	353
Total Equity	767	357
Financial liabilities		
1. Borrowing	141	192
2. Lease Liabilities	1	0.1
Provisions	11	11
Deferred tax Liabilities (Net)	13	12
Other Non-Current Liabilities	-	3
Total Non-Current Liabilities	166	218
Financial Liabilities		
(ii) Borrowings	396	311
(ii) Lease Liabilities	0.2	0.1
(iii) Trade Payables	124	87
(iv) Other Financial Liabilities	64	29
Other Current Liabilities	9	5
Current Tax Liabilities	27	24
Provisions	1	1
Total Current Liabilities	621	457
Total Equity & Liabilities	1554	1032

Assets (₹ in Cr)	Mar'22	Mar'21
Property, plant and equipment	381	417
Capital Work-in-Progress	73	-
Right of Use Asset	1	0
Other Intangible Assets	0.1	0.1
Income Tax Assets (Net)	2	2
Other Financial Assets	17	14
Other Non Current Assets	22	1
Total Non-Current Assets	496	434
Financial Assets		
(i) Inventories	522	281
(ii) Trade Receivable	411	211
(iii) Cash and Cash Equivalents	1	1
(iv) Bank balances other than above	24	-
(v) Other Financial Assets	1	0.1
Other Current Assets	100	105
Total Current Assets	1058	598
Total Assets	1554	1032

CASH FLOWS STATEMENT



Cash Flow Statement (Rs. Crs.)	Mar-22	Mar-21	Mar-20
Cash Flow from Operating Activities			
Profit before Tax	547.4	118.0	18.3
Adjustment for Non-Operating Items	68.5	101.3	124.8
Operating Profit before Working Capital Changes	616.0	219.3	143.1
Changes in Working Capital	-382.9	-101.0	10.0
Cash Generated from Operations	233.0	118.3	153.1
Less: Direct Taxes paid	-137.4	-15.6	-5.4
Net Cash from Operating Activities	95.6	102.8	147.7
Cash Flow from Investing Activities	-102.8	-2.5	-141.9
Cash Flow from Financing Activities	6.9	-101.0	-5.0
Net increase/ (decrease) in Cash & Cash equivalent	-0.3	-0.8	0.9
Cash and cash equivalents at the beginning of the year	0.8	1.6	0.7
Cash and cash equivalents at the end of the year	0.5	0.8	1.6

THANK YOU





Sportking India Limited

CIN: L17122PB1989PLC053162

Mr. Lovlesh Verma 01612845456 cs@sportking.co.in www.sportking.co.in



Mr. Rajesh Agrawal +91 9967491495 Rajesh.Agrawal@linkintime.co.in

Mr. Bhavin Soni +91 9833537225 Bhavin.Soni@linkintime.co.in

