

Ref No.: SEL / Reg. 30 - LODR /Mar-22

March 03, 2022

The Secretary,

National Stock Exchange of India Limited

Exchange Plaza,

Bandra-Kurla Complex

Bandra (E), Mumbai-400 051.

NSE Symbol: SHEMAROO

The Secretary, BSE Limited

Phiroze Jeejeebhoy Towers

Dalal Street,

Mumbai - 400 023.

Scrip Code: 538685

Dear Sir/Madam,

Re: SHEMAROO ENTERTAINMENT LIMITED - ISIN: INE363M01019

Sub: Investor Presentation

Please find enclosed herewith Investor Presentation of Shemaroo Entertainment Limited for your information and records.

The same is also disseminated on the website of the Company i.e. www.shemarooent.com

Thanking you,

Yours faithfully,

For Shemaroo Entertainment Limited

Dipesh U. Gosar

Company Secretary & Compliance Officer

ICSI Membership No. A23755



Shemaroo Entertainment Limited | Investor Presentation March 2022

INDIA KHUSH HUA

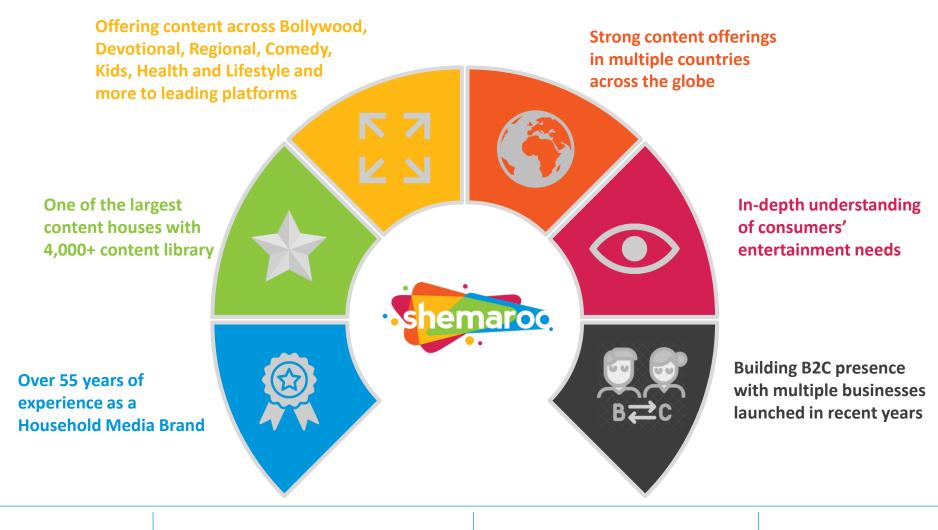


ABOUT SHEMAROO



³ At a Glance





Revenue FY21 INR 3,111 Mn

EBITDA FY21 INR 126 Mn

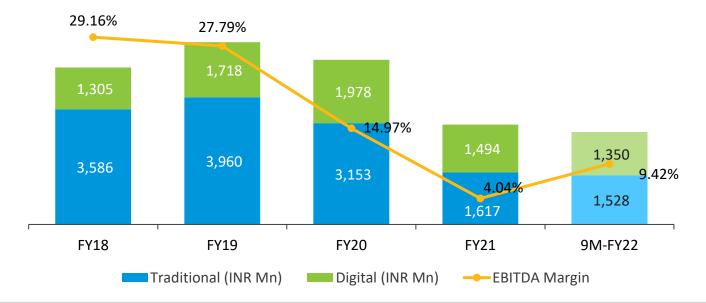
<u>PAT FY21</u> INR (215) Mn Net Worth FY21 INR 5,763 Mn

Overview

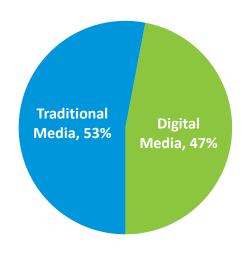


- Founded in 1962 as a book circulating library, today Shemaroo Entertainment Limited (Shemaroo) is a leading Indian content powerhouse with a global reach, headquartered out of Mumbai and employs 550+ people.
- Shemaroo is a pioneer in content aggregation and distribution in India and globally with offerings spread across Television, Mobile, Internet, OTT, Preloaded devices, etc.
- Identifying that movies have the longest shelf life for television and other media content, Shemaroo pioneered the movie library syndication business by acquiring movie titles from producers and distributing it to broadcasters and other media platforms.
- Shemaroo has grown multifold over the years, developing excellent relationships across the media industry value chain, to become one of the largest organized players in a fragmented industry.
- The company's digital business contribution has grown from less than 10% in FY14 to 47% in 9M-FY22.

Operational Revenue (INR Mn) and EBITDA Margin (%)



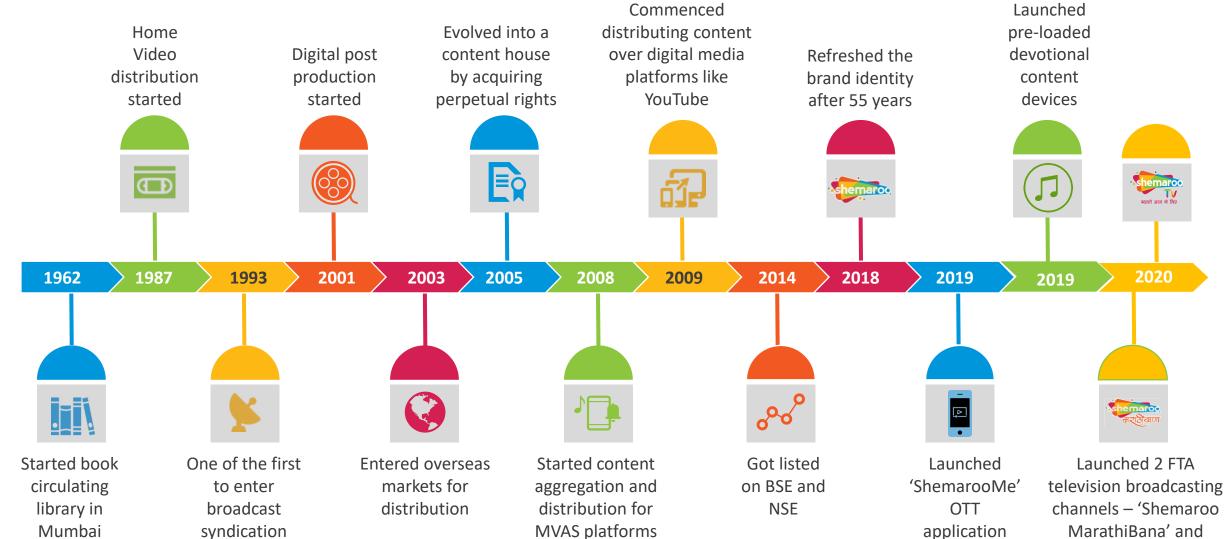
9M-FY22 Revenue Distribution



Key Milestones



'Shemaroo TV'



⁶ Awards & Accolades





Amazing OTT Newcomer Award at OTTV Mumbai 2019

ShemarooMe



NASSCOM Awards, 2019 for **Shrimad Bhagavad Gita Audio Book**



YouTube Diamond play button for YouTube channel

Shemaroo Filmi Gaane



YouTube Diamond play button for YouTube channel

Shemaroo Entertainment



Best Marketing Strategy in OTT at BCS Ratna Award 2019

ShemarooMe



Best Brand Campaign for an OTT Platform- ScreenXX 2019

ShemarooMe

⁷ Experienced Leadership





Raman Maroo – Chairman and Managing Director - He has an experience of approximately 46 years, out of which he has spent around 37 years in the Media and Entertainment Industry. He has been instrumental in the Group's expansion into television rights syndication as well as transformation of Shemaroo into an established filmed entertainment content house. He has always remained the driving force in the Company, taking it into new directions



Atul Maru - Joint Managing Director - He has around 40 years of experience in the Media and Entertainment industry. He has managed the transition of the Company from VHS days to today's multi-platform operations. He has been actively involved in the operations of the Company and has spearheaded various initiatives including the home video division for the Company



Hiren Gada – CEO & CFO - He has been at the helm of driving the corporate & financial growth, digital direction, strategy, and the transformation of the Company from a family run business to a professional corporate firm. He has approximately 24 years of work experience, out of which, he has around 17 years of experience in the Media and Entertainment Industry. He is an industry thought leader and brings a fresh perspective to the M&E space in India



Jai Maroo – Executive Director - He has experience in the technology industry in USA and Singapore and approximately 17 years of experience in the Media and Entertainment industry. Given his strong technical background, he has catalyzed Shemaroo's expansion on digital distribution platforms such as Mobile, Internet, OTT etc. Currently, he is steering the Organization Transformation & Excellence portfolio for the Company



Kranti Gada Arambhan - Chief Operating Officer - Kranti heads the revenue function of the Company to drive extensive and sustainable growth. She joined Shemaroo in 2006 after a successful stint in the FMCG industry in the field of marketing at PepsiCo. She is instrumental in incubating the Company's expansion into the DTH segment, digital media and international business verticals. She pioneered and set-up the Company's mobile business and played a key role in the Company's early adoption of digital platforms

Our Independent Board





Gnanesh Gala - Independent Director - He has around 37 years of experience in the Educational Publishing Industry. He was the President (Finance) of Navneet Publications (India) Limited for more than 23 years and is presently the Managing Director of the said company



Dr. (CA) Reeta Bharat Shah - Independent Director - She has over 32 years of experience in the field of education and administration in various capacities. Dr. CA Reeta is a Ph.D. from IIT Bombay, a member of Institute of Chartered Accountants of India, Masters in Philosophy, Masters in Commerce, Masters in Business Administration (HRM), Bachelors of Law (General) and Bachelors of Commerce (Hons.). She is engaged as Growth strategist, Tedx and International Keynote Speaker. She has worked as Head of Department (Accountancy) at SIES College of Commerce & Economics for 27 years



Vasanji Mamania - Independent Director - He has around 58 years of experience in various industrial sectors including Film Processing, Civil Constructions, Heavy Engineering and Non-ferrous Metals. He was the Co-Founder of Adlabs. Mr. Mamania has handled responsibilities ranging from operations to financial planning and engineering inputs in design and processes



Shashidhar Sinha - Independent Director - He is an alumni of IIT Kanpur and IIM Bangalore. He has over 31 years of experience in media and advertising. He is presently the CEO of IPG Mediabrands India. He is widely recognized for his strategic approach to media solutions across a wide portfolio of over 100 blue chip clients. He is actively involved and drives key industry bodies like the Advertising Standards Council of India, Advertising Agencies Association of India, Audit Bureau of Circulation, Readership Studies Council of India (RSCI), the Broadcast Audience Research Council India (BARC). He is also an honorable member of the prestigious Facebook India Client Council

Key Strengths



- Presence across television, digital media and other media
- Distribution reach is a key advantage, as company is able to offer "anytime anywhere" entertainment to consumers



- Brand in existence for over 55 years
- The "Shemaroo" brand has high consumer recall and media visibility
 - Most Bollywood services that require content would have at least some content provided by Shemaroo
 - Content Library of more than 4,000+ titles spanning Bollywood, Devotional, Regional, Comedy, Kids, Health & Lifestyle, etc.
 - Perpetual Rights of 1,300+ films with 40:60 split between Hindi: Other content

- Managed to create, maintain and build goodwill in the industry
- Repeated transactions with known names – STAR, SONY, Viacom 18, R.K. Studios, Tips Industries, Nadiadwala Grandson, etc.







- Large number of titles
- Width and depth of distribution platforms
- Multiple genres and types of content





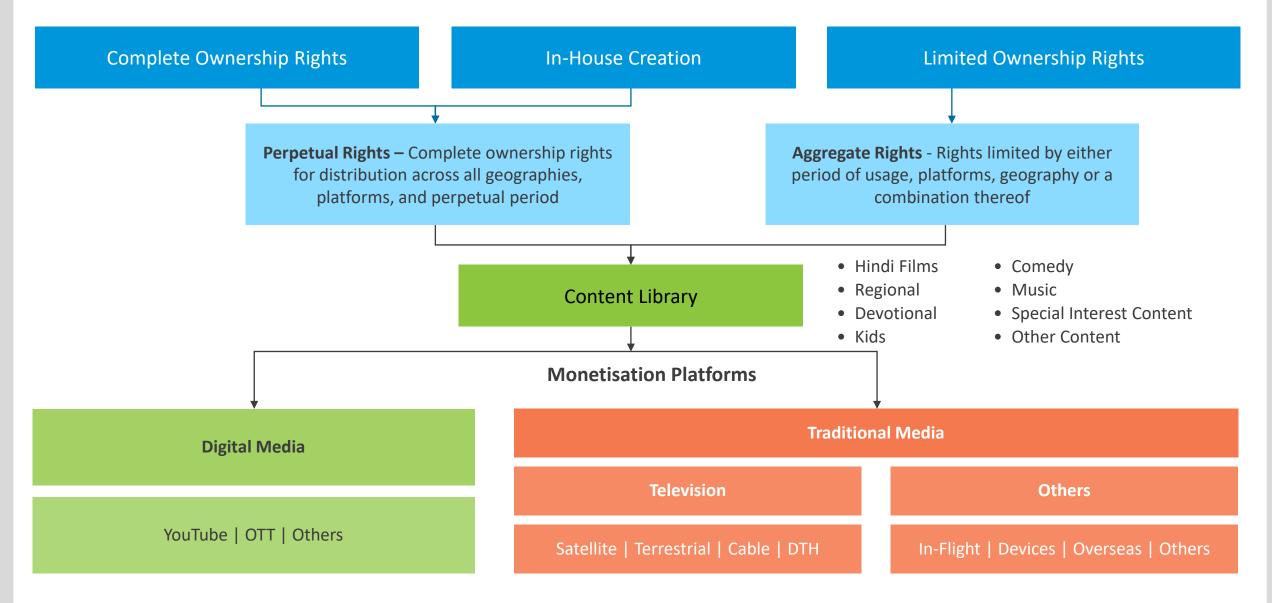
- Strong management team with experienced industry professionals
- In-depth understanding of the film industry, deep insights on technology and market trends

CONTENT



¹¹ The Business Model





Content Powerhouse







Digital Media

~45% Revenue Contribution

YouTube

Shemaroo Filmi Gaane, Shemaroo Ent, Shemaroo Movies, etc.

Syndication

Netflix, Amazon Prime, MX Player, Jio, etc.

ShemarooMe

Mi TV, Apple TV, Roku, Amazon Fire Stick, Android TV, MX Player, Jio, Tata Sky Binge, etc.

Telcos Partnerships:

Vi, Jio, Airtel, etc.



Shemaroo is one of the largest Indian Content Houses



INDIA KHUSH HUA

INR 3,111 Mn Revenues (FY21)

4,000+ Content Titles

1,300+ **Perpetual Titles**

2,800+ **Aggregate Titles**

Traditional Media

~55% Revenue Contribution

Broadcasters:

Zee, Sony, Star, Viacom18, etc.

Cable Operators:

Hathway, InCable, GTPL, etc.

D2H Operators:

Tata Sky, Airtel TV, Dish TV, D2h

Broadcasting Channels:

Shemaroo TV and Shemaroo Marathi Bana

In-Flight Entertainment

Emirates, Qatar, Singapore Airlines, Etihad, etc.

Preloaded Devices

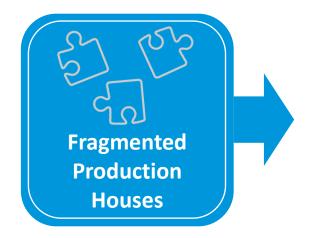
Shrimad Bhagavad Gita, Bhajan Vani, etc.





Shemaroo's Role In The Value Chain





shemaroo One of the **Largest Content** Houses

- Multiple production houses / content owners in India with smaller content lot
- Smaller content lot is difficult to unbundle
- This fragmented market necessitates the need for a content aggregator and distributor

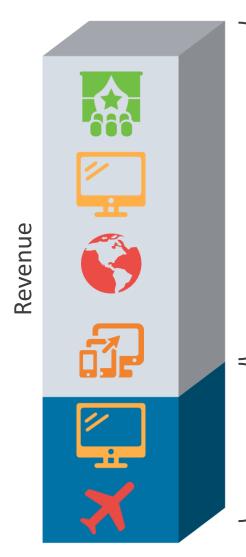
- Creates Value: Increasing the life of the movie and creating value for all the stakeholders
- Convenient and Hassle Free: For both Producers and Platforms. it is convenient to deal with one aggregator rather than multiple players
- Large Content Ownership: Large content ownership gives Shemaroo an advantage for unbundling and re-bundling of content
- **Premium Quality:** Offers quality content to platforms by adhering to robust selection criteria
- **Legally Clean Titles:** Offering undisputed titles
- Quality Content: High quality source material with in-house upgradation and restoration facility



- Require unbundled and re-bundled content with customization
- Need a consistent flow of content
- Require clean and **litigation free** titles
- High volume of content for diversified platforms to monetize

Shemaroo's Role In A Movie Lifecycle

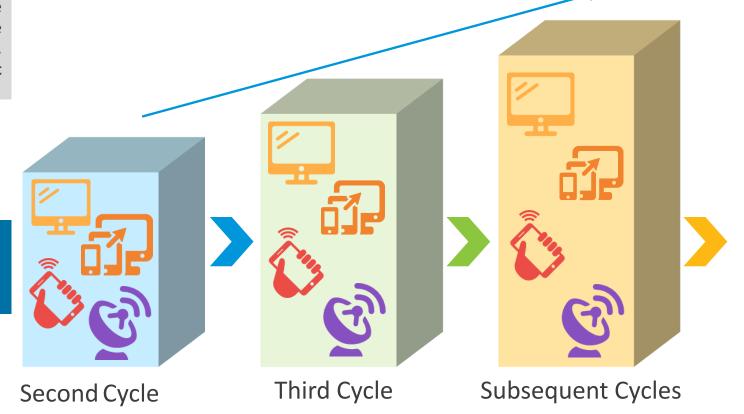




- Shemaroo typically participates in the second and subsequent cycles of film monetisation
- These subsequent cycles of film monetisation have been typically growing due to various factors like increasing advertisement spends, digitization, etc.
- There is a lower risk in these cycles due to visibility of performance of movie during first cycle of launch
- Shemaroo decides on the cost of the content after it is confident of achieving the desired ROI at portfolio level
- Shemaroo then distributes this content over different platforms like broadcasting channels and digital media platforms

Theatrical, Television, Digital and overseas release generate over 95% of the revenues in the first cycle of movie launch, Shemaroo typically present.

Shemaroo is present in the ancillary revenue streams like DTH and in-flight movie distribution



First Cycle

¹⁵ Content Selection Criteria



Shemaroo uses proprietary tools and considers various other factors for content valuation as shown below. The company purchases forward rights to movies and decides on the cost of the content after it is sure to achieve a desired return on investment at a portfolio level.

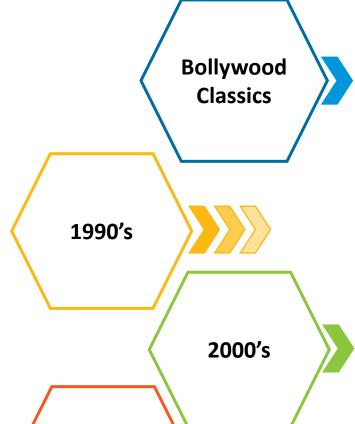
| Sr. No. | Content Selection Criteria | | | | |
|---------|----------------------------|--|--|--|--|
| 1. | Viewership Rating | | | | |
| 2. | Box Office Records | | | | |
| 3. | Cast | | | | |
| 4. | Music | | | | |

| Sr. No. | Content Selection Criteria | | | | |
|---------|----------------------------------|--------------------------------------|--|--|--|
| 5. | Production House Track Record | | | | |
| 6. | Genres | ROMANCE ACTION COMEDY DRAMA | | | |
| 7. | Reviews and Awards | **** | | | |
| 8. | Comparable Movie Valuation | | | | |

¹⁶ Content IPs - Best of Bollywood




Ownership of over 2,000 Hindi Film Content Titles




2010's


















































REGIONAL TITLES

Content IPs - Regional & Special Other Content



MARATHI



















COMEDY

KIDS

DEVOTIONAL




















PUNJABI















1,780+ Number of Titles

O+ Content titles

DIGITAL MEDIA



Digital Media Industry



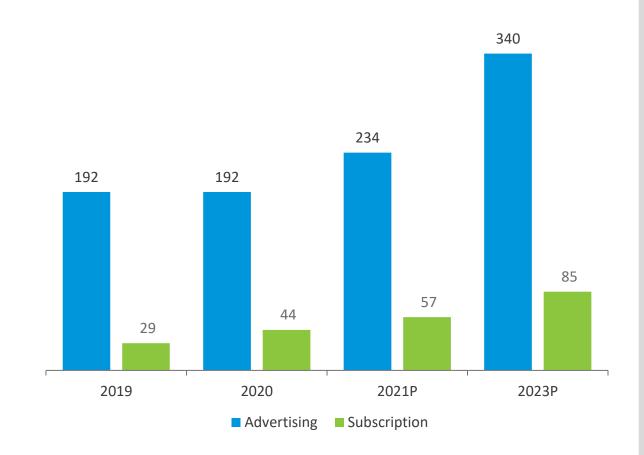
Digital Advertising revenues in India remained flat in 2020, despite a fall in the April to June quarter. It is expected to grow at a 21% CAGR over the period FY20-FY22 to reach INR 340 Bn

Digital Subscriptions (audio and video) revenues in India grew by almost 50% to reach INR 44 Bn in 2020 and are expected to reach INR 85 Bn by 2023. The video subscription ecosystem has evolved over the past few years and now has over 40 OTT players in India

Highlights

- Digital advertising stayed stable, led by increased allocation from traditional advertisers who accelerated their investments in digital sales channels.
- SME advertisers continued to increase their spends on digital advertising and experimented more with online sales platforms like Amazon and Flipkart.
- Advancements in digital infrastructure, increasing penetration from nonurban areas, cheaper data and high adoption of mobile phones has contributed to growth in digital advertising
- 45% of India's population over 15 years of age had access to a smartphone by December 2020

Digital Industry Revenues (INR Bn)



²⁰ Strategic Drivers for Growth in Digital Media





Broadband Infrastructure

- Increasing reach of 4G and fall in data prices to enhance the consumption of videos
- The 'Digital India' initiative from the Government



Technology

- Growing availability of sub INR 5,000 smart phones
- Increased penetration of Hybrid connected TV STBs, Smart TVs etc.



Rise of OTT

- Increase in the number of OTT destinations for online video watching
- Surge in the width depth and content offered for Indian consumers



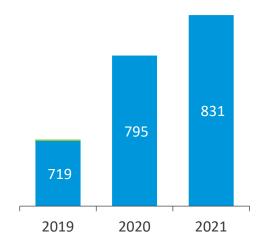
Rapid digital adoption in non-metros

 Next wave of internet video users will come from the non-metros driving video consumption local in languages

Digital Potential



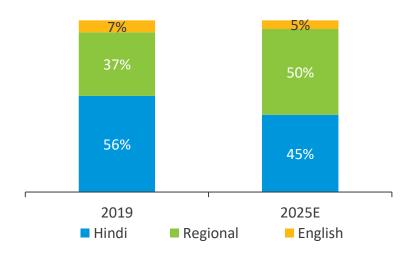
Rising Internet Users (Mn)



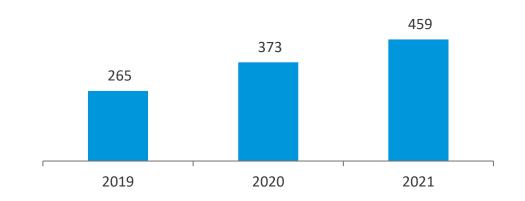
Internet users are rising because of the following factors:

- Low-cost smart phones
- Improved rural internet connectivity
- Rising regional language popularity
- Voice enabled utilization of internet

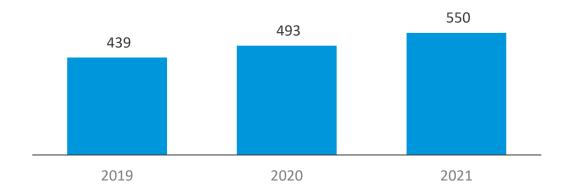
Increasing Share of Regional Language Video Consumption



YouTube Users in India (Mn)



Smartphone Users in India (Mn)



Source: KPMG, EY, TRAI

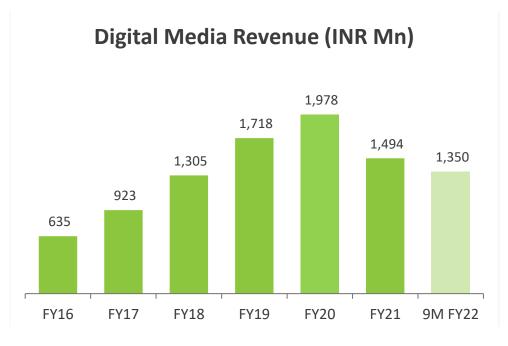
²² Shemaroo In Digital Media





Shemaroo was one of the early Indian media companies to syndicate its library to the high growth digital media platforms, thereby gaining early mover advantage

- The company caters to all types of revenue models like subscription, pay per transaction, advertisement supported (free to consumer), etc.
- Due to its large library ownership, Shemaroo has the ability to slice and dice content and package it in different ways that are more suited for the digital media platforms



Digital Media Presence Mobile Value-Added services (MVAS) / ShemarooMe Internet and OTT Mobile Internet • ShemarooMe is the OTT platform launched in Feb'19 – Shemaroo has agreements with various internet The company has agreements with major offering vast content library across Bollywood, Gujarati, video platforms like YouTube, Netflix, Amazon telecom operators, namely Airtel, Marathi, Kids, Punjabi, Comedy, Devotional, etc. Vodafone Idea to distribute videos, full Prime, Disney+Hotstar, Jio, Apple iTunes, Google songs, live streaming etc. under MVAS Play, etc. • Has partnerships with all leading Indian Telcos

ShemarooMe



- Over 5,000 Hours+ content across Bollywood, Devotional, Regional and Kids
- Relaunched ShemarooMe's Gujarati proposition in April 2021, positioning it as a premier Gujarati-focused OTT service
- Aims to make every Gujarati fall in love with Gujarati Entertainment once again
- Content:
 - Has an exciting mix of webseries, nataks and movies including direct-to-OTT releases
 - Offers one new fresh content piece every week














YouTube



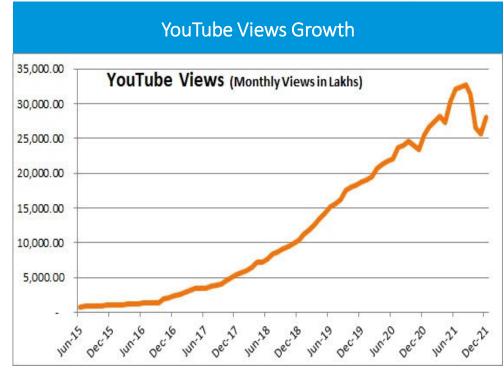
Shemaroo's content on YouTube gets over 3 Bn views a month at an average of more than 100 Mn views per day

- The company's flagship channels 'ShemarooEnt' crossed 35 Mn subscribers and 'FilmiGaane' crossed 58 Mn subscribers on YouTube
- High viewership, content connect and viewer stickiness has translated into higher revenues for Shemaroo over the years

Revenue Model for YouTube

- Shemaroo gets revenue from the advertisements shown on its channels on YouTube, in many ways, for example:
 - Banner Ads
 - Pre roll ads
 - Mid roll ads, etc.
- Shemaroo gets a revenue share from the advertisement revenue that YouTube makes from Shemaroo channels

Shemaroo is among the most viewed channel partners for YouTube in India and has more than 40 channels of its own on YouTube





58 Mn subscribers 5th most subscribed Indian channel on Youtube



35 Mn subscribers













TRADITIONAL MEDIA



²⁶ Television Industry

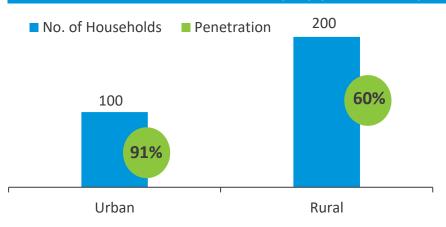


Industry Dynamics

- Television syndication is the sale of content rights to broadcasters
- The Indian television broadcasting segment has multiple genres and movies as a genre is second in terms of viewership after GEC
- The standard practice of the Indian television industry is to purchase forward rights for a period of 5 to 7 years
- There is a one-time fixed fee payment made at the network level for exclusive license to broadcast the content for multiple telecasts

On any given day, an average of 8 movies are shown on a Movie channel. Even considering the repeat telecast of these movies, the broadcaster would need access to a significantly large movie library

Under Penetrated Rural India (TV) (Mn Homes)



Although the number of households with TV viewership in rural area is 31% more than urban area, the penetration is as low as 60%









Source: BARC and Census 2011

²⁷ TV - Choice of **MASSES** & Headroom for Growth



TV will continue to be one of the most popular media consuming platforms

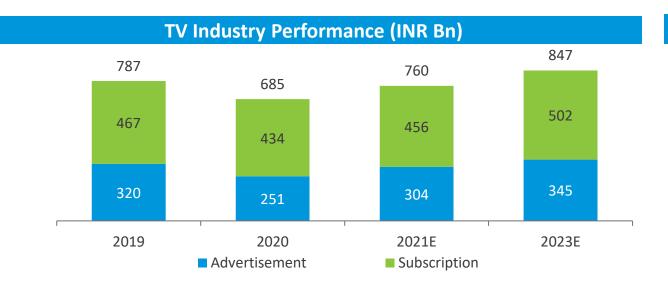
| Segment (INR Bn) | 2019 | 2020 | 2021P | 2023P | CAGR (2020-23P) |
|------------------|-------|-------|-------|-------|--------------------|
| TV | 787 | 685 | 760 | 847 | 7% |
| Digital media | 221 | 235 | 291 | 425 | 22% |
| Print | 296 | 190 | 237 | 258 | 11% |
| Films | 191 | 72 | 153 | 244 | 50% |
| Animations & VFX | 95 | 53 | 74 | 129 | 35% |
| Gaming | 65 | 76 | 99 | 155 | 27% |
| Live Events | 83 | 27 | 53 | 95 | 52% |
| Out of Home | 39 | 16 | 22 | 32 | 26% |
| Radio | 31 | 14 | 23 | 27 | 24% |
| Music | 15 | 15 | 18 | 23 | 15% |
| Total | 1,823 | 1,383 | 1,730 | 2,235 | 17% |



Source: EY

²⁸ TV Industry Performance and Projection





- Television advertising declined by 21.5% in 2020, though ad volumes fell just 3%
- Subscription de-growth of 7% was mainly due to reduction in ARPU and a reduction of two million pay TV homes
- While television households will continue to grow at over 5% till 2025, the growth is expected to be driven by connected TVs which could cross 40 million by 2025 and free television which could cross 50 million, thereby making core television a more massified product

India's Pay TV ARPU is one of the lowest globally

| Countries | Pay TV ARPU pm | Digital ARPU pm | |
|-------------|----------------|-----------------|--|
| US | \$40-80 | \$8-12 | |
| UK | \$25-40 | \$6-12 | |
| Africa | \$15-20 | \$5-8 | |
| Middle East | \$15-20 | \$6-12 | |
| Thailand | \$30-70 | \$6-12 | |
| India | \$2-5 | \$3-8 | |

²⁹ Shemaroo in Traditional Media



Television Syndication

- Shemaroo has a diverse content library which it syndicates to various satellite Channels, cable and terrestrial networks
- Considering the vast and diverse library of Shemaroo, it can be easily assumed that most broadcasting channels would have some content syndicated from Shemaroo at sometime or the other

TV Syndication Platforms Predominantly consists of Hindi films • This includes Movie Channels, Kids Channels, Music Channels, News Satellite Channels etc. **Television** • Enter into exclusive agreements for a film or package of films with a particular group of movie channels for a specified period of time Terrestrial • The company also licenses content for broadcasting on terrestrial television network **Television**

Traditional Media Revenue (INR Mn)



Subscription Based Services

• In partnership with major DTH and Cable operators, Shemaroo operates subscription-based, ad-free content services across various genres like Movies, Devotion, Comedy and Regional

Advertisement led Satellite Channel

- Shemaroo launched a satellite FTA channel named 'Shemaroo MarathiBana' in Dec' 19, targeted to be a prominent leader in the Marathi movie genre
- It launched a satellite FTA GEC channel named 'Shemaroo TV' in May'20, targeted towards HSM market and serving daily entertainment needs of consumers

Digging deeper into the Regional markets





Available on DD Freedish and other

leading cable and DTH operators

- Shemaroo launched its first satellite FTA channel named as 'Shemaroo MarathiBana' in Dec'19 targeting to be a prominent leader in the Marathi movie genre
- The company has over the years built a strong library in the regional space and with the launch of this new channel, it plans to strategically capture a vacuum in the Marathi movie genre
- Aims to be a one-stop destination for Marathi movies and theatre plays
- Focuses on Marathi audiences across Maharashtra and Goa
- Became the No. 4 channel in the Marathi genre within 3 months of launch and has been in the Top 6 consistently since then











Reaching out to the Hindi Speaking Markets



Available on DD Freedish and other leading cable and **DTH** operators

Shemaroo launched its second satellite FTA channel named "Shemaroo TV" in May 2020

Targeted to be a prominent leader in the **Hindi GEC genre**

Shemaroo TV will showcase a perfect mix of originals and iconic shows, which can be consumed for the first-time by a large set of Free-To-Air (FTA) audience


Streaming live on OTT apps such as Tata Sky Mobile, MX Player, ShemarooMe, amongst others











Preloaded Audio Devices



- Launched in FY2020 with seven preloaded devices with devotional content; namely Srimad Bhagavad Gita, Bhakti Bhajan Vani, Amrit Bani, Ibaadat, Ganesh Vani, Krishna Bhajan Vani and Sai Bhajan Vani
- Available on major online retail platforms like Amazon, Flipkart, Nykaa, etc. as well as offline stores like Croma, Crossword, WHSmith, Reliance Digital, etc.
- Currently one of the fastest selling devotional content speakers on Amazon

| Device type | Shrimad Bhagavad Gita | Bhajan Vaani | Bhakti Anand 2.0 | Shri Ganesha Bhajan Vaani | Bhakti Maalai | Amrit Bani | Shri Sai Bhajan Vaani |
|---------------------|---|---|---|--|--|---|--|
| | BHAGAWAD BHAGAWAD | | 35 | DEVELOPMENT STATE OF THE PROPERTY OF THE PROPE | | Shemaroo | Start Safe Polician Venuti Safe aget |
| Content Hours | 80+ | 80+ | 20+ | 16+ | 80+ | 210+ | 18+ |
| Content Offering | Designed to replicate the sacred scripture Shrimad Bhagavad Gita in three languages - Hindi, Sanskrit, and English | Shemaroo Bhajan Vaani offers collection of 1008 Bhajans, Aartis, Jaaps, Mantras, and Stotras | Bhakti Anand 2.0 offers collection of 151 Bhajans, Aartis, Jaaps, Stotras and Mantras | Ganesha Bhajan Vaani offers Lord Ganesha's Bhajans, Aartis, Chants, Mantras & Stotras in two languages – Hindi & Marathi | Bhakti Maalai offers collection of 1008 Tamil devotional songs in high quality sound | Amrit Bani offers more than 700 tracks covering Shri Guru Granth Sahib ji, Sahaj Paath, Kathas, Kirtans, Dharmik Geet and Simrans | Sai Bhajan Vaani offers Sai Baba's devotional songs in two languages – Hindi & Marathi |

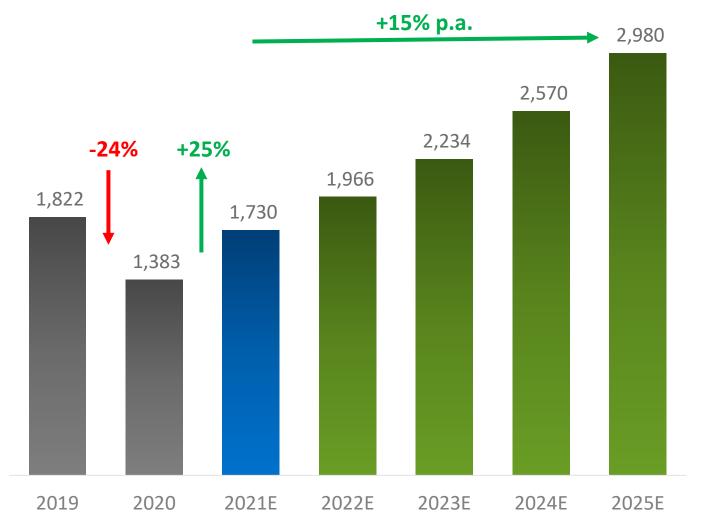
STRATEGY



India's M&E sector will be one of the fastest growing globally in terms of both consumer and advertising spends, reaching ~INR 3 trillion by 2025



India M&E Sector Revenue (in INR Bn)



- The Indian M&E sector is expected to increase at a 15% CAGR to reach INR 2.98 trillion by 2025
- Share of advertising in the total pie
 will be INR 1.15 trillion
- Television will continue to be the largest segment, accounting for a 32% share, followed by Digital at 21%
- Digital ad spends will overtake
 Television ad spends by 2023

Shemaroo' strategy will be to focus on the fastest growing segments within the two largest verticals of M&E i.e., Television and Digital



2021E

2025E

TELEVISION



Subscription

INR 45,600 Crs

<u>Advertising</u>

INR 30,400 Crs

DIGITAL



Subscription

INR 5,700 Crs

<u>Advertising</u>

INR 23,400 Crs

Subscription

INR 55,200 Crs

CAGR (2021-25): 5%

Advertising

INR 39,200 Crs

CAGR (2021-25): 7%

+

3/4ths of the advertising market in 2025

More than

Subscription

INR 12,500 Crs

CAGR (2021-25): 22%

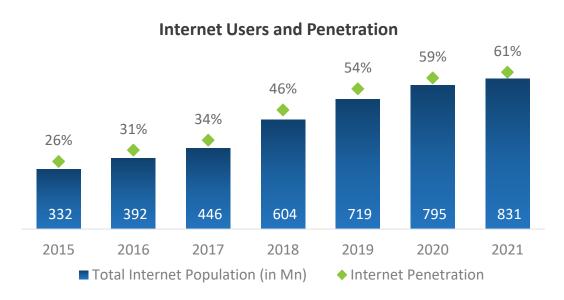
Advertising

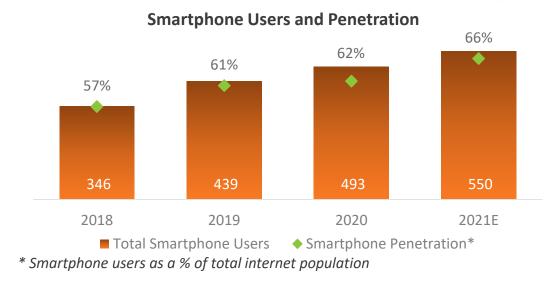
INR 49,500 Crs

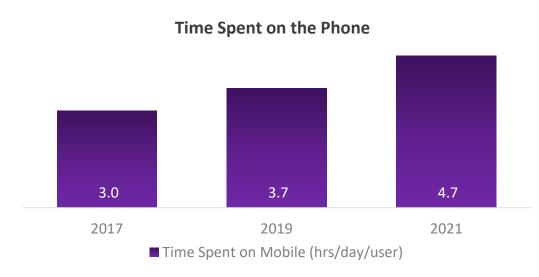
CAGR (2021-25): 21%

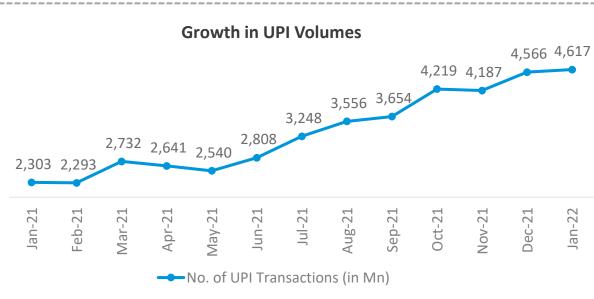
India is establishing itself as a major force in the digital economy on the back of a strong foundation of digital infrastructure and adoption







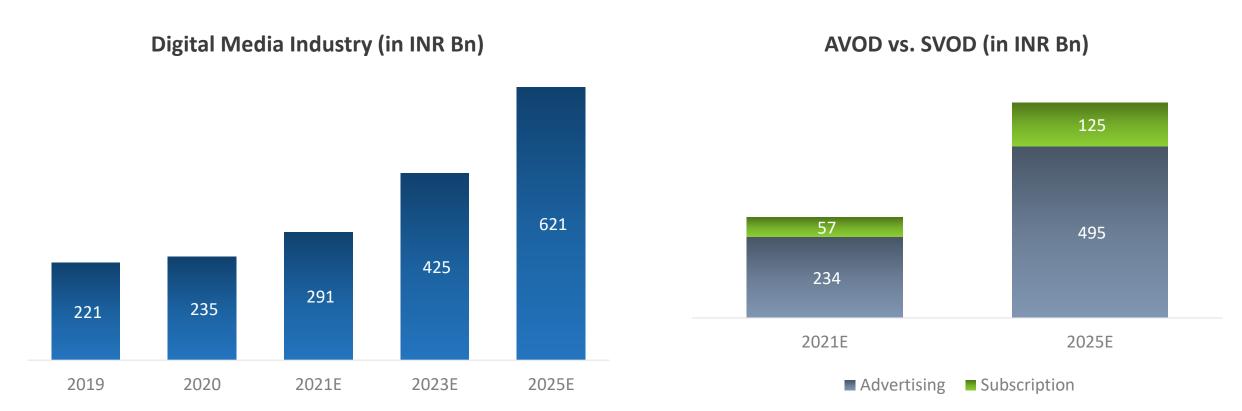




Source: TRAI, Newzoo's Global Mobile Market Report, App Annie, National Payments Corporation of India

Digital media is expected to continue to close the gap with television

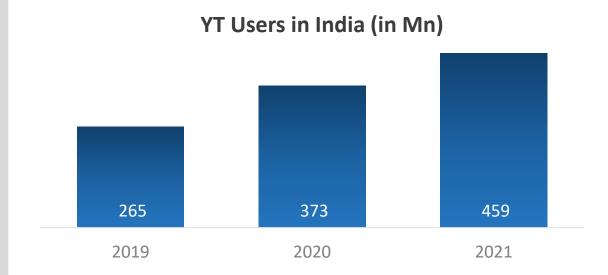




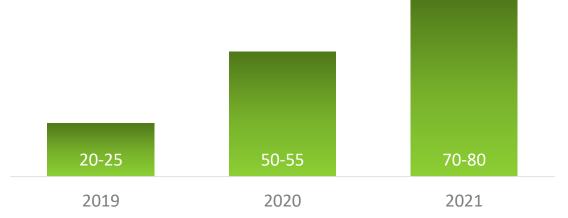
- The digital media industry is estimated to have registered a growth of 24% in 2021 to reach INR 291 Bn; expected to grow at a CAGR of 21% to reach INR 621 Bn by 2025
- Digital advertising and subscription revenues are expected to increase by 21% p.a. and 22% p.a. respectively till 2025
- Digital ad spends are expected to overtake Television ad spends by 2023

Covid-19 has brought about a systemic shift in terms of digital userbase and consumption habits

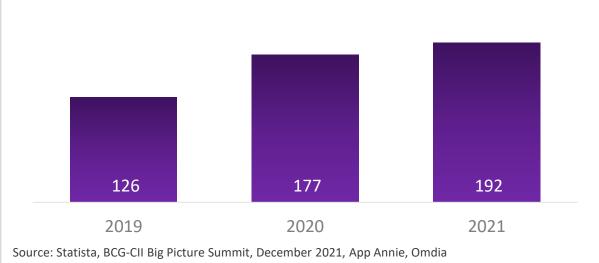




Number of SVOD Subscriptions (in Mn)



Number of Video Streaming Hours (in Bn)



OTT Budgets for Originals





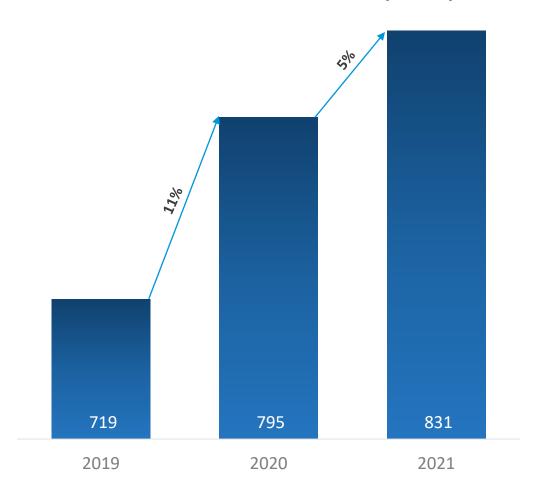
2021

2025

Internet base in most states is larger than the entire population of some developed countries, establishing a clear need for content in local languages



Total Internet Subscriber Base (in Mn)



| | Internet Subscribers | 3 Yr Growth |
|---------|-----------------------------|-------------|
| UP | 106.38 Mn | 61% |
| Bihar | 57.93 Mn | 77% |
| Gujarat | 51.32 Mn | 43% |
| Punjab | 27.85 Mn | 32% |

Shemaroo will follow a three-pronged strategy for growing its digital business



1 Growth in revenue on AVOD platforms



Pursue regional and targeted segments on SMe platform

Partnering with mainstream digital platforms for their content needs

Why will Broadcasting continue to thrive in India?



Largest Media Vehicle

32% of Media Industry Revenue in 2025

34% of the Advertising Pie in 2025

66% of the Video Advertising Pie in 2025

Headroom for Growth 300 Mn 210 Mn Rise in rural and middle class income, benefits of village electrifications and drop in TV prices to drive further TV adoption

Consumption **Remains Strong** ~Hours of Consumption Per Day 3.0 2018 2021 ■ Radio Print ■ Digital Video ■ Television While, Covid-19 led to a surge in consumption across

While, Covid-19 led to a surge in consumption across digital screens and platforms, the TV consumption still remained strong

Price Arbitrage vs. Digital

| | Pay TV ARPU p.m. | Digital ARPU p.m. |
|-------------|---------------------|----------------------|
| USA | \$40-80 | \$8-12 |
| UK | \$25-40 | \$6-12 |
| Africa | \$15-20 | \$5-8 |
| Middle East | \$15-20 | \$5-12 |
| India | \$2-5 | \$3-8 |

TV continues to be THE MOST ECONOMICAL source of entertainment with viewers being spoilt for CHOICE at a low price point

Most Suitable Vehicle for Brand Creation

- Highest share of screen time
- Better recall
- Trusted medium
- Maximum reach
- Easily measured

Broadcasting will continue to be the largest segment within the M&E sector





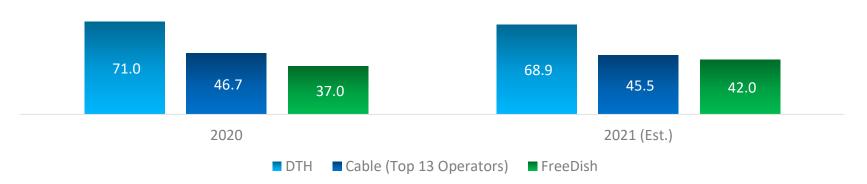
- The broadcasting industry in 2021 is estimated to be almost at the 2019 levels, growing by 11% to INR 760 Bn; expected to increase at a CAGR of 6% to reach INR 944 Bn by 2025
- The Ad volumes in 2021 were way past the 2019 levels, with Q4 2021 registering the highest volumes for a quarter since 2019

The migration to FreeDish will continue with more channels and better content offerings



1 Slowdown in Pay TV base and increase in FreeDish base





- 2 Further migration to FreeDish and addition of TV dark households (currently at 90 Mn) primarily to FreeDish
- Impact of NTO 2.0 likely to increase cable bills for consumers as broadcasters are likely to keep their flagship channels outside of the bouquet
- 4 Advertiser interest in the FTA audience
 - FTA is estimated to contribute ~15-20% to the overall TV Adex pie
 - While FMCG still remains the largest category, more categories like healthcare, education, telecom, etc. have started spending considerably

Source: TRAI, BCG-CII Big Picture Summit, December 2021

Shemaroo aims to build a platform for brands to target the growing FTA audience by addressing the current gaps in content offerings

Shemaroo strategy will be to expand its footprint in the Broadcasting space





Rationale

- Tap into a large advertising revenue space
- Strong brand equity and consumer connect
- Television is a gateway to a stronger and more scalable digital future
 - Availability of captive media for promotion
 - Content synergies across TV and Digital

Principles for Investing

- ROI focussed
- Look for allied revenue opportunities
- Prudent investment approach for managing cash flows

FINANCIALS



Consolidated Income Statement (Ind-As)



| Particulars (INR Mn) | FY19 | FY20 | FY21 | 9M-FY22 |
|--|--------|--------|---------|---------|
| Revenue from Operations | 5,678 | 5,131 | 3,111 | 2,878 |
| Total Expenses | 4,100 | 4,363 | 2,986 | 2,607 |
| EBITDA | 1,578 | 768 | 126 | 271 |
| EBITDA Margin (%) | 27.79% | 14.97% | 4.04% | 9.42% |
| Other Income | 18 | 30 | 10 | 7 |
| Depreciation | 56 | 75 | 73 | 51 |
| Finance Cost | 256 | 244 | 284 | 199 |
| Exceptional Items | - | (62) | - | - |
| PBT | 1,284 | 417 | (221) | 28 |
| Tax | 457 | 113 | (2) | (5) |
| PAT | 827 | 304 | (219) | 33 |
| Minority Interest & Share of profit/ (loss) in associate company | 3 | (3) | 4 | (1) |
| PAT after adjustments | 830 | 301 | (215) | 32 |
| PAT Margin (%) | 14.62% | 5.87% | (6.91)% | 1.12% |
| Comprehensive Income | 3 | 7 | 9 | (0) |
| Total Profit including Comprehensive Income (Net of tax) | 833 | 309 | (205) | 32 |
| EPS (INR) (not annualised) | 30.52 | 11.09 | (7.90) | 1.18 |

Consolidated Balance Sheet (Ind-As)

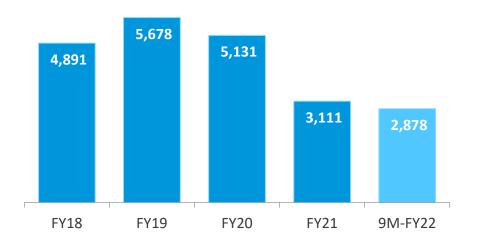


| Equity and Liabilities (INR Mn) | FY21 | H1-FY22 |
|---------------------------------|-------|---------|
| Shareholders Fund | | |
| Share Capital | 272 | 272 |
| Other Equity | 5,491 | 5,504 |
| Total Equity | 5,763 | 5,776 |
| Non controlling interest | (45) | (44) |
| Non Current Liabilities | | |
| Long Term borrowings | 174 | 129 |
| Lease Liability | 1 | 1 |
| Deferred tax liabilities (Net) | 18 | 11 |
| Long tem provisions | 11 | 22 |
| Total Non-Current Liabilities | 204 | 164 |
| Current Liabilities | | |
| Short Term Borrowings | 2,451 | 2,271 |
| Trades payables | 252 | 451 |
| Other Financial Liabilities | 76 | 90 |
| Lease Liability | 9 | 5 |
| Other Current Liabilities | 32 | 48 |
| Short Term Provisions | 22 | 12 |
| Current Tax Liabilities (Net) | - | - |
| Total Current Liabilities | 2,843 | 2,877 |
| Total | 8,765 | 8,772 |

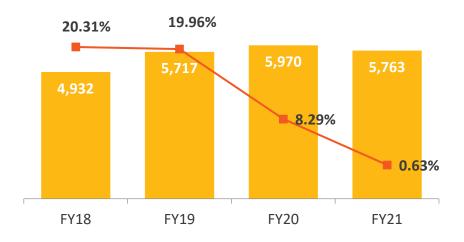
| Assets (INR Mn) | FY21 | H1-FY22 |
|-------------------------------------|-------|---------|
| Non Current Assets | | |
| Fixed Assets | | |
| Property, Plant & Equipment | 255 | 234 |
| Intangible assets | 9 | 7 |
| Intangible assets under development | - | - |
| Right of use assets | 9 | 5 |
| Investments | 25 | 25 |
| Long Term Loan and Advances | 4 | 8 |
| Other Financial Assets | 2 | 2 |
| Other Non Current Assets | 19 | 11 |
| Total Non-Current Assets | 324 | 293 |
| Current Assets | | |
| Inventories | 7,303 | 7,064 |
| Trade Receivables | 547 | 622 |
| Cash and Cash Equivalents | 8 | 11 |
| Other Bank Balances | 65 | 65 |
| Short Term loan and advances | 2 | 1 |
| Current Tax Assets (Net) | 245 | 345 |
| Other Current Assets | 271 | 372 |
| Total Current Assets | 8,442 | 8,479 |
| Total | 8,765 | 8,772 |

Historical Consolidated Financial Charts

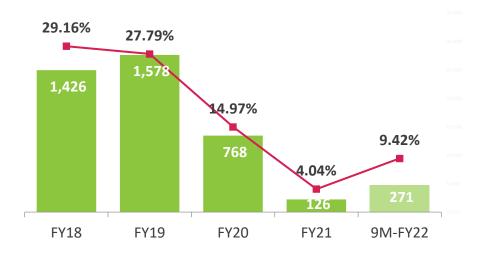
Operational Revenue* (INR Mn)



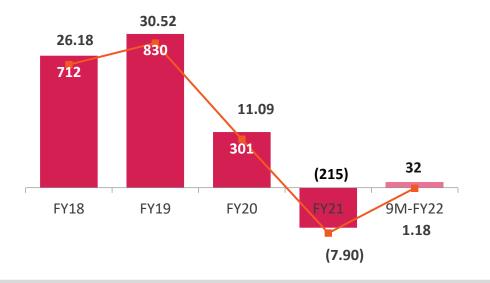
Net Worth (INR Mn) and ROCE (%)



EBITDA (INR Mn) and EBITDA Margin (%)

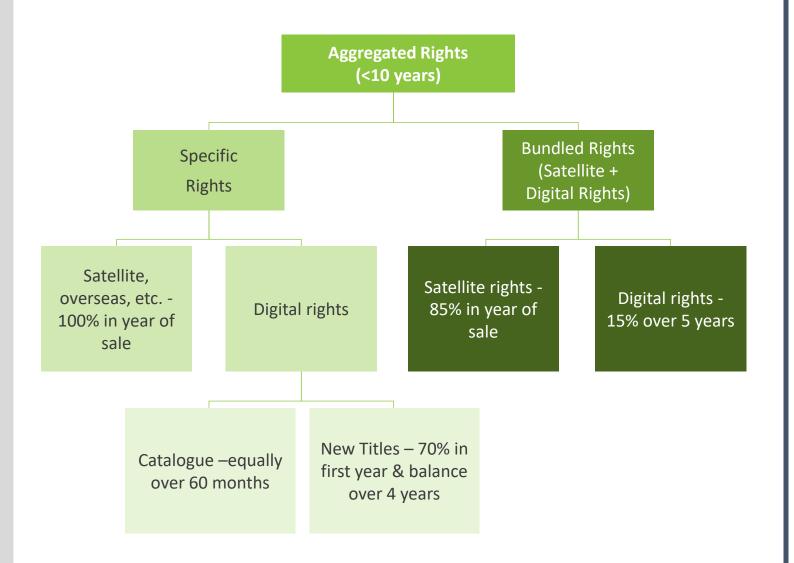


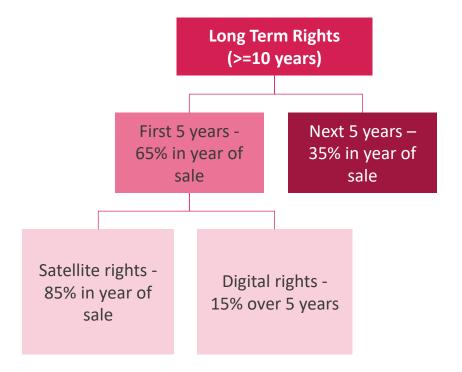
PAT (INR Mn) and EPS (INR)



Rights Accounting Policy – Charge To P&L







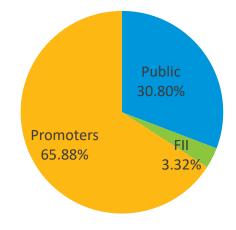
50 Capital Market Data





| Price Data (As of 31st December, 2021) | INR |
|--|--------------|
| Face Value | 10.00 |
| Market Price | 126.20 |
| 52 Week H/L | 181.00/63.25 |
| Market Cap (INR Mn) | 3,430.39 |
| Equity Shares Outstanding (Mn) | 27.20 |
| 1 Year Avg. Trading Volume ('000) | 154.80 |

Shareholding Pattern as on 31st December, 2021



Disclaimer



Shemaroo Entertainment Limited

No representation or warranty, express or implied, is made as to, and no reliance should be placed on, the fairness, accuracy, completeness or correctness of the information or opinions contained in this presentation. Such information and opinions are in all events not current after the date of this presentation. Certain statements made in this presentation may not be based on historical information or facts and may be "forward looking statements" based on the currently held beliefs and assumptions of the management of Shemaroo Entertainment Limited ("Company" or "Shemaroo"), which are expressed in good faith and in their opinion reasonable, including those relating to the Company's general business plans and strategy, its future financial condition and growth prospects and future developments in its industry and its competitive and regulatory environment.

Forward-looking statements involve known and unknown risks, uncertainties and other factors, which may cause the actual results, financial condition, performance or achievements of the Company or industry results to differ materially from the results, financial condition, performance or achievements expressed or implied by such forward-looking statements, including future changes or developments in the Company's business, its competitive environment and political, economic, legal and social conditions. Further, past performance is not necessarily indicative of future results. Given these risks, uncertainties and other factors, viewers of this presentation are cautioned not to place undue reliance on these forward-looking statements. The Company disclaims any obligation to update these forward-looking statements to reflect future events or developments.

This presentation is for general information purposes only, without regard to any specific objectives, financial situations or informational needs of any particular person. This presentation does not constitute an offer or invitation to purchase or subscribe for any securities in any jurisdiction, including the United States. No part of it should form the basis of or be relied upon in connection with any investment decision or any contract or commitment to purchase or subscribe for any securities. None of our securities may be offered or sold in the United States, without registration under the U.S. Securities Act of 1933, as amended, or pursuant to an exemption from registration there from.

This presentation is confidential and may not be copied or disseminated, in whole or in part, and in any manner.

Valorem Advisors Disclaimer:

Valorem Advisors is an Independent Investor Relations Management Service company. This Presentation has been prepared by Valorem Advisors based on information and data which the Company considers reliable, but Valorem Advisors and the Company makes no representation or warranty, express or implied, whatsoever, and no reliance shall be placed on, the truth, accuracy, completeness, fairness and reasonableness of the contents of this Presentation. This Presentation may not be all inclusive and may not contain all of the information that you may consider material. Any liability in respect of the contents of, or any omission from, this Presentation is expressly excluded. Valorem Advisors also hereby certifies that the directors or employees of Valorem Advisors do not own any stock in personal or company capacity of the Company under review.

For further information please contact our Investor Relations Representative:



Mr. Anuj Sonpal Valorem Advisors

Tel: +91-22-4903-9500

Email: shemaroo@valoremadvisors.com

Investor Kit Link: www.valoremadvisors.com/shemaroo

THANK YOU

