Schaeffler India Limited ■Pune • Maharashtra

**BSE Limited**Phiroze Jeejeebhoy Towers,
Dalal Street,
Mumbai-400001

Company Code: 505790

**National Stock Exchange of India Limited** 

Exchange Plaza, C - 1, Block G, Bandra-Kurla Complex, Bandra (E), Mumbai-400051

**Company Code: SCHAEFFLER** 

27/04/2022

**Sub: Investor Presentation** 

Dear Sirs,

Phone: +912068198464

Pursuant to Regulation 30 of the Securities and Exchange Board of India (Listing Obligations and Disclosure Requirements) Regulations, 2015, we enclose herewith Investor Presentation on Financial Results of the Company for the quarter ended March 31, 2022.

Kindly take the same on your record.

Thanking you.

Yours faithfully,

For Schaeffler India Limited

Ashish Tiwari,

VP - Legal & Company Secretary

Encl.: As above





# Schaeffler India Limited Investor Presentation – Q1 2022

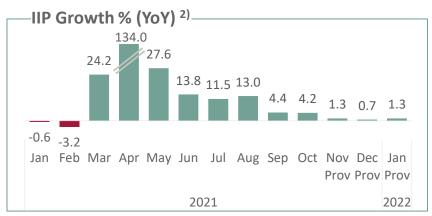
April 27, 2022

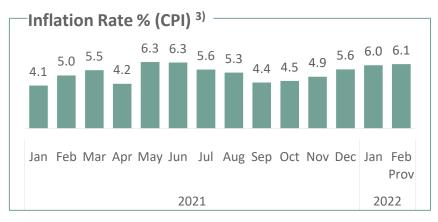
- Economy & Industry
- Business Highlights Q1 2022
- Financial Highlights Q1 2022

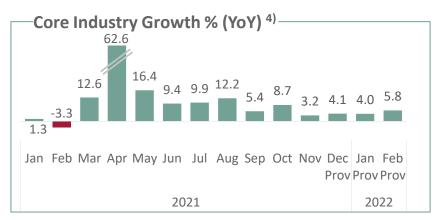
- Economy & Industry
- 2 Business Highlights Q1 2022
- Financial Highlights Q1 2022

# **Economy | Growth moderates but strong economic fundamentals in place**









#### **Key comments**

- For 2021, GDP is expected to grow by 8.1%
- IIP growth in FY22 Apr-Jan is registered at 13.7% compared to degrowth of 12.0% over the same period last year
- Global events causing inflationary pressure and disruptions in the supply chain

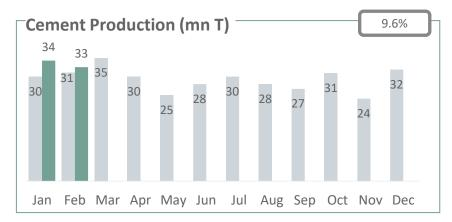
Note: Data is reinstated every quarter as per final reports released by Authorities

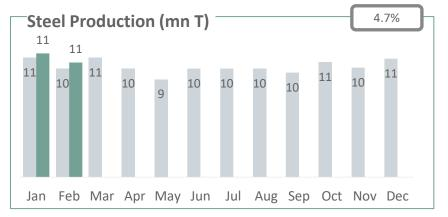
#### Source of data:

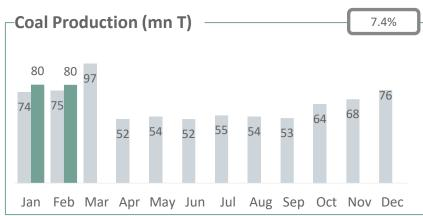
- Ministry of Statistics GDP at constant prices 2011-12 series: Data representation as per calendar year in above chart
- 2) Ministry of Statistics IIP 2011-12 series
- 3) Reserve Bank of India 2012 indexed to 100
- Office of Economic Advisor

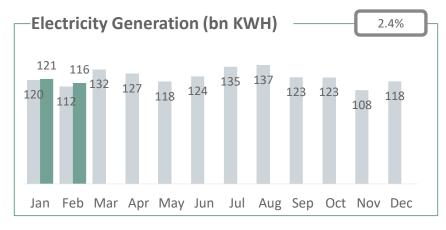
# **Core sector performance | Infrastructure push to keep growth story intact**











#### **Key comments**

Overall core sector performance for FY'22 YTD Feb'22 is 11.0% compared to degrowth of 8.1% over the same period last year

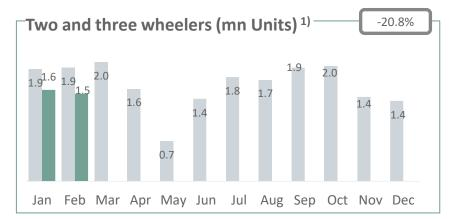
# Sector weightage within eight core sectors

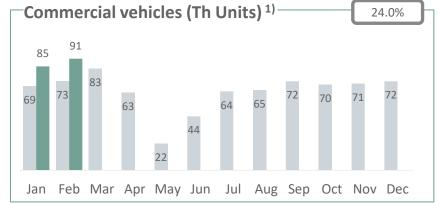
Sector	% weight		
Cement	5.4%		
Steel	17.9%		
Coal	10.3%		
Electricity	19.9%		

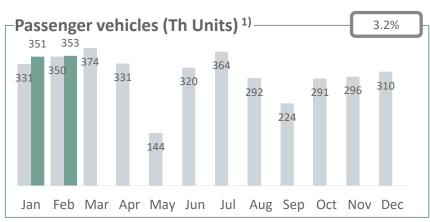
Source of core sectors data: Office of Economic Advisor

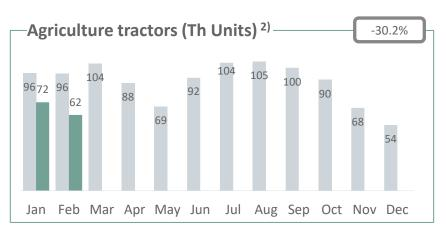
# Automotive production | 2Ws and Tractors slow, but CV maintains the growth momentum











#### **Key comments**

- Stress in the rural and semiurban economy is causing degrowth in TWs<sup>3)</sup>
- CVs<sup>3)</sup> grew on account of strong infrastructure push & fleet upgrades
- Semi-conductor shortage hampers production ramp-up for PVs<sup>3)</sup>
- Tractor sales impacted by late monsoon - delayed harvest of Kharif crops impacting rural cash flows and the high base effect of last year

Source of data:

<sup>3)</sup> TW - Two-wheelers, CV - Commercial Vehicles, PV - Passenger Vehicles

<sup>1)</sup> SIAM : Society of Indian Automobile Manufacturers

<sup>&</sup>lt;sup>2)</sup> TMA: Tractor Manufacturers Association

- Economy & Industry
- 2 Business Highlights Q1 2022
- Financial Highlights Q1 2022



# Q1 2022 | Consistent performance

#### **Key Messages**



Consistent improvement in performance aided by improved mix and sustained countermeasures



Continued wins in both Automotive and Industrial businesses



Schaeffler India approved for PLI scheme (Component Champion Incentive Scheme)



Customer recognitions for Sustainability and Quality, Integrated Annual Report with enhanced disclosures



Headwinds due to geopolitical situations and increasing inflation

Sales growth

19.0% vs Q1'21

2.9% vs Q4'21

**15,675** mn INR

**EBIT** margin

16.6% Q1'22

13.0% Q1'21

2,602 mn INR

PAT margin

13.2% Q1'22

10.6% Q1'21

**2,071** mn INR

FCF

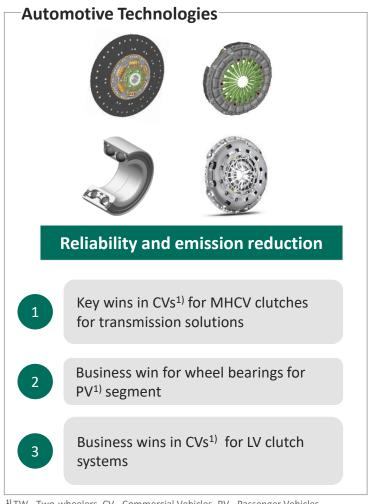
-111.3% vs Q1'21

-111.2% vs Q4'21

**-208** mn INR



# Q1 Business developments | Key business wins



<sup>-</sup>Automotive Aftermarket **Increased market coverage** Introduction of wipers for PV<sup>1)</sup> segment Business wins for the FEAD/ Timing Kit for PV<sup>1)</sup> segment Diversification and penetration through range extension

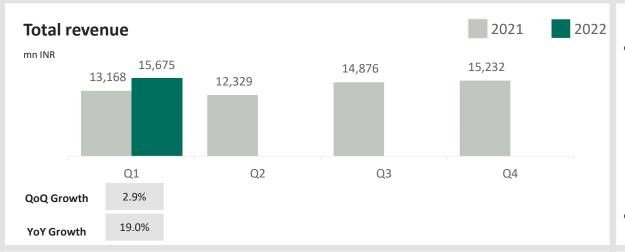


<sup>&</sup>lt;sup>1)</sup> TW - Two-wheelers, CV - Commercial Vehicles, PV - Passenger Vehicles

- 1 Economy & Industry
- 2 Business Highlights Q1 2022
- Financial Highlights Q1 2022



# **Revenue from operations | Sustained performance**

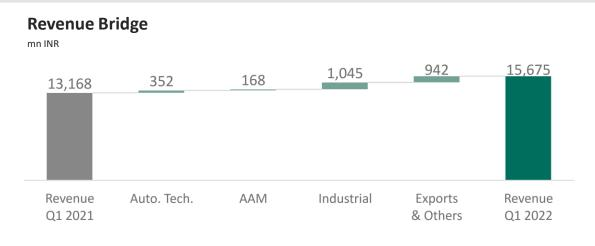


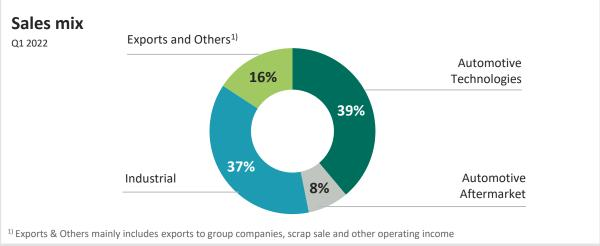
#### **Key aspects**

Consistent growth on a YoY basis across all businesses

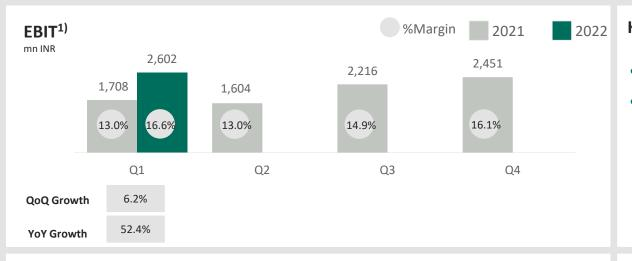
Growth	Q1 2022 vs Q1 2021		
Automotive Technologies	6.1%		
Automotive Aftermarket	15.5%		
Industrial	21.7%		
Exports & others	61.4%		

• Exports continue to grow



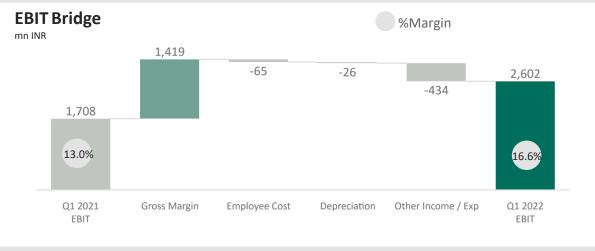


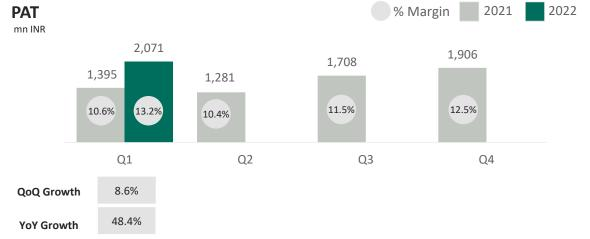
# **Earnings Quality | Improved margins**



#### **Key aspects**

- Significant YoY revenue growth across all businesses
- Consistently improving business mix coupled with sustained countermeasures

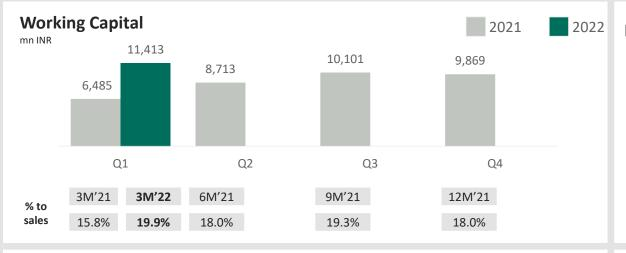




<sup>&</sup>lt;sup>1)</sup> EBIT is before interest income (net) 169.9 mn INR Q1 '22 (152.1 mn INR Q1'21)

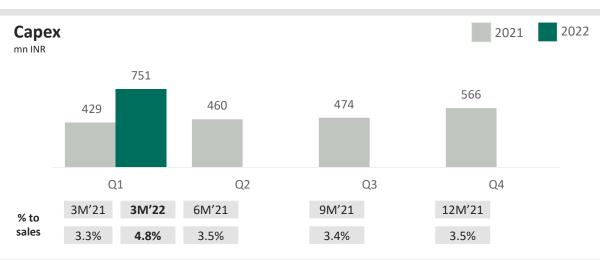
April 27, 2022 Schaeffler India Limited | Q1 2022 Investor Presentation

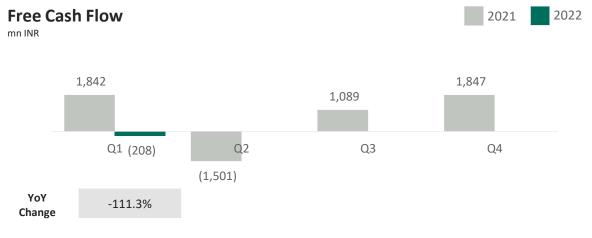
# Working capital, Capex | Focus remains



#### **Key aspects**

- Higher working capital mainly due to inventory increases to improve on service levels
- On track with our capex strategy, 4.8% of sales in Q1'22
- Focus remains on free cash flow generation





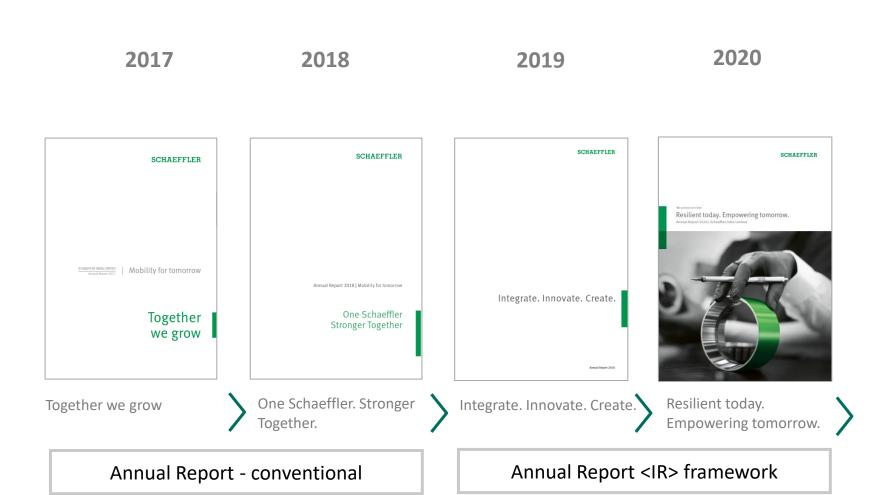
# **Performance Indicators**

	Unit	Q1 2022	Q4 2021	Q1 2021	12M 2021	12M 2020
Revenue	mn INR	15,675	15,232	13,168	55,605	37,619
Revenue growth (YoY)	%	19.0%	19.6%	41.8%	47.8%	-13.7%
Revenue growth (QoQ)	%	2.9%	2.4%	3.4%		
EBITDA	mn INR	3,107	2,962	2,186	9,950	5,402
EBITDA Margin	%	19.8%	19.4%	16.6%	17.9%	14.4%
EBIT <sup>1)</sup>	mn INR	2,602	2,451	1,708	7,979	3,462
EBIT Margin	%	16.6%	16.1%	13.0%	14.3%	9.2%
EBT	mn INR	2,772	2,569	1,860	8,431	3,972
EBT Margin	%	17.7%	16.9%	14.1%	15.2%	10.6%
PAT	mn INR	2,071	1,906	1,395	6,291	2,910
PAT Margin	%	13.2%	12.5%	10.6%	11.3%	7.7%
Capex <sup>2)</sup>	mn INR	751	566	429	1,929	2,126
FCF	mn INR	(208)	1,849	1,842	3,277	4,572

<sup>1)</sup> EBIT is before interest income (net) 169.9 mn INR Q1 '22 (152.1 mn INR Q1'21) 2) Capex includes CWIP April 27, 2022 Schaeffler India Limited | Q1 2022 Investor Presentation

# **Integrated Annual Report | Enhanced disclosures**

2021





Leading ahead

**Integrated Annual Report** 

# **In Summary**


- 1 Portfolio extension and key business wins contributed positively
- Improved business mix and continued focus on deployed countermeasures helped deliver resilient performance
- Investing in capacities and enhancing competencies
  Focus on capital management remains
- Q1'22 started well, treading cautiously for external challenges as we move ahead

>

Committed to sustaining performance while creating long-term sustainable value for our stakeholders

3 Financial Highlights Q1 2022 SCHAEFFLER

# Thank you for your attention





#### **Disclaimer**

The information contained in this presentation is provided by Schaeffler India Limited ("the Company"), to you solely for your reference. This document is being given solely for your information and for your use and may not be retained by you and neither this presentation nor any part thereof may be (i) used or relied upon by any other party or for any other purpose; (ii) copied, photocopied, duplicated or otherwise reproduced in any form or by any means; or (iii) re-circulated, redistributed, passed on, published in any media, website or otherwise disseminated, to any other person, in any form or manner, in part or as a whole, without the prior written consent of the Company. This presentation does not purport to be a complete description of the market conditions or developments referred to in the material.

This presentation contains forward-looking statements. The words "anticipate", "assume", "believe", "estimate", "expect", "intend", "may", "plan", "project", "should" and similar expressions are used to identify forward-looking statements. Forward-looking statements are statements that are not historical facts; they include statements about Schaeffler Group's beliefs and expectations and the assumptions underlying them. These statements are based on plans, estimates and projections as they are currently available to the management of Schaeffler AG. Forward-looking statements therefore speak only as of the date they are made, and Schaeffler Group undertakes no obligation to update any of them in light of new information or future events.

By their very nature, forward-looking statements involve risks and uncertainties. These statements are based on Schaeffler AG management's current expectations and are subject to a number of factors and uncertainties that could cause actual results to differ materially from those described in the forward-looking statements. Actual results may differ from those set forth in the forward-looking statements as a result of various factors (including, but not limited to, future global economic conditions, changed market conditions affecting the automotive industry, intense competition in the markets in which we operate and costs of compliance with applicable laws, regulations and standards, diverse political, legal, economic and other conditions affecting our markets, and other factors beyond our control).

This presentation is intended to provide a general overview of Schaeffler Group's business and does not purport to deal with all aspects and details regarding Schaeffler Group. Accordingly, neither Schaeffler Group nor any of its directors, officers, employees or advisers nor any other person makes any representation or warranty, express or implied, as to, and accordingly no reliance should be placed on, the accuracy or completeness of the information contained in the presentation or of the views given or implied. Neither Schaeffler Group nor any of its directors, officers, employees or advisors nor any other person shall have any liability whatsoever for any errors or omissions or any loss howsoever arising, directly or indirectly, from any use of this information or its contents or otherwise arising in connection therewith.

The material contained in this presentation reflects current legislation and the business and financial affairs of Schaeffler Group which are subject to change