

August 9, 2023

DCS-CRD	Listing Compliance
BSE Limited	National Stock Exchange of India Ltd.
First Floor, New Trade Wing	Exchange Plaza, 5th Floor
Rotunda Building,	Plot No. C/1, 'G' Block
Phiroze Jeejeebhoy Towers	Bandra- Kurla Complex
Dalal Street, Fort, Mumbai 400 023	Bandra East, Mumbai 400 051
Stock Code: 533229	Stock Code: BAJAJCON
Dalal Street, Fort, Mumbai 400 023	Bandra East, Mumbai 400 051

Dear Sirs/Madam,

#### **Sub: Investor Presentation**

Please find enclosed a copy of Investor Presentation for the first quarter ended June 30, 2023.

The same may please be taken on record and suitably disseminated to all concerned.

Thanking you,

Yours Sincerely, For Bajaj Consumer Care Limited

Vivek Mishra Head (Legal) & Company Secretary Membership No.: A21901

Encl: as above





# INVESTOR PRESENTATION Q1 FY24 August 09, 2023



# Index



- **1. Executive Summary**
- 2. Hair Oil Market
- 3. Business Highlights
- 4. Financials



# **Executive Summary - Consolidated**

### <u>Topline</u>

- Value growth of 7.8% YoY; 7.9% QoQ
- Volume growth ahead of value growth
- NPDs grew by 23.2% sequentially

### **Gross Margins**

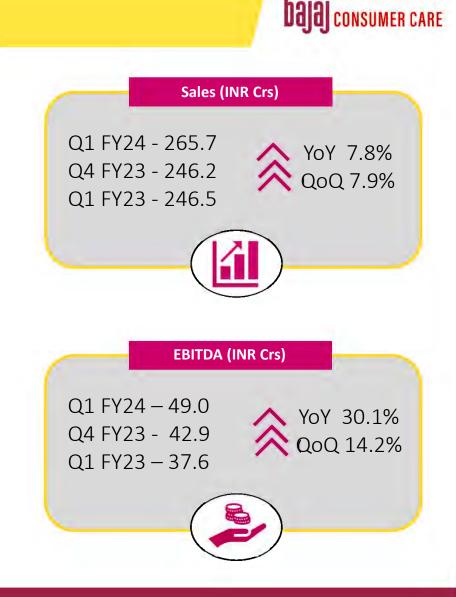
- Q1 FY24 54.7%
- Sequential improvement over Q4 FY23 by 60 bps

## EBITDA

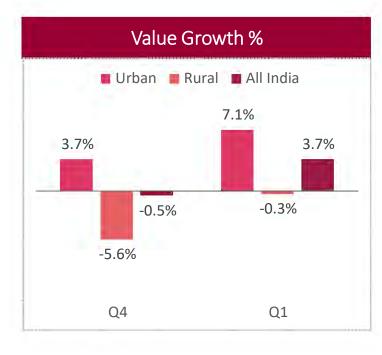
- Q1 FY24 at INR 49.0 crores higher by 30.1%
- Margin at 18.4%; Improvement of 310 bps on YoY basis
- Sequential improvement in margins by 100 bps

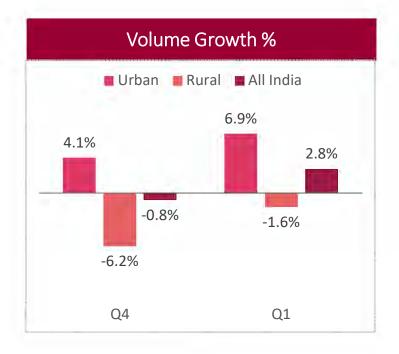
## PAT

- Q1 FY24 at INR 46.2 crores; growth of 36.4 % on YoY basis
- Margin at 17.4%; improved by 370 bps on YoY basis



# Hair Oil Market Growth





 Hair Oil market sees a value & volume growth in Q1FY24 after 8 quarters

**DAJAJ** CONSUMER CARE

 This is contributed by Urban continuing to grow and Rural recovering

#### INVESTOR PRESENTATION |Q1 FY24 | BAJAJ CONSUMER CARE LIMITED

Source: Nielsen Retail Audit Report, June 2023, All India

1

**bajaj** consumer care

# **BUSINESS HIGHLIGHTS**

INVESTOR PRESENTATION |Q1 FY24 | BAJAJ CONSUMER CARE LIMITED

# **Brand Performance Highlights**



Value growth of 9% YoY and 6% QoQ



- Topline grew by 23% QoQ in Q1 FY24
- Bajaj 100% Pure Henna and two variants of NOMARKS Face Serums launched

**Dajaj** consumer care

# **Channel Performance Highlights**

# **DAJAJ** CONSUMER CARE

## **General Trade**



- Topline flat YoY; sequentially grew by mid single digit
- Urban continues to register a strong growth of high single digit on YoY and sequential basis
- Rural sales sees a recovery, growth of high single digit on sequential basis

# **Organised Trade \***



- Registered growth of 38% YoY
- Modern Trade grew by 34% YoY
- E-Commerce registered a growth of 55% YoY

\* Organised Trade includes Modern Trade + E Commerce + CSD & CPC and Institutional sales

## **International Business**



- On a consolidated basis, IB grew by 42% YoY and 32% sequentially
- Middle East & Africa grew by 23% with new partner appointment in Saudi Arabia and new launches in UAE
- Rest of World (RoW) grew by 77% with opening of two new geographies
- Bangladesh local operations scaling up as per plan

# **ADHO Review**

- Registered strong growth of 9% in Q1. Highest ever quarter
- Sales growth was well distributed across packs in Q1

#### Q1 FY24 Key Actions

- Strong Media presence across the quarter
  - o HSM SOV of 17% vs 15% LY
  - o High Digital presence. Close to 20% spends now on Digital media
  - o TV & Social media campaign with New Brand Ambassador, Kiara Advani
  - Al tools used for the first time in Hair Oils to create visuals promoting brand features
- Improved Visibility with Sustained Investment on E-Commerce Platforms



# **ADHO Digital Marketing**

# **bajaj** consumer care

# Community Marketing

যালো বন্ধুরা, কয়েকদিন আগেই জেমাদের বলেছিলাম যেয়ার কলার করে প্রশার কেয়ার না করে চুল এক্সেন্সার ত্যামেন্দ্র বয় গেছে।তাই (baja jainond drops hair oi) এর হাপরে জেমাদের কলে সোজেল চেয়েলিশা জেমাদের এলে জলো জানো নিউঠি দেখে জেমি ইউজ করেছিলা। হেয়ার প্রাণকে baja almond drops bair oil মিলিয়ে ইউজ করেছি বিশ্বাস করবে না বন্ধুরা, এদ্বন্দ পার্থক্য আমি নিয়ে কুরতে পারহি জনেকটা সক্ষই স্থা সিষ্ঠি য়ে গৈছে। ক্লে বেন্দান বুক বেদ্বা আমা মুখ্য প্রাণ প্রেজ জেমা সিউঠি জ্যার আমালেয়ে যে যে জোনে ক্লো কেয়া নিয়ে কুরতে না বন্ধুরা, এদ্বন্দ পার্থক্য আমি নিয়ে কুরতে সিউঠি জ্যার আমান্ডের গুণ আছে। আমন্ড তো ফ্লিন, দুল, মেলাধের জনে সবসমাহার বেন্টা Ihank you.






- 1.3 cr women reached out in 348 online communities
- Chatter on Almond as an Ingredient improved from 23% in Mar to 89% in June
- Brand SOV moved up from 49% to 67% from Apr to June


# Influencer Marketing



- 38 lac people reached out with 70 influencers in Dermats, Nutritionist & Lifestyle Category
- ~78% uplift seen in Glance views on Amazon
- 7+ lac views on Quora with 3.5 lac reach & 10K organic reads on blogs published

# Al Re-Imagined Bajaj Almond Drops – Our First ever Al Creative is Live





https://indiantelevision.com/mam/media-and-advertising/ad-campaigns/bajaj-almond-drops-steers-t...

# I INDIANtelevision Transition Bajaj Almond Drops steers the hair care industry into the Al era

Harnessing AI to paint a new picture of almond drops nourishment for hair & skin. 21.J.4, 2022-12:24 PM IST | By indameterial com Team



Mumba: Adding an innovative twist to the narrative of almond nour shment, Bejaj Almond Drops has emerged as the pioneer in the hair care category, fusing the power of Al with creativity and mesmerin ng creatives.

**Dajaj** consumer care

In an artistic blend of tech and tradition, Bajaj Almond Drops presents three vibrant Al-created visuals depicting the nour in gpower of Bajaj Almond Drops. Each mage breathes life into the brand's mantra of Bajaj Almond Drops being a #SuperFoodForSuperYou.

The first image unfurls a stunning depiction of shiny, smooth hall showcasing the nourishing potency of the Bajaj Almond Drops Hair Oi

The second image depicts a story of skin, showing the softness achievable with Bajaj Almond Drops Moisturising Soap.

The third image lights up with a

glowing face, a testament to the radiant effects of Bajaj Almond Drops offerings.

With this bold move, Bajaj Almond Drops transforms itself into Super Food For Super You while leading the charge in digital creativity within the heir care category.

INVESTOR PRESENTATION |Q1 FY24 | BAJAJ CONSUMER CARE LIMITED

# **Almond Drops Extensions**

- AD Extensions supported in Q1 with E-Com visibility spends
- 2 new specific SKUs of AD Soaps planned for launch in Q2 for MT and E-Commerce. These SKU's will enable us to promote aggressively in OT
- AD Serum extended into select MT chains and gains traction in these outlets





# **DAJAJ** CONSUMER CARE

# **Coconut and Amla Portfolio**

- Consumer offtake and distribution buildup has been scaling up well
- Supported with TV Media in Maharashtra and Digital in key HSM

- Amla Portfolio managed to grew by double digit over Q4 FY23 as HSM rebounded
- Small packs are being activated in select States from June onwards







## Q1 FY24 Launch: Bajaj 100% Pure Henna

- 100% Pure Henna Powder with higher Lawsone content than Leading brands
- Usage: Hands, Feet and Hair

#### **Features & Benefits**

- 100% Pure
- 100% Natural colour
- Chemical free colour
- Higher lawsone content
- $\circ$  No synthetic dyes
- o Conditions Hair
- Priced at Parity to leading National Brands



**Dajaj** consumer care

# Q1 FY24 Launch NOMARKS: Extending Into Face Serums

Pore Clearing Face Serun 2% SALLCYLIC AC Winnexs Heips Undog Port Winnexs Weige Undog Port Winnexs W Winnexs W Winnexs Winnexs W Winnexs Winnexs Winnexs Winnexs Winnexs Winnexs Winne



Variants	2% Salicylic Acid	10% Niacinamide		
	- Reduces Acne	- Helps control oil		
Benefits	- Reduces blackheads	- Aids pore size reduction		
	<ul> <li>Helps unclog pores</li> </ul>	- Reduces pigmentation		

 Entry into Face serums category with products directed towards blemish removal which overlaps with NOMARKS' core benefit

**Daia** consumer care

- These will be marketed based on trending ingredients known for their efficacy
- Launched in Ecommerce with listings on Amazon, Flipkart and Nykaa in the launch phase

Strategic Pillars – On course to achieve robust Growth (

- ADHO gains momentum, registered strong growth across all channels and all packs in Q1 FY24, for the second quarter in succession
- Coconut and Amla Portfolio continue to scale up as planned, *increase in market share on YoY* and Sequential basis respectively
- Bajaj Almond Drops Extensions supported by robust visibility on digital platforms, *further launches on track in the ensuing quarters*
- Launch of Bajaj 100% Pure Henna as part of the Bajaj Traditional Range, *leveraging the 'Bajaj'* brand equity, more launches in subsequent quarters
- International Business registered strong growth in Q1FY24, scale up continues as per plan

Dala consumer care

# **ESG - Focus on resource optimization and reduction in wastages**

Reduced consumption of Water

- Guwahati 15% reduction in consumption, major initiatives include water conservation steps through controls, and installation of treatment facilities for reuse
- Paonta Sahib 68% reduction in consumption, major initiatives include water conservation steps through controls, and installation of treatment facilities for reuse

Reduced consumption of Energy through efficiency and productivity improvements in manufacturing

Reduction by 26% in Guwahati and 9% in Paonta Sahib

Reduced wastage through machine automation

Laminate wastage reduction of 35% in Guwahati and 48% in Paonta Sahib

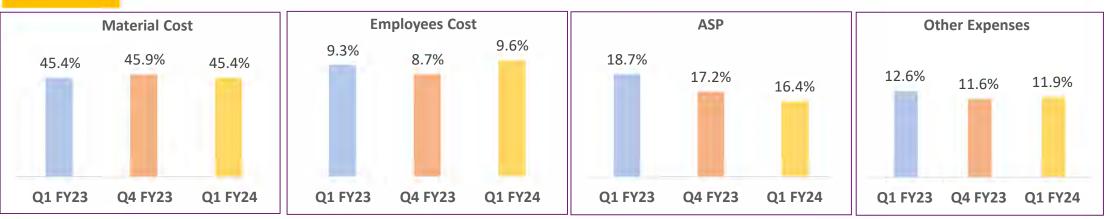


# **Financials**

NVESTOR PRESENTATION |Q1 FY24 | BAJAJ CONSUMER CARE LIMITED

# **Expenses To Sales Trend**

### Standalone



### Consolidated



**bajaj** consumer care

Financial Performance – Standalone						<b>bajaj</b> consumer care
Particulars		Q1 FY23	Q4 FY23	Q1 FY24	YoY%	QoQ%
Net Sales Value		243.8	241.3	259.7	6.5%	7.6%
Other Operating Income		2.9	3.2	4.5	53.3%	39.6%
Total Operating Income		246.7	244.5	264.2	7.1%	8.0%
Cost of Goods Sold		110.7	110.9	117.9	6.4%	6.3%
Contribution		133.1	130.4	141.8	6.6%	8.7%
	% of Sales	54.6%	54.1%	54.6%		
Employee Cost		22.7	21.0	24.8	9.5%	18.1%
Advertisement & Sales Promotion		45.5	41.4	42.5	-6.5%	2.7%
Other Expenses		30.8	27.9	30.9	0.1%	10.5%
EBITDA		37.0	43.3	48.1	29.8%	11.1%
	% of Sales	15.2%	17.9%	18.5%		
Other Income		6.7	10.1	10.6		
Finance Cost		0.1	0.2	0.3		
Depreciation and Amortisation		2.0	2.3	2.2		
Corporate Social Responsibility		1.2	1.2	1.1		
Profit Before Tax (PBT)		40.4	49.7	55.0	36.1%	10.7%
Tax Expenses		7.1	8.7	9.6		
Profit After Tax (PAT)		33.4	41.0	45.4	36.1%	10.8%
	% of Sales	13.7%	17.0%	17.5%		

BOARD PRESENTATION |Q1 FY24 | BAJAJ CONSUMER CARE LIMITED

Financial Performance – Consolidated						<b>bajaj</b> consumer care
Particulars		Q1 FY23	Q4 FY23	Q1 FY24	YoY%	QoQ%
Net Sales Value		246.5	246.2	265.7	7.8%	7.9%
Other Operating Income		2.9	3.2	4.5	53.3%	40.4%
Total Operating Income		249.4	249.4	270.2	8.3%	8.3%
Cost of Goods Sold		111.1	113.0	120.4	8.4%	6.6%
Contribution		135.4	133.2	145.3	7.3%	9.0%
	% of Sales	54.9%	54.1%	54.7%		
Employee Cost		23.1	21.8	25.7	10.9%	17.7%
Advertisement & Sales Promotion		46.3	42.9	44.2	-4.6%	3.0%
Other Expenses		31.3	28.8	31.0	-1.0%	7.4%
EBITDA		37.6	42.9	49.0	30.1 <mark>%</mark>	14.2%
	% of Sales	15.3%	17.4%	18.4%		
Other Income		6.7	10.1	10.6		
Finance Cost		0.1	0.2	0.3		
Depreciation and Amortisation		2.1	2.4	2.3		
Corporate Social Responsibility		1.2	1.2	1.1		
Profit Before Tax (PBT)		40.9	49.2	55.8	36.3%	13.5%
Tax Expenses		7.0	8.7	9.6		
Profit After Tax (PAT)		33.9	40.4	46.2	36.4%	14.2%
	% of Sales	13.7%	16.4%	17.4%		

BOARD PRESENTATION |Q1 FY24 | BAJAJ CONSUMER CARE LIMITED



# **Thank You**