

April 24, 2021

To,

The Compliance Department,

BSE Limited,
P. J. Towers,
Dalal Street, Fort,
Mumbai – 400 001
Scrip Code – 522295

The Compliance Department,
National Stock Exchange of India Limited,
Exchange Plaza, C-1, Block G,
Bandra Kurla Complex,
Bandra (E), Mumbai – 400 051
Symbol - CONTROLPR

Sub: Presentation on Investor Meeting

Ref: Disclosure under Regulation 30 read with para A of part A of Schedule III of SEBI (Listing Obligations and Disclosure Requirement, Regulation, 2015

Please find enclosed herewith the Investor Presentation for the Conference Call with the Investors / Shareholders of Control Print Limited (the Company) fixed through Asian Markets Securities Private Limited (AMSEC) on **Monday, April 26, 2021 at 4.00 P.M.** on **Q4FY21** of the Company.

Further, the said presentation will be made available on Company's website at www.controlprint.com

This is for your information and record.

Yours sincerely,

For Control Print Limited

Reena Shah

Company Secretary & Compliance Officer

INVESTOR PRESENTATION

4Q and FY2021





Refer to disclaimer

Disclaimer



This document has been prepared for information purposes only and is not an offer or invitation or recommendation to buy or sell any securities of Control Print Limited ("CPL", "Company"), nor shall part, or all, of this document form the basis of, or be relied on in connection with, any contract or investment decision in relation to any securities of the Company.

This document is strictly confidential and may not be copied, published, distributed or transmitted to any person, in whole or in part, by any medium or in any form for any purpose. The information in this document is being provided by the Company and is subject to change without notice. The Company relies on information obtained from sources believed to be reliable but does not guarantee its accuracy or completeness.

This document contains statements about future events and expectations that are forward-looking statements. These statements typically contain words such as "expects" and "anticipates" and words of similar import. Any statement in this document that is not a statement of historical fact is a forward looking statement that involves known and unknown risks, uncertainties and other factors which may cause our actual results, performance or achievements to be materially different from any future results, performance or achievements expressed or implied by such forward-looking statements. None of the future projections, expectations, estimates or prospects in this document should be taken as forecasts or promises nor should they be taken as implying any indication, assurance or guarantee that the assumptions on which such future projections, expectations, estimates or prospects have been prepared are correct or exhaustive or, in the case of the assumptions, fully stated in the document. The Company assumes no obligations to update the forward-looking statements contained herein to reflect actual results, changes in assumptions or changes in factors affecting these statements.

You acknowledge that you will be solely responsible for your own assessment of the market and the market position of the Company and that you will conduct your own analysis and be solely responsible for forming your own view of the potential future performance of the business of the Company.






Company Overview



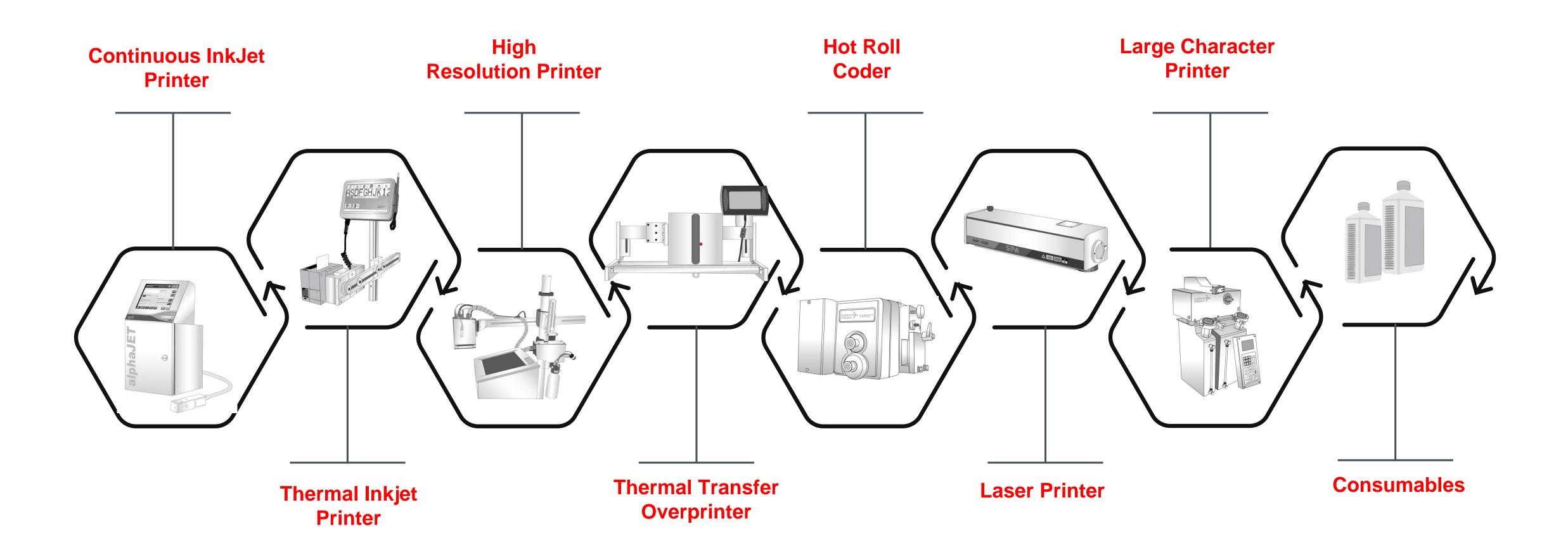
Control Print has **over 30 years of operational experience** in the Indian coding and marking industry. With over 360 field staff and two state of the art factories, we are India's strongest and most reliable partner to you our customers.

Our representatives tailor their purchase advice based on your needs as a customer.

We are committed to ensuring that with Control Print you the customer will have one less thing to worry about.



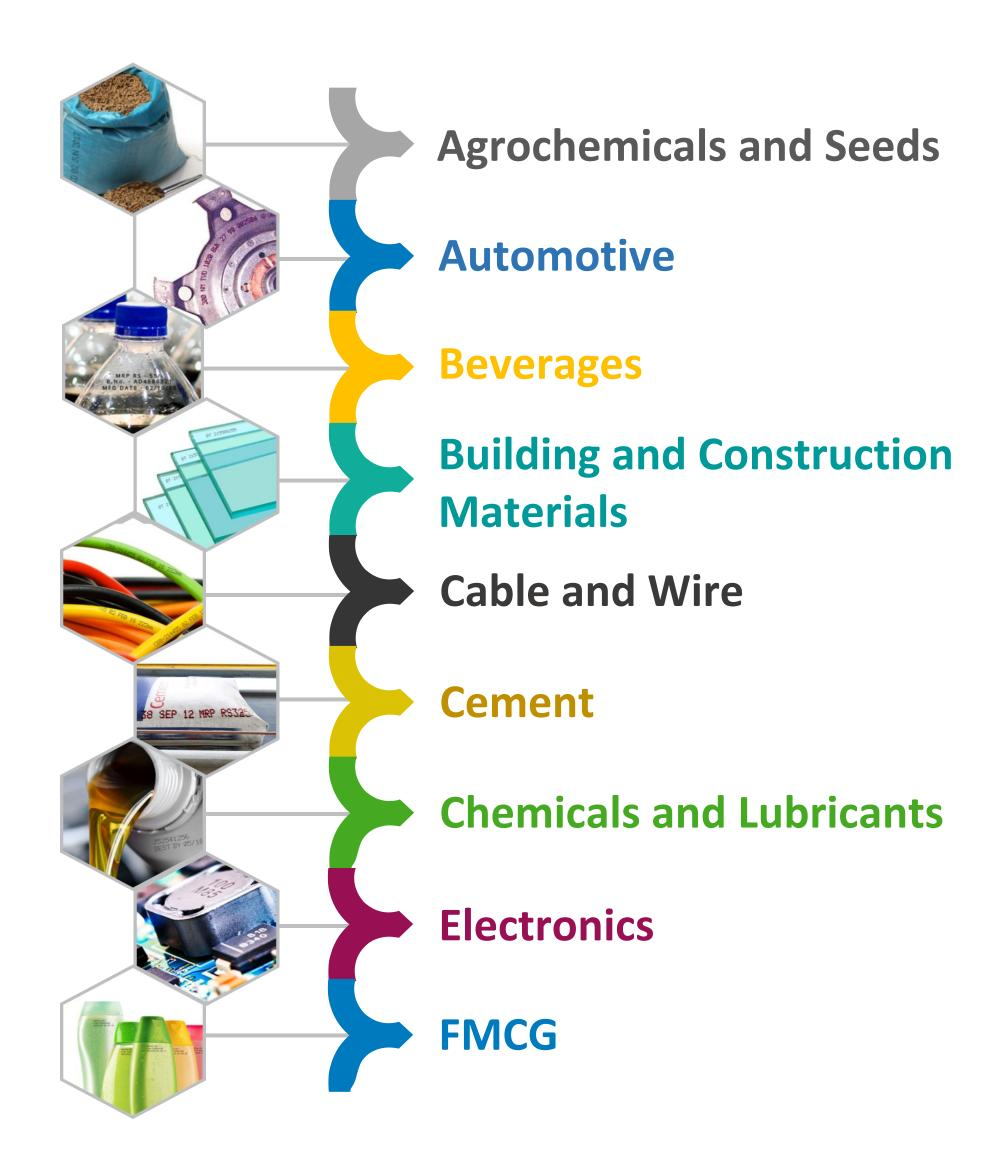






Industries We Serve









Crisil re-affirms credit rating at 'A'

Installed base of printer crosses 13,000 mark

Only integrated "Make in India" manufacturer

Company maintains

Top 1000 position

as per market cap on NSE



QUARTER PERFORMANCE HIGHLIGHTS

Key highlights for the quarter

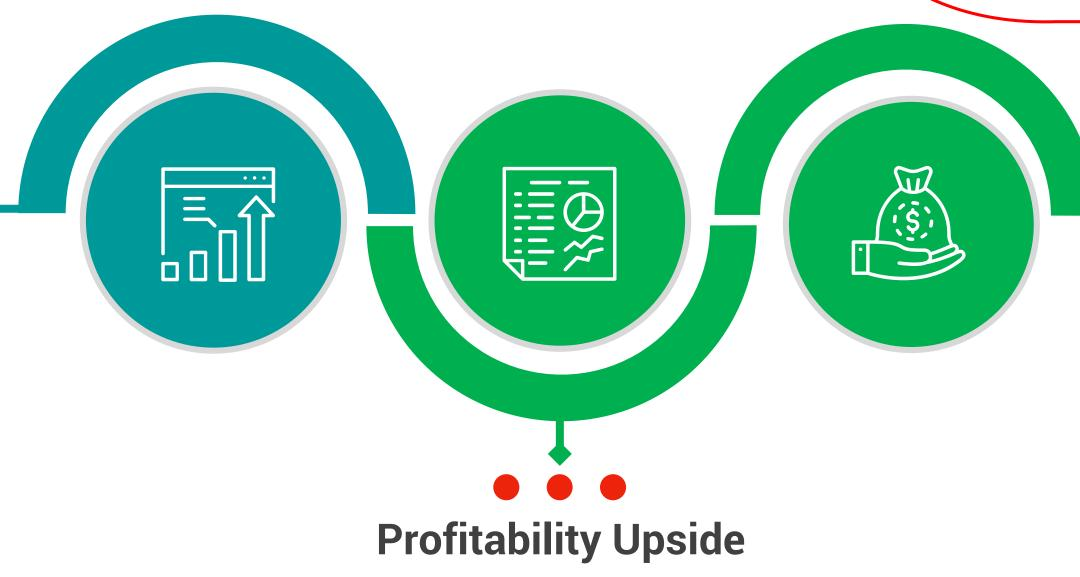




Third consecutive quarter of highest ever Revenue

All business verticals contributed towards the growth in the quarter and the year.

New product launches of TTO, TIJ & High Rise delivered their highest performance.



All performance parameters (EBITDA,PBT,PAT) strengthened.

Strong EBITDA growth for the quarter led by higher revenue and stringent cost control.

Positives

Improved working capital days led by a sustainable improvement in inventory days.

Annual revenue has grown over FY20 to cross the Rs.2 bn mark inspite of losing out ~2 months to the national lockdown.

Final dividend declared Rs 4.5 per share (FV: Rs 10)

Total Dividend for FY21 : Rs 8.5 per share

Dividend Payout of 47.2%

New sectoral breakthroughs

The company is now a market leader in the MDF sector.

Continued dominance in the **Pipe Industry** – breakthrough order from a competitor account in the sector.

Brief Financials for the quarter



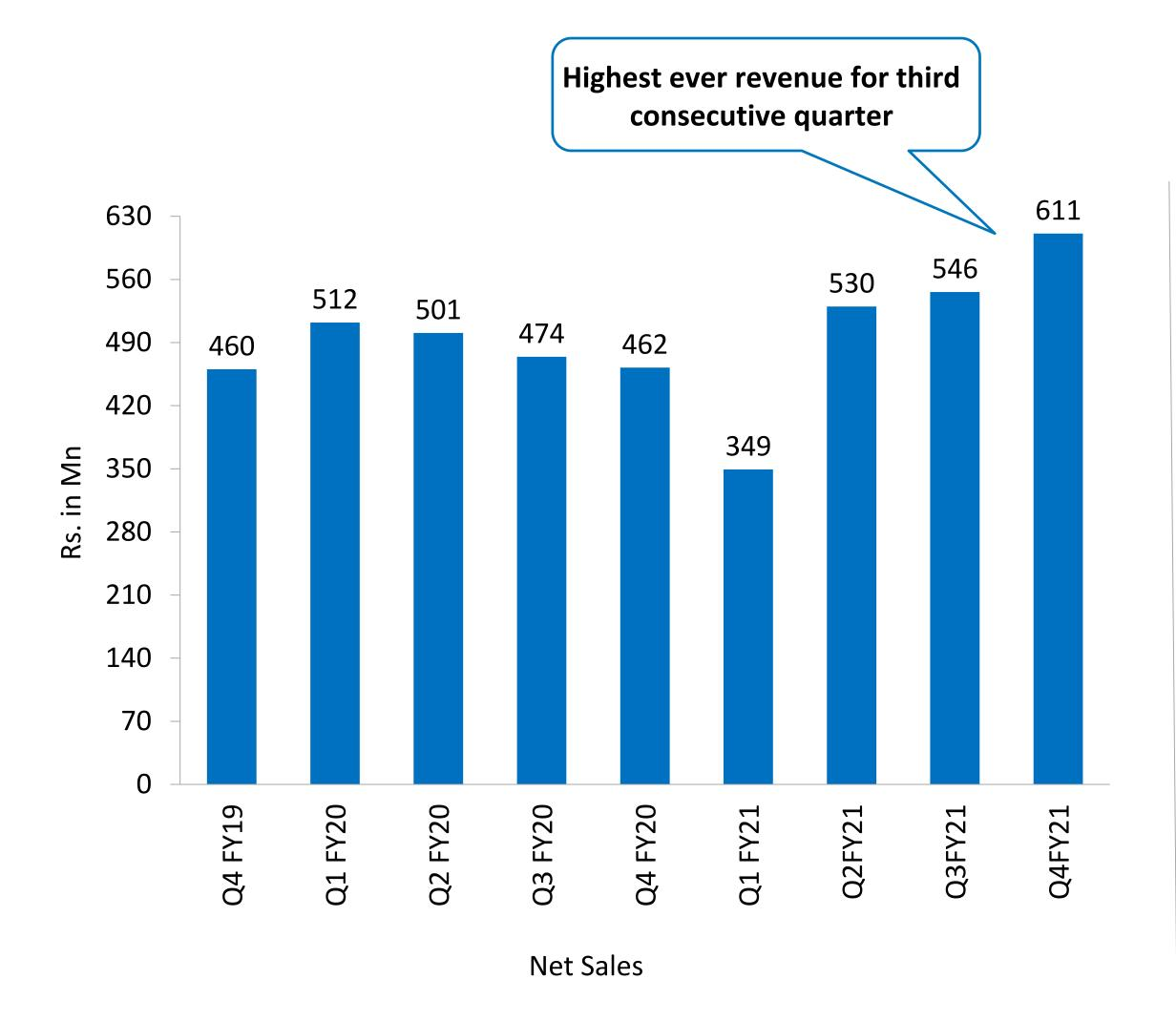
Particulars (Rs mn)	Q4FY21	Q3FY21	Q4FY20	YoY (%)	FY2021	FY2020
Net sales	610.8	546.4	462.3	32.2%	2036.9	1,949.2
Gross Profit	358.5	328.0	276.6	29.6%	1251.0	1,218.5
Gross margin (%)	58.68	60.03	59.85	-117 bps	61.42	62.5
EBITDA	152.3	131.0	85.1	79.0%	498.2	461.0
EBITDA margin (%)	24.94	23.98	18.41	+653 bps	24.46	23.7
EBIT	130.4	96.0	65.1	100.2%	383.0	382.1
PBT (excl. exceptional)	128.5	92.3	62.2	106.7%	370.9	373.5
PAT (excl. exceptional)	107.2	76.2	55.4	93.4%	311.8	309.3
PAT margin (%)	17.56	13.95	12.00	+556 bps	15.3	15.9
Exceptional (loss)/gain	0.1	1.5	(26.8)	_	(17.9)	(42.9)
EPS(Rs) (excl. exceptional)	6.57	4.67	3.40	93.4%	19.09	18.94
Dividend per Share (Rs.)	Final: Rs 4.5*	Interim : Rs 4.0	Final: Rs 4.5		Total: Rs 8.5*	Total: Rs 8.0

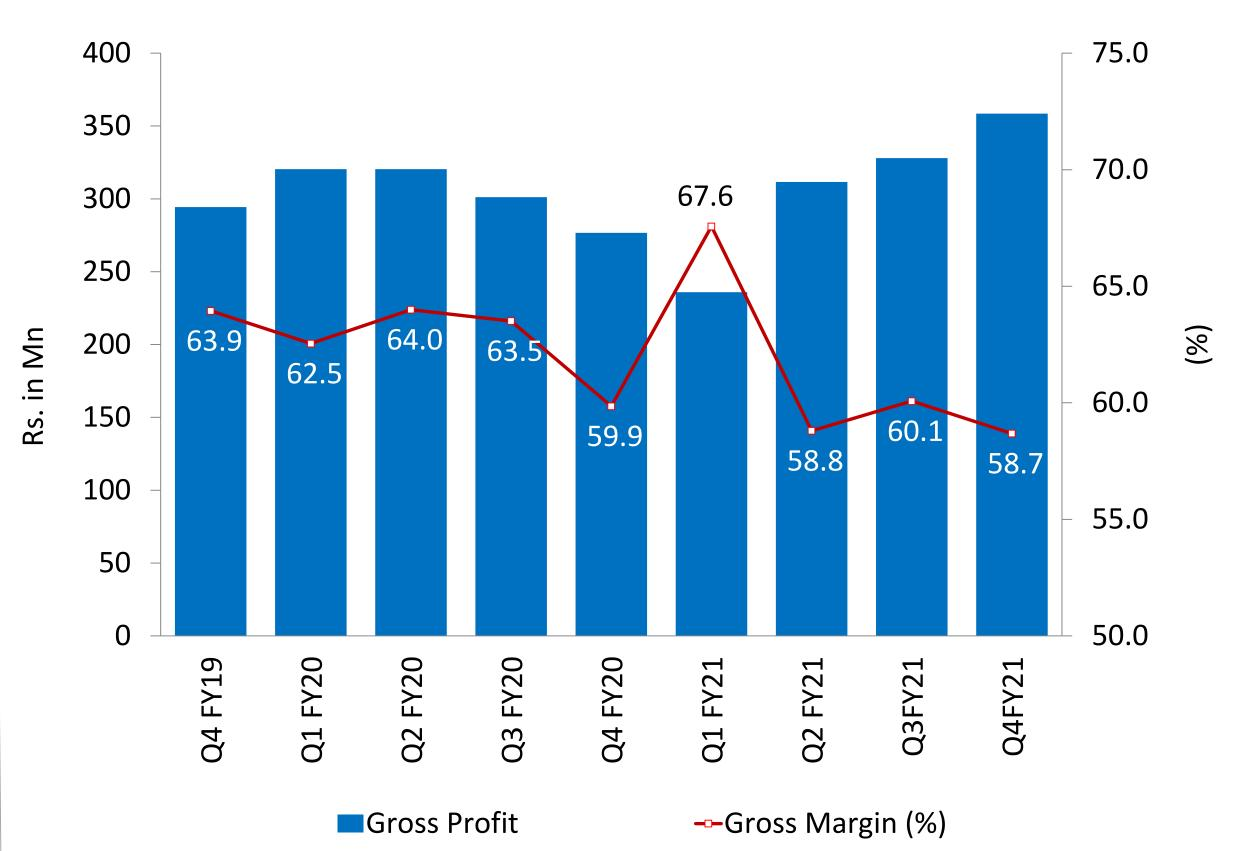
^{*} Subject to shareholder approval at the AGM



Synopsis of Quarterly Performance (1/2)



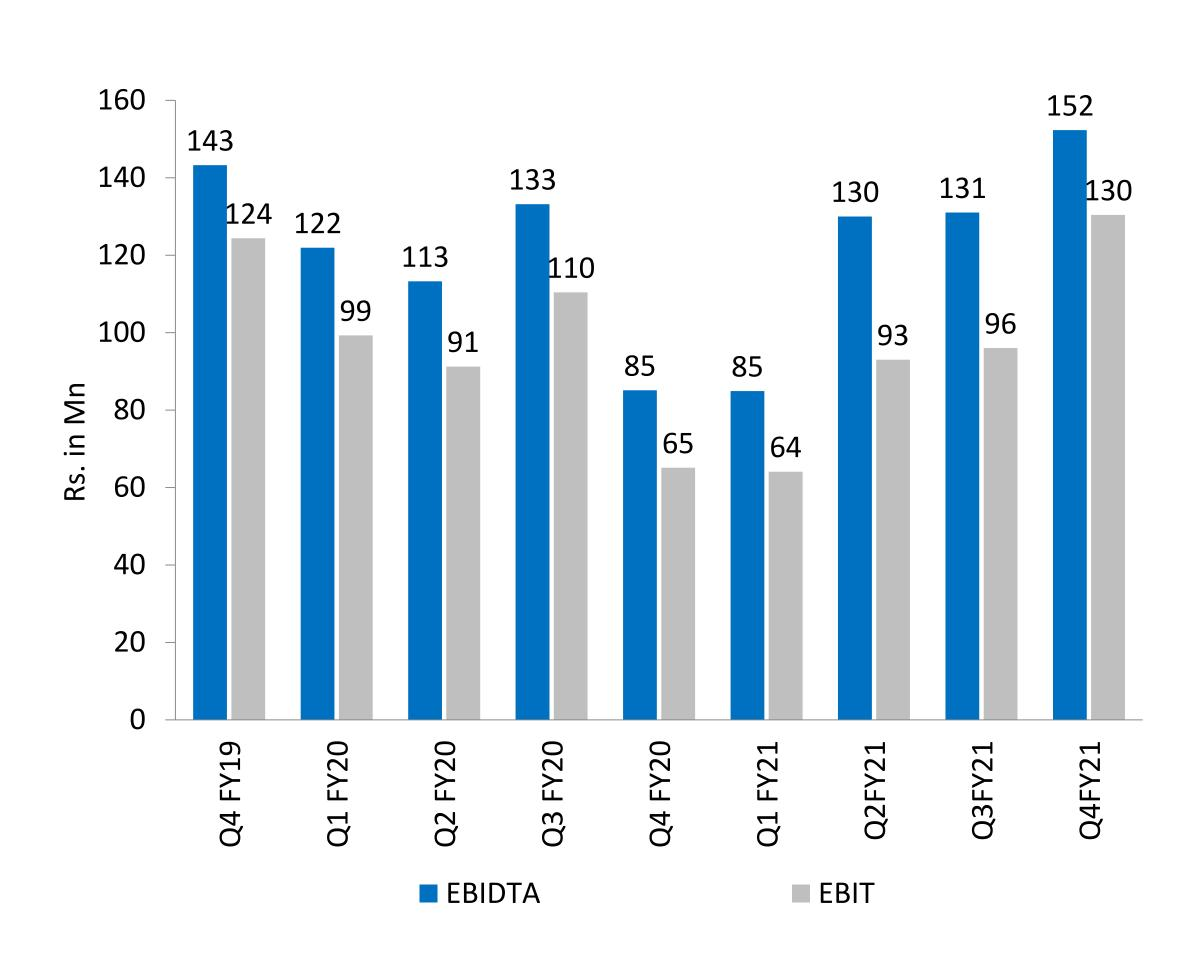


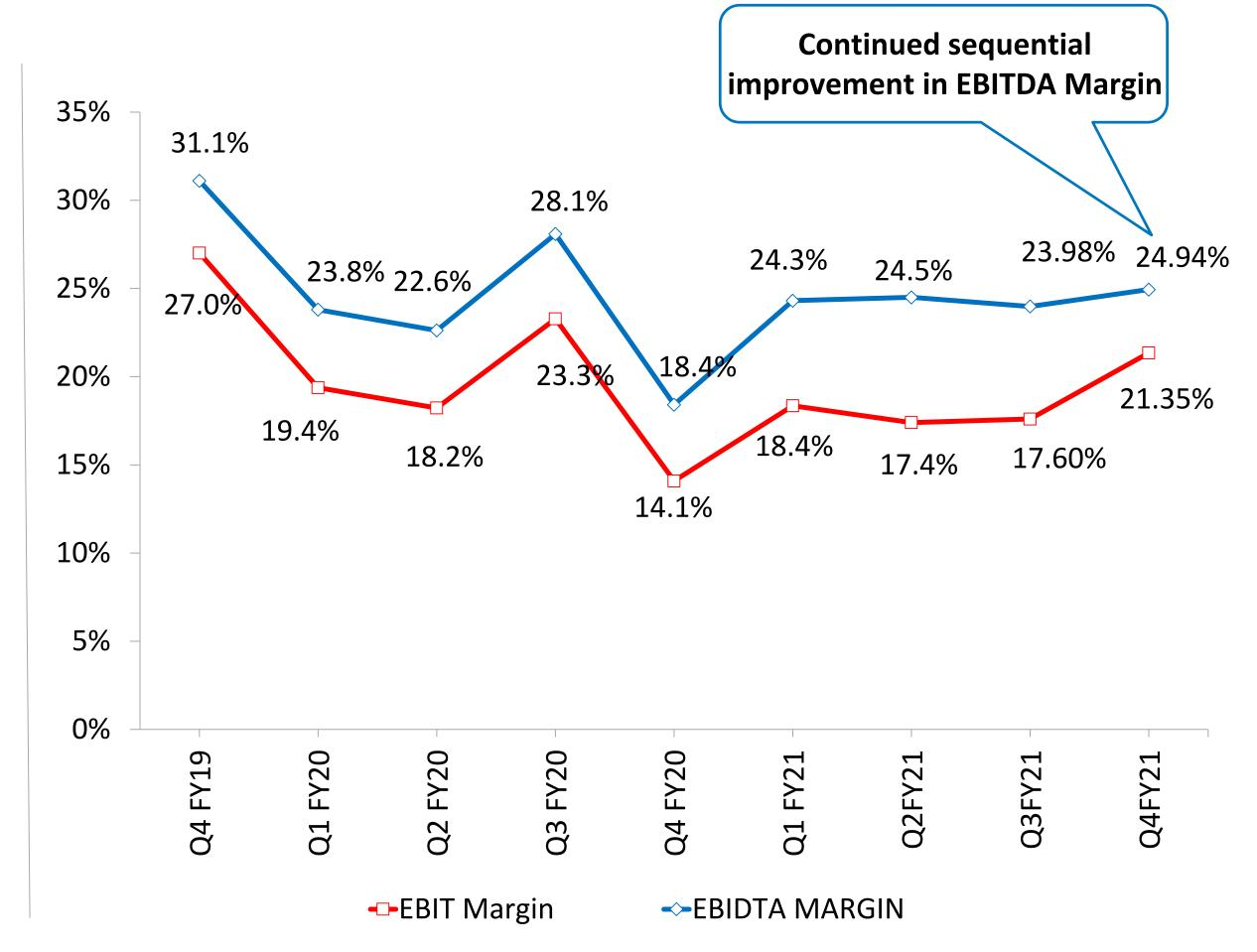




Synopsis of Quarterly Performance (2/2)









ANNUAL PERFORMANCE HIGHLIGHTS

Annual Profit & Loss Statement

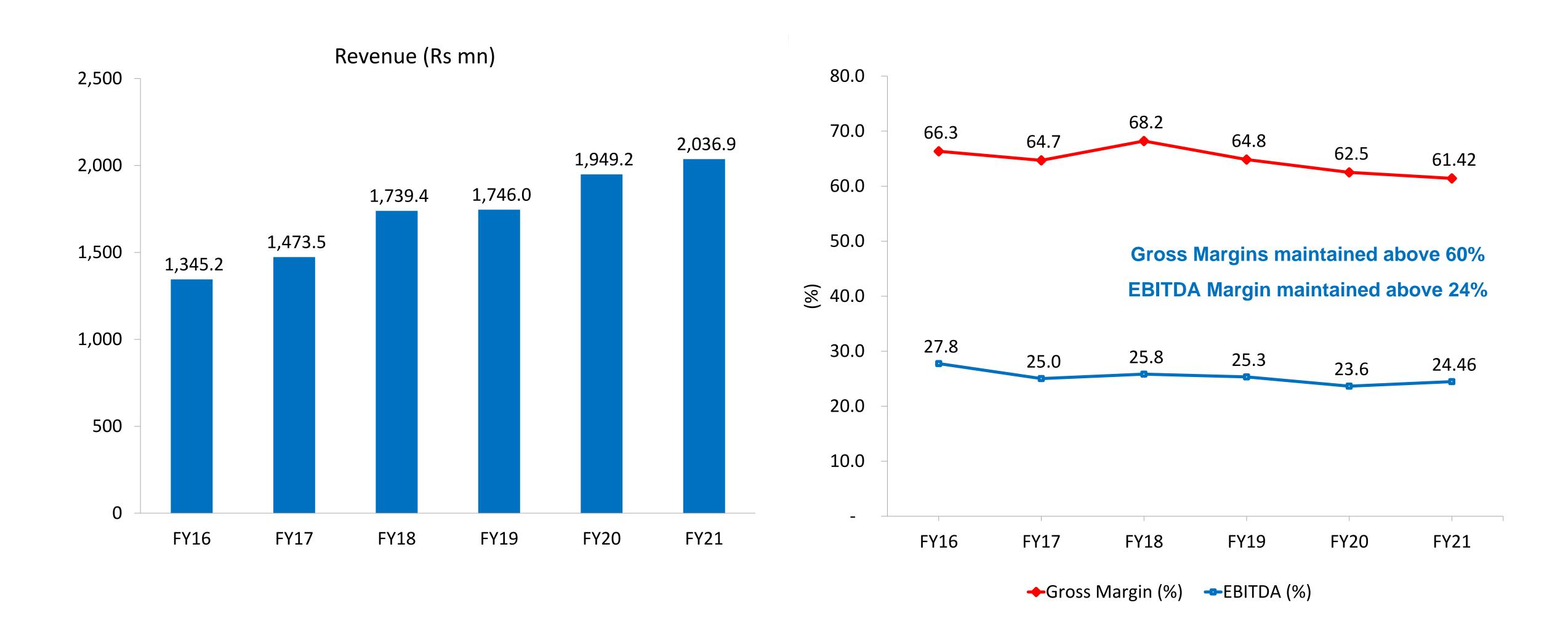


Particulars (Rs mn)	FY17	FY18	FY19	FY20	FY21
Net sales	1,473.5	1,739.3	1,746.0	1,949.2	2036.9
Gross Profit	953.2	1186.3	1132.0	1218.5	1251.0
Gross margin (%)	64.70	68.21	64.84	62.51	61.42
EBITDA	382.6	501.6	399.8	461.0	498.2
EBITDA margin (%)	25.96	28.84	22.90	23.65	24.46
EBIT	351.9	437.5	333.9	382.1	383.0
PBT (excl. exceptional)	341.3	424.5	331.2	373.5	370.9
PAT (excl. exceptional)	261.2	355.6	255.5	309.3	311.8
PAT margin (%)	17.73	20.44	14.63	15.87	15.3
Exceptional (loss)/gain	(0.4)	(39.3)	45.0	(42.9)	(17.9)
Adjusted EPS(Rs) (excl. exceptional)	14.1	16.9	21.2	13.7	19.09
Reported EPS(Rs) (incl exceptional)	12.6	19.3	18.4	16.3	18.00
Dividend per Share (Rs.)	6.0	6.5	6.5	8.0	9.5
Dividend Payout (%)	48%	34%	36%	50%	47%



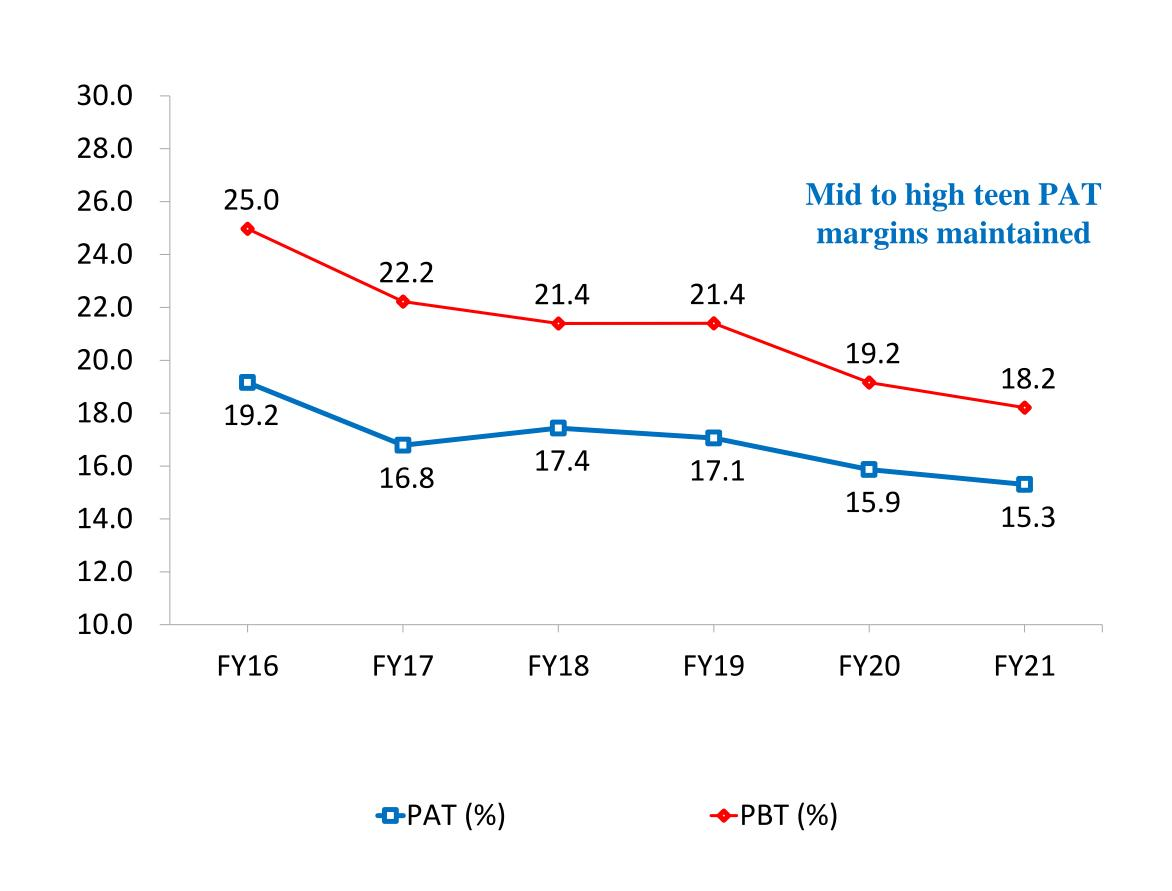
Synopsis of Annual Performance (1/2)

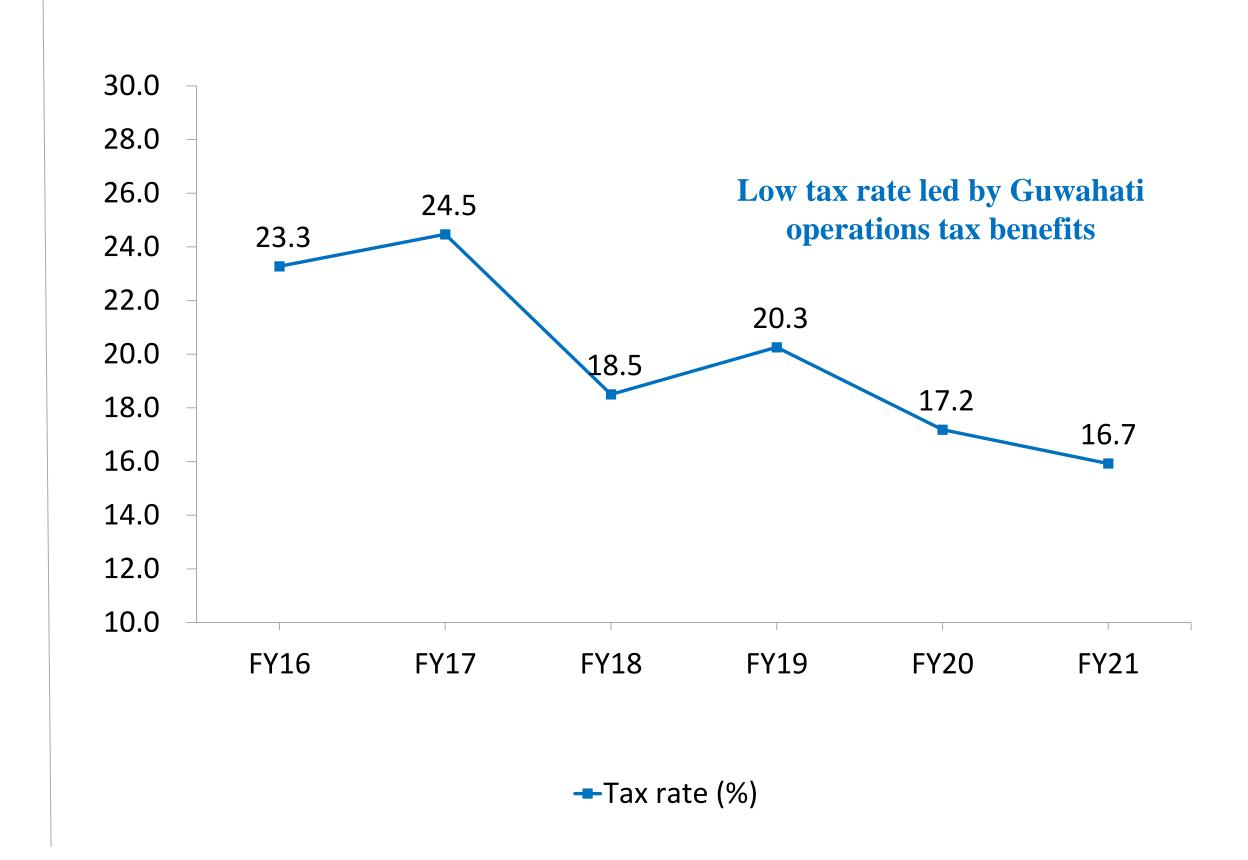




Synopsis of Annual Performance (2/2)










WAY FORWARD







Higher
Consumables
Sales with
improved
industrial
production

Newly
Launched
products to
deliver
exponential
growth

Replacement
Market, OEM
and Key
Accounts to be
the drivers

Focused marketing plans to capture last mile user

Larger Market
Share with
increasing
installed base
of printers.

Mask Division contributes in FY21-22







THANK YOU

For further information please contact

Rahul Khettry

Chief Financial Officer

Email: cfo@controlprint.com

Website: www.controlprint.com

KAPTIFY®

Strategy & Investor Advisory | Consulting

Email: contact@kaptify.in | +91-845 288 6099

Website: www.kaptify.in