

Date: February 3, 2022

То

The Manager, Listing Department BSE Limited

P.J. Towers, Dalal Street,

Mumbai – 400001

Scrip Code: 543283

The Manager,

Listing & Compliance Department

National Stock Exchange of India Limited

Exchange Plaza, Bandra Kurla Complex,

Bandra East, Mumbai – 400051

Scrip Symbol: BARBEQUE

Dear Sir/Madam,

Sub: Earnings Presentation on the financial results for the quarter ended December 31, 2021

Ref: Regulation 30 of SEBI (Listing Obligations and Disclosure Requirements) Regulations, 2015 ("SEBI LODR Regulations")

Pursuant to Regulation 30 of SEBI LODR Regulations, please find attached a copy of the Earnings Presentation of the financial results of the Company for the quarter and nine months ended December 31, 2021 which will be circulated to the Investors/Analysts for the Earnings Conference Call scheduled today i.e. February 3, 2022.

This is for your information and record.

Thanking you,

Yours faithfully,

For Barbeque-Nation Hospitality Limited

Nagamani C Y

Company Secretary and Compliance officer

M. No.: A27475

Encl.: As above



BARBEQUE NATION HOSPITALITY LTD.



Key Highlights

Revenue from Operations	Reported EBITDA	Delivery Revenue	SSSG ¹ (%)	Restaurant Operating Margin ²	Own Digital Assets Contribution ³ (%)
₹ 2,867 mn	₹ 702 mn	₹ 466 mn	42.7%	₹ 593 mn	25.2%
+47.1% y-o-y	+41.1% y-o-y	+64.4% y-o-y	Q3FY21: (21.2)%	+48.1% y-o-y	
	EBITDA Margin: 24.5%			Margin: 20.7%	

Revenue from Operations	Reported EBITDA	Delivery Revenue	SSSG ¹ (%)	Restaurant Operating Margin ²	Own Digital Assets Contribution ³ (%)
₹ 6,095 mn	₹ 1,096 mn	₹ 1,534 mn	112%	₹ 792 mn	25.3%
+117% y-o-y	+201% y-o-y	+217% y-o-y	9MFY21: (60.8)%	NM	

EBITDA Margin: 18.0% Margin: 13.0%





¹⁾ Same store sales growth (SSSG) refers to the y-o-y growth in sales for restaurants which have been in operation before the previous comparison period. Non operational restaurants, closed restaurants during the period and new restaurants opened after the previous comparison period have been excluded from SSSG calculations

²⁾ Restaurant Operating Margin is calculated without the impact of Ind AS 116

³⁾ Own Digital Assets Contribution is calculated as revenue generated through Barbeque nation app and web bookings. Represents data for BBQ India only.

Leading food services company with strong dine-in & growing delivery vertical



Dine-in offering

Destination brand for CELEBRATIONS



VALUE- Fixed price 'all you can eat' offering a wide variety



SERVICE- Strong guest focus & prompt service



EXPERIENCE- Live grills enhancing guest experience & engagement



Delivery offering



PRODUCT INNOVATION
Barbeque-in-a-Box



A-LA-CARTE UBQ



BBQN App



Food delivery aggregators

Delivery through **BBQN App/ website** and on **leading food delivery aggregators**



Toscano

Italian Cuisine- Dine-in & Delivery



ASPIRATION



EXPERIENCE



VALUE



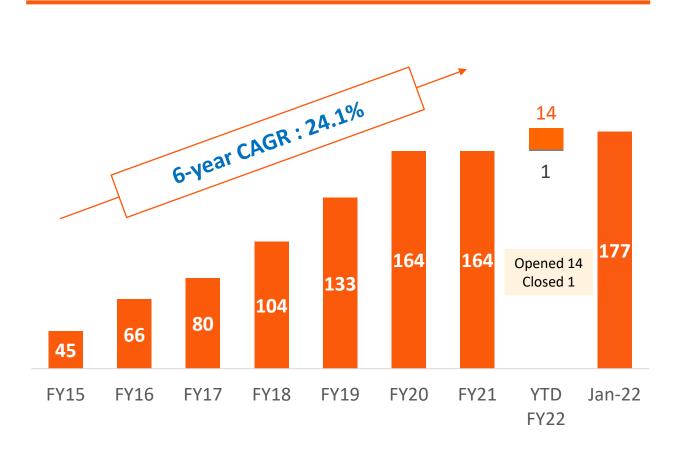




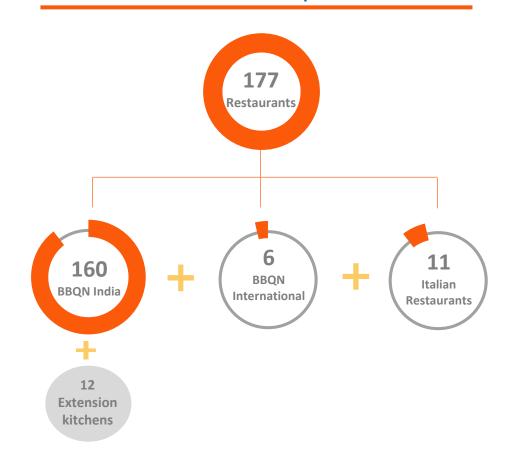
Restaurant network

Restaurant network growth resumed in FY22

Expansion of Restaurants¹



Restaurant Composition²







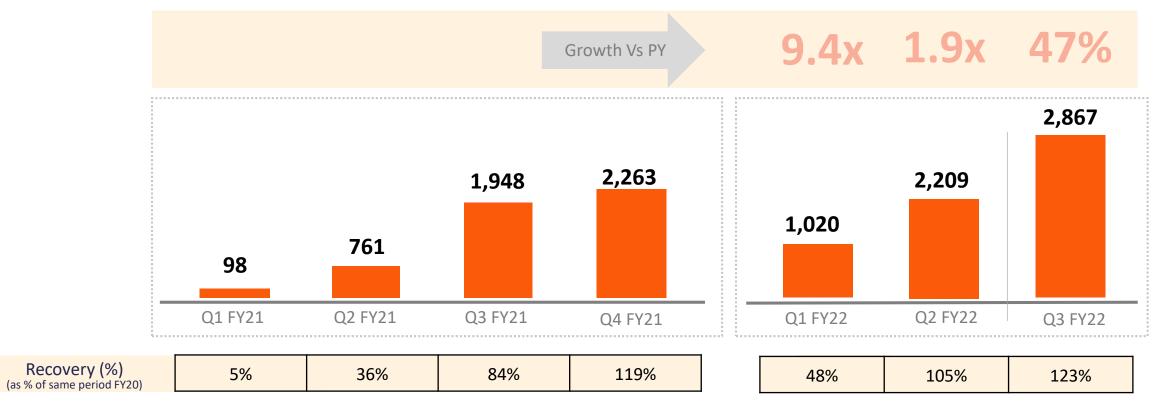


¹⁾ Toscano was included post acquisition in FY20

²⁾ Restaurant network was 174 as on 31st Dec 2021 and 3 restaurants were added in Jan22

Sales Recovery Trends

Consolidated Revenue from Operations (₹ million)



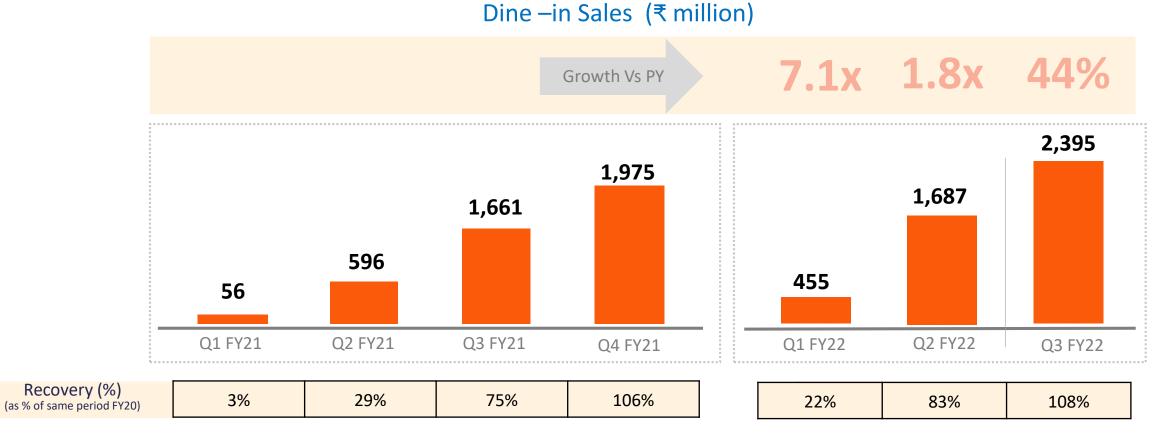
- Strong recovery in dine-in business led by minimum operating restrictions in Q3 FY22
- Strong delivery growth v/s previous year







Dine-in: Strong Recovery



- Despite the ongoing pandemic, recorded highest ever quarterly dine-in sales in Q3 FY22
- Dine-in recovery was 108% of pre-covid period of Q3 FY20
- Increase in operating restrictions from 4th week of Dec impacted dine-in sales in Jan'22

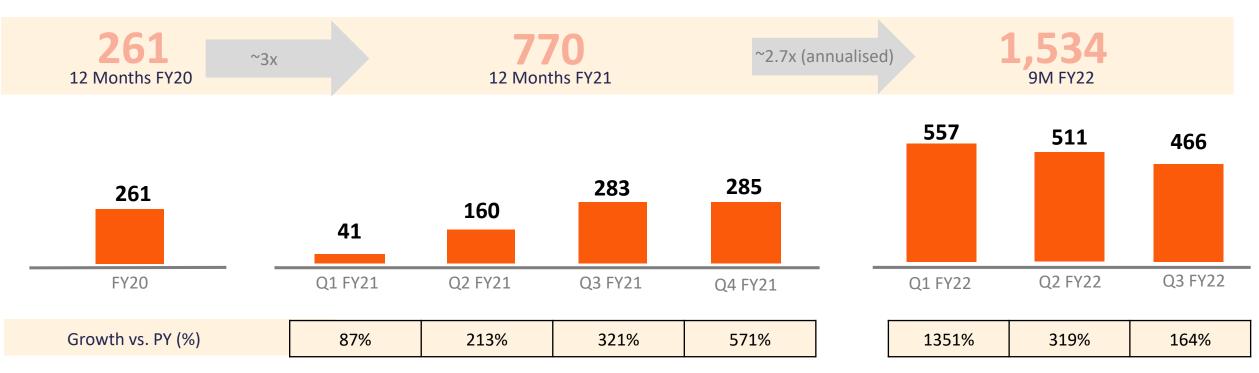






Scaling up the Delivery segment to drive incremental growth





- Delivery segment grew 64% in Q3 FY22 along with strong recovery in dine-in
- Delivery segment was 16% of the total revenue from operations in Q3 FY22







Strong performance of restaurants operating for the entire quarter

	Full Ops. ¹	Partial Ops. ¹	Total
Restaurant (#)	157	17	174 ⁽²⁾
Revenue from operations (₹ Mn)	2,717	150	2,867
Avg. Quarterly Revenue/Outlet (₹ Mn)	17.3	8.8	16.5
Restaurant Operating Margin(%)	21.6%	4.6%	20.7%



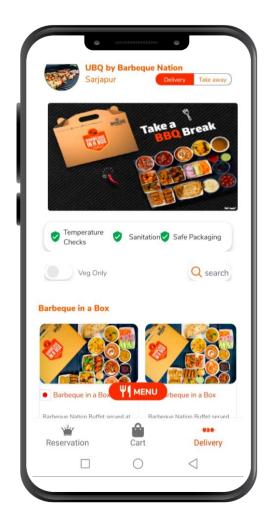


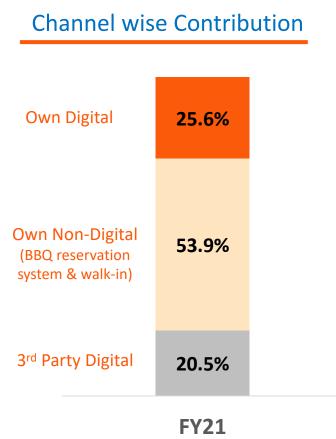


¹⁾ Restaurants with dine-in & delivery operating for the entire quarter are considered as "Full Ops" and the remaining as "Partial Ops"

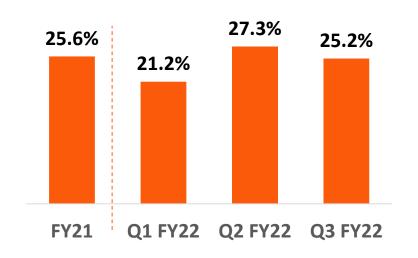
²⁾ No of restaurants as on 31-Dec-21 excludes 3 restaurants opened in Jan'22

Own digital platform





Own Digital Assets Contribution¹ (%)



- With recovery in dine-in, share of in-house call center reservation increased in Q3 FY22 Vs. Q2 FY22
- Cumulative BBQ App downloads: 3.6mn+; 63% increase over Dec'20
- 4.5+ App Ratings
- Increased adoption of BBQ loyalty program (SMILES): 14.5%² in Dec'21 vs 9.6% in Dec'20
- 1) Own Digital Assets Contribution is calculated as revenue generated through Barbeque nation app and web bookings. Represents data for BBQ India only
- 2) Bills reflecting redemption of SMILES as a % of total bills (excluding third party aggregators)





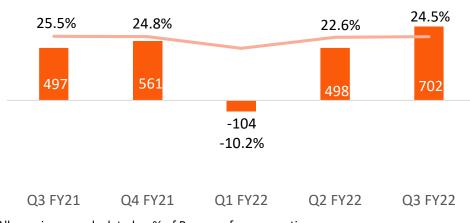


Quarterly Performance Trend

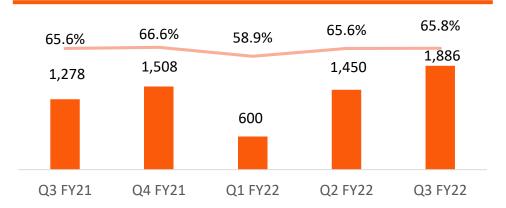
Revenue from Operations (₹ Mn)



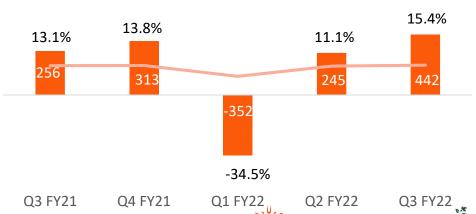
Reported EBITDA (₹ Mn) and Margin (%)



Gross Profit (₹ Mn) and Margin (%)



EBITDA w/o INDAS 116 (₹ Mn) and Margin (%)







Consolidated Financials

Particulars (INR Millions)				
Revenue from operations				
Other Income				
Total Revenue				
Cost of food and beverages consumed				
Employee related expenses				
Occupancy and other expenses				
EBITDA				
EBITDA%				
Finance costs				
Depreciation and amortisation expense				
Exceptional items				
Profit before tax				
Tax expense				
Profit/(loss) after tax				
Profit/(loss) after tax%				

Q3 FY22	Q3 FY21	YoY Gr%
2,867	1,948	47.1%
45	86	(47.6)%
2,912	2,034	43.1%
981	670	46.4%
557	406	37.3%
672	461	45.8%
702	497	41.1%
24.5%	25.5%	
172	217	(20.9)%
340	313	8.6%
(2)	(21)	nm
192	(12)	nm
44	2	2423%
148	(14)	nm
5.2%	(0.7)%	

Q2 FY22	QoQ Gr%
2,209	29.8%
85	(47.2)%
2,294	26.9%
759	29.2%
462	20.5%
574	16.9%
498	40.9%
22.6%	
153	12.0%
304	11.8%
(3)	nm
44	341%
10	334%
33	343%
1.5%	

Key indicators (without IND AS 116)

EBITDA		
EBITDA %		
Profit/(loss) after tax		
Profit/(loss) after tax %		

442	256	72.8%
15.4%	13.1%	
183	(33)	nm
6.4%	(1.7)%	

245	80.2%
11.1%	
55	231%
2.5%	







FY22 Outlook



Ensure safety of guests and employees



Implement cost optimization measures to minimize Covid impact



Drive recovery in dine-in business as Covid restrictions are relaxed



Focus on the delivery business and grow the vertical by 2x



Add ~20 new restaurants



100% Vaccination⁽¹⁾ across all outlets

Ongoing

~108% dine-in revenue in Q3 FY 22 v/s Q3 FY20

~2.0x of FY21 achieved till 9M FY22

14 launched; 13 under construction







) 100% restaurant employees on payroll as on 31st Jan 2022 are fully vaccinated except cases where second dose is not due

Transforming from CDR into a Food Services Company





A casual dining restaurant (CDR) chain



Focused on dine-in and enhancing customer experience



BBQN digital assets used for reservations and feedback



Barbeque and Indian cuisine









Food services company
Dine-in | Delivery



Enhance our dine-in business coupled with delivery business providing incremental avenue for growth



BBQN digital assets used for reservations, feedbacks, loyalty and delivery



Diversified menu options to provide multiple cuisines catering to a larger market segment







Disclaimer

This presentation contains statements that contain "forward looking statements" including, but without limitation, statements relating to the implementation of strategic initiatives, and other statements relating to Barbeque-Nation Hospitality Ltd ("Barbeque Nation" or the Company) future business developments and economic performance.

While these forward-looking statements indicate our assessment and future expectations concerning the development of our business, a number of risks, uncertainties and other unknown factors could cause actual developments and results to differ materially from our expectations.

These factors include, but are not limited to, general market, macro-economic, governmental and regulatory trends, movements in currency exchange and interest rates, competitive pressures, technological developments, changes in the financial conditions of third parties dealing with us, legislative developments, and other key factors that could affect our business and financial performance. Barbeque Nation undertakes no obligation to publicly revise any forward-looking statements to reflect future / likely events or circumstances.

All the number are on consolidated basis and without adjustment for the minority interest of 38.65% in Red Apple Kitchen, unless otherwise mentioned. All margin calculation are on Revenue from operations, unless otherwise mentioned.

For further information, please contact:

Amit V Betala Bijay Sharma / Anvita Raghuram

Chief Financial Officer Churchgate Partners

Barbeque-Nation Hospitality Ltd.

+91 80 4511 3000 +91 22 6169 5988

Investor@barbequenation.com bbqn@churchgatepartners.com







BARBEQUE NATION HOSPITALITY LTD. HEAD OFFICE

Saket Callipolis, Unit No 601 & 602,6th Floor, Doddakannalli Village, Varthur Hobli,Sarjapur Road, Bengaluru, Karnataka 560035 India. E: feedback@barbequenation.com

W: www.barbequenation.com

