



Date: April 19, 2024

A COMPANY TO SOLVE THE DIFFICULTIES

KPGE/INV/PPT/H2FY24/08

**BSE Limited** 

Phiroze Jeejeebhoy Towers, Dalal Street, Mumbai - 400001

**Scrip Code: 544150** 

Sub.: Investor Presentation - Key highlights of H2FY24 performance

Dear Sir,

Apropos the captioned subject, please find attached herewith the Investor Presentation stating key highlights of H2FY24 performance of the Company.

This is for your information and records.

Thanking You,

Yours faithfully,

For KP Green Engineering Limited (Formerly Known as K P Buildcon Private Limited)

Saurabh Sharma
Company Secretary & Compliance Officer

Encl.: a/a



Registered Office:

'KP House', Near KP Circle, Opp. Ishwar Farm Junction BRTS, Canal Road, Bhatar, Surat – 395017, Gujarat, India

Telephone No: 0261-2244757 | Fax No.: 0261-2234757 | E-mail: info@kpgroup.co

Factory Office:

146-147, Ekalbara Road, Dabhasa, Ta - Padra, Dist. - Vadodara - 391440, Gujarat, India.

Telephone No: 0266-2244112 | E-mail: sales.brd@kpgroup.co

CIN: U40100GJ2001PLC039763 | Website: www.kpgreenengineering.com





# About CP Group



#### One amongst the Leading Conglomerate in Renewable Energy Market

- The Group is one of the fastgrowing companies in India by Turnover and Profits.
- The Group aims and is contributing to nation's renewable energy sector.



## History of Wealth creation of KP Group

- KP Energy Limited successfully listed in 2016 in SME Platform of BSE and migrated to Main Board Platform of BSE Limited in 2018.
- KPI Green Energy Limited successfully listed in 2019 in SME Platform of BSE and migrated to Main Board Platform of BSE Limited as well as on National Stock Exchange of India Limited (NSE) in 2021.



#### Renewable Energy Portfolio Size

- 1.20+ GW Cumulative Green Energy energized.
- Ambitious Target of 10+ GW by Year 2030.




#### First Generation Entrepreneur

 Dr. Faruk G Patel the driving force behind the success of KP Group since 1994.

# Vision

Powering INDIA by the power of Nature





# Mission

Accelerate the adoption of renewable technology across India to conserve Our environment and provide an environment friendly and sustainable source of energy through economical and sustainable solar renewable energy generating models for our customers and thereby transit them from fossil fuel energy to renewable energy

# Values

- Ethical
- **Equal Opportunity** to all
- Respect for the individual

- Transparent
- Respect for Diversity
- Environmentalism



## **About** KP Green **Engineering Limited**



KP Green Engineering Limited (Formerly known as K P Buildcon Private Limited) is the flagship company of the KP Group.

KP Green Engineering Limited has understood the art of providing customized solutions in engineering and steel structures.

The company has state-of-the art

Dr. Faruk G. Patel started his business journey with KP Green Engineering Limited in 1994 as a proprietorship concern and later converted into private limited in 2001.

We provide in-house fabrication and Hot Dip Galvanizing facilities enabling tailormade solutions to our clients and end-to-end solutions by carrying out engineering, designing, fabrication, galvanization, and deployment.

manufacturing facility with area of 2 Lakh Sq. Ft along with Hot Dip Galvanizing plant with the production capacity of 53,000 MT/P.A. The company will enhance technological upgradation of capacity by 2,94,000 MT /P.A

in the area of Matar, Gujarat with 6.94 Lakh Sq. ft. Post enhancement the total capacity will be 3,47,000 MT /P.A with 8.94 Lakh Sq. Ft.

#### 2 LAKH SQ.FT. 53,000 MT/PA

STATE-OF-ART FACILITY **ENCOMPASSING AN AREA OF** 2 LAKH SQ,FT.

EXISTING MANUFACTURING CAPACITY

#### 90,000 MT/PA

PROPOSED CAPACITY EXPANSION IN HOT DIP GALVANIZING PLANT (AUTOMATED & ENCAPSULATED)

2,94,000 MT/PA

PROPOSED GREENFIELD CAPACITY EXPANSION AT MATAR, GUJARAT

The company is equipped to cater the heavy engineering sectors like renewable energy, transmission and telecom. The company proposes to build large capacity of 90,000 MT/P.A. Hot Dip Galvanizing Plant (Automated and encapsulated) thereby expanding presence in Road and Rail Infrastructure Sector.

## KP Green Engineering Snapshot



24

Years of Excellence



ISO 9001:2015

Certification

Company holds 9001:2015



GREAT PLACE TO WORK



GETCO

The company

Approved

Vendor of



Company holds Great place to work certified by KP Group

The company is an approved vendor of GETCO for HDG Transmission line up to 440kV, GI Earthing Strips measuring 75X10 mm & 50X6 mm, and HDG Cable Trays.

# Approved Vendor of BSNL



The company is an approved vendor of BSNL for cellular tower systems ranging from 20, 30 & 40 meters

# Approved Vendor of GNFC



The company is an approved vendor of GNFC for GI Earthing Strips and Cable Trays.

# Approved Vendor of EIL



The company is an approved vendor of Engineers India Limited (EIL) for Cable Trays.

#### Approved Vendor of MAHATRANSCO



The company is an approved vendor of MAHATRANSCO for manufacturing and supply of HDG transmission line towers, substation gantries and equipment support structures, earthing strips & cable trays up to 220 kV.

#### Current **Product Verticals**





Solar Module Mounting Structure



Windmill Lattice Tower



Metal Beam Crash Barrier



Solar Rooftop Installation



Optical Fiber
Fault Rectification



Sub-Station Equipment Structure



Transmission Line Tower



Telecom Tower Structure



Pooling Sub-Station Development



Galvanization Job Work



Isolator (HV Disconnectors)



Cable Tray & Earthing Material



C & Z Purlin for PEB



One Stop Solution for **Sustainable Renewable** 



## Proposed **Product Verticals**






Windmill Tubular Tower



Transmission line Monopoles



High Mast Poles & Lighting Poles



Heavy Fabrication



Gratings



Pre-Engineered Building

#### Income Statement Summary (Consolidated)



(₹ IN CR)

Particulars	H2FY24	H2FY23	YOY% change	FY24	FY23	YOY% change
REVENUE FROM OPERATIONS	245.12	52.64	365.66%	349.05	114.21	205.62%
TOTAL INCOME	247.83	52.91	368.44%	351.97	114.79	206.63%
TOTAL OPERATING EXPENSE	211.67	43.60	385.48%	297.80	93.38	218.91%
EBITDA	36.17	9.31	288.63%	54.17	21.40	153.07%
INTEREST COST	2.53	1.81	39.82%	4.48	3.46	29.42%
DEPRECIATION AND AMORTISATION	0.96	0.76	26.74%	1.83	1.51	20.98%
PROFIT BEFORE TAXES	32.67	6.74	384.83%	47.67	16.34	191.73%
PROFIT AFTER TAXES	24.20	5.03	380.74%	35.39	12.12	192.08%
EPS (₹)	6.52	1.40	364.49%	9.70	3.38	187.05%

**†** 366% H2FY24 Revenue from Operations at ₹245.12 Crore as compared to ₹52.64 Crore in H2FY23 **†** 381% H2FY24 PAT at ₹24.20 Crore as compared to ₹5.03 Crore in H2FY23 **↑** 364% H2FY24 EPS at ₹6.52 as compared to ₹1.40 in H2FY23

#### Balance Sheet Summary (Consolidated)



(₹ IN CR)

Particulars	FY24	FY23
SHAREHOLDERS FUND	266.75	32.68
NON-CURRENT LIABILITIES	20.55	6.90
CURRENT LIABILITIES	126.41	55.19
TOTAL	413.71	94.77
NON-CURRENT ASSETS	47.02	25.67
CURRENT ASSETS	366.69	69.10
TOTAL	413.71	94.77

↑ 716%

FY24 Shareholders
Fund at ₹266.75
Crore as compared
to ₹32.68 Crore in
FY23

## Cashflow Statement Summary (Consolidated)



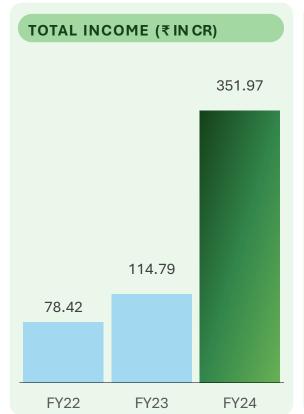
(₹ IN CR)

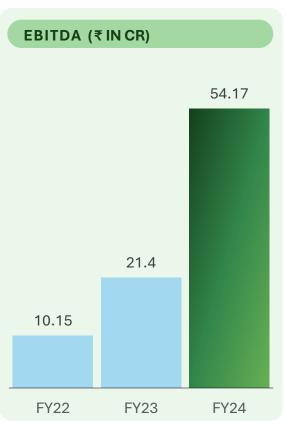
Particulars	FY24	FY23
CASHFLOW FROM OPERATING ACTIVITIES	-42.14	11.86
CASHFLOW FROM INVESTING ACTIVITIES	-13.23	-5.40
CASHFLOW FROM FINANCING ACTIVITIES	213.89	-6.12
TOTAL	158.52	0.34
CASHFLOW AT START OF THE YEAR	3.55	3.21
CASHFLOW AT END OF THE YEAR	162.07	3.55

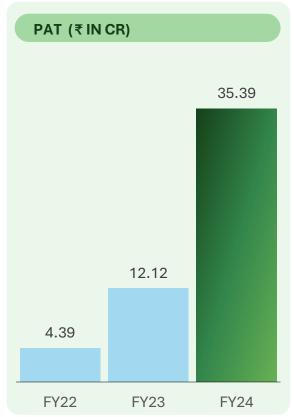


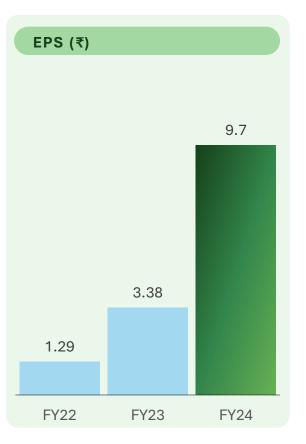
## Financial **Highlights**











## Ratios **Summary**







14 KP GREEN ENGINEERING LIMITED



## Revenue Performance Highlights

- In a year marked by strategic triumphs, our consolidated Total Income surged by an extraordinary growth of 206.63%, reaching a majestic sum of INR 351.97 Crore, up from INR 114.79 Crore the previous year.
- Our EBITDA grew by 153.23% to INR 53.98 Crore, reflecting strong operational efficiency and effective cost management.
- PAT surged by an impressive 192.08%, thereby clocking INR 35.39 Crore, reflecting our robust profitability and sound fiscal practices.
- EPS reached a remarkable Rs. 9.70, marking a substantial increase from Rs. 3.38, underlining our commitment to delivering shareholder value.

#### Investment Rationale



#### Strong Leadership



Founded by Dr. Farukbhai Gulambhai Patel, the company benefits from experienced leadership and a professional team with a solid track record in renewable energy.

## Robust Execution Capabilities



With a significant manufacturing facility in Vadodara and plans for expansion, KP Green Engineering showcases strong execution capabilities and growth potential.

## Consistent Financial Growth



The company has shown strong financial performance, with significant growth in income and profit over recent years.

#### Diversified Business Strategy



KP Green Engineering plans to diversify its product and service portfolio, including new high-demand products, enhancing operational efficiency and customer satisfaction.



## Competitive Edge & Customer Focus

The company aims to maintain its competitive edge through quality products and optimal resource utilization while prioritizing customer satisfaction.

## Glimpse of Upcoming Expansion of Facilities







#### **Image Captions:**

- 1. Land parcel at the Matar site
- 2. Site preparation & civil works started at the new site
- 3. Artistic impression of the new facility
- 4. Artistic impression of the new facility
- 5. Artistic impression of the new facility

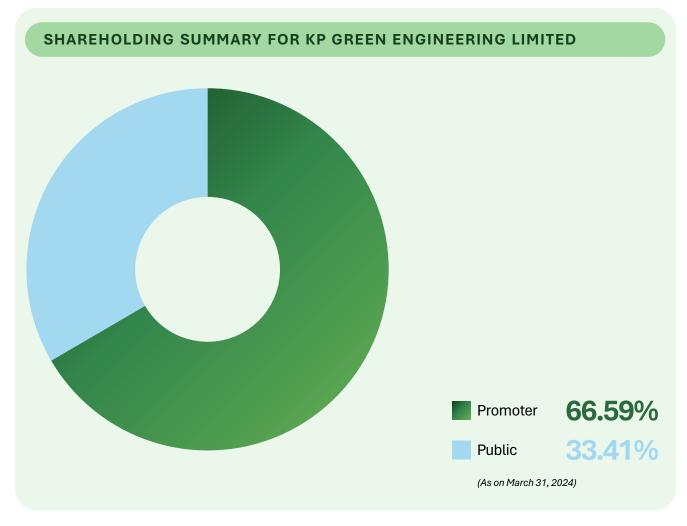






#### Market **Statistics**





CURRENT MARKET PRICE
(AS ON APRIL 19, 2024)

52 WEEK HIGH/LOW

₹ 501/200

MARKET CAPITALIZATION
(AS ON APRIL 19, 2024)

SHARES OUTSTANDING

5 Cr

BSE SCRIP CODE

₹ 481.30



## Thank You

MARCH 2024
INVESTOR PRESENTATION

#### COMPANY DETAILS

#### **KP GREEN ENGINEEERING LIMITED**

'KP House', Near KP Circle, Opp. Ishwar Farm Junction BRTS, Canal Road, Bhatar, Surat -395017, Gujarat, India.

*Tel:* 0261-2244757

**E-mail:** compliance@kpgroup.co



#### Disclaimer



No representation or warranty, express or implied, is made as to, and no reliance should be placed on, the fairness, accuracy, completeness or correctness of the information or opinions contained in this presentation. Such information and opinions are in all events not current after the date of this presentation. Certain statements made in this presentation may not be based on historical information or facts and may be "forward looking statements" based on the currently held beliefs and assumptions of the management of KP Green Engineering Limited (Formerly known as K P Buildcon Private Limited), which are expressed in good faith and in their opinion reasonable, including those relating to the Company's general business plans and strategy, its future financial condition and growth prospects and future developments in its industry and its competitive and regulatory environment. Forward-looking statements involve known and unknown risks, uncertainties and other factors, which may cause the actual results, financial condition, performance or achievements of the Company or industry results to differ materially from the results, financial condition, performance or achievements of the Company or industry results to differ materially from the results, financial condition, performance or achievements of the Company or industry results to differ materially from the results, financial condition, performance or achievements expressed or implied by such forward-looking statements, including future changes or developments in the Company's business, its competitive environment and political, economic, legal and social conditions. Further, past performance is not necessarily indicative of future results. Given these risks, uncertainties and other factors, viewers of this presentation are cautioned not to place undue reliance on these forward-looking statements. The Company disclaims any obligation to update these forward-looking statements to reflect future events or developments. This presentation is for general information