

2nd May 2024

BSE Limited

P J Towers,
Dalal Street,

Mumbai – 400001.

National Stock Exchange of India Limited

Exchange plaza,

Bandra-Kurla Complex,

Bandra (E), Mumbai – 400051.

Scrip Code: 512599 Scrip Code: ADANIENT

Sub: Submission of Media Release and Investor Presentation on Audited Financial Results (Standalone and Consolidated) for the quarter and year ended 31st March 2024

Dear Sir/Madam,

In continuation to Outcome of Board Meeting dated 2nd May, 2024, we hereby submit:

- Media Release dated 2nd May, 2024 on the Audited Financial Results (Standalone and Consolidated) for the quarter and year ended 31st March, 2024, as **Annexure** "A".
- 2. Presentation on performance highlights of the Company for the Audited Financial Results (Standalone and Consolidated) of the Company for the quarter and year ended 31st March, 2024 as **Annexure "B"**. The same is being uploaded on the Company's website at www.adanienterprises.com.

Kindly take the above on your records.

Thanking you,

Yours faithfully, For **Adani Enterprises Limited**

Jatin Jalundhwala Company Secretary & Joint President (Legal)

Encl: As above

Adani Enterprises Limited "Adani Corporate House", Shantigram, Near Vaishno Devi Circle, S. G. Highway, Khodiyar Ahmedabad 382 421 Gujarat, India CIN: L51100GJ1993PLC019067 Tel + 91 79 2656 5555 Fax + 91 79 2555 5500 investor.ael@adani.com www.adanienterprises.com



Media Release

Adani Enterprises Ltd announces Q4 and FY24 Results

Consolidated EBIDTA for FY24 increased by 32% to Rs. 13,237 cr
Consolidated PBT for FY24 increased by 56% to Rs. 5,640 cr
Incubating businesses Consolidated EBIDTA grew by 47% YoY
India's first large-sized ingot-wafer unit of 2 GW capacity operational
Adani's copper unit of 500 KTPA in Mundra operational

Editor's Synopsis

Consolidated highlights FY24 (YoY)

- EBIDTA increased by 32% to Rs. 13,237 cr
- PBT increased by 56% to Rs. 5,640 cr
- ANIL Ecosystem EBIDTA increased by 4.6x to Rs. 2,296 cr
- Airports EBIDTA grew by 45% to Rs. 2,437 cr
- Air Passenger Traffic increased by 19% to 88.6 million

Consolidated highlights Q4 FY24 (YoY)

- EBIDTA stood at Rs. 3,646 cr vs Rs. 3,974 cr in Q4 FY23 (Q4 FY23 included cumulative EBIDTA of Rs. 1,038 Cr for 3 HAM Projects in Road business)
- PBT stood at Rs. 1,322 cr vs Rs. 1,554 cr in Q4 FY23 in line with above
- ANIL Ecosystem EBIDTA increased by 6.2x to Rs. 641 cr
- Airports EBIDTA grew by 130% to Rs. 662 cr

Business highlights

- ANIL Solar Manufacturing division has successfully commissioned India's first largesized monocrystalline ingot and wafer unit of 2 GW capacity
- Adani's copper unit under Kutch Copper Ltd commissioned the 500 KTPA greenfield copper refinery project showcasing the Adani Group's ability to plan and execute largescale projects in record time
- Adani Airports inaugurated Phase I of Integrated terminal 3 of Lucknow Airport
- AdaniConneX's orderbook increased to 210 MW from 112 MW

Ahmedabad, May 2, 2024: Adani Enterprises Ltd (AEL), part of the Adani Group, today announced its results for the quarter and year ended March 31, 2024

The emerging core infra businesses comprising of ANIL Ecosystem, Airports and Roads are making significant strides in their operational performance. The contribution of these businesses to the overall EBIDTA has consistently increased to 45% for FY24 compared to 40% in FY23.



"Adani Enterprises has once again validated its position not only as the premier business incubator in India but also as a global leader in infrastructure development," said **Mr Gautam Adani, Chairman of the Adani Group**. "AEL's resilient growth model of incubation confirms the operational and organizational excellence. This is supported by high ratings and fully funded growth. Our commitment to excellence in project management and operations continues to set global benchmarks, ensuring sustainable long-term value creation for our stakeholders. We remain dedicated to corporate governance, meticulous compliance, robust performance and effective capital flow management."

Consolidated Financial Highlights

(Rs. in Crore)

Particulars	Q4 FY23	Q4 FY24	YoY Change	FY23	FY24	YoY Change
Total Income	29,311	29,630	1%	1,28,734	98,282	(24%)
EBIDTA	3,974	3,646	(8%)	10,012	13,237	32%
Profit Before Tax	1,554	1,322	(15%)	3,607	5,640	56%
Profit After Tax ¹	735	449	(39%)	2,464	3,240	31%
Cash Accruals ²	2,249	1,662	(26%)	5,277	7,076	34%

Note: 1. PAT attributable to owners 2. Cash Accruals is equal to Profit Before Tax + Depreciation - Current Taxes

Incubating Businesses Financial Highlights

Business	Particulars	Q4 FY23	Q4 FY24	YoY Change	FY23	FY24	YoY Change
ANIL	Total Income	908	2,775	2.1x	3,567	8,741	145%
	EBIDTA	89	641	6.2x	411	2,296	4.6x
Ecosystem	PBT	35	536	14.3x	152	1,884	11.4x
	Total Income	1,657	2,195	32%	5,989	8,062	35%
Airports	EBIDTA	288	662	130%	1,681	2,437	45%
	PBT	(275)	29	111%	(538)	(68)	87%

Operational Highlights

Business		UoM	Q4 FY23	Q4 FY24	YoY Change	FY23	FY24	YoY Change
ANIL	Module Sales	MW	315	797	153%	1,275	2,679	110%
Ecosystem	WTG	Sets	-	47	# ¹	-	54	# ¹
AAHL - Airports	Pax movement	Mn	21.3	23.2	9%	74.4	88.6	19%
	ATMs	,000	146.4	153.0	5%	538.7	593.8	10%
	Cargo	Lacs MT	1.8	1.7	(9%)	7.8	8.1	3%
ARTL - Roads	Construction	Lane-KMs	37.7	284.6	7.5x	284.1	514.8	81%
Mining	Production	MMT	10.0	11.4	14%	29.7	32.5	9%
Services	Dispatch	MMT	7.9	10.7	35%	25.4	30.9	22%
IRM	Volume	MMT	20.5	24.7	21%	88.1	82.1	(7%)

^{#1} Commercial production and supply of WTG sets started from Q3 FY24 I UoM: Unit of Measurement

Adani Enterprises Ltd (CIN No: L51100GJ1993PLC019067)

Registered Office:

"Adani Corporate House", Shantigram, Near Vaishno Devi Circle, S.G. Highway, Khodiyar, Ahmedabad 382 421, Phone: 079-26565555; Fax: 079-26565500; Email: info@adani.com; Website: www.adanienterprises.com



Business Updates:

Adani New Industries Ecosystem

Solar manufacturing

- India's first large-sized monocrystalline ingot and wafer unit of 2 GW capacity operational
- The TopCon Cell line of 2.0 GW became operational in March 2024

Wind Turbine manufacturing

- Order Book at 254 sets
- Provisional Type Certificate received from WindGuard Certification GmbH for Prototype 2 using ANIL blades
- ANIL 5.2MW WTG recognized as Bronze winner among the up to 5.6 MW capacity WTGs globally by Windpower

AdaniConnex Pvt Ltd (ACX - Data Center)

Noida Data Center

 Construction Completion ~81% of 50MW core & shell + 10 MW MEP (Mechanical, Electrical & Plumping works)

Hyderabad Data Center

Construction Completion ~88% for Phase I - 9.6 MW

Pune Data Center

• Pune I ~10% and Pune II ~18% for Phase I - 9.6 MW

Order Book & Awards

- 210+ MW Order book from Hyperscale & Enterprise customers
- AdaniConneX's Al based safety analytics tool has been honored with Gold SKOCH ESG Award 2024
- AdaniConneX's Hyderabad site first in India to receive Five-star grading from British safety council

Adani Airports Holdings Ltd (AAHL - Airports)

- Air passenger traffic showed a strong growth of 19% in FY24
- Inaugurated Phase I of Integrated terminal 3 of Lucknow airport
- During the quarter 10 New Routes, 7 New Airlines and 18 New Flights added
- Mumbai Airport won the Cargo Airport of the Year India Award The STAT Times International Award for Excellence in Air Cargo demonstrates the best in quality of service and performance



About Adani Enterprises Ltd

Adani Enterprises Limited (AEL) is the flagship company of Adani Group, one of India's largest business organisations. Over the years, Adani Enterprises has focused on building emerging infrastructure businesses, contributing to nation-building and divesting them into separate listed entities. Having successfully built sizeable and scalable businesses like Adani Ports & SEZ, Adani Energy Solutions, Adani Power, Adani Green Energy, Adani Total Gas and Adani Wilmar, the company has contributed to make India self-reliant with our robust businesses. This has also led to significant returns to our shareholders for three decades.

The next generation of its strategic business investments are centered around green hydrogen ecosystem, airport management, data center, roads and primary industries like copper and petrochem - all of which have significant scope for value unlocking.

For more information, please visit www.adanienterprises.com

For more information please contact:

Roy Paul
Adani Group,
Corporate Communication
Tel: +91-79-25556628
roy.paul@adani.com

Investor Relations Connect:

Saurabh Shah	Manan Vakharia			
Adani Enterprises Ltd	Adani Enterprises Ltd			
Tel: +91-79-25555266	Tel: +91-79-25556140			
saurabh.shah1@adani.com	mananj.vakharia@adani.com			



Adani Enterprises Ltd

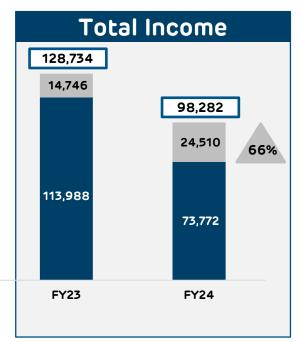
Earnings Presentation Q4 FY24

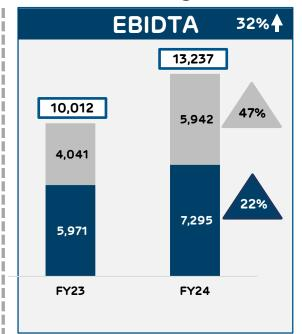


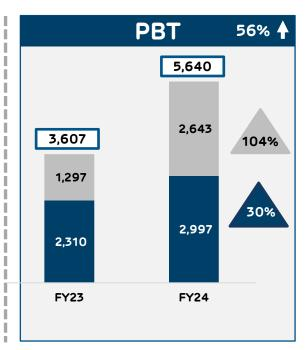




Results at glance







Established Businesses Incubating Businesses (core infra)





ANIL
Green Hydrogen Ecosystem
Total Income

Airports

Total Income

8,062 Cr +35%

EBIDTA

2,437 Cr +45%

Roads

Total Income

7,595 Cr +47%

EBIDTA

1,231 Cr

Emerging Core Infra Businesses consistent contribution to growth journey

← 45% of Total EBIDTA

Content

01

Adani Group Overview 02

Company Profile

03

Business Highlights



04

Operational Performance

05

Financial Highlights

06

ESG Highlights



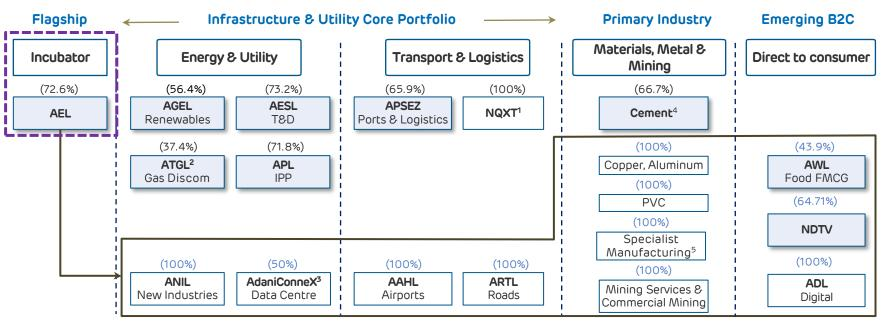
Appendix

Adani Group Overview

Adani Portfolio: A World class infrastructure & utility portfolio







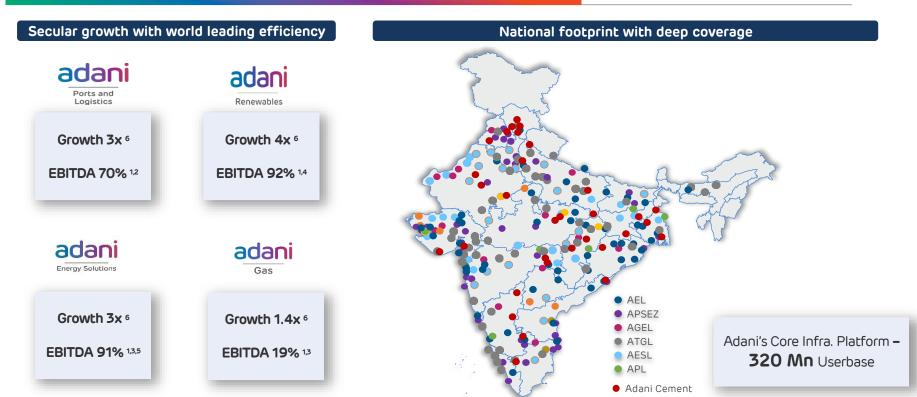
(%): Promoter equity stake in Adani Portfolio companies (%): AEL equity stake in its subsidiaries

A multi-decade story of high growth centered around infrastructure & utility core

1. NQXT: North Queensland Export Terminal | 2. ATGL: Adani Total Gas Ltd, JV with Total Energies | 3. Data center, JV with EdgeConnex | 4. Adani Cement includes 66.74% stake in Ambuja Cements which in turn owns 50.05% in ACC Limited. Adani directly owns 6.64% stake in ACC Limited. Ambuja Cements Ltd. holds 60.44% stake in Sanghi Industries Ltd. | 5. Includes the manufacturing of Defense and Aerospace Equipment | AEL: Adani Enterprises Limited; APSE2: Adani Ports and Special Economic Zone Limited; AESL: Adani Energy Solutions Limited; Tons Transmission & Distribution; APL: Adani Power Limited; AGEL: Adani Green Energy Limited; AAHL: Adani Aliport Holdings Limited; ARTL: Adani Roads Transport Limited; ANTL: Adani New Industries Limited; AWL: Adani Wilmar Limited; ADL: Adani Digital Limited; IPP: Independent Power Producer | NDTV: New Delhi Television Ltd | PVC: Polyvinyl Chloride | Promotors holding are as on 31st March, 2024.

Adani Portfolio: Decades long track record of industry best growth with national footprint adani





Note: 1. Provisional Data for FY24 (FY 23A for APSEZ): 2. Margin for indian ports business only. Excludes forex gains/losses: 3. EBITDA = PBT + Degreciation + Net Finance Costs - Other Income: 4. EBITDA Margin represents EBITDA earned from power supply 5. Operating EBITDA margin of transmission business only, does not include distribution business, 6. Growth pertains to expansion and development aligned with market growth. Growth of respective Adam portfolio company vs. Industry growth is as follows: APSEZ's cargo volume surged from 113 MMT to MMT 339(13%) between 2014 and 2023, outpacing the industry's growth from 972 MMT to 1433 MMT (4%). AGEL's operational capacity expanded from 0.3 GW to 10.9 GW (57%) between 2016 and 2024, surpassing the industry's growth from 46 GW to 143.6 GW (15%). AESL's transmission length increased from 6,950 ckm to 20,509 ckm (14%) between 2016 and 2024, surpassing the industry's growth from 3,41,551 ckm to 4,85,544 ckm (4%). ATGL expanded its geographical areas from 6 to 52 (27%) between 2015 and 2024, outperforming the industry's growth from 62 to 307 (19%). PBT- Profit before tax, ATGL-Adani Total Gas Limited, AEL: Adani Enterprises Limited, APSEZ: Adani Ports and Special Economic Zone Limited, AESL: Adani Energy Solutions Limited, APL: Adani Power Limited, AGEL: Adani Green Energy Limited I Growth represents the comparison with respective industry segment.

Adani Portfolio: Repeatable, robust & proven transformative model of investment adani



Phase

Development



Operations



Post Operations

Center of Excellence

Project Management & Assurance Group (AIIL)

AIMSL1

Policy - Strategy - Risk

Capital Mgmt

Activity

erformance

Õ

Origination

- · Analysis & market intelligence
- Viability analysis
- Strategic value
- · Site acquisition

Site Development

- Concessions & regulatory agreements
- Investment case development

- Construction
- Engineering & design
- Sourcing & quality levels
- Equity & debt funding at project
- Life cycle O&M planning

Operation

- Asset Management plan
- Redesigning capital structure of assets
- Operational phase funding consistent with asset life

India's Largest Commercial Port (at Mundra)

Highest Margin among Peers



Longest Private HVDC Line in Asia (Mundra - Mohindergarh)



Highest line availability



2,140 MW Hybrid cluster operationalized in Rajasthan in FY23





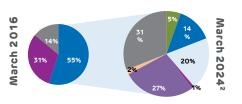
Energy Network Operation Center (ENOC)



Centralized continuous monitoring of plants across India on a single cloud based platform



- **Duration** Risk Matching
- Forex Currency Risk Management
- Interest Rate Risk management
- Governance & Assurance (ABEX -Adani Business Excellence)



NBFCs & FIs

Note 1 Adani Environmental Resource Management Services Ltd. (additional company is being proposed) I 2 Based on provisional FY 24 data. O&M: Operations & Maintenance, HVDC: High voltage, direct current, PSU: Public Sector Undertaking (Public Banks in India), GMTN: Global Medium-Term Notes SLB: Sustainability Linked Bonds, AEML: Adani Electricity Mumbai Ltd., AIMSL: Adani Infra Mgt Services Pvt Ltd, IG: Investment Grade, LC: Letter of Credit, DII: Domestic Institutional Investors, COP26: 2021 United Nations Climate Change Conference; AGEL: Adani Green Energy Ltd., NBFC: Non-Banking Financial Company I AllL: Adani Infra India Limited

Pvt. Banks

Company Profile

AEL: A Successful Incubator



Development Operations

Attractive Incubation Record

Strong incubation record

Year 2015 > APSEZ, APL & AESL Year 2018 > AGEL & ATGL

Green Hydrogen Ecosystem

Integrated manufacturing for generating low-cost green hydrogen

Ingots, Wafers, Cells, Modules, Wind turbines & Electrolysers

Business Model

B2B Model

ANIL Ecosystem, Data Center, Roads **B2C Model**

Airports, Digital & Food FMCG

Global Recognition

Rigorous Testing & Certification backed operations to meet global standards

e.g. Wind manufacturing unit having largest WTG of 5.2 MW received type certification from WINDGUARD

Technology backed operations

Consistent upgradation in technology for business efficiencies

e.g. TopCon technology in Modules, OMCCC in Roads

Capacity Enhancement

Scaling size in Top Line & Asset Base

ANIL Ecosystem Module & Cell - 4 GW ANIL Ecosystem Ingot & Wafer - 2 GW ANIL Ecosystem WTG - 1.5 GW Roads Project @ 5000+ L-Kms

Value to shareholders

Significant value creation for shareholders

- CAGR @ 33.6% over 29 Years
- Market Cap @ USD 43.7 Bn#

Efficient Capital Management

Capital management plan

in line with underlying business philosophy

Net Debt /Equity ratio at 0.7x In FY24

ESG Governance

Scored 49/100 in S&P/DJSI assessment which is significantly better than average industry average score of 20/100

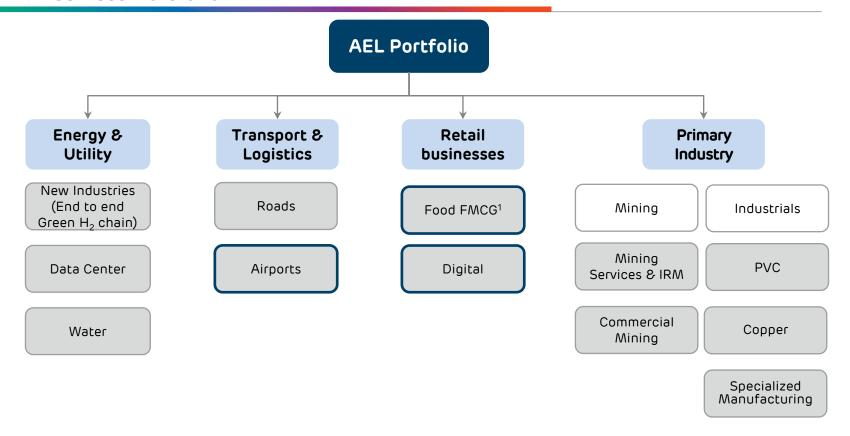
AGEL: Adani Green Energy Ltd; AESL: Adani Energy Solutions Ltd; ATGL: Adani Total Gas Ltd; B2C: Business to Consumer; APSEZ: Adani Ports and Special Economic Zone Ltd; FMCG: Fast-moving consumer goods; ESG: Environmental, Social, and Governance; CAGR: Compounded Annual Growth Rate; I WTG – Wind Turbine Generator I CRC: Corporate Responsibility Committee I FMCG: Fast-moving consumer goods OMCCC: Operations & Maintenance Command & Control Center

Value

Creation

AEL: Business Portfolio





> Consumer Facing Businesses

^{1.} Food FMCG business (Adani Wilmar Limited)

Business Highlights

AEL: Business Highlights – ANIL Ecosystem



Solar Manufacturing

- ANIL Solar Manufacturing division has **successfully** commissioned 2 GW Ingot-Wafer plant in March-24
 - India's first large-sized monocrystalline ingot and wafer unit of 2 GW capacity compatible for both wafer thickness of 182 mm and 210 mm
- The TopCon Cell line of 2 GW became operational in Mar-24

Wind Turbine Manufacturing

- Provisional Type Certificate received for prototype-2 using ANIL blades from WindGuard Certification GmbH
- ANIL 5.2 MW WTG recognized as Bronze winner among the 5.6MW capacity WTGs globally by Windpower









Surface Grinder







Mono Squarer

Wire Saw

Wafer Inspection System



ANIL Blade

AEL: Business Highlights



Airports

- Inaugurated Phase I of Integrated terminal 3 of Chaudhary Charan Singh International Airport Lucknow
 - Phase I of the world-class terminal can cater to 8 million passengers p.a. with elevated pathways separating the arrival and departure flows
- During the quarter 10 New Routes, 7 New Airlines and 18 New Flights added
- Mumbai Airport won the Cargo Airport of the Year India Award
 - The STAT Times International Award for Excellence in Air Cargo demonstrates the best in quality of service and performance

Data Center

- AdaniConneX's Al based safety analytics tool has been honored with Gold SKOCH ESG Award 2024
- AdaniConneX's Hyderabad Site first in India to receive Five-Star Grading from British Safety Council

Copper

- Adani's copper unit in Mundra begins operations in March 2024
 - Commissioned the first unit of its greenfield copper refinery project showcasing the Adani Group's ability to plan and execute largescale projects in record time

Business Updates


AEL: Energy & Utility – Adani New Industries Ltd (ANIL)

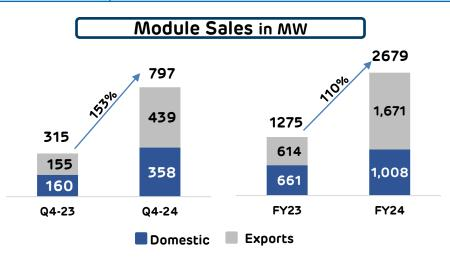


Integrated Manufacturing Solar



Plant	Capacity	Status
Cell & Module (TopCon)	2 GW	Module line operationalCell line operational from Mar-24
Cell & Module (MonoPerc)	2 GW	■ Module & Cell line operational
Ingot & Wafer	2 GW	Operational from Mar-24





GW: Giga Watt I MW: Mega Watt

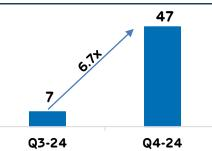
AEL: Energy & Utility – Adani New Industries Ltd (ANIL)



Integrated Manufacturing Wind



WTG	Sets	Sup	ply
-----	------	-----	-----



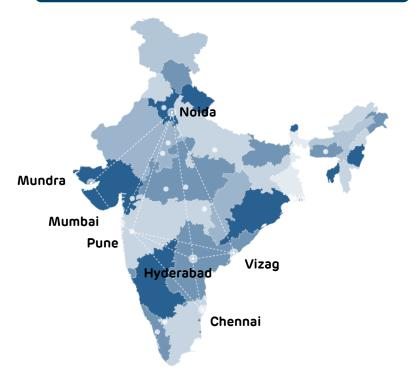
Plant	Capacity	Certification
India's largest capacity WTG 5.2 MW	1.5 GW	ISO 9001:2015 (Nacelle Plant)IECRE-IEC (for global WTG supply)

- Order Book at 254 Sets
- Working Prototype 2 using ANIL blades
 - Provisional Type Certificate received from WindGuard Certification GmbH
- Blade, Nacelle & Hub facility
 - Production commenced, Ramp up in progress
- Product Recognition & Exhibition
 - ANIL 5.2MW WTG recognized as Bronze winner among the up to 5.6 MW capacity WTGs globally by Windpower Monthly, United Kingdom
 - Exhibited at Vibrant Gujarat Expo at Gandhinagar in Jan 2024
- Technology Design & Development Center, Germany
 - Center setting up at advanced stage. Office operations started

AEL: Energy & Utility – ACX (Data Center)



Empowering Digital India with a Platform of Data Center solutions with Strong Partnership



Status

Chennai

Phase I 17 MW Operational

33 MW

Noida

Completion ~81% > 50 MW Core & Shell + 10 MW MEP

50 ww

Hyderabad

Completion ~88% > Phase I of 9.6 MW

48 ww

Pune

- Pune I Completion ~10% > Phase I of 9.6 MW
- Pune II Completion ~18% > Phase I of 9.6 MW

96 mw

Navi Mumbai

Power Infra and Pre-construction works in process

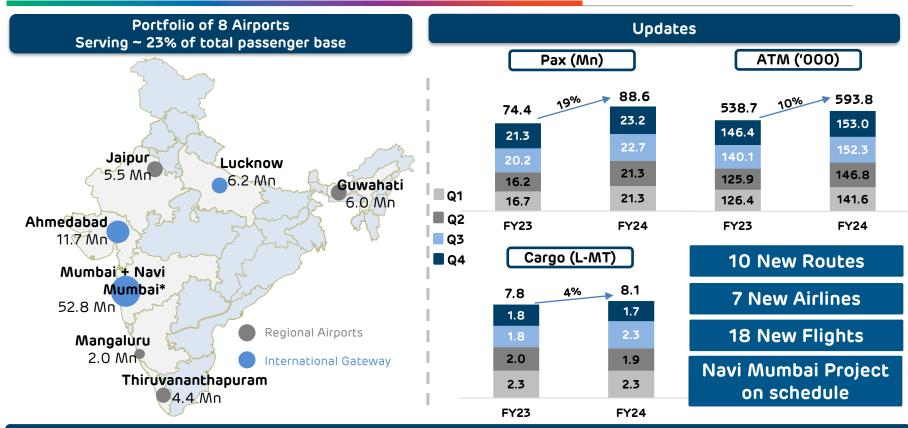
Other Updates

- Order Book 210+ MW
- Chennai Data Center uptime 100%

Goal is to have 1 GW Data Center Platform in a Decade that empowers Digital India

AEL: Transport & Logistics – AAHL (Airports)

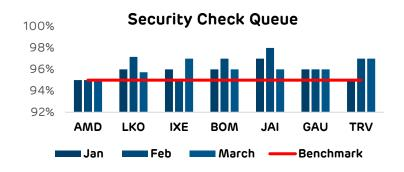


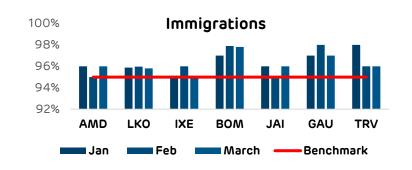


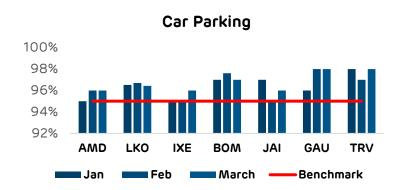
AAHL powered with 300+ Mn consumer base leveraging network effect and consumer mindset

AEL: Transport & Logistics – AAHL (Airports)

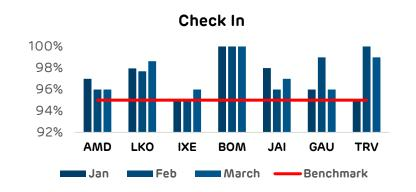






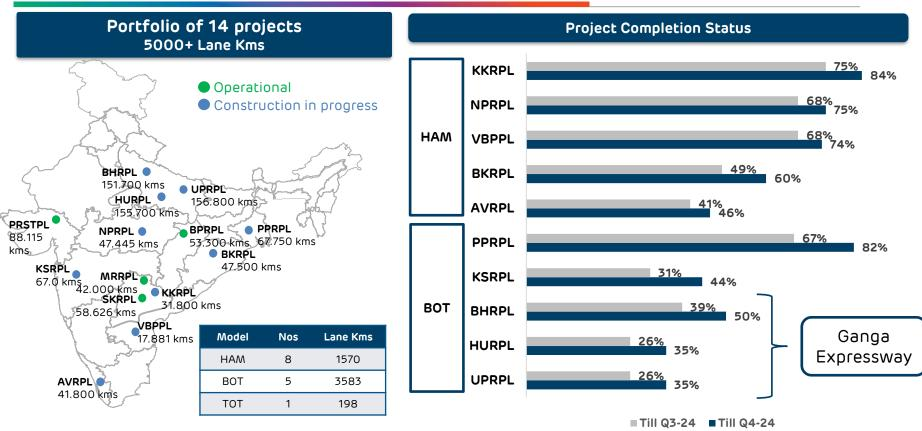


Particular	KPI Benchmark as per Guidelines
Security Check Queue	95% of peak pax < 5 mins
Immigrations	95% of peak pax wait less than 10 minutes- Arrivals/Dep.
Car Park	95% of drivers take less than 5 minutes
Check In	95% of peak pax < 5 mins



AEL: Transport & Logistics – ARTL (Roads)





AEL: Primary Industries – KCL (Copper)



Particulars	Details
Casaibu	 Refined copper - 500 KTPA - with flexibility to expand to 1,000 KTPA
Capacity	 Gold (25 TPA), Silver (250 TPA), Sulphuric Acid (1,500 KTPA), Phosphoric Acid (250 KTPA)
	Main Product: Copper Cathodes
Product Portfolio	 Value-added : Copper Rods, Phosphoric Acid, Aluminum Fluoride, Gold, Silver, Selenium
	By-product: Sulfuric Acid
COD	■ March 2024



- Physical Progress ~84%
- 19+ Million Safe Man Hours worked
- 941+ Safe Workdays



Refinery Cells commissioned





Copper Cathode production started



CCR

Operational Performance

AEL: Operational Performance – Incubating Businesses





Parameters	Q4-23	Q4-24	% Change
Module Sales (MW)	315	797	153%
WTG Supply (Sets)	-	47	# ¹

Parameters	FY-23	FY-24	% Change
Module Sales (MW)	1,275	2,679	110%
WTG (Sets)	-	54	#1



Parameters	Q4-23	Q4-24	% Change
Pax movement (Mn)	21.3	23.2	9%
ATM ('000)	146.4	153.0	5%
Cargo (Lacs MT)	1.8	1.7	(9%)

Parameters	FY-23	FY-24	% Change
Pax movement (Mn)	74.4	88.6	19%
ATM ('000)	538.7	593.8	10%
Cargo (Lacs MT)	7.8	8.1	3%



Roads

Parameters	Q4-23	Q4-24	% Change
Construction of Roads (L-KMs)	37.7	284.6	7.5x

Parameters	FY-23	FY-24	% Change
Construction of Roads (L-KMs)	284.1	514.8	81%

AEL: Operational Performance – Primary Industries



Mining Services

- 9 Mining service contracts
- 4 operational coal mine service contracts
- 1 operational Iron Ore mine service contract in Odisha

Operational	Customer/	Dispatch Qty. (MMT)		
Service Contracts	Owner	FY-23	FY-24	
PEKB	RRVUNL	9.1	5.6	
GP III	CSPGCL	3.0	3.8	
Talabira	NLCIL	10.0	12.6	
Suliyari	APMDC	1.4	5.0	
Kurmitar	OMC	1.9	3.9	
То	tal	25.4	30.9	

IRM				
Activity	UoM	FY-23	FY-24	
IRM Volume	ммт	88.1	82.1	

Activity	UoM	Q4-23	Q4-24	
IRM Volume	ммт	20.5	24.7	

Commercial Mining

Carmichael Mine, Australia

Activity	UoM	FY-23	FY-24	% Change
Coal Produced	MMT	7.7	11.2	47%♠
Coal Shipped	MMT	7.3	11.2	52%♠

Domestic Commercial Mines

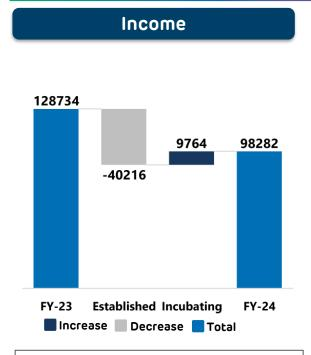
 Total portfolio of 6 Commercial Mine contracts in 5 states which are under development stage

Financial Highlights

AEL: Consolidated Financials Highlights - FY24

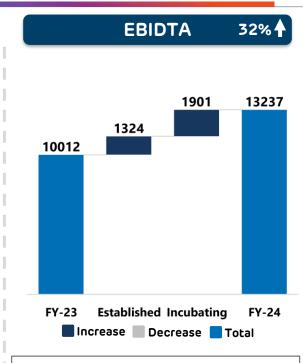


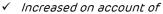




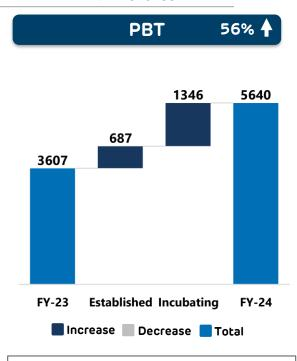


✓ IRM business impacted due to volume & correction in coal prices





- strong operational performance by ANIL Ecosystem & Airports
- Improved sales mix in IRM business

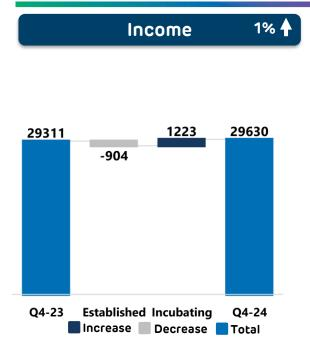


✓ Increased in line with higher EBIDTA in ANIL Ecosystem, Airports and IRM business

AEL: Consolidated Financials Highlights - Q4 FY24

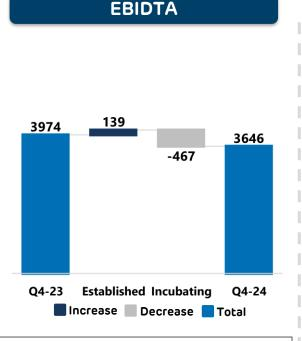


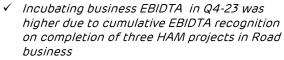


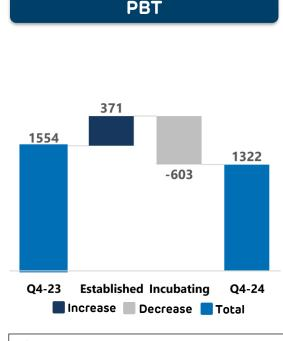




✓ Established business income lower due to inter-company elimination in Australia mining







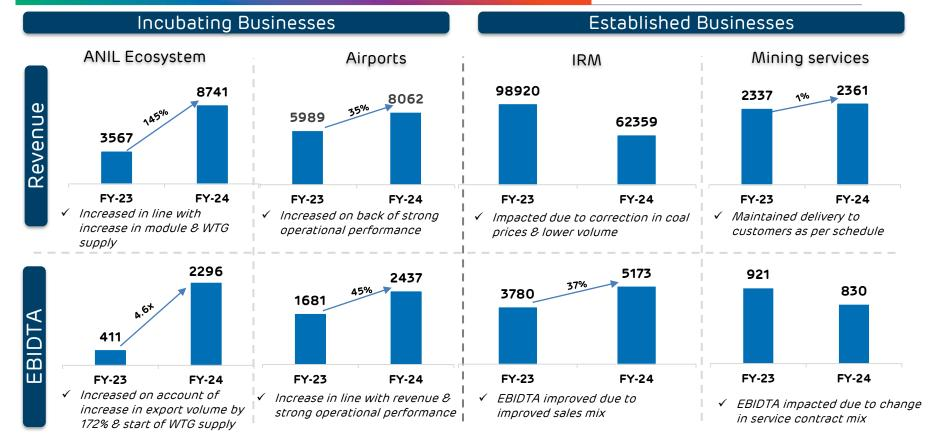
- Established business PBT increased on account of improved sales mix in IRM business
- ✓ Incubating business PBT impacted due to Road business EBIDTA

Incubating Business – [Energy & Utility – ANIL Ecosystem, Adani Connex Data Center, Transport & Logistics – Adani Airports Holdings Ltd, Adani Road Transport Ltd, Primary Industries – Copper, PVC] Established Business – [Primary Industries – IRM, Commercial Mining, Mining services]

HAM: Hybrid Annuity Model



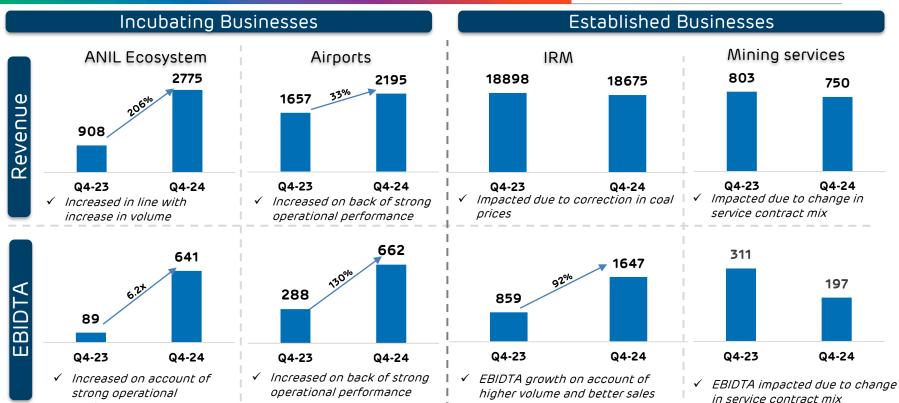




performance



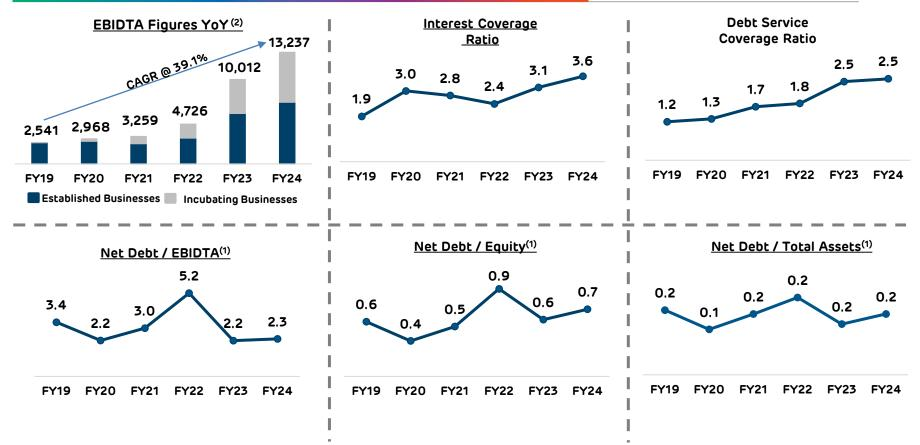




realization

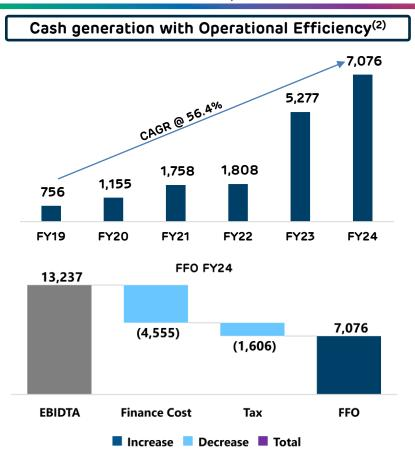
AEL: Consolidated Key Metrices

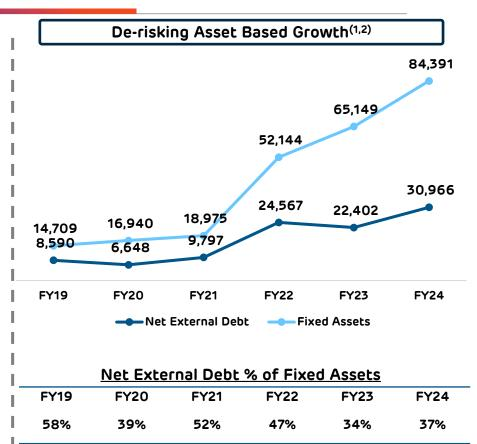




AEL: Growth with Discipline







AEL: Consolidated Debt Profile



₹ In Crores

	As at March-23				As at March-24				
Segment	Non-Current	Curren	t Debt		Non-Current	Currer			
Segment	Debt	Working	Short	Total	Debt	Working	Short	Total	
	Deoc	Capital	Term Loan		Deoc	Capital	Term Loan		
ANIL Ecosystem	1,725	760	-	2,485	3,394	616	-	4,010	
Airport	14,461	36	839	15,337	19,101	102	2	19,206	
Road	3,726	-	59	3,785	8,038	-	-	8,038	
Copper	156	-	-	156	2,526	-	1,052	3,578	
IRM	907	1,556	-	2,464	142	1,067	39	1,249	
Mining Services	688	72	150	909	895	73	10	978	
Australia Project	9,862	-	156	10,019	6,845	-	37	6,882	
Defence	101	320	-	421	68	347	-	415	
Shipping	508	-	-	508	329	-	-	329	
Oz Renewable	421	-	2	423	403	-	-	403	
Corporate & Others	1,521	37	256	1,813	3,481	10	1,547	5,039	
Total	34,076	2,782	1,462	38,320	45,222	2,216	2,687	50,124	
Constant	7.4.076	4.0		70.720	45.222	1.0	007	EO 424	
Gross Debt	34,076	4,244		38,320	45,222	4,903		50,124	
Less : Founder's Debt	10,384	160		10,544	12,051	39		12,090	
Net External Debt	23,692	4,0	84	27,776	33,171	4,8	363	38,035	

ESG Highlights

AEL: ESG – Ratings, Awards and Recognition



Ratings Due to controversies surrounding the group, the **DJSI CSA** base score of 61/100 was adjusted to 49/100 S&P Dow Jones 49 Indices (2023)which is significantly better than average A Division of S&P Global industry average score of 20/100 CDP - CC В Management level denotes that the company is (2023)(Management) taking coordinated action on climate issues Risk rating improvement from previous rating of **Sustainalytics** 34.3 36.5 CRISIL **CRISIL** 48 Increase from previous score of 44 Level 3 denotes 'Integrating into Operational Transition Pathway Initiative TPI Level 3 Decision Making' This indicates good relative ESG performance *** LSEG **LSEG** 57 and above average degree of transparency in reporting material ESG data publicly Consensus **CSRHUB®** 65 Consistent ranking above the industry average **ESG**

Awards and Recognition

AdaniConneX's Al based safety analytics tool has been honored with Gold SKOCH ESG Award 2024

CSMIA - Adani Airport won the Cargo Airport of the Year - India Award

Adani Road Transport Ltd. was honored with the Platinum Award for 'Integrated Emission Management' and the Gold Award for 'Resource Conservation'

AdaniConneX's Hyderabad Site first in India to receive Five-Star Grading from British Safety Council

MSCI

CCC

AEL: ESG Performance Highlights FY24



Incubating Businesses

ANIL Ecosystem Airports Business 14% RE in energy mix Fig. 14% RE in energy mix

Airports Business 55% 21% Y-o-Y reduction¹ in Scope 1 emission intensity² 48% Y-o-Y reduction¹ in Energy consumption intensity²

Primary Industries

Mining Services Business



9%

Y-o-Y reduction¹ in Scope 1 emission intensity³



16%

Y-o-Y reduction¹ in Scope 2 emission intensity³



19%

Y-o-Y reduction¹ in Water consumption intensity³



99%

Of waste generated is Reused and Recycled

3.41 Lacs

Total Trees planted FY23-24

Thank You

Appendix

AEL: Energy & Utility – Water



Project Model	Project / Location	Capacity	Salient Features	Concession Period (In Yrs) (Const. + O&M)
11000	Prayagraj Water Pvt Ltd (PWPL) / Uttar Pradesh	326 MLD	Project Status ~ COD Achieved	2 + 15
НАМ	Bhagalpur Waste Water Ltd(BWWL) / Bihar	45 MLD	• Project Status ~ 71%;	2 + 15
EPC	Shakkar Pench Micro Lift Irrigation Project / MP	95000 Ha	 Project Status ~ Forest Approval is under progress, Geotech work & design approval is in progress 	6+5

AEL: Transport & Logistics – AAHL (Airports)



Operational Details

Aisports	P	Passengers (In Mn)				ATM (In '000)			Cargo (In Lacs MT)			
Airports	Q4-23	Q4-24	FY-23	FY-24	Q4-23	Q4-24	FY-23	FY-24	Q4-23	Q4-24	FY-23	FY-24
Ahmedabad	3.0	3.1	10.1	11.7	22.4	23.2	80.0	87.0	0.1	0.1	0.5	0.5
Lucknow	1.5	1.6	5.2	6.2	11.3	11.3	42.3	45.5	0.0	0.0	0.1	0.2
Mangaluru	0.4	0.5	1.8	2.0	3.5	4.4	14.4	15.0	0.0	0.0	0.0	0.0
Mumbai	12.7	13.9	43.9	52.8	79.4	83.5	290.4	325.0	1.7	1.5	7.0	7.2
Jaipur	1.4	1.5	4.8	5.5	11.3	11.8	41.2	44.9	0.0	0.1	0.0	0.1
Guwahati	1.3	1.5	5.1	6.0	11.9	10.9	45.9	46.1	0.0	0.0	0.0	0.1
Thiruvananthapuram	0.9	1.2	3.5	4.4	6.5	7.9	24.6	30.1	0.0	0.0	0.0	0.0
Total	21.3	23.2	74.4	88.6	146.4	74.4	538.7	593.8	1.8	1.7	7.8	8.1

ATM - Air Traffic Movement

AEL: Transport & Logistics – ARTL (Roads)



Project Model	Project SPV / Location	Length (KMs)	Financial Closure	Project Completion Status	Concession Period (in Yrs) (Const. + O&M)
	Bilaspur Pathrapali Road Pvt Ltd (BPRPL) / Chhattisgarh	53.3	Secured	Operational	2 + 15
	Suryapet Khammam Road Pvt Ltd (SKRPL) / Telangana	58.6	Secured	Operational	2.5 + 15
	Mancherial Repallewada Road Pvt Ltd (MRRPL) / Telangana	42.0	Secured	Operational	2 + 15
HAM	Vijayawada Bypass Project Pvt Ltd (VBPPL) / Andhra Pradesh	17.9	Secured	74%	2.5 + 15
HAW	Nanasa Pidgaon Road Pvt Ltd (NPRPL) / Madhya Pradesh	47.4	Secured	75%	2 + 15
	Azhiyur Vengalam Road Pvt Ltd (AVRPL) / Kerala	40.8	Secured	46%	2.5 + 15
	Kodad Khammam Road Pvt Ltd (KKRPL) / Telangana	31.8	Secured	84%	2 + 15
	Badakumari Karki Road Pvt Ltd (BKRPL) / Odisha	47.5	Secured	60%	2.5 + 15
тот	PRS Tolls Pvt Ltd / Gujarat	49.5	Secured	Operational	0 + 20
ВОТ	Panagarh Palsit Road Pvt Ltd (PPRPL) / West Bengal	67.8	Secured	82%	2.5 + 18
DUI	Kagal Satara Road Pvt Ltd (KSRPL) / Maharashtra	65.1	Secured	44%	2 + 18

AEL: Transport & Logistics – ARTL (Roads)



Project Model	Project SPV / Location	Length (KMs)	Financial Closure	Project Completion Status	Concession Period (in Yrs) (Const. + O&M)
	Maharashtra Border Check Post Network Ltd (MBCPNL) / Maharashtra	24 BCPs	Secured	21 BCPs Operation; 2 COD Achieved	1.5 + 23
	Ganga Expressway, Uttar Pradesh	464.2			
ВОТ	Budaun Hardoi Road Pvt Ltd (BHRPL)	151.7	Secured	50%	3 + 27
	Hardoi Unnao Road Pvt Ltd (HURPL)	155.7	Secured	35%	3 + 27
	Unnao Prayagraj Road Pvt Ltd (UPRPL)	156.8	Secured	35%	3 + 27

AEL: Primary Industries – Mining Services



Type of Project	Mine	Capacity	State	Customer (Owner)	SPV Name
	Parsa East Kente Basen	15.0 MMT	Chhattisgarh	RRVUNL	Parsa Kente Collieries Ltd
	Gare Pelma III	5.0 MMT	Chhattisgarh	CSPGCL	Gare Pelma III Collieries Pvt. Ltd
	Talabira II & III	20.0 MMT	Odisha	NLCIL	Talabira (Odisha) Mining Pvt Ltd
Mining Service	Suliyari	5.0 MMT	Madhya Pradesh	APMDC	Adani Enterprises Ltd
Contracts	Parsa	5.0 MMT	Chhattisgarh	RRVUNL	Rajasthan Collieries Ltd
	Kente Extension	9.0 MMT	Chhattisgarh	RRUVNL	Rajasthan Collieries Ltd
	Gare Pelma II	23.6 MMT	Chhattisgarh	MAHAGENCO	Gare Pelma II Collieries Pvt. Ltd
	Pelma	15.0 MMT	Chhattisgarh	SECL	Pelma Collieries Ltd
Iron Ore Service Contracts	Kurmitar	6.0 MMT	Odisha	OMC	Kurmitar Iron Ore Mining Pvt Ltd





Operational Details in MMT

Mine	State	Customer	Q4	-23	Q4	-24	FY	-23	FY	-24
Mille	State	(Owner)	Р	D	Р	D	Р	D	Р	D
PEKB	Chhattisgarh	RRVUNL	4.5	3.5	1.9	1.4	11.8	9.1	6.7	5.6
Gare Pelma III	Chhattisgarh	CSPGCL	1.1	0.7	1.6	1.1	3.7	3.0	4.0	3.8
Talabira II & III	Odisha	NLCIL	2.5	2.5	4.4	4.4	10.0	10.0	12.6	12.6
Suliyari	Madhya Pradesh	APMDC	1.3	0.8	1.3	1.7	2.1	1.4	5.0	5.0
Kurmitar	Odisha	OMC	0.7	0.5	2.1	2.1	2.1	1.9	4.2	3.9
	Total		10.0	7.9	11.4	10.7	29.7	25.4	32.5	30.9

AEL: Primary Industries – Commercial Mining



Type of Project	Mine	Capacity	State	SPV Name	
	Gondulpura	4.0 MMT	Jharkhand	Adani Enterprises Ltd	
	Dhirauli		Madhya Pradesh	Stratatech Mineral Resources Pvt Ltd	
Commercial Mining	Bijahan	Bijahan 5.3 MMT		Mahanadi Mines and Minerals Pvt Ltd	
Contracts	Madheri (Northwest)	TBD	Maharashtra	MH Natural Resources Pvt Ltd	
	Purunga	TBD	Chhattisgarh	CG Natural Resources Pvt Ltd	
	Gondbahera Ujheni	4.1 MMT	Madhya Pradesh	MP Natural Resources Pvt Ltd	

ESG Framework

AEL: ESG backed by Assurance





Vision

To be a world class leader in businesses that enrich lives and contribute to nations in building infrastructure through sustainable value creation.

Our Key ESG Commitments

- No net loss to biodiversity and 100% alignment with IBBI
- Becoming a **net water positive** company
- Become a signatory to UN Global Compact (UNGC)
- Airport and data center businesses to become operational **net zero by 2030**
- **Creating shared value** for communities through integrated and sustainable development
- Achieve 'zero harm' through institutionalizing systems, controls and standards

Guiding principles

UNGC	SDG	SBTi
GRI Standard	BRSR	DJSI
TCFD	IBBI	CDP

Policy Structure

- Environment Policy
 - Energy and Emission Policy
 - Water Stewardship Policy
 - Biodiversity Policy
- Human Rights
 - Corporate Social Responsibility Policy
 - Occupational Health and Safety Policy
- Board Diversity
 - Anti-corruption and anti-bribery
 - Related Party Transaction Policy

Focus Area

- Climate Action
- Affordable and clean energy
- Clean water and sanitation
- Responsible consumption
- Biodiversity conservation
- No poverty
- Zero hunger
- Good health and well being
- Quality education
- Decent work and economic growth
- Industry, innovation & infrastructure

Policy and ESG Alignment framework backed by robust assurance program

AEL: Adopted UN Sustainable Development Goals



United Nations Sustainable Development Goals 2030

































Our Key Social Initiatives mapped to UNSDG

Women's Education 1. No Poverty

2. Zero Hunger

Multiple Locations

Sarquia

- · Own schools, digitalization and up gradation of Govt, school to provide cost free education to the needv.
- Project Suposhan undertaken by Adani Wilmar is successfully continuing its operation.

4. Quality Education Women's Health

3. Good Health & Well Being

· Partnered with self help group to educate and provide sanitary pads for safe menstrual hygiene to ensure better health.

Women's **Empowerment**

Sarguja & Tamnar

 Various projects undertaken by Gauri Self help groups for collection and marketing of Non-Timber Forest Produce

- 2. Zero Hunger
- 5. Gender Equality
- 8. Decent Work & Economic Growth

Ecology

Mundra

· Conservation of mangroves in coordination with **GUIDE**

- 7. Affordable and Clean Energy
- 13. Climate Action
- 14. Life Below Water
- 15. Life on Land

Local & Rural infra Development

Sarquia

 Organic Farming and Integrated Multi purpose business model

- 9. Industry, Innovation & Infra Structure
- 11. Sustainable Cities & Communities

Water Secure Nation

Multiple Locations · Deepening of ponds and tanks, Rooftop Rainwater Harvesting, Recharging Bore wells

6. Clean Water and Sanitation

Social philosophy drives initiatives that are aligned with UN Sustainable Development Goals

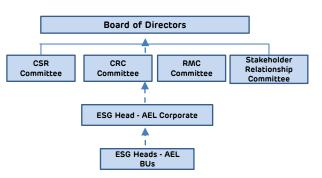
UNSDG - United Nations Sustainable Development Goals

AEL: Strong Governance Framework



Kari Garraga Assas	Vo.: Hishlishta
Key Governance Areas	Key Highlights
Board Independence	✓ 50% Independent Directors ✓ 12.5% Women Directors
& Diversity	12.5% Women Birectors
0	Corporate Responsibility Committee in place with 100% Independent Directors
Corporate	to provide assurance on ESG aspects
Responsibility, CSR & Nomination &	✓ Corporate Social Responsibility Committee in place with 67% Independent
Remuneration	Directors
Kemaneracion	✓ Nomination and Remuneration Committee with 100% Independent Directors
	✓ Audit Committee consisting of 100% Independent Directors (100% non-
Audit Oversight	promoter/ non-executive)
	✓ Statutory Auditors : M/s. Shah Dhandharia & Co. LLP
	✓ Risk Management Committee in place with 50% Independent Directors
	✓ Sub-Committees of Risk Management Committee with 67% independent
	directors:
Risk Management	■ Mergers & Acquisitions Committee
	■ Legal, Regulatory & Tax Committee
	 Commodity Price Risk Committee
	 Reputation Risk Committee
	Detailed Policy in place for Related Party Transactions (RPT) to ensure all RPTs
	are on 'arm's length' basis
Related Party	✓ All RPTs are reviewed by the Audit Committee and are duly disclosed in the
Transactions	annual report
	All RPTs beyond statutory thresholds require shareholder approval by way of
	ordinary resolution.
Stakeholders	✓ Stakeholders Relationship Committee in place with 75% Independent Directors
Relationship	Stokeholders Relationship Committee in place with 73% independent Directors
	Anti Corruption and Anti Bribery policy in place with Zero tolerance of Bribery
Anti Corruption and	and Corruption.
Anti Bribery & Code of Conduct	✓ Code Of Conduct For Board Of Directors And Senior Management in place.
	✓ Insider Trading Code in Place

ESG Governance Structure



Roles & Responsibilities of AEL Corp ESG Function

- ✓ Defining and setting ESG priorities for AEL.
- ✓ Development of ESG related policies, and procedures
- ✓ Support AEL BUs for developing transition plan to become operational net zero
- ✓ Capacity Building on ESG for businesses including training.
- ✓ Submit response to key ESG rating agencies such as DJSI and CDP and develop ESG & BRSR Report.
 - ESG target setting and monitoring performance

Roles & Responsibilities of BU ESG Team

- ✓ Create business-level ESG strategy, implementation and monitoring plan.
- ✓ Develop decarbonization strategy with an objective to become a Net Zero business
- ✓ Manage ESG related compliance obligations.
- Business specific ESG disclosures

Disclaimer



Certain statements made in this presentation may not be based on historical information or facts and may be "forward-looking statements," including those relating to general business plans and strategy of Adani Enterprises Limited ("AEL"), the future outlook and growth prospects, and future developments of the business and the competitive and regulatory environment, and statements which contain words or phrases such as 'will', 'expected to', etc., or similar expressions or variations of such expressions. Actual results may differ materially from these forward-looking statements due to number of factors, including future changes or developments in their business, their competitive environment, their ability to implement their strategies and initiatives and respond to technological changes and political, economic, regulatory and social conditions in India. This presentation does not constitute a prospectus, offering circular or offering memorandum or an offer, or a solicitation of any offer, to purchase or sell, any shares and should not be considered as a recommendation that any investor should subscribe for or purchase any of AEL's shares. Neither this presentation nor any other documentation or information (or any part thereof) delivered or supplied under or in relation to the shares shall be deemed to constitute an offer of or an invitation by or on behalf of AEL.

AEL, as such, makes no representation or warranty, express or implied, as to, and does not accept any responsibility or liability with respect to, the fairness, accuracy, completeness or correctness of any information or opinions contained herein. The information contained in this presentation, unless otherwise specified is only current as of the date of this presentation. AEL assumes no responsibility to publicly amend, modify or revise any forward-looking statements, based on any subsequent development, information or events, or otherwise. Unless otherwise stated in this document, the information contained herein is based on management information and estimates. The information contained herein is subject to change without notice and past performance is not indicative of future results. AEL may alter, modify or otherwise change in any manner the content of this presentation, without obligation to notify any person of such revision or changes.

No person is authorised to give any information or to make any representation not contained in and not consistent with this presentation and, if given or made, such information or representation must not be relied upon as having been authorised by or on behalf of AEL.

This presentation does not constitute an offer or invitation to purchase or subscribe for any securities in any jurisdiction, including the United States. No part of this presentation should form the basis of or be relied upon in connection with any investment decision or any contract or commitment to purchase or subscribe for any securities. None of our securities may be offered or sold in the United States, without registration under the U.S. Securities Act of 1933, as amended, or pursuant to an exemption from registration therefrom.

For Further info please contact:

MR. SAURABH SHAH

Finance Controller – Adani Enterprises Ltd saurabh.shah1@adani.com +91 79 2555 5266

MR. MANAN VAKHARIA

Investor Relations
mananj.vakharia@adani.com
+91 79 2555 6140

Thank You