

S FINANCIAL SERVICES LIMITED

MFSL/SEC/EQ/2024/46

April 24, 2024

To,

The Manager,

BSE Limited

Phiroze Jeejeebhoy Towers

Dalal Street

Mumbai – 400001

To,

General Manager

National Stock Exchange of India Limited

Exchange Plaza

Plot No. C/1, G Block

Bandra-Kurla Complex

Bandra (East)

Mumbai - 400051

Scrip Code: 540749, 947381 Trading Symbol: MASFIN

Dear Sir,

Sub.: Investor Presentation for the quarter & year ended on March 31, 2024

Please find enclosed herewith Investor Presentation for the quarter & year ended on March 31, 2024.

Thanking you,

Yours faithfully,

For, MAS Financial Services Limited

Riddhi Bhaveshbhai Bhayani **Company Secretary and Chief Compliance Officer**

ACS No.: 41206

Encl.: As above

Regd. Office :

Ground Floor, Narayan Chambers,

B/h Patang Hotel, Ashram Road, Ahmedabad-380 009. @ www.mas.co.in

CIN: L65910GJ1995PLC026064

C + 91(O) 079 4110 6500 / 079 3001 6500

→ + 91(O) 079 4110 6597,+ 91 (O) 079 4110 6561

mfsl@mas.co.in







INVESTOR PRESENTATION – Q4FY24















2023-24







1995-96

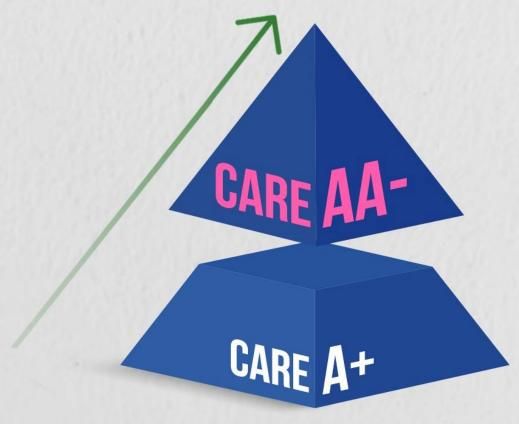
EVERY TIME WE REACK

A MILESTONE,
WE BELIEVE
WE HAVE
JUST BEGUN...



RATING UPGRADED to CARE AA- (STABLE)

from CARE A+ (Positive)



Reflection of Strong Fundamentals & Robust Financial Performance

Disclaimer

This presentation has been prepared by and is the sole responsibility of #A\$ Financial Services Limited (together with its subsidiary #A\$ Rural Housing & Mortgage Finance Limited). By accessing this presentation, you are agreeing to be bound by the trailing restrictions.

This presentation does not constitute or form part of any offer or invitation or inducement to sell or issue, or any solicitation of any offer or recommendation to purchase or subscribe for, any securities of the Company, nor shall it or any part of it or the fact of its distribution form the basis of, or be relied on in connection with, any contractor commitment, therefore. In particular, this presentation is not intended to be a prospectus or offer document under the applicable laws of any jurisdiction, including India. No representation or warranty, express or implied, is made as to, and no reliance should be placed on, the fairness, accuracy, completeness or correctness of the information or opinions contained in this presentation. Such information and opinions are in all events not current after the date of this presentation. There is no obligation to update, modify or amend this communication or to otherwise notify the recipient if information, opinion, projection, forecast or estimate set forth herein, changes or subsequently becomes inaccurate.

Certain statements contained in this presentation that are not statements of historical fact constitute "forward-looking statements." You can generally identify forward-looking statements by terminology such as "aim", "anticipate", "believe", "continue", "could", "estimate", "expect", "intend", "may", "objective", "goal", "plan", "potential", "project", "pursue", "shall", "should", "will", "would", or other words or phrases of similar import. These forward-looking statements involve known and unknown risks, uncertainties, assumptions and other factors that may cause the Company's actual results, performance or achievements to be materially different from any future results, performance or achievements expressed or implied by such forward-looking statements or other projections. Important factors that could cause actual results, performance or achievements to differ materially include, among other: (a) material changes in the regulation governing our businesses; (b) the Company's inability to comply with the capital adequacy norms prescribed by the RBI; (c) decrease in the value of the Company's collateral or delays in enforcing the Company's collateral upon default by borrowers on their obligations to the Company; (d) the Company's inability to control the level of NPAs in the Company's portfolio effectively; (e) certain failures, including internal or external fraud, operational errors, systems malfunctions, or cyber security incidents; (f) volatility in interest rates and other market conditions; and (g) any adverse changes to the Indian economy.

This presentation is for general information purposes only, without regard to any specific objectives, financial situations or informational needs of any particular person. The Company may alter, modify or otherwise change in any manner the content of this presentation, without obligation to notify any person of such change or changes.

There is a possibility of the financial results and the additional disclosures to be updated, modified or amended because of adjustments which may be required to be made on account of introduction of new standards or its interpretation, receipt of guidelines or circulars from regulatory bodies and/ or Reserve Bank of India and/or changes because of exercising any available exemptions.

Note on change in accounting policy for income recognition on direct assignment transaction:

During the quarter ended 31st March 2023 the Company is directed by Reserve Bank of India to book the gain on assignment transaction upfront in the statement of profit and loss in accordance with Ind AS 109 instead of amortising it over the period of the underlying residual tenure of the assigned loan portfolio as practiced by the Company, by exercising their judgement under para 19 of Ind AS 1 for better transparency as per the Company's view.

The new accounting policy has been implemented retrospectively and being presented from the beginning of the earliest period i.e. 1 April 2021.

Table of Contents

1	<u> </u>	05
2	GROWTH STORY	07
3	STRONG FUNDAMENTALS	11
4	STANDALONE FINANCIAL REVIEW	18
5	血A系 RURAL HOUSING & MORTGAGE FINANCE LIMITED - SUBSIDIARY	28
6	FOCUS ON ENVIRONMENT, SOCIAL, & GOVERNANCE (ESG)	34
7	UNDERSTANDING 無為多	40
8	WAY FORWARD	48
9	SHAREHOLDING PROFILE	51
10	EVENTS & MILESTONES	53

異文学 Financial Services Limited

MAS at a Glance (Standalone)

MA Financial Services was established in 1995 with an objective: "To address the financial needs of the underserved segments of the country"

25+ Years of Endeavours

₹1,01,256 Mn

Standalone AUM

12

States / Union Territory

189

Branches

12,000+

Customer locations

8,80,000+

Active Loan accounts

182

NBFCs Partnership

Sourcing Intermediaries

185



Two-Wheeler

365



Commercial Vehicle

Diversified Product Portfolio



Micro Enterprise Loans



SME Loans



Two-Wheeler Loans



Commercial Vehicle Loans



Salaried Personal Loans

Strong Distribution Network

MA has steadily entered adjacent geographies

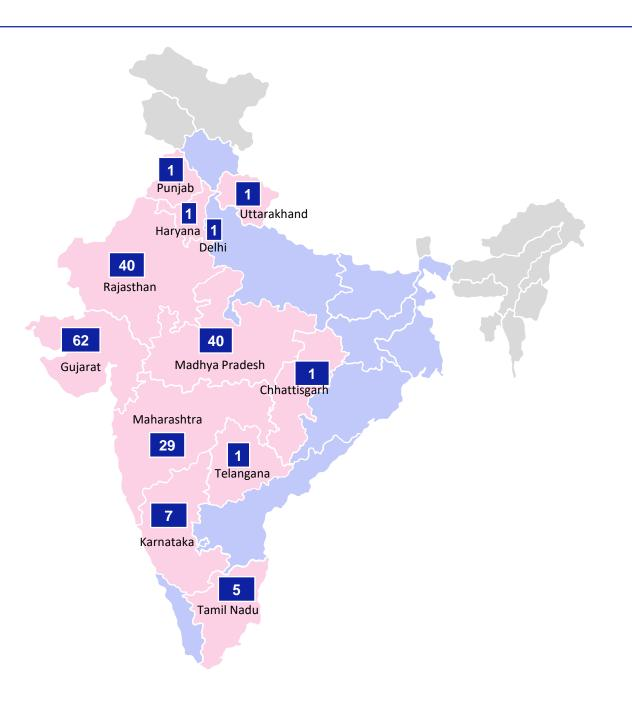
189

Branches

Pan India Network presence through

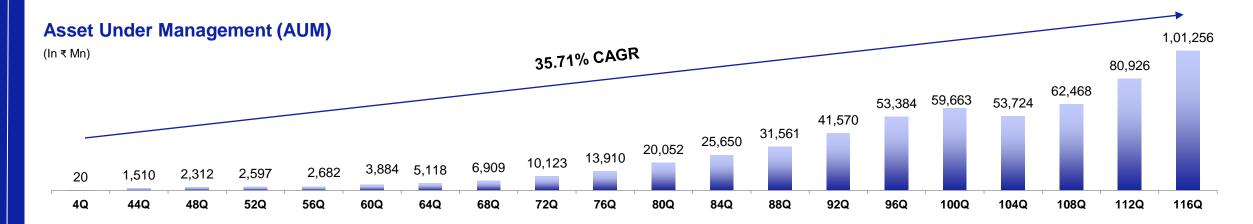
182

NBFC Partners

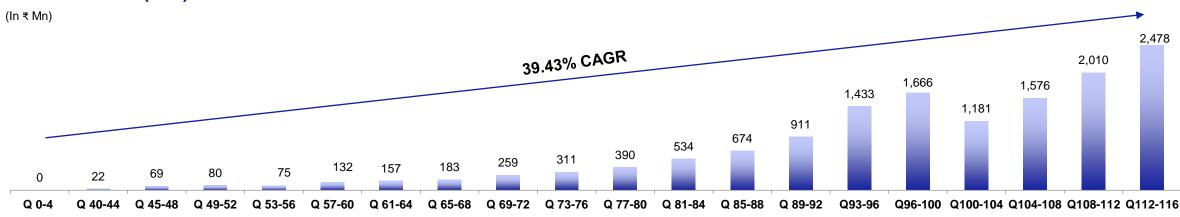




Journey of 116 Quarters



Profit After Tax (PAT)



Growing Consistently and Steadily - Our Growth Journey of Last 17 Years Since Our First Capital Raise...

Despite various micro and macro headwinds including demonetisation, GST, NBFC liquidity crisis, and COVID, MAS has displayed resilience and has delivered robust and sustainable growth

Track record of high-quality portfolio with Net Stage 3 Assets below 2% over the period

Maintained healthy return on assets and equity of around:

ROA:

2.75% - 3.00%

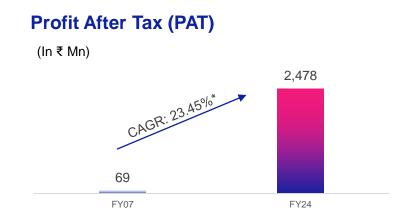
ROE:

16% - 18%

Growth journey was fuelled predominantly from internal accruals

Assets Under Management (AUM) (In ₹ Mn) 1,01,256 CAGR: 24.90%*

FY07

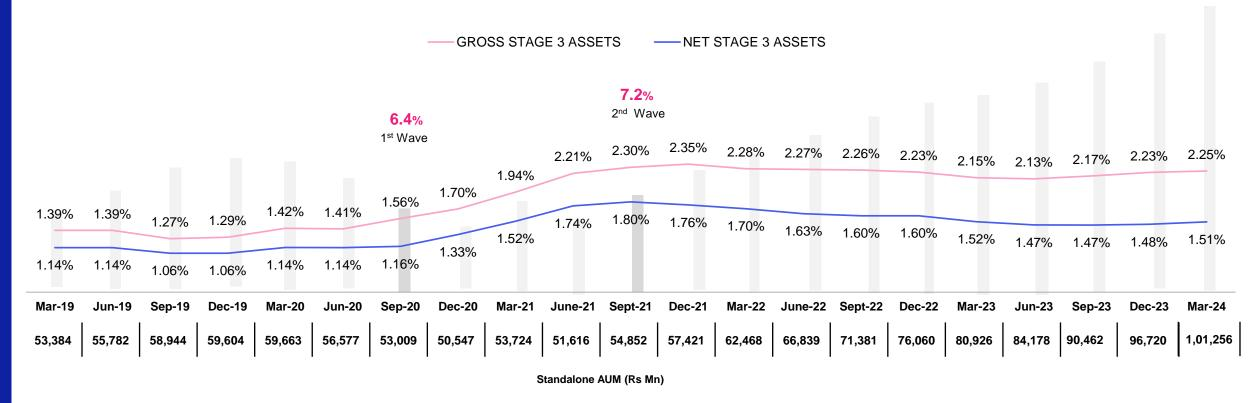




FY24

Best-in-Class Asset Quality Across Cycles and Resilience Through Systematic Shocks

Catalyst in growth of entrepreneurs, not creating just borrowers



Industry GNPA during COVID crisis

血及為 has been actively de-risking across geographies, products and distribution channels.



Diversified Product Offerings Presenting Significant Growth Opportunities

MAS focuses on serving the underserved credit needs of mid and low-income group segments

Micro-Enterprise Loans

₹43,851 Mn

Loans of up to ₹ 300,000 to Micro-Enterprises which primarily include retailers, traders, small manufacturers and service providers

₹53,067

≤ 36 months



SME Loans

₹37,339 Mn

Loans of up to ₹ 50 Mn. to SMEs which primarily include manufacturers. distributors, dealers and service providers engaged in various industries

₹19,88,877

≤ 60 months



Two-Wheeler Loans

₹**6**,701 Mn

Two-wheeler loans to our customers, which primarily include farmers, selfemployed and salaried individuals and professionals

₹65,279

≤ 36 months



Commercial **Vehicle Loans**

₹**7,477** Mn

Loans of up to ₹700,000 for the purchase of new and used CVs to small road transporters, used cars to small traders and manufactures and tractors to the persons engaged in Agricultural activities

₹4,00,565

≤ 60 months



Salaried Personal Loans

₹**5,889** Mn

Loans of up to ₹ 500,000 to the salaried individuals of the approved companies to satisfy their personal need.

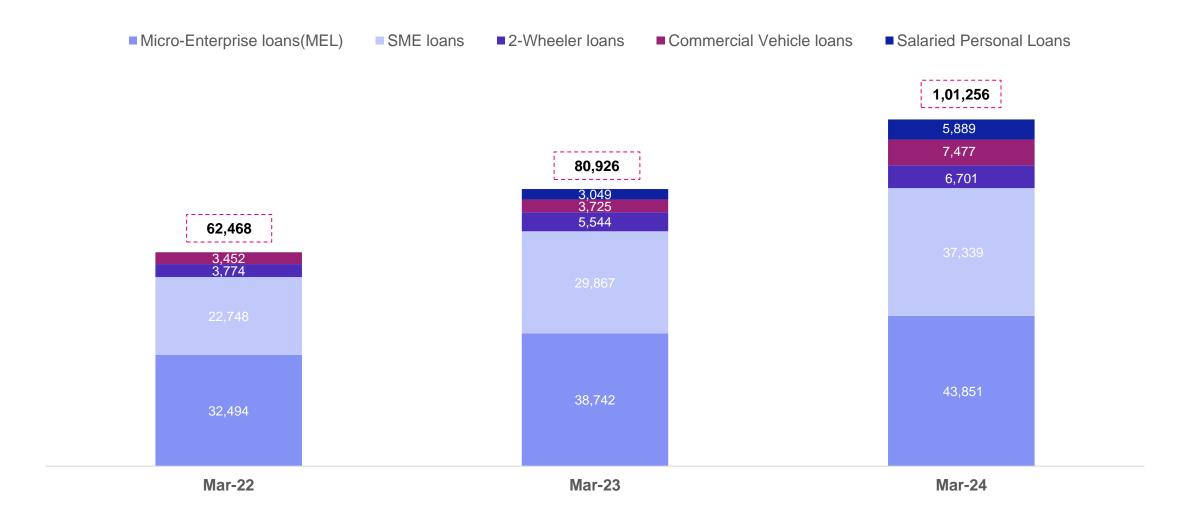
₹1,36,743

≤ 60 months



Asset Under Management – by Product Category

(In ₹ Mn.)

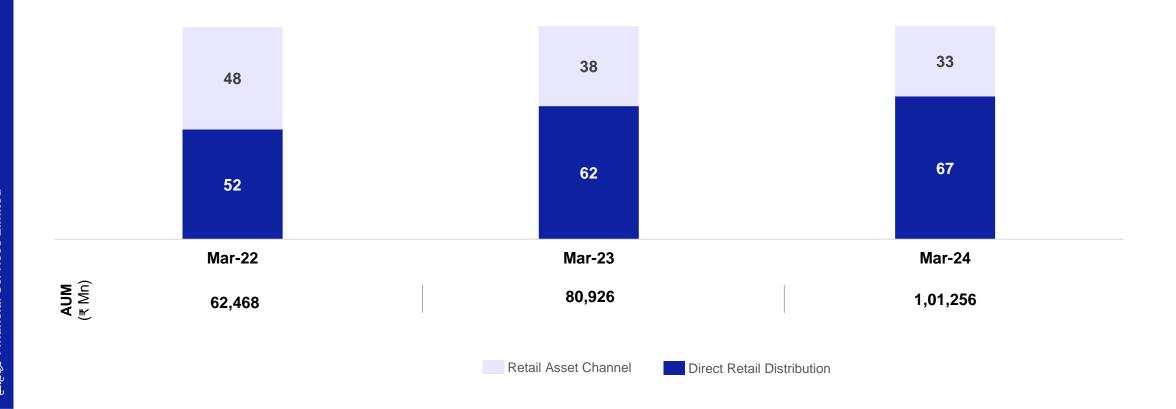


照及多 Financial Services Limited

Asset Under Management – Distribution Channel Wise

Increasing share of Direct Retail Distribution

(%)



Leveraging Technology

MAS is integrating technology across all verticals of its operations

Collaboration with 45+ APIs, enabling authentic data sourcing

Origination

- Centralised onboarding and OTP based authentication
- Seamless application management with document upload
- · Preliminary eligibility check



Decisioning

- Pre-set rule engines to determine credit worthiness
- EKYC, Bureau checks via integrated APIs
- Income analysis via tax and bank statements



Operations

- Remote and paperless documentation (e-sign/ e-stamp APIs)
- Customer engagement via Whatsapp, SMS and emails



Disbursement & Collection

- 100% cashless disbursement
- 100% cashless collection via ENACH, BillDesk, PayTM and Bharatpe tieups



Outcomes



Significant TAT reduction in SME & Housing products where the borrowers are mainly from formal segment



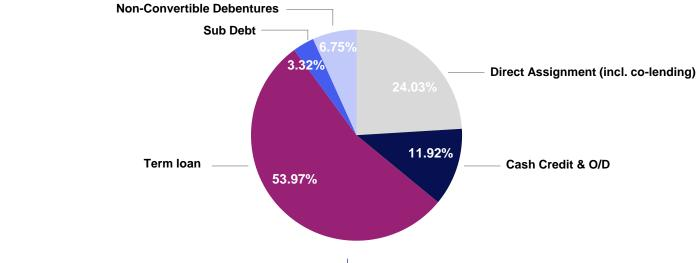
Improvement in opex cost



Authenticated data sourcing enabling better & faster credit assessment

Strong Liability Management

Sources of fund as on March 31, 2024 (%)





The composition of our liability mix ensures healthy ALM and well diversified resource mix. The cashflow in all the cumulative buckets is positive.

Capital adequacy ratio, as on 31st March 2024 is 24.05% against regulatory norms of 15%. Tier-I capital is 20.33% as against requirement of 10%. Tier-II capital is just 3.72% which may potentially increase from time to time depending on the requirement and also as a source of structural liquidity to strengthen ALM.

The total Cash credit limit available to the Company is ₹ 16.90 Bn. spread across 14 banks. The utilisation level is maintained at 65% - 70% of the total Cash Credit Facility, ensuring sufficient liquidity on hand.

The Company continues to demonstrate its capability of efficient liability management

Around 85% of the portfolio MSME loans which qualifies as Priority Sector Lending. The Company aims to maintain around 20%-25% of AUM as off book through Direct assignment and Colending transactions. It is with matching door to door maturity and without recourse to the Company. This further strengthens the liability management. The Direct Assignment and co-lending sanction on hand is around ₹ 9.67 Bn.

The company raises term loan and debentures with average tenor of 2 to 5 years, which helps in strengthening the ALM. The sanction on hand is around ₹ 2.25 Bn.

Leverage Ratio on balance sheet works out to be 4.00 times and going forward plan is to maintain the leverage at optimum level.



Key Highlights – FY 2023-24

Asset Under Management (AUM)

₹1,01,256 Mn 25.12%↑
(FY23: ₹80,926 Mn)

Net Interest Income (NII)

€6,104 Mn 31.26% ↑ (FY23: ₹4,650 Mn)

Profit After Tax (PAT)

₹2,478 Mn 23.28%↑

(FY23: ₹2,010 Mn)

Cost of Borrowing (COB)

9.80%

65bps 1 (FY23: 9.15%)

Return on Avg. Net Worth

16.31%

Return on Avg. Balance **Sheet Assets**

2.95%

Return on Avg. AUM

2.79%

Operating Expense Ratio (OER)

2.08%

3bps T

Capitalisation

24.05%

Total CRAR

20.33% 3.72% Tier-I CRAR Tier-II CRAR

Assigned to Banks/FIS

22%

of AUM

Key Highlights – Q4 FY24

Asset Under Management (AUM)

₹**1,01,256** Mn 25.12%↑
(Q4 FY23: ₹80,926 Mn)

Profit After Tax (PAT)

₹**680** мп

22.50_% † (Q4 FY23: ₹556 Mn)

Net Interest Income (NII)

₹1,680 Mn 35.14%↑

(Q4 FY23: ₹1,243 Mn)

Cost of Borrowing* (COB)

9.82%

48_{bps} 1 (Q4 FY23: 9.34%)

Return on Avg. Net Worth*

16.98%

Return on Avg. Balance **Sheet Assets***

3.05%

Return on Avg. AUM*

2.78%

Operating Expense Ratio (OER)*

2.24%

42_{bps} **1**

Capitalisation

24.05%

Total CRAR

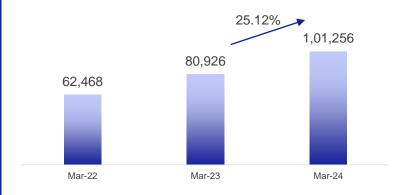
20.33% 3.72% Tier-I CRAR Tier-II CRAR

Assigned to Banks/FIS

22% of AUM

^{*} Figures have been annualised.

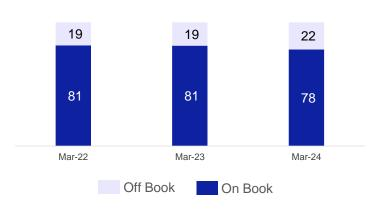
Assets Under Management (AUM) (In ₹ Mn)



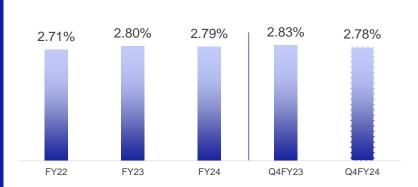
Net Worth (In ₹ Mn)



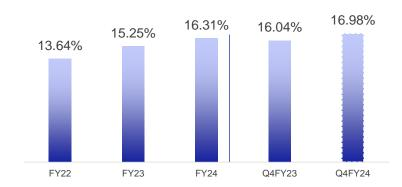
On & Off Book AUM (%)



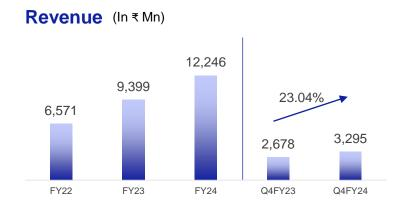
Return on Avg. Aum (RoAUM)*



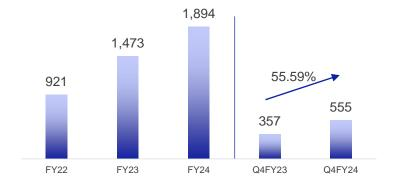
Return on Avg. Net Worth (RoNW)**



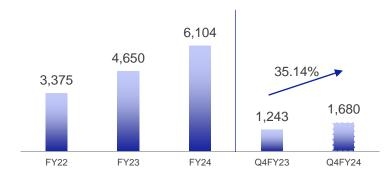
^{*} Quarterly figures have been annualised. | ** Networth considered without OCI



Operating Expense (In ₹ Mn)

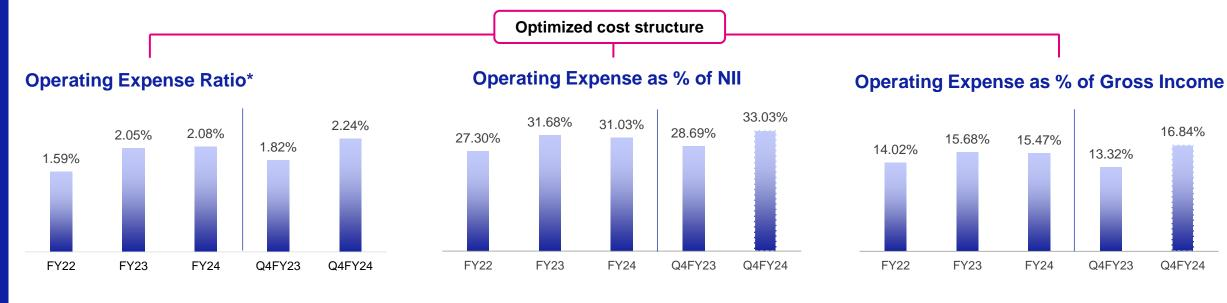



Net Interest Income (NII) (In ₹ Mn)



Profit After Tax (PAT) (In ₹ Mn)





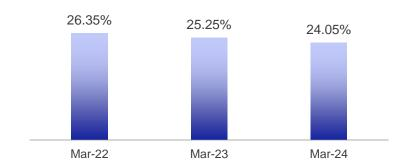




Debt Equity Ratio



Capital Adequacy Ratio



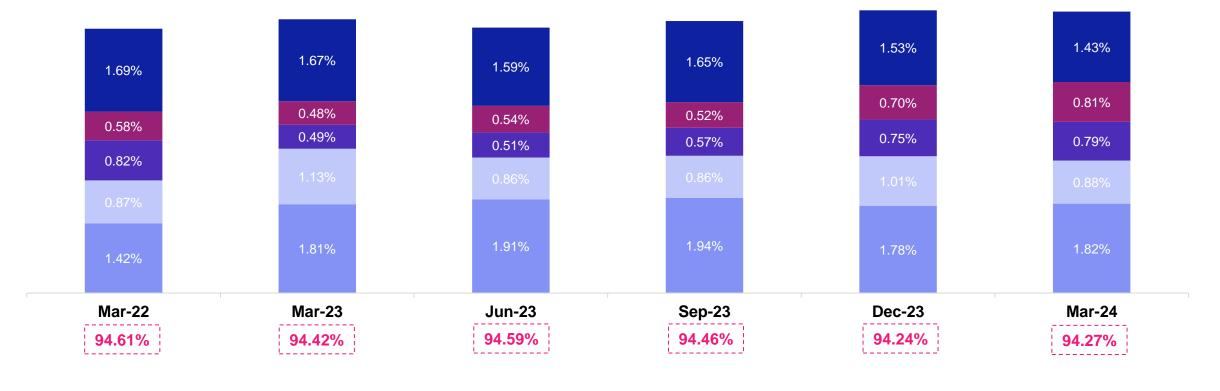
Healthy Coverage

Interest Coverage Ratio



Asset Under Management – Credit Quality





Credit Quality

(In ₹ Mn.)

Particulars	Mar-24		Mar-23	
	AUM	Provision	AUM	Provision
Stage 1	75,741.65	197.51	63,108.92	173.85
Stage 2	1,146.18	169.01	1,113.09	150.25
Stage 3	1,905.82	741.72	1,327.05	512.70
TOTAL ON BOOK	78,793.64	1,108.23	65,549.06	836.80
Assigned Portfolio	22,462.47	N/A	15,376.50	N/A
TOTAL AUM	1,01,256.12		80,925.56	

Particulars	Mar-24	Mar-23
Gross Stage 1 And Stage 2 Assets As % Of On Book Assets	97.58%	97.98%
Stage 1 & Stage 2 Assets (Standard Assets) Provisioning	0.48%	0.50%
Gross Stage 3 Assets As % Of On Book Assets	2.42%	2.02%
Stage 3 Assets Provisioning	38.92%	38.63%
Net Stage 3 Assets As % Of On Book Assets	1.48%	1.24%
Gross Stage 3 As % Of AUM	2.25%	2.15%
Net Stage 3 As % Of AUM	1.51%	1.52%

Notes:

- (1) Stage 3 (>90 DPD Assets) on Assigned portfolio is ₹ 367.99 Mn. on 31st March 2024 and ₹ 412.24 Mn. on 31st March 2023 which has been taken into consideration while calculating Stage 3 As % Of AUM.
- (2) The management & macroeconomic overlay as on 31st March 2024 is ₹ 187.92 Mn. (Not netted off with gross assets in various stages) with which total provision amounts to around ₹ 1296.15 Mn.

Financial Statement: FY22 to FY24

(In ₹ Mn.)

PROFIT & LOSS STATEMENT				
Particulars	FY 2022	FY2023	FY2024	
Total Revenue	6,571	9,399	12,246	
Expenses	4,458	6,752	8,932	
Finance costs	3,195	4,748	6,142	
Operating expense	921	1,473	1,894	
Provisions and loan losses	341	530	896	
Profit Before Tax	2,113	2,647	3,314	
Profit After Tax	1,576	2,010	2,478	
Other comprehensive income	(76)	(195)	158	
Total Comprehensive Income	1,500	1,815	2,635	

BALANCESHEET STATEMENT				
Particulars	Mar-22	Mar-23	Mar-24	
ASSETS				
inancial assets	59,763	75,724	89,772	
_oans	45,538	59,102	72,648	
Other financial assets	14,225	16,623	17,123	
Non-financial assets	879	1,056	1,321	
Total Assets	60,642	76,780	91,092	
LIABILITIES				
Financial liabilities	47,052	61,567	73,195	
Debt securities (incl. Subordinate Debt)	4,993	8,800	9,290	
Borrowings (excl. Debt Securities)	37,327	49,576	61,204	
Other financial liabilities	4,733	3,191	2,701	
Non-financial liabilities	184	156	208	
Total Liabilities	47,236	61,723	73,403	
EQUITY				
Equity share capital	547	547	1,640	
Other equity	12,859	14,511	16,050	
Total equity	13,406	15,057	17,690	
Total Liabilities and Equity	60,642	76,780	91,092	



About MRHMFL



MAS is targeting affordable housing finance segment through its subsidiary

MAS Rural Housing & Mortgage Finance Limited ("MAS Housing" or MRHMFL) is a non-deposit taking , NHB registered, housing finance institution. It was incorporated in FY 2008 and headquartered in Ahmedabad, Gujarat

MRHMFL provides loans for purchase of new and old houses, construction of houses on owned plots, home improvement loans and loans for purchase and construction of commercial property. It also extend loans to developers for construction of affordable housing projects

MRHMFL provides housing loans in rural and semi-urban areas of Gujarat, Maharashtra, Rajasthan and Madhya Pradesh With its continued focus on the rural and semi-urban segments, the Company has 85 branches and have sourcing arrangements with 113 intermediaries — typically project developers and property agents



AUM

₹**5,963** Mn

Strong growth of 44.26% year-on-year

Target Customer

Primarily salaried and selfemployed individuals and loans to developers for construction of affordable housing project

Average Ticket Size

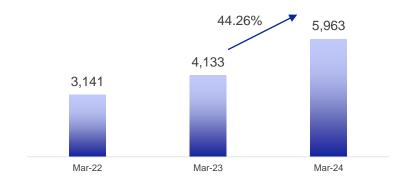
₹7,73,030

Tenure

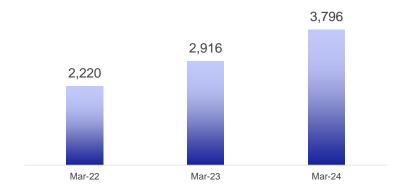
Tenure up to 300 months for residential and 144 months for commercial loans



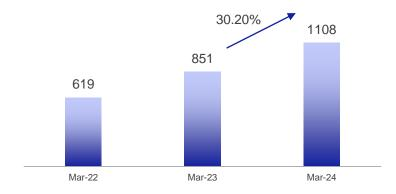
Assets Under Management (AUM) (In ₹ Mn)



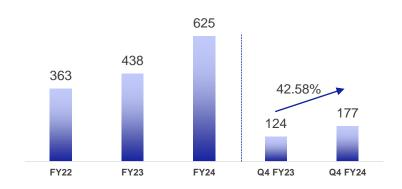
Borrowing (In ₹ Mn)



Net Worth (In ₹ Mn)

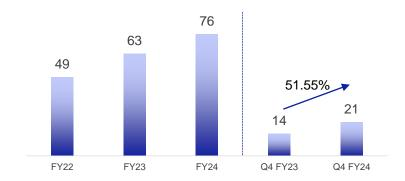


Revenue (In ₹ Mn)

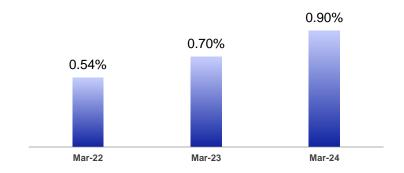




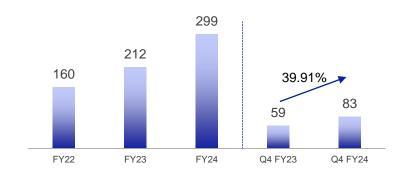
Profit After Tax (PAT) (In ₹ Mn)



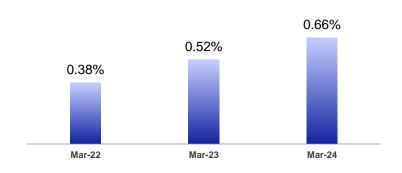
Gross Stage 3 Assets



Net Interest Income (NII) (In ₹ Mn)



Net Stage 3 Assets

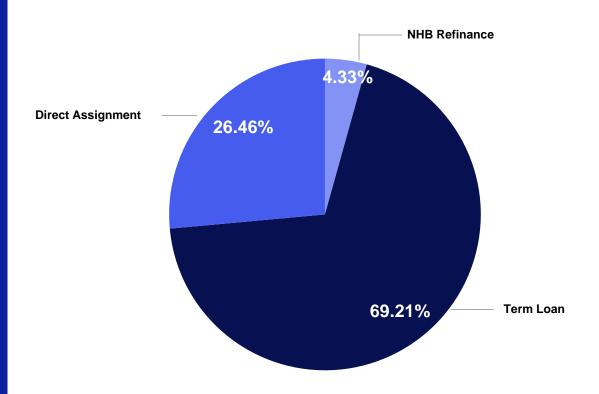


Liability Management



Sources of Fund

as on 31st March 2024 (%)



The composition of our liability mix ensures healthy ALM and well diverse resource mix. The cashflow in all the cumulative buckets is positive.

Capital adequacy ratio, as on 31st March 2024 is **38.00**% against regulatory norms of **15%**. Tier I capital is **30.53%**. Tier II capital is **7.47%**.

The Company keeps on availing refinance from NHB which is currently 4.33% of its total borrowing mix. This helps it to raise matching tenure loans at very competitive rates. The Company is working hard to enhance NHB refinance share in its total liability management.

100% of the housing loan portfolio qualifies as priority sector lending for banks if the same is assigned to banks. Increase in direct assignment of portfolio over a period of time will enable efficient ALM and will bring about capital efficiency.

The Company continues to demonstrate its capability of efficient liability management.

Around 65% of the on-book portfolio qualifies as priority sector lending for banks as on lending to HFCs. We keep on raising term loans from banks for both priority sector and Nonpriority sector lending with an average maturity of 5 -7 years.

The total Cash credit limit available to the Company is ₹130 Mn. The Company utilises the fund as per the requirement, ensuring sufficient liquidity on hand.

Credit Quality



(In ₹ Mn.)

Particulars	Mar-2	4	Mar-2	3
	AUM	Provision	AUM	Provision
Stage 1	4,302.87	3.19	3,202.04	2.84
Stage 2	246.67	10.89	173.75	8.04
Stage 3	47.72	14.51	25.00	7.40
TOTAL ON BOOK	4,597.27	28.59	3,400.79	18.28
Assigned Portfolio	1,365.64	N/A	732.57	N/A
TOTAL AUM	5,962.90		4,133.36	

Particulars	Mar-24	Mar-23
Stage 1 And Stage 2 Assets As % Of On Book Assets	98.96%	99.26%
Stage 1 And Stage 2 Assets (Standard Assets) Provisioning	0.31%	0.32%
Stage 3 As % Of On Book Assets	1.04%	0.74%
Stage 3 Assets Provisioning	30.41%	29.61%
Net Stage 3 As % Of On Book Assets	0.72%	0.52%
Stage 3 As % Of AUM	0.90%	0.70%
Net Stage 3 As % Of AUM	0.66%	0.52%

Notes:

- (1) Stage 3 (>90 DPD Assets) on Assigned portfolio is ₹5.98 Mn. on 31st March 2024 and ₹3.78 Mn. on 31st March 2023 which has been taken into consideration while calculating Stage 3 As % of AUM.
- (2) The management & macroeconomic overlay as on 31st March 2024 is ₹29.98 Mn. (Not netted off with gross assets in various stages) with which total provision amounts to around ₹58.57 Mn.







FOCUS ON ENVIRONMENT, SOCIAL, & GOVERNANCE (ESG)

Environmental Stewardship



The management of AS Financial Services Limited (AS) believes in Environmentally Conscious approach for all business & operational activities.



#IAS endeavours to create awareness amongst all the stakeholders on the importance of environment conservation & protection. The company also encourages promotion of eco-friendly products across all value chains.





Committed to optimize electricity / energy & water resources to reduce carbon and water footprints and minimize waste at all physical locations of the business. Also, strive to adopt renewable sources of energy wherever possible.



The company has formed ESG committee to implement and monitor all activities related to Environment, Social, and Governance aspects.

Click here to view ESG report: https://mas.co.in/esg-report.aspx

Enhancing Social Impact (1/2)

HUNGER & POVERTY

✓ Organized food distribution drive in Gujarat, wherein raw food packets comprising essential grocery items were provided to villagers

HONOURING THE VALIANT SOLDIERS

- ✓ The company has donated Ultrasound Machines at the Indian Army - Military Hospital, Ahmedabad
- ✓ Further, the company plans to continuously contribute towards war widow's welfare in various aspects

SHIKSHA PROTSAHAN

- ✓ Identified & supported various bright students from more than 30 schools who wish to pursue higher studies
- ✓ Provided basic infrastructure facilities at many schools around Ahmedabad



MENSTRUAL HYGIENE PROGRAMME

✓ To increase the awareness, the Company has team of Female Staff who visits the villages and distribute sanitary napkins at various locations and also educate them about menstrual hygiene

AROGYA ABHIYAN

✓ The company provided financial assistance for elderly care to old age homes.

BLOOD DONATION

✓ Amid the COVID – 19 crises and in July-2023, the company organized a Blood Donation Camp in collaboration with local Police Station and Indian Red Cross Society.

"Caring for communities is a way of life"

- ♣ AS Financial Services Ltd strongly believes in giving back to society and has always been actively involved in various Corporate Social Responsibility activities.
- Focussed on long term projects of Promoting Education, Sanitisation, Health, Environment & Welfare to ensure overall well-being.
- CSR committee comprising of one Executive Director and two Independent Directors of the Company.
- More information on CSR projects and policy at www.mas.co.in

Enhancing Social Impact (2/2)



Shiksha Protsahan



Blood Donation



Anganwadi



Welfare of War Widows'

Strict Governance Compliance

The management of #1.2.5
Financial
Services Limited adheres to the highest standards of corporate governance and proactively ensure its application across business operations.

Strict compliance with the regulations of SEBI, RBI and other regulators.

Rich experienced Board of the Company comprising of 7 Directors including 5 Independent Directors. Board comprises of two Woman Directors (one Executive and one Independent).

Regular monitoring & continuous upgradation of internal control system and risk management process. Also, maintaining periodic dialogue with statutory and internal auditors for compliance.

Adequate processes, operational & IT mechanism to ensure all regulatory & tax compliances and safeguarding privacy and cybersecurity.

Board approved policies on Corporate Governance are uploaded on the company's website at www.mas.co.in

Governance Framework



Board of Directors (7 Directors including 5 Independent Directors)



Advisory Committee to the Board



Committee Chaired by Independent Directors

- S Audit Committee
- S Risk Management Committee
- Stakeholders Relationship Committee
- Momination & Remuneration Committee
- S IT Strategy Committee
- S CSR Committee



Other Committees

- S Finance Committee
- Credit Committee
- © CRM Committee
- S Asset Liability Committee
- § IT Steering Committee
- S ESG Committee



About MAS



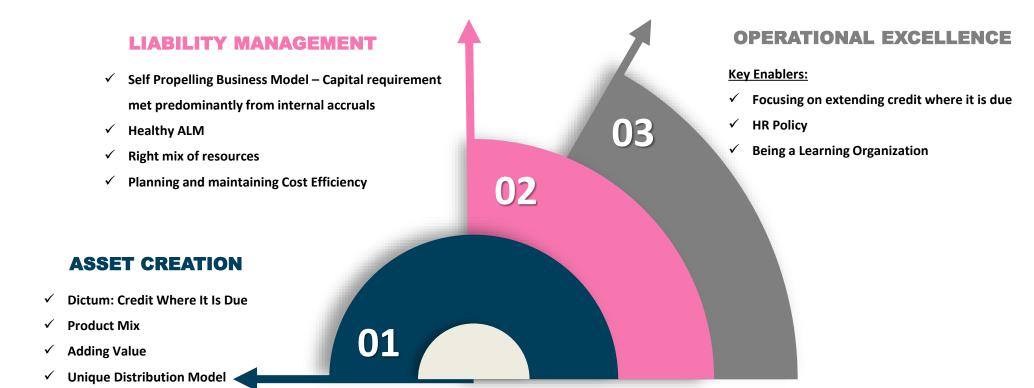
N MISSION



To be one of the most efficient distributors of financial services and create value on a very large scale.

To constantly endeavor, to attain excellence and create a very wide Financial distribution network and to be catalyst; in providing the most efficient financial services which we term as financial inclusion. "We have miles to go & Promises to keep....."

"Together we can and we will"



Visionary Leadership

Experienced Promoters



Mr. Kamlesh Chimanlal Gandhi

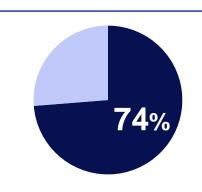
Chairman and MD

Mr. Kamlesh Chimanlal Gandhi, 57, is the Founder, Chairman, and Managing Director of MAS with over two decades of industry expertise, driving consistent company performance.



Late Mr. Mukesh
Chimanlal Gandhi, a Cofounder and former
Director (Finance) at
無為等 Financial Services
Limited, brought over 30
years of financial services
experience and played a
vital role in the
Company's success over
the years.

Late Mr. Mukesh Chimanlal Gandhi



Promoter Shareholding

One of the highest promoter shareholding across lending businesses in India

Supported by a Strong Leadership Team



Mrs. Darshana Saumil Pandya
Executive Director & CEO

Mrs. Darshana S. Pandya is responsible for leading the operations at #1.3%. She is also the driving force behind forging relationships between the Company and its partners which amount to over 100 NBFC-MFIs and NBFCs.



Mr. Saumil Pandya President – Retail Assets



K. Gandhi Executive Vice President

Mr. Dhvanil



Mr. Himanshu Kanakhara Executive Vice President -MRHMFL



Mr. Ankit Jain Chief Financial Officer

Vintage with ALAS (Years)



Mr. Dipak
Dangar
Chief Operating
Officer



CA Nishant Jain Chief Risk Officer



Mr. Rajen Shah Chief Technology Officer



CA Chintan Pandya Chief Operating Officer -MRHMFL

CORE TEAM

Consisting of more than 35 employees being with #1.3. since inception and inclusion of lateral talents who have proven their capability, dedication and loyalty.

EXECUTION TEAM

Consisting of more than 3500 employees who works along with the core team towards accomplishing the company's Mission and Vision.

450+ employees have vintage of 5 years+ at #18.56

Governance by an Independent Board; Guidance from Industry Leaders



Mr. Bala Bhaskaran Independent Director

2 decades in finance and consulting; IIT Madras, IIM Bangalore, CFA



Mr. Chetan Ramniklal Shah Independent Director

3 decades in financial services; CA, LLB, ex Natpur Cooperative Bank



Mr. Umesh Rajanikant Shah Independent Director

3 decades in finance, audit, tax; CA

Corporate Advisory Committee



Dr. Rajiv Kumar

Former Vice Chairman of Niti Aayog, Former Independent director on RBI and SBI Boards



Mr. TT Srinivasaraghavan Retd. MD of Sundaram Finance,

Chairman Emeritus of FIDC



Mr. Narayanan Sadanandan Independent Director

3 decades in Retail, MSME and international banking; currently CM Advisor at SBI Caps and ex MD CEO of SBI Pension Funds



Mrs. Daksha Niranjan Shah Independent Director

3 decades with financial services, textiles and chemical cos; IIM Ahmedabad and Economic Institute in Colorado, USA



Mr. U.S. Paliwal

Secretary General, CCA and CEO of the Association of Small Finance Banks of India, Former RBI Executive Director, nominee on 3 PSU Banks' Boards

Robust Risk Management

Portfolio & Asset Quality

- MAS has well diversified products portfolio and wide geographical presence (through direct presence & NBFC partners) ensuring robust business framework and minimising risk.
- The Company will continue to expand in existing as well newer geographies gradually in which the growth of direct distribution will be higher.
- The Company will continue to focus on quality of the portfolio in terms of net stage 3 assets and target it to maintain below ~2%.

Policies

- MAS has comprehensive policies framework for all the critical functions which serves as a guiding principles for efficient risk management.
- The Company has implemented various policies such as Credit, HR, Investment, IT, Liability Management, and Corporate Governance.
- The Company will strengthen its policies and control framework to monitor and manage the risks arising from business operations, compliances and regulations.

Process

- #A\$ endeavours to have processes to follow the laid down core policies.
- The Company will continue to focus on remaining a process & purpose driven organisation.

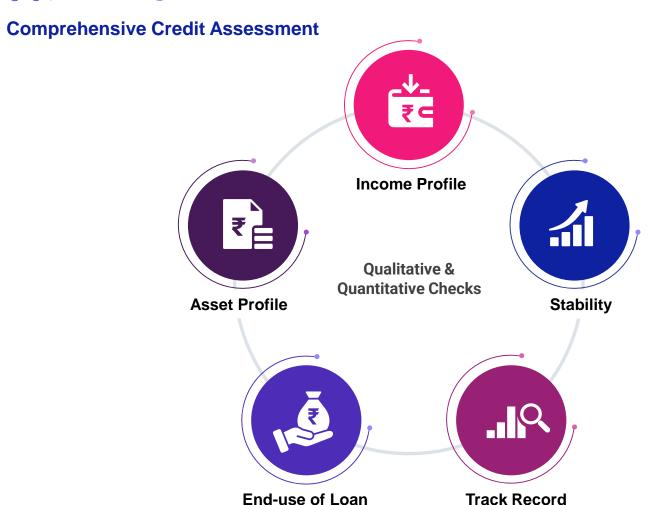






Robust Credit Assessment

MAS aims to give credit where it is due with the dictum of adherence and adaptability



Credit Assessment Process Overview by Product



Business loans require assessment of business viability, cash flow, and profitability



Salaried loans disbursed to individuals with approved company employment



For Asset backed loans, mortgage/hypothecation with insurance



Guarantor/ co applicants requirements basis applicants

Unique and Robust Distribution Network Through NBFC Partners

Aim & Our Understanding

Efficient last mile delivery of credit across its product range namely MEL, SME, 2-Wheeler, Commercial Vehicle Loans, and Salaried Personal Loans

Better quality of intermediation with advantage of adequate capital base along with better understanding of the operations and demography Value chain approach has proven to be the most potent one to solve informality because of proximity to the end borrowers

Revenue sharing model ensures scalability of the relationships where the operational cost and credit cost to be borne by the partner NBFCs is considered. The partnership is with full recourse to the partner

Key Criteria for Starting Relationship

Promoters Evaluation

Product Alignment Operational Excellence

Growth Strategy

Capital Base

Financial Performance

Credit Assessment

Pre-Engagement Due Diligence

- Promoters' Domain Expertise
- · Strategic alignment
- Range of Products
- On site system and Operational Setup

Transaction Level Due Diligence

- Alignment of Credit screen for various products
- Creation of portfolio
- On site audit of the portfolio Hypothecated

Periodical Deep Diving

Continuous engagement in order to improve their Systems & Operations to ensure the quality of portfolio and compliance

Impact

MAS

- Widens its network while maintaining a relatively lower risk profile
- Establishes knowledge partnerships and increase its local market knowledge

Borrowers

Creates an all-round enabling situation of extending credit where it is due by extending credit with deep penetration and understanding

NBFCs

- Value addition in improving their systems and operations which helps in scalability and Sustainability of business
- Gets vital liability support due to our understanding of the retail products

Eco-System

Catalyst in Efficient last mile delivery of credit

Track Record

- Started with 1 NBFC in 2008, currently having relationship with more than 150 such NBFCs having virtual presence Pan India.
- Have grown at a CAGR of around 30% in last five years across our product range with immaculate track record.

Going Forward

- Huge potential to grow along with these NBFCs partners across our product range for efficient last mile delivery of credit
- 360° view for scalability and sustainability of relationship in the form of:
 - Providing Liability Solution
 - Product Development &
 Strengthening their system and
 Operations
 - Capital Advisory

Sharpening the Learning Curve

Our proven track record of more than ₹22,000 cr cumulative disbursement through NBFC partners with total loss less than 0.50% over a decade across various tough periods assures our confidence on the distribution model.

Our Learning Curve is Further Strengthened by

Credit Assessment

Continuous strengthening of due diligence and audit process both pre and post disbursement. Further strengthening the field due diligence.

Constant Monitoring

Close indulgence with partner NBFCS both on the system as well as credit part. Additional diligence of financial accounting with necessary deep diving also to be the part of monitoring to preempt any irregularities.

Evaluation Matrix

Further strengthening the evaluation and the exposure matrix for all the NBFCs partners









Key Growth Strategies for Consistent Growth – Entering the next phase of growth after crossing an important milestone of ₹ 100 Bn in AUM

Aim to grow AUM by 20% to 25% over the medium to long-term

Focus towards direct lending

Share of business from direct distribution will increase while NBFC partnerships business will continue. Direct distribution should contribute 70%-75% of total AUM over medium to long-term



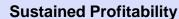
Growth Drivers

Housing, SME and Wheels portfolio to be key growth drivers and their share in AUM will increase gradually which should result into more asset backed lending



Digitalisation

Digitalised operating process from origination till disbursement; partnered with 45+ APIs to source authentic data. Plans to integrate AI & BRE for better data analysis



Targeting ROA in the range of 2.75% to 3.00% and ROE in the range of 16% to 18%



Strong Risk Management

#IAS has diversified products and geographical presence. The Company will continue to focus on priority of quality of assets, profitability and growth



Enablers for Consistent Growth

Successful Track Record

- Successfully withstood multiple headwinds over the years
- Proven track record of more than 25 years with AUM CAGR of 35.71% and PAT CAGR of 39.43%.



Highly Capitalised

- Highly capitalised for future growth.
 Sufficient capital to continue the growth momentum
- Total Capital Adequacy of 24.05% with Tier I Capital Adequacy of 20.33% & Tier II Capital Adequacy of 3.72% as on 31st March 2024



Robust Liability Management

- Cash & bank balances of ~ ₹8,423 Mn. as on 31st March 2024
- Sufficient liquidity to cover opex and debt liabilities for at least next 12 months
- Positive across all cumulative ALM buckets



Diversified Products

- MAS offers diversified products to cater to the varied needs of the customers
- Products include Micro
 Enterprise Loans, SME Loans,
 Two-Wheeler Loans,
 Commercial Vehicle Loans, and
 Salaried Personal Loans



Strong Distribution Network

- #1.3. has strong distribution network with 189 direct branches serving to more than 12,000+ customer locations
- The Company has Pan India presence through its partnership with 182 NBFCs



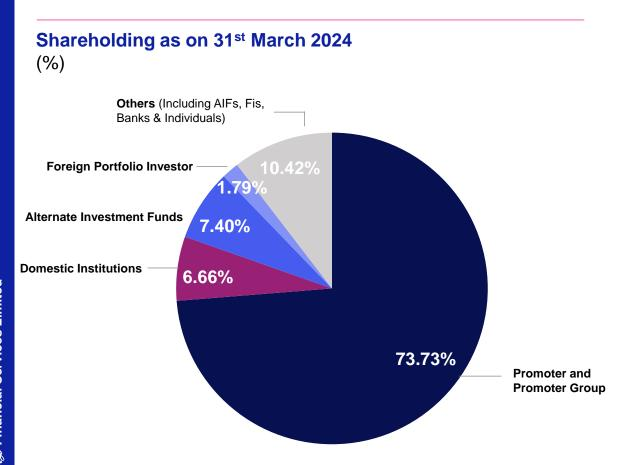
Strong Portfolio Quality

- Consistent track record of high-quality portfolio with Net Stage 3 Assets of 1.51% as on 31st March 2024
- Additionally, the Company carry management & macroeconomic overlay which is 0.24% of the on-book Assets





Marquee FIIs and DIIs Shareholders



Marquee Investors







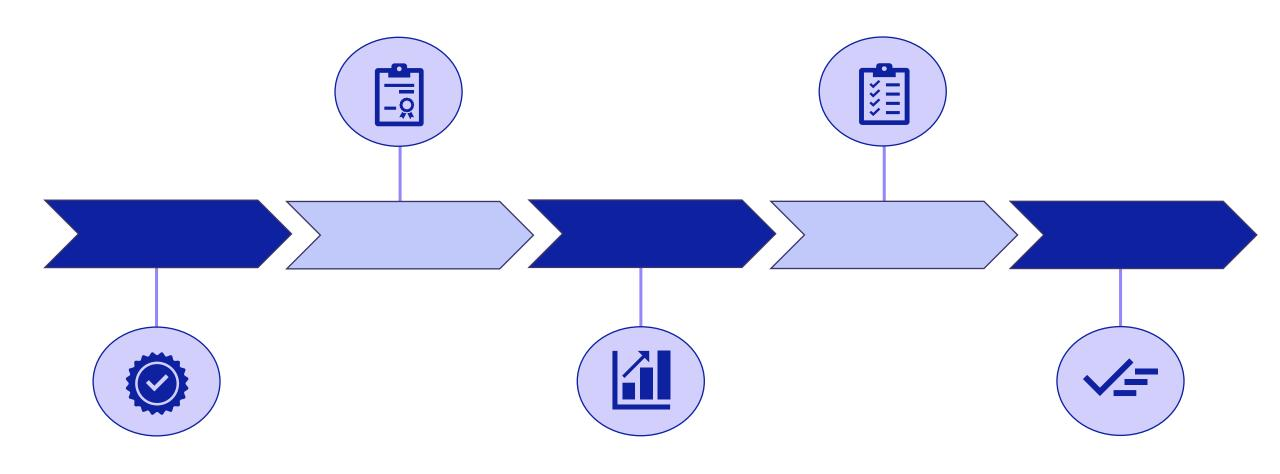


Schroders









Events & Milestones

Major Events & Milestones

1995

✓ On incorporation, commenced retail finance operations with Two-wheeler and Micro-Enterprise loans

2016

Bank loan rating was upgraded to 'IND A' with 'Stable

Note: As per Calendar Year

✓ Raised subordinate debentures of ₹ 400 Mn

2006

✓ Received first round of capital infusion of ₹ 65 Mn. from Bellwether Micro Fund

2017

✓ Motilal Oswal infused capital of ₹ 1,350 Mn.

✓ Raised fresh capital of ₹ 2,330 Mn. via IPO

✓ Listing of Equity Shares on BSE & NSE

2008

✓ Acquired 2nd & 3rd round of capital infusion worth ₹ 435 Mn. and ₹ 400 Mn. from FMO and ICICI Venture, respectively

Floated the housing finance subsidiary

2019

✓ AUM crossed ₹ 50 Bn.

outlook

Bank loan rating upgraded to "Acuité AA-" with Stable outlook and Short-term rating assigned as Acuité A1+

2011

✓ Listing of NCDs on Bombay Stock Exchange

2020

✓ Completed 25th Year of Endeavours

2012

✓ Received the fourth round of capital infusion of ₹ 650 Mn. from DEG

2021

 Inclusive Finance India Award 2020 – NBFC lending to Micro and Small Enterprises

✓ Raised ₹ 650 Mn. via market-linked NCDs (MLD)

2013

✓ Disbursement and AUM crossed ₹ 10 Bn.

2022

 ASSOCHAM 8th MSMEs Excellence Awards March 2022 – Best MSME Lending of the Year

New subsidiary: MASFIN Insurance Broking Private Limited

2014

✓ Sarva Capital purchased 50% CCPS held by FMO in secondary deal

2023

Great Place To Work Certified (Jan 2023 - Jan 2024)

✓ Net Profit for the FY23 crossed Rs 2 Bn.

✓ Consolidated AUM crossed ₹ 100 Bn

2015

✓ Raised Subordinate Debentures of ₹ 200 Mn.

✓ AUM crossed ₹ 20 Bn

2024

Great Place To Work Certified (Jan 2024 - Jan 2025)

Long Term Bank Facilities & NCD rating upgraded to "CARE AA-; Stable"

 ASSOCHAM 10th MSMEs Excellence Awards March 2024 – Best MSME Lending

54



MAS Financial Services Limited

Registered Office

6, Ground Floor, Narayan Chambers, Ashram Road, Ahmedabad-380009 www.mas.co.in

Investor Contact

Mr. Ankit Jain Chief Financial Officer 079-41106682 ankit jain@mas.co.in

Mr. Meet Chande
Investor Relations Manager
079-41106551
meet_chande@mas.co.in

Best Wishes