



#### **ZUARI INDUSTRIES LIMITED**

(formerly Zuari Global Limited)

5th Floor, Tower A, Global Business Park, M.G. Road, Sector 26, Gurugram - 122 002, India Tel: +91 (124) 482 7800, Email: ig.zgl@adventz.com, www.zuariindustries.in

**National Stock Exchange of India Limited** 

Exchange Plaza, C-1, Block -G,

Mumbai - 400 051

Bandra Kurla Complex, Bandra East

11 March 2024

To,

**BSE Limited**Phiroze Jeejeebhoy Towers,
Dalal Street,
Mumbai - 400 001

BSE Scrip Code: 500780 NSE Symbol: ZUARIIND

**Sub: Zuari Industries Limited- Presentation for Investors** 

Ref:- Disclosure pursuant to Regulation 30 of the SEBI (Listing Obligations and Disclosure Requirements) Regulations, 2015.

Dear Sir/ Madam,

Please find enclosed herewith a copy of Investor Presentation that will be shared with the Investors.

The same will also be uploaded on our website at www.zuariindustries.in.

Kindly take the above intimation on records.

Thanking you, For Zuari Industries Limited (Formerly Zuari Global Limited)

Rakesh Kumar Singh
Company Secretary & Compliance Officer

Encl: As above



# **ZUARI INDUSTRIES LTD.**



## **Safe Harbor**



This presentation and the accompanying slides (the "Presentation"), which have been prepared by **Zuari Industries Limited** (the "Company'), have been prepared solely for information purposes and do not constitute any offer, recommendation or invitation to purchase or subscribe for any securities, and shall not form the basis or be relied on in connection with any contract or binding commitment whatsoever. No offering of securities of the Company will be made except by means of a statutory offering document containing detailed information about the Company.

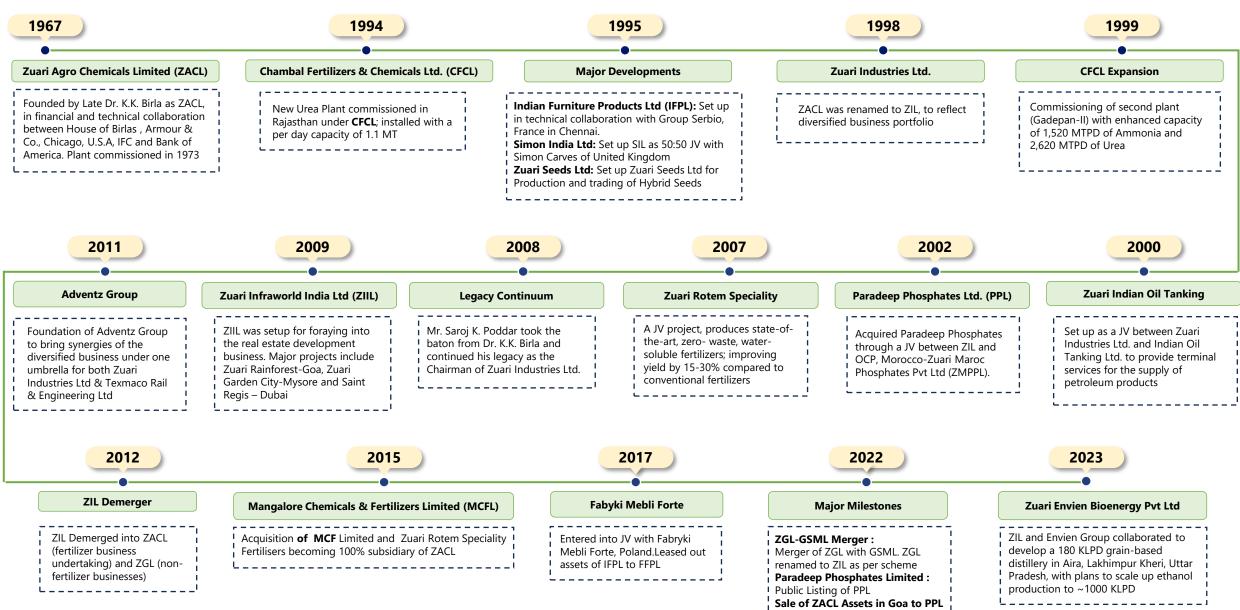
This Presentation has been prepared by the Company based on information and data which the Company considers reliable, but the Company makes no representation or warranty, express or implied, whatsoever, and no reliance shall be placed on, the truth, accuracy, completeness, fairness and reasonableness of the contents of this Presentation. This Presentation may not be all inclusive and may not contain all of the information that you may consider material. Any liability in respect of the contents of, or any omission from, this Presentation is expressly excluded.

Certain matters discussed in this Presentation may contain statements regarding the Company's market opportunity and business prospects that are individually and collectively forward-looking statements. Such forward-looking statements are not guarantees of future performance and are subject to known and unknown risks, uncertainties and assumptions that are difficult to predict. These risks and uncertainties include, but are not limited to, the performance of the Indian economy and of the economies of various international markets, the performance of the industry in India and world-wide, competition, the company's ability to successfully implement its strategy, the Company's future levels of growth and expansion, technological implementation, changes and advancements, changes in revenue, income or cashflows, the Company's market preferences and its exposure to market risks, as well as other risks. The Company's actual results, levels of activity, performance or achievements could differ materially and adversely from results expressed in or implied by this Presentation. The Company assumes no obligation to update any forward-looking information contained in this Presentation. Any forward-looking statements and projections made by third parties included in this Presentation are not adopted by the Company and the Company is not responsible for such third-party statements and projections.

All Maps used in the presentation are not to scale. All data, information, and maps are provided "as is" without warranty or any representation of accuracy, timeliness or completeness

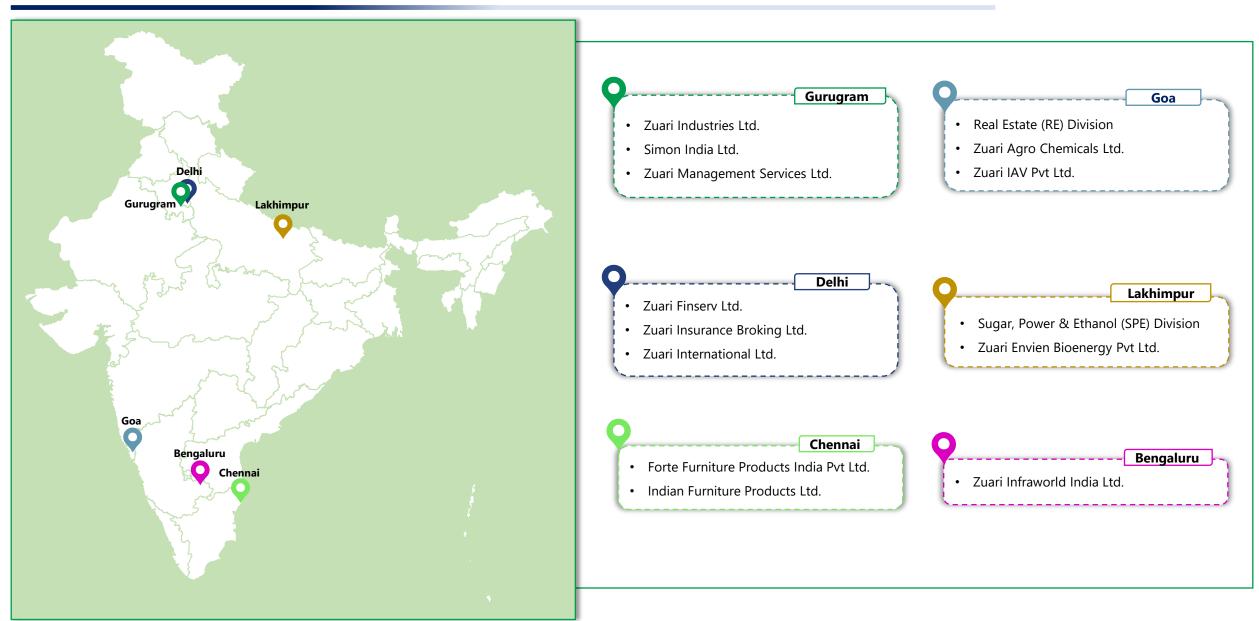
## **Historical Timeline**: A Legacy of 50+ Years





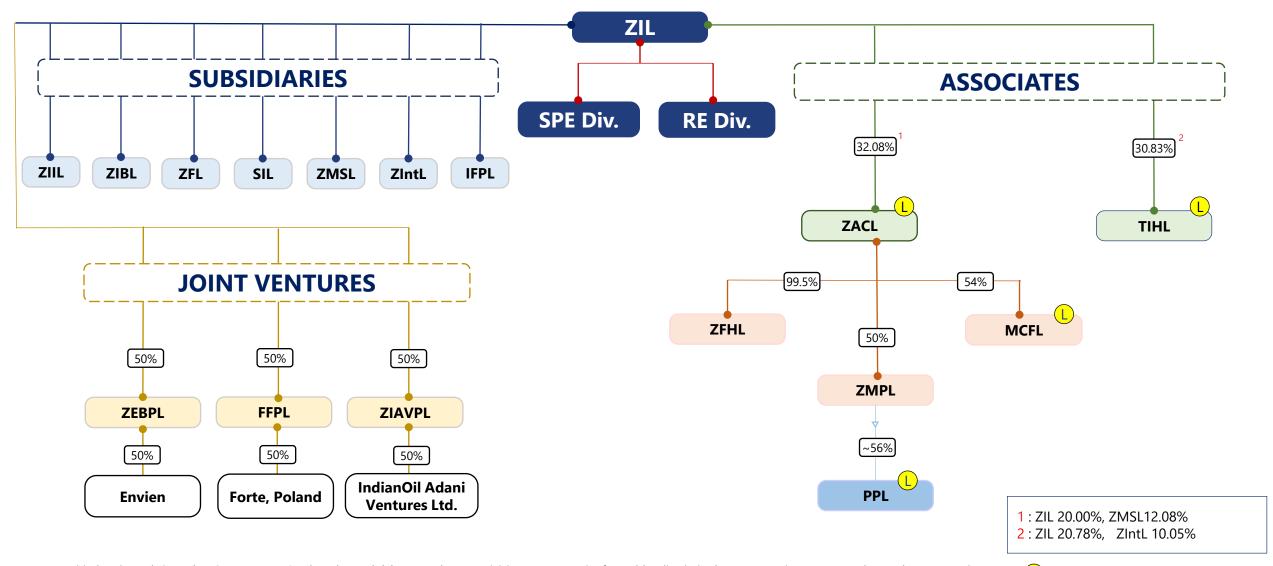
# Our Footprints : Creating a Brighter Tomorrow





## Zuari Industries Ltd.: The Holding Company





**ZIL** - Zuari industries Ltd, **SPE Div** - Sugar, Power & Ethanol, **RE Division** – Real Estate Division, **ZIIL** - Zuari Infraworld India Limited, **ZIBL** – Zuari Insurance Brokers Ltd, **ZFL** – Zuari Finserv Ltd, **SIL** – Simon India Ltd, **ZMSL** - Zuari Management Services Ltd, **ZIntL** - Zuari International, **IFPL** – Indian Furniture Pvt. Ltd, **ZEBPL** – Zuari Envien Bioenergy Pvt Ltd, **FFPL** - Forte Furniture Products India Private Ltd, **ZIAVPL** – Zuari IndianOil Adani Ventures Pvt Ltd, **ZACL** – Zuari Agro Chemicals Ltd, **TIHL** – Texmaco Infrastructure & Holdings Ltd

L : Listed company



Divisions

# **Sugar, Power & Ethanol Division**



### A state-of-the-art Integrated Sugar Power and Ethanol Manufacturing Facility

#### **KEY HIGHLIGHTS:**

State of the art crushing facility upgraded in 2017

One of the most efficient distilleries commissioned in 2019

Principal business Sugar + Ethanol

Sugar sales in bulk and retail, exports to countries – Canada, Middle East, SEA

High quality variety of products: Refined Sugar, Icing Sugar, Bura, Brown Sugar, Superfine Sugar & Pharma Sugar

Digitalization driven processes – Saksham App, Indenting Model, SPE Model

### 10,000 TCD

Sugarcane Crushing Capacity

### 5,000 TPD

**Double Sulphited Sugar Capacity** 

### 5,000 TPD

**Refined Sugar** Capacity

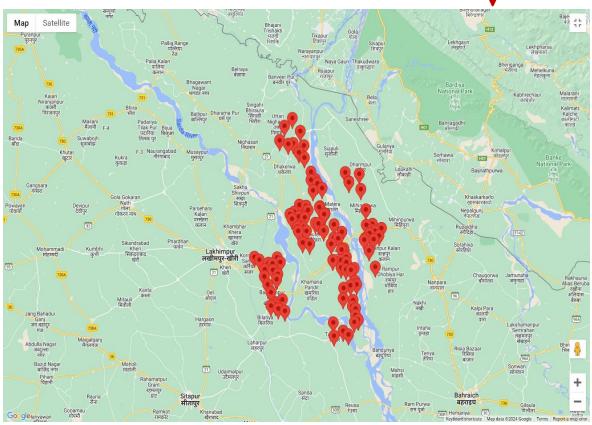
#### **22 MW**

Agg. Saleable Cogen capacity with LT PPA

### **125 KLPD**

**Ethanol Distillery** 





## **Powering Tomorrow :** SPE for Financial Strength



#### **SUGAR**

Highest ever cane crushed ~150 Lakh Qtls



Revenue

#### **POWER**

Capacity of 40 MWH to meet the in-house requirements and export (22 MW)



### **ETHANOL**

Highest ever ethanol production, capacity enhanced to 125 KLPD in FY23



Revenue

**TOTAL REVENUE: 752 Cr | EBITDA: 58 Cr** 

Revenue

## **SPE**: Strong potential for Profitable Growth





### **Diversification into High-Grade Sugar**



- ➤ Focus on selling high-grade sugar to the pharma and food processing industries
- Expansion to High Margin products including brown sugar and pharma sugar
- ➤ Boost revenue through product mix optimization and extracting value from byproducts like ash.
- ➤ Diversify the portfolio with value-added offerings and optimize export sales.



#### **Optimizing Operations for Growth**



- Expand distillery capacity by ~25% via debottlenecking and minimal capex
- Plan for sugarcane varietal change to reduce red rot, enhance cane yield and sugar recovery, and reduce dependency on a single sugarcane variety
- Maximize diversion of sugar towards ethanol production to increase liquidity



#### **Digital Transformation Initiatives**



- ➤ Taking steps to improve outreach to farmers and boost cane yield, consequently increasing sugar output. Initiatives include:
- Saksham App : A platform for Growers & SPE division
- Cane-Proc : An intelligent cane indenting model
- SPE Model: an integrated business optimization model for GSMA

## **RE & ZIIL**: Strategically developing major land banks



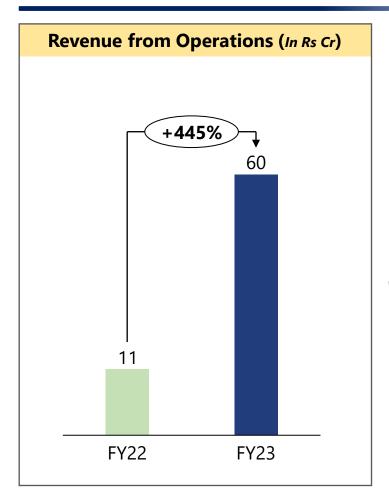
### Presently developing residential projects in Mysore, Goa and Dubai, offering high-end luxury amenities

PROJECT		LOCATION	LAND	REVENUE POTENTIAL*	STATUS
Zuari Garden City Phase 1,2 & 3 – ZIIL	•••••	Mysore, India	629 Units	Large Project	Completed in 2023
Zuari Rain Forest Phase 1 - RE		Goa, India	95 Units	Large Project	Phase 1 Completed, Phase 2 Developing
Land Parcels, Goa - RE		Goa, India	381 Acres	Major Project	Sale ongoing
St Regis Financial Centre Road - ZIIL		Dubai	232 Units	Mega Project	February 2026
Zuari Garden City Phase 4 - ZIIL	•••••	Mysore, India	156 Units	Large Project	Developing

<sup>\*100 -200</sup> Cr – Significant, >200 to <500 Cr – Large, >500 to <2,000 Cr – Major, >2,000 to <5,000 Cr – Mega, >5,000 Cr – Ultra Mega

## **Real Estate Division**







### **FUTURE STRATEGY**

- Enter Joint Development Agreements & Joint Ventures
- ➤ Build Projects under Adventz Brand for group companies & third parties
- Significantly generate liquidity by monetizing land



## The St. Regis Residences: Marriott branded residences in Dubai





#### 50% Joint Venture project with a local partner, ZIIL being the Managing partner

### The St. Regis Residences – DUBAI

High-Rise Tower, Residential Apartments and Serviced Residences

Location: The St. Regis Residences – Financial Centre Road, Dubai

Near Dubai mall and the iconic Burj Khalifa

Plot Area: 36,995 Sq.ft.

Built-up area: 0.6 million sq feet

Project Cost: ~ USD 163 million

Expected completion by February 2026

#### **SUCCESSFUL LAUNCH**

- ➤ Achieved bookings of ~80% within 20 days from the launch date of the project
- ➤ Project completion : ~25%







# Zuari Rain Forest: Goa's First Integrated Township





#### Designed by one of the world's leading architects AEDAS

#### **ZUARI RAIN FOREST PHASE I**

Completed in FY23 (Fully Sold)

Total Units - 95

Total Revenue Generated = 84 Cr

Phase 1 Land Area = 6.89 acres

Built up Area = 1.67 Lakh Sq. Ft

#### **ZUARI RAIN FOREST PHASE II**

Under active consideration

Phase II Land Area = 6 acres







# Zuari Garden City: Ultimate Luxury Destination by ZIIL





The integrated township spread over 73.5 acres with the distinction of being the First Integrated Township in Mysore

ZUARI GARDEN CITY	PHASE I	PHASE II	PHASE III	PHASE IV
Land (in Acres)	 19.55	4.36	5.52	14.79
Total Villas/Towers/Villaments/Plot	 217	220	192	156
Status	 Completed	Completed	Completed	Launched







# Zuari Envien Bioenergy Pvt. Ltd.: Part of National Strategy



#### **BUSINESS OVERVIEW**



- > ZIL, in a joint venture with Envien International from the AZC Group headquartered in Slovakia, is set to establish a grain-based distillery in Aira, Lakhimpur Kheri, Uttar Pradesh.
- > The facility, with a capacity of 180 KLPD, will be situated on 20.06 acres of land
- ➤ Commercial operations are expected to commence by mid-2025

#### **MARKET DRIVERS**



- ➤ Demand Enrichment: Increase of minimum blending percentage of ethanol to 20% by Gol
- > Supply Enrichment: Encourage ethanol production, increase capacity, diversify feedstock
- > Incentives: Provide tax breaks and interest subvention

### **Future Strategy**

- > Explore organic and inorganic growth prospects to scale up the production of ethanol to ~1000 KLPD
- > Taking first mover advantage and adopting to state-of-the-art technology



# Simon India Ltd.: Global Engineering Company





#### Business with excellence in EPCM

#### **BUSINESS OVERVIEW**



➤ Into the business of Engineering, Procurement & Construction of Process Plants, Chemicals, Fertilizers, Oil & Gas, Petrochemicals, and Cement Projects using Clean Technologies with a mission to achieve growth through customer satisfaction and innovative approach



#### **SERVICE PORTFOLIO**



- Engineering Services,
- Procurement Services,
- Construction Management Services



#### **KEY INITIATIVES PLANNED**



- ightharpoonup Structure organization for quality control with technical experts
- > Enroll vendors across engineering disciplines
- > Strengthen BD, establish a separate structure for project execution
- > Explore projects in MENA and Indian subcontinent
- ➤ Undertake self-funded EPC work within group companies

#### **KEY CUSTOMERS ACROSS SECTORS**























#### **KEY INVESTMENT TRIGGERS**

- ➤ Well known, established engineering company with a legacy of 27 years
- Successful track record of delivering sophisticated process plants in APAC, MENA region and South-East Asian countries including India
- > Emerging as a key leading EPCM company
- > Specialist in Chlor Alkali sector having engineered numerous projects successfully
- > In-house engineering & EPC services to Fertilizer companies of the Adventz Group
- > Entering emerging technologies such as nano fertilizers
- > MoU for Lime Kiln Projects with Maerz, Switzerland



## Zuari Mgmt. Services Ltd.: Unified Destination for HR & Compliance



#### **SERVICE PORTFOLIO**



Manpower Staffing



Payroll Processing



Hiring Services







HR Analytics

#### **KEY POTENTIAL PLANNED**

- ➤ Venturing into new avenues such as Executive Search and Domain Consulting services
- > Obtaining an ISO 9001 certification for improved business process efficiency
- ➤ Creating quality technology assets for automation and increased efficacy of business processes

FINANCIAL HIGHLIGHTS (As on 31 Mar '23)

29 Cr

Revenue from **Operations** 

(1.2) Cr

Operational EBITDA

21 Cr

Revenue from Operations

(0.2) Cr

**Operational EBITDA** 

#### **GROWTH OPPORTUNITIES**



Pitching new services to internal clients/group companies

Expanding in international markets, leveraging offshore companies that require staff from India

**FINANCIAL HIGHLIGHTS** 

(9M FY24)

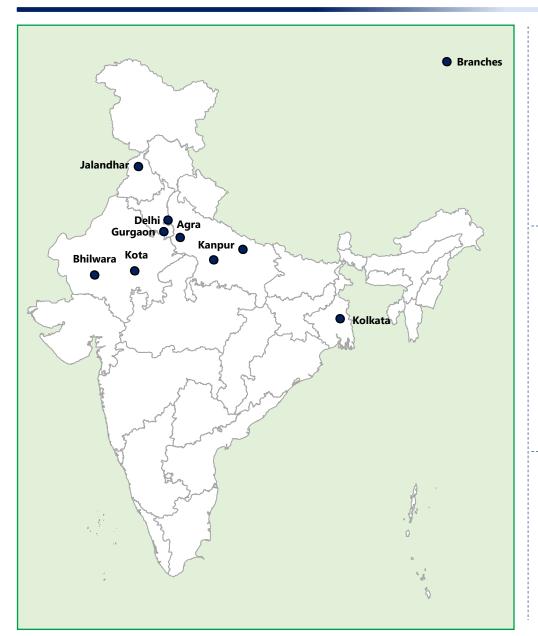


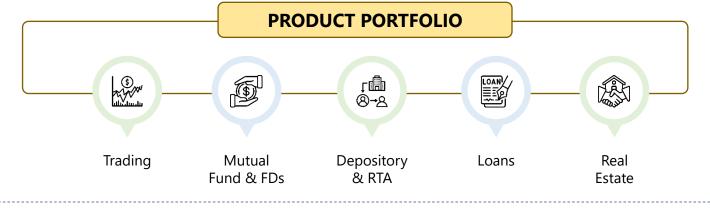
Moving towards automation In HR processes like hiring, onboarding, training, and employee engagement Offering solutions for contingent workforce management and freelancers



## Zuari Finserv Ltd.: Our Strong Presence in Financial Sector







#### **FUTURE STRATEGY**

Online Support for Clients

Focusing on Client Base of ZFL branch network

Digital Marketing for promoting Web Portal

#### **GROWTH OPPORTUNITIES**



Cross Sell ZFL branch network through Portal



Reaching out to Group Employees through Portal



Leveraging Group Network for SME/Corporate Business

## **Other Services Business**



### **Zuari Insurance Brokers Ltd. (ZIBL)**

#### **Product Portfolio**



Life Insurance



Health & Accidents



Property
Insurance/Motor
Insurance



Liability Insurance

#### **Service Portfolio**

Understanding Customer Needs

Risk Assessment

**Finding Best Products** 

**Policy Placement** 

Claim Settlement Support

### **Future Strategy**

- > Automation and optimization of backend operations
- > Enhanced app-based insurance journey platform
- > Training & upskilling of manpower

### **Zuari International Ltd. (ZIntL)**

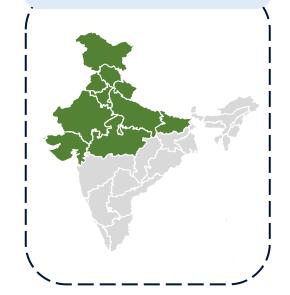
#### **Product Portfolio**



#### **GROWTH OPPORTUNITIES**

- Increasing presence and sales by collaborating with institutional buyers
- Focusing more on introducing value added products and their presence on our D2C platform
- Retail Sales for sugar and allied products, distribution network across 9 northern states

#### **OUR PRESENCE**



## **Quoted Investments**





## Value of quoted investments held by ZIL & its wholly-owned subsidiaries

Company	No. of Shares (Lakh)	Share Price (Rs)	Value (Rs Cr)
	31-Dec-23	31-Dec-23	31-Dec-23
Chambal Fertilizers & Chemicals Ltd,	616	373	2300
Zuari Agro Chemicals Ltd.	135	189	255
Mangalore Chemicals and Fertilizers Ltd.	3	122	4
Texmaco Rail & Engineering Ltd.	645	171	1,104
Texmaco Infrastructure and Holdings Ltd.	393	105	411
Value of Quoted Investments			4074



# ... Experienced Board of Directors





Saroj K. Poddar
CHAIRMAN



**Jyotsna Poddar** 

**NON-EXECUTIVE DIRECTOR** 



Athar Shahab

MANAGING DIRECTOR



Alok Saxena

EXECUTIVE DIRECTOR



Vijay V. Paranjape
INDEPENDENT DIRECTOR



Sushil K. Roongta

INDEPENDENT DIRECTOR



Suneet S. Maheshwari
INDEPENDENT DIRECTOR



Manju Gupta

INDEPENDENT DIRECTOR



# Social Responsibility: Caring Today, Empowering Tomorrow











#### **Education**

- > ZACL support students in agriculture and engineering with scholarships.
- 'MCFL's Mangala Akshara Mitra' aids 8,900+ students in Karnataka and Andhra Pradesh.
- ➤ We enhance education for underprivileged children through coaching and teacher training in 40+ schools.
- ➤ PPL supports underprivileged kids in Kujang Block, Jagatsinghpur, with education initiatives in four government primary schools

#### Healthcare

- ➤ We improve water, sanitation, and hygiene (WASH) in local communities.
- ➤ MCFL's "Project Eye-Care" prevents blindness in rural areas with free eye check-ups and cataract surgeries ZACL improves sanitation in Zuarinagar, Goa, with waste management initiatives and provides drinking water to 250 rural families in Belem and Dando through a 4.5 KM pipeline.
- ➤ PPL promotes water, sanitation, and health in remote areas, emphasizing hygiene, and during COVID-19, donated INR 1.5 Crore, conducted campaigns, and distributed kits to vulnerable communities

#### Livelihood

- > ZACL Livelihood Center in Zuarinagar offers skill training for youth and employability skills for women.
- ➤ Initiatives like MCFL's 'Gram Vikas Project' uplift tribal and marginalized communities.
- > At PPL , we uplift marginalized communities through targeted livelihood initiatives, aligning with national programs and partnering with technical institutions for implementation

# Path Ahead: Transform | Grow | Sustain





Business & Operational Excellence



Deleveraging through Asset Monetization



Focus on high growth areas, disciplined investing



Leverage digital technologies



Attract, Retain & Nurture high quality talent



# **Consolidated Income Statement**

Particulars (₹ in Cr.)	Q3 FY24	Q3 FY23	Q2 FY24	9M FY24	9M FY23
Revenue from Operations	116	252	269	575	673
Cost of materials consumed	139	151	-	218	175
Purchases of stock in trade	1	-	1	6	3
Project expenses	5	30	2	8	91
Change in Inventories of Finished Goods, Stock-In-Trade & Work-In-Progress	(73)	33	234	252	302
Total Raw Material	72	214	237	484	571
Gross Profit	44	38	32	92	102
Gross Profit Margin (%)	37.6%	15.2%	11.9%	15.9%	15.2%
Employee Benefits Expense	26	24	23	72	64
Other Expenses	34	20	22	95	59
EBITDA	(17)	(6)	(13)	(75)	(21)
EBITDA Margin (%)	(14.6%)	(2.5%)	(5.0%)	(13.1%)	(3.2%)
Other Income	79	29	46	208	122
Depreciation & Amortization Expense	7	8	7	20	21
EBIT	55	15	26	112	79
EBIT Margin (%)	47.7%	5.9%	9.7%	19.5%	11.8%
Finance Cost	72	62	74	214	181
Share of Profit/(Loss) of Associates & Joint Ventures	5	23	14	12	298
Exceptional Items	813	-	-	813	-
Profit before Tax	802	(24)	(34)	723	196
Tax	74	(19)	(1)	76	(8)
Profit After Tax	728	(4)	(33)	646	204
PAT Margin (%)	628.5%	(1.6%)	(12.3%)	112.3%	30.3%
Earnings Per Share (Basic)	244.5	(1.3)	(11.0)	217.3	68.9

## **Financial Performance: Subsidiaries & Joint Ventures**

(Cr)

Sub/JV	Income*		EBITDA*		PBT**	
	Q3 FY23	Q3 FY24	Q3 FY23	Q3 FY24	Q3 FY23	Q3 FY24
Zuari Infra	25.3	57.6	9.7	19.4	(6.2)	(4.6)
ZIntL	64.7	23.4	12.4	31.1	(3.9)	(6.0)
ZMSL	14.4	11.0	5.2	3.8	0.1	0.3
IFPL	1.8	1.3	0.2	1.1	(3.2)	(2.6)
ZSPL	11.3	1.4	(0.6)	2.3	(4.2)	(4.4)
Simon India	0.7	2.1	(0.7)	0.8	(0.8)	0.6
Zuari Finserv	3.1	3.9	0.2	0.9	(0.2)	0.4
Zuari Insurance	1.2	1.8	0.5	1.0	0.5	1.0
ZIAVPL	5.5	4.11	3.0	(0.53)	1.4	(2.49)
FFPL	13.8	10.4	(1.8)	(3.0)	(4.8)	(6.2)

<sup>\*</sup> Before Exceptional Items

<sup>\*</sup> Standalone basis

## **Financial Performance: Subsidiaries & Joint Ventures**

(Cr)

Sub/JV	Inco	ome*	EBITDA*		PBT**	
	9MFY23	9MFY24	9MFY23	9MFY24	9MFY23	9MFY24
Zuari Infra	73.7	132.9	31.2	59.3	(23.3)	(18.9)
ZIntL	84.1	129.8	31.0	56.8	(14.0)	(17.2)
ZMSL	38.0	34.0	14.7	12.6	(0.8)	(1.1)
IFPL	4.8	3.8	2.2	3.2	(7.6)	(7.7)
ZSPL	36.5	20.5	(2.3)	(0.4)	(13.2)	(12.5)
Simon India	12.3	5.1	7.9	(0.1)	7.4	(0.5)
Zuari Finserv	9.3	10.8	1.9	2.4	0.6	1.1
Zuari Insurance	3.9	5.2	1.9	3.0	1.9	3.0
ZIAVPL	16.2	14.7	9.4	5.7	4.5	0.6
FFPL	50.3	32.5	(4.4)	(7.1)	(12.4)	(15.2)

<sup>\*</sup> Before Exceptional Items

<sup>\*</sup> Standalone basis

### For further information, please contact:

Company:



Zuari Industries Limited. (BSE: 500780 | NSE: ZUARIIND)

Mr. Rakesh Singh +91 12448 27800

Email: ig.zgl@adventz.com

#### **Investor Relations Advisors:**



#### **Orient Capital (a division of Link Group)**

Mr. Ronak Jain +91 98209 50544 ronak.jain@linkintime.co.in Mrs. Akashi Modi +91 96198 96128 akashi.modi@linkintime.co.in