DRIVING THE NEWT TRANSFORMING THE PRESENT, REIMAGINING THE FUTURE.

INVESTOR PRESENTATION Q1 FY 2023

August 8, 2022



SAFE HARBOR

This presentation and the accompanying slides (the "Presentation"), has been prepared by Minda Industries Limited (the "Company"), solely for information purposes and do not constitute any offer, recommendation or invitation to purchase or subscribe for any securities, and shall not form the basis or be relied on in connection with any contract or binding commitment whatsoever. No offering of securities of the Company will be made except by means of a statutory offering document containing detailed information about the Company.

This Presentation has been prepared by the Company based on information and data which the Company considers reliable, but the Company makes no representation or warranty, express or implied, whatsoever, and no reliance shall be placed on, the truth, accuracy, completeness, fairness and reasonableness of the contents of this Presentation. This Presentation may not be all inclusive and may not contain all of the information that you may consider material. Any liability in respect of the contents of, or any omission from, this Presentation is expressly excluded.

Certain matters discussed in this Presentation may contain statements regarding the Company's market opportunity and business prospects that are individually and collectively forward-looking statements. Such forward-looking statements are not guarantees of future performance and are subject to known and unknown risks, uncertainties and assumptions that are difficult to predict. These risks and uncertainties include, but are not limited to, the performance of the Indian economy and of the economies of various international markets, the performance of the auto ancillary industry in India and world-wide, competition, the company's ability to successfully implement its strategy, the Company's future levels of growth and expansion, technological implementation, changes and advancements, changes in revenue, income or cash flows, the Company's market preferences and its exposure to market risks, as well as other risks. The Company's actual results, levels of activity, performance or achievements could differ materially and adversely from results expressed in or implied by this Presentation. The Company assumes no obligation to update any forward-looking information contained in this Presentation. Any forward-looking statements and projections made by third parties included in this Presentation are not adopted by the Company and the Company is not responsible for such third-party statements and projections.



CONTENT

| | Industry Landscape | 04 |
|-----|-----------------------------|----|
| | Operational Highlights | 05 |
| | Financial Highlights | 07 |
| 04. | Business Review | 11 |
| | EV Portfolio & Capex Update | 16 |
| 06. | Annexures | 19 |
| | Overview: Uno Minda Group | 21 |



INDUSTRY HIGHLIGHTS



Government Initiatives:

Automotive Industry Standards Committee (AISC) has issued draft standards which stipulates a mandatory requirement of Acoustic Vehicle Alert System (AVAS) in case of silent vehicles, viz. EVs.

Improved 2W Demand amidst stable PV volumes:

Domestic 2Ws volumes picked up during the quarter as a result of demand pickup owing to festive season. PV demand continued to remain promising led by the array of new launches amidst long order backlogs.

Semi-conductor Chip Shortage:

The supply side pressures are easing out with promising volumes from almost all the OEMs.

Exciting Array of New Launches:

OEMs have unfurled the curtains over the product offerings with facelifts of multiple models as well as the new product launches



KEY OPERATIONAL HIGHLIGHTS FOR THE QUARTER



We received approval from Central Government for changing the name of our flagship company from 'Minda Industries Limited' to 'Uno Minda Limited'.

Order Wins from EV OEM

We have received incremental order of ~ Rs 470 Crores from EV OEM during the quarter.

Kit Value increase in new facelifts Models

Uno Minda kit value has increased in recently launched facelift models from OEMs

60K PV Alloy Wheel Expansion Plan at Bawal completed

During the quarter we started commercial operations of 60,000 wheel lines in Bawal. Out 60K, 30K commissioned in April 2022 while remaining 30K commissioned in June 2022

Best Workplaces in Auto & Auto Components

We have recently been recognized as amongst the top 50 India's Best Companies to work for and also one of the best workplaces in Auto & Auto Components for Year 2022 by Great Place to Work Institute India





FINANCIAL INFORMATION & RECENT UPDATES

Alle

KEY FINANCIAL HIGHLIGHTS FOR THE QUARTER

2022

72.66

89%

+9.91

-87.12

+7.01

-54.23



Revenues increased by 59% Y-o-Y to

Rs 2,555 Cr

for the quarter backed by ease in supply side constraints

EBIDTA higher by 81% Y-o-Y to Rs 266 Cr for the quarter

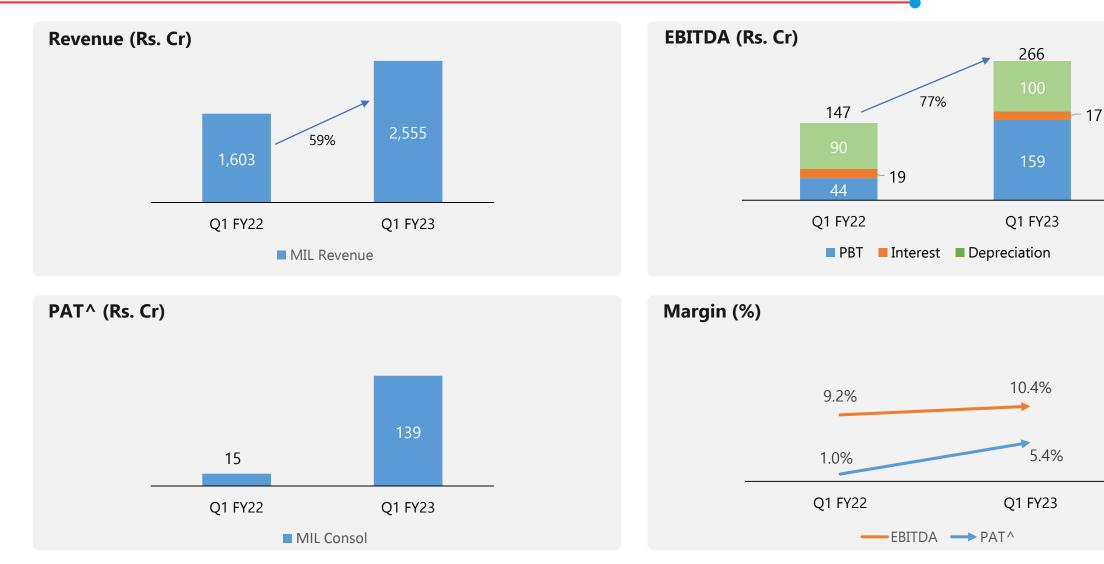
EBIDTA margin stood at at 10.4%

PAT increased by 8x on Y-o-Y basis to Rs 139 Cr

for the quarter

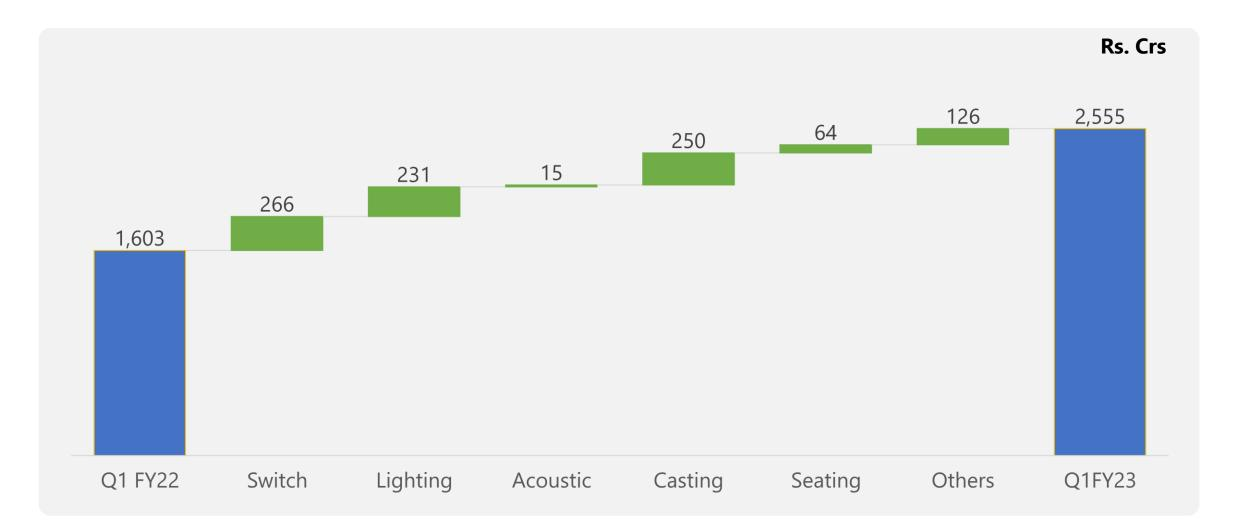


CONSOLIDATED FINANCIAL HIGHLIGHTS – Q1FY23



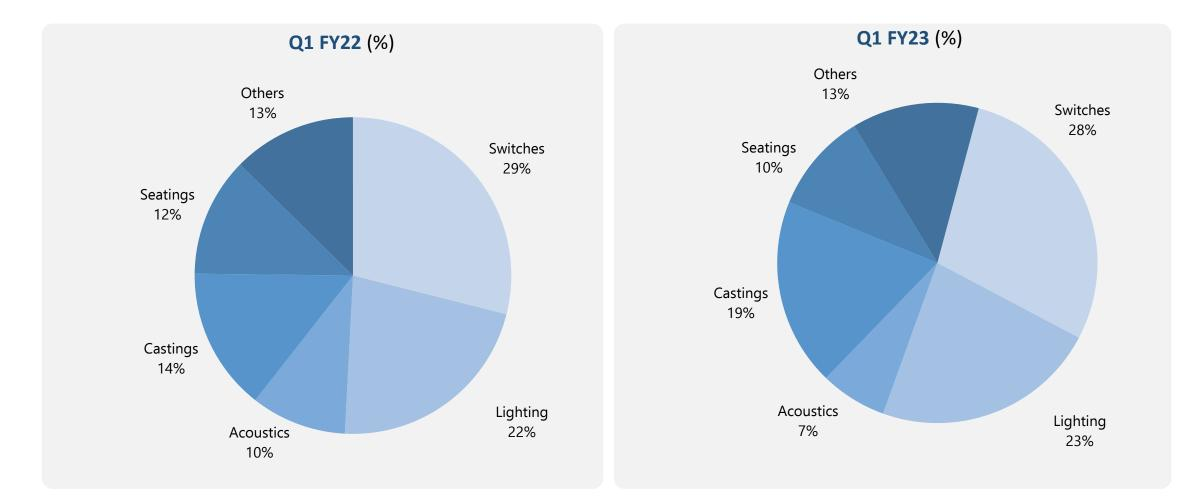


REVENUE BRIDGE – Q1 FY23



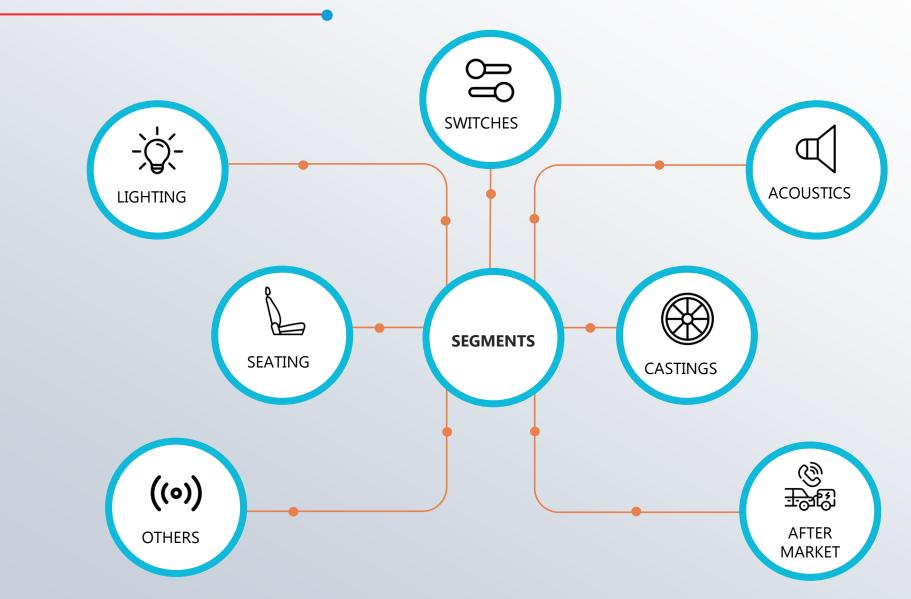


DIVISION-WISE REVENUE MIX





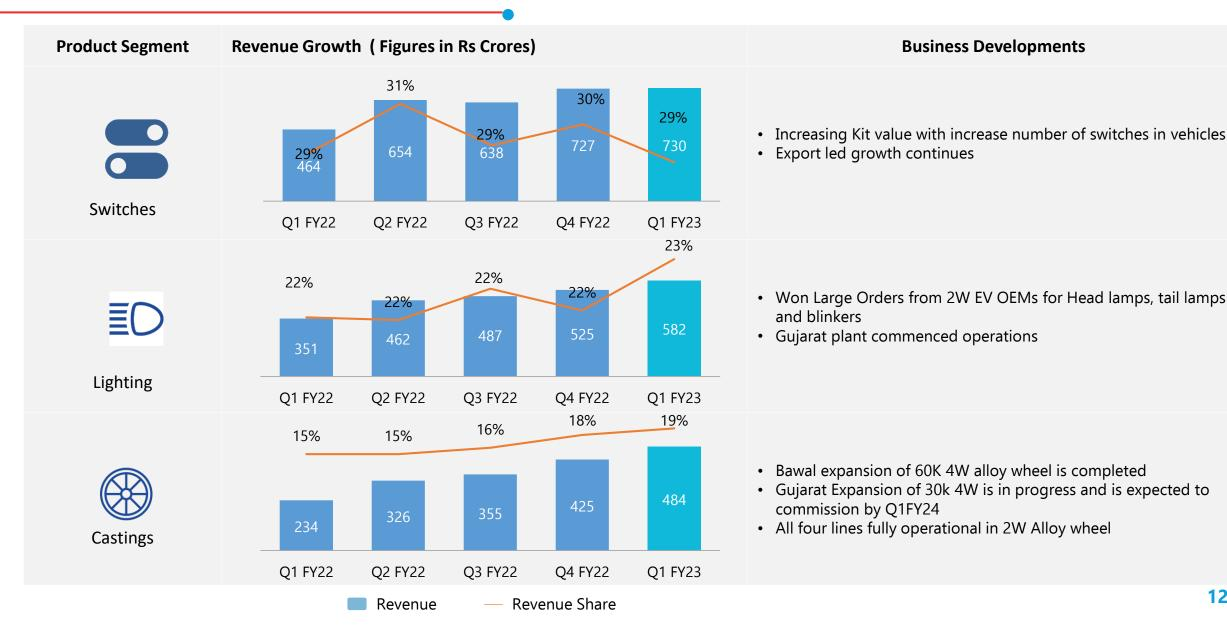
BUSINESS REVIEW





12

BUSINESS REVIEW





BUSINESS REVIEW

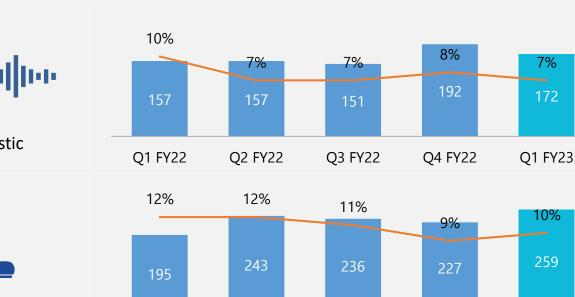
Product Segment

Acoustic

Seating

<u>9</u>

Others



Q2 FY22

13%

271

Q2 FY22

Revenue

Q3 FY22

14%

315

Q3 FY22

Q4 FY22

13%

319

Q4 FY22

Revenue Share

Q1 FY22

13%

Q1 FY22

Revenue Growth (Figures in Rs Crores)

Business Developments

India business remains stable

7%

172

10%

259

Q1 FY23

13%

328

Q1 FY23

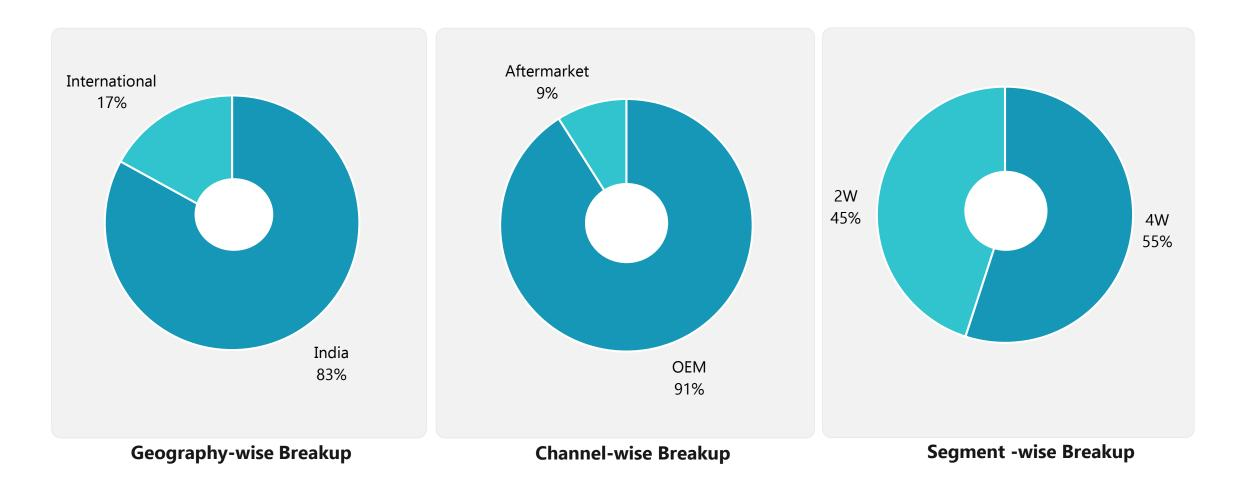
European subsidiary Clarton Horn remained under pressure ٠ along with unprecedented increase in energy cost.

Revival in CV segment and better volumes from 2W had ٠ supported the growth in seating business.

- Incremental orders in Sensor business for oil sensor from Japanese PV OEM
- Large order wins from EV OEMs for EV plus existing products



REVENUE BREAKUPS





AFTERMARKET- EXPANDING B2C BUSINESS

Key Highlights

- Revenue of Rs 223 Crs during the quarter despite the cyclically low quarter of the year
- Leadership position in major products categories
- Strong brand recall with loyal customer base
- Continuous expansion of existing Product portfolio & Addition of new product lines Alloys, Infotainment, Seating, Air Braking etc.

6,500+ SKUs

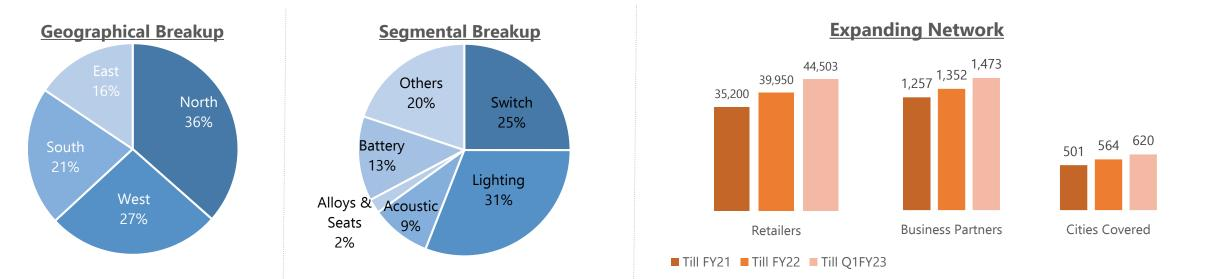
Switches, Horns, Lightings, Batteries, Filter, Indicator, Bulbs, RVMs, Braking, Shocks & struts and Accessories

150,000+

Workshops

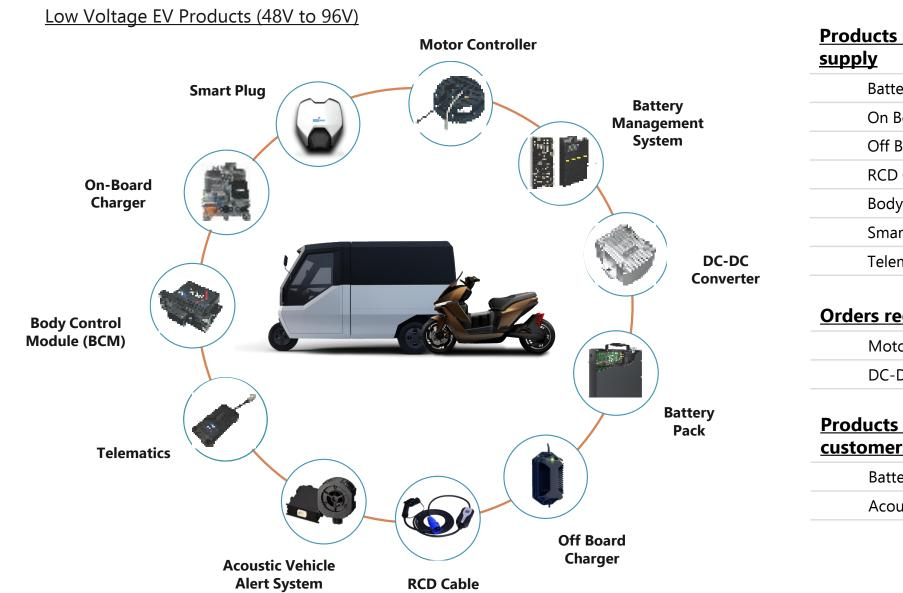
6 Export Regions

Exporting to SAARC, ASEAN, EU, LATAM, MENA & Africa





UNO MINDA's EV PRODUCT PORTFOLIO (2W & 3W)



Products under Production and supply

| | Battery Management System (BMS) |
|------|---------------------------------|
| | On Board Charger |
| | Off Board Charger |
| | RCD Cable |
| | Body Control Module |
| | Smart Plug |
| | Telematics |
| Orde | ers received, SOP in H1 FY24 |
| orac | |
| | Motor Controllers |
| | DC-DC Converter |
| | |

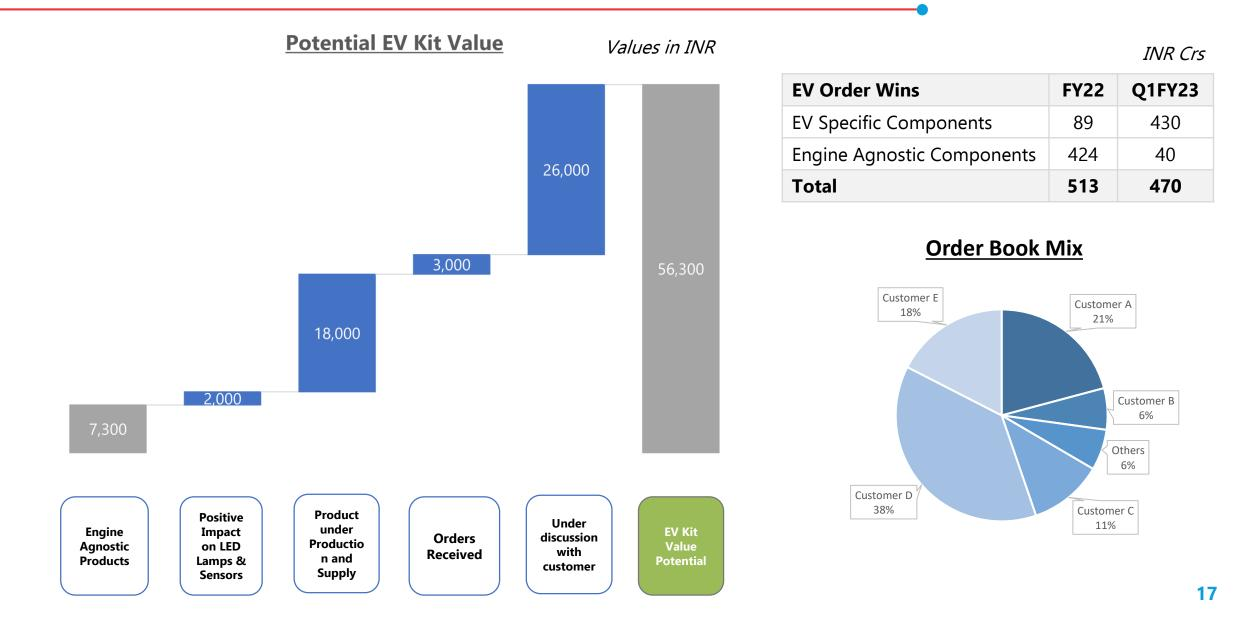
Products under discussion with customers for supply

Battery Packs

Acoustic Vehicle Alert System (AVAS)



POTENTIAL EV KIT VALUE (2W & 3W)





Capital Expansion Update

| Product Line | Entity | Total Cost (In Crs) | Location | Capacity | Expected SOB | Update |
|-----------------|-------------------------------------|------------------------|-------------------|--|--------------------|--|
| 4W Alloy Wheels | Minda Kosei Aluminum Wheels | 60 | Bawal | 25k LPDC Wheels p.m. | Q4 FY22 | Business Commenced |
| 4W Lighting | Uno Minda Ltd | 90 | Ahmedabad | New Lighting facility | Q4 FY22 | Business Commenced |
| 4W Alloy Wheels | Minda Kosei Aluminum Wheels | 167 | Bawal | 60k Wheels p.m. | Q4 FY22 | Business Commenced |
| Blow Moulding | Minda Kyoraku Ltd | 90 | Bengaluru | Blow Moulding and Paint Shop Facility | Q4 FY23 | Capex on Track |
| 4W Alloy Wheels | Minda Kosei Aluminum Wheels | 74 | Ahmedabad | 30k Wheels p.m. | Q1 FY24 | Construction started |
| 2W Alloy Wheels | Uno Minda Ltd | 190 | Pune | 2 MN Wheels p.a. | Q4 FY23 | Construction started |
| 4W Lighting | Minda Industries Vietnam (MIVCL) | 37 | Hanoi, Vietnam | New Lighting Facility | Q3 FY23 | Capex on track |
| EV Specific | UnoMinda EV Systems Pvt Ltd | 390 | Gurugram | New facility for EV specific products | Q1 FY24 Phase I | Construction started To be spend over 6 years |
| 4W Switches | Mindarika Pvt Ltd | 73 | Chennai | New Switch Facility | Q2 FY24 | Land acquisition under process |



000

• X

ANNEXURES



CONSOLIDATED PROFIT & LOSS STATEMENT

Rs. Crs

| Particulars (Rs. Crores) | Q1 FY23 | Q1 FY22 | Y-o-Y% | Q4 FY22 | QoQ% | FY22 |
|---|---------|---------|---------|---------|----------|---------|
| Revenue from Operations (Net of Excise) | 2,555.2 | 1,602.6 | 59% | 2,415.1 | 6% | 8,313.0 |
| Raw Material | 1,656.2 | 982.0 | | 1,547.5 | | 5,272.0 |
| Employee Cost | 341.0 | 276.2 | | 332.5 | | 1,206.5 |
| Other Expenses | 292.2 | 197.7 | | 259.7 | | 949.1 |
| EBITDA | 265.9 | 146.7 | 81% | 275.5 | -3% | 885.4 |
| EBITDA Margin | 10.4% | 9.2% | 125 bps | 11.4% | -100 bps | 10.7% |
| Other Income | 9.7 | 6.1 | | 23.2 | | 62.9 |
| Depreciation | 99.5 | 90.5 | | 110.3 | | 391.8 |
| EBIT | 176.1 | 62.3 | 182% | 188.4 | -7% | 556.6 |
| EBIT Margin | 6.9% | 3.9% | 300 bps | 7.8% | -91 bps | 6.7% |
| Finance Cost | 16.8 | 18.5 | | 13.5 | | 62.3 |
| Profit before Share of Profit/Loss of JVs and Tax | 159.3 | 43.8 | 263% | 175.0 | -9% | 494.3 |
| PBT Margin | 6.2% | 2.7% | 350 bps | 7.2% | -101 bps | 5.9% |
| Tax | 31.1 | 13.9 | | 48.3 | | 146.8 |
| Profit before Share of Profit/Loss of JVs | 128.2 | 29.9 | 263% | 126.7 | -9% | 347.5 |
| Share of Profit/Loss of JVs | 21.7 | -5.0 | | 29.5 | | 65.2 |
| Net profit/(loss) after share of profit/(loss) of associates / joint ventures (A) | 149.9 | 24.9 | 503% | 156.18 | -4% | 412.6 |
| PAT Margin % | 5.9% | 1.6% | 431 bps | 6.5% | -60 bps | 5.0% |
| PAT attributable to: | | | | | | |
| - Owners of MIL | 138.8 | 15.4 | 800% | 144.4 | -4% | 355.8 |
| - Non Controlling Interests | 11.1 | 9.4 | | 11.8 | | 56.8 |
| Other Comprehensive Income | 5.5 | 4.7 | | 15.8 | | 22.4 |
| Total Comprehensive Income for MIL | | 20.0 | 678% | 159.3 | -2% | 378.0 |
| TCI Margin % | | 1.2% | 484 bps | 6.6% | -51 bps | 4.5% |
| Total Comprehensive Income for Non Controlling Interests | 0.0 | 9.6 | | 12.7 | | 57.1 |



ABOUT UNO MINDA

TRANSFORMING THE PRESENT REIMAGINING THE FUTURE.



ABOUT UNO MINDA



Seats

Telematics

Automotive Horns

Alloy Wheels

Blow Moulding

Parts

Automotive

Switches



Reverse Parking Sensor

Speakers Airbags

Air Filters

- Minda Industries Limited is one of the leading manufacturers of auto components domestically with leadership across key product segments. With 20+ Product Lines, 1000+ Business Partners and over 23,000 employees, covering 50,000+ touch points, the company has 6 decades of experience in the Auto space
- The company has a well diversified product portfolio with marquee clientele, both globally and domestically.
- Continuously expanding capabilities through capacity expansion & partnerships with global majors.
- Product portfolio is well insulated from any foreseeable market disruptions, with an ICE-EV agnostic product portfolio and constantly increasing kit value, leading to higher wallet share with existing and potential clients.
- The company has been steadily growing its global presence through sustained capacity additions and channel expansions.
- Strong R&D focus and infrastructure helps in in-house product development and localization of products, with a team of 700+ engineers, 275+ Patents and 250+ design registrations, with 75+ R&D technology projects underway
- Track record of robust financial performance and delivering strong shareholder returns, supported by reputed promoters with rich experience and backed by professional management team.
- Minda over the years has diversified across product divisions (Acoustics, Switches, Castings, Lighting and others), segments (4Ws & 2Ws) and geographies (International & Domestic) and channels (replacement & OEM).



GLOBAL & DOMESTIC PRESENCE - UNO MINDA

Strategically located plants across all major auto hubs

Overseas

6 Plants



4 Design Centers



66
PlantsR&D11 R&D
CentersHOHead
OfficeRORegistered
Office



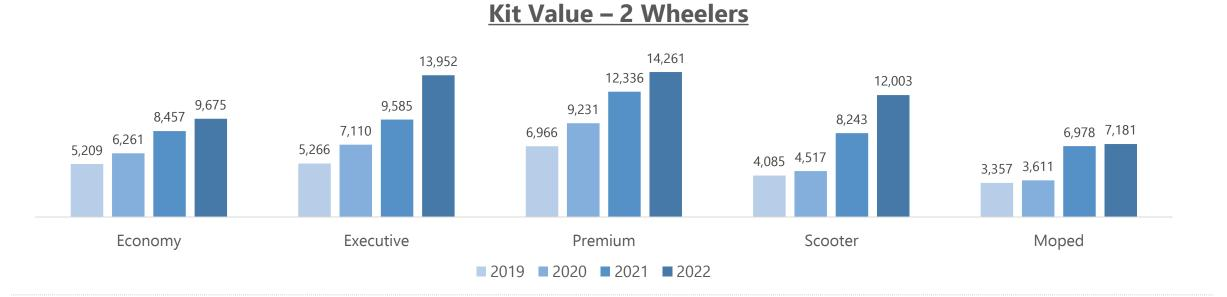


Asia (w/o India)

| Indonesia (Karawang) | <u></u> | |
|--------------------------------|---------|--|
| Taiwan (Tainan) | | |
| Thailand (Bangkok) | 4 | |
| Vietnam (Vin Phuc) | | |
| Japan (Nagoya) | | |



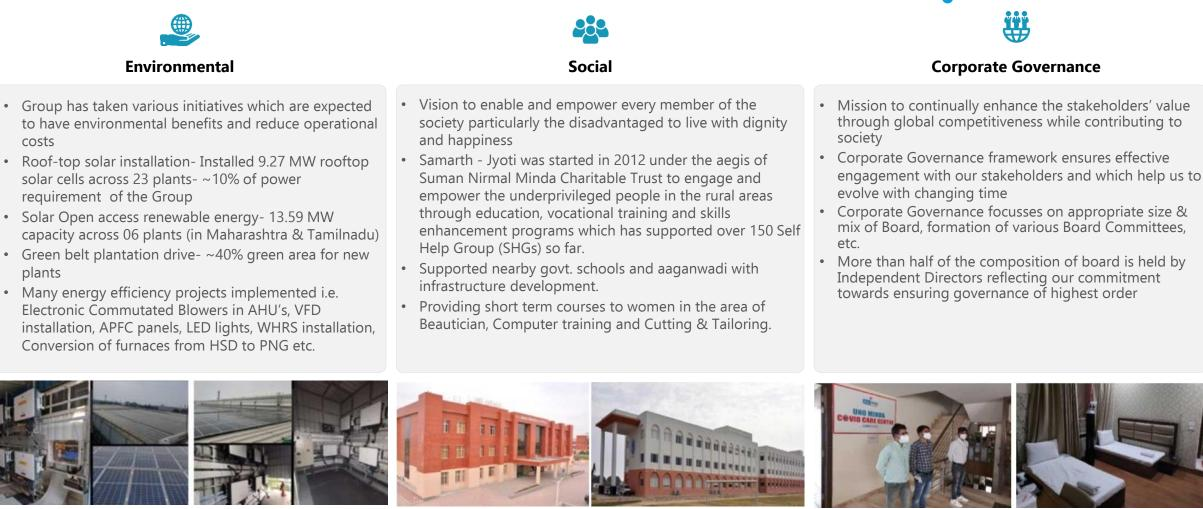
Kit Value - UNO MINDA



Kit Value – 4 Wheelers



Environment, Social and Governance (ESG) Initiatives



Mindarika Pune

Minda Kosei Bawal

S.L Minda Memorial Hospital, Bagla – Haryana

The Suman Nirmal Minda School (TSNMS), Near Detroj, Gujrat



Gurgaon

Uno Minda Covid Care Center, Gurgaon



25



THANK YOU.

Corporate Office

Uno Minda Ltd Village Nawada Fatehpur, P.O. Sikanderpur Badda, Manesar, Gurgaon – 122004, India. For further information, please contact

Company Uno Minda Ltd.

F

Mr. Ankur Modi Head Treasury and Investor Relation amodi@mindagroup.com **Investor Relations Advisors** Strategic Growth Advisors Pvt. Ltd.

Mr. Jigar Kavaiya Jigar.kavaiya@sgapl.net | www.sgapl.net

www.unominda.com | Follow us on social media.

🕑 in 🔼

Ø