

(Formerly Swan Mills Limited)

6, Feltham House, 2nd Floor, 10 J. N. Heredia Marg, Ballard Estate, Mumbai 400001.

Tel.: 022-4058 7300 • Fax: +91-22-4058 7360 • Email: swan@swan.co.in

CIN. L17100MH1909PLC000294

January 17, 2024

BSE Limited Phiroze Jeejeebhoy Towers Dalal Street Mumbai 400 001 Scrip Code: 503310 The National Stock Exchange of India Limited Exchange Plaza, 5th Floor, Plot No. C/1, G Block, Bandra Kurla Complex, Bandra East, Mumbai 400 051

NSE Symbol: SWANENERGY

Subject: Regulation 30 of the Securities and Exchange Board of India (Listing Obligations and Disclosure Requirements) Regulations, 2015

In terms of Regulation 30 and other applicable provisions of the Securities and Exchange Board of India (Listing Obligations and Disclosure Requirements) Regulations, 2015, as amended, please see enclosed copy of the corporate presentation. Furthermore, the corporate presentation of the Company is also disseminated on the website of the Company at www.swan.co.in.

Yours faithfully,

For Swan Energy Limited

Arun Agarwal Company Secretary



Disclaimer (1/2)



This presentation has been prepared for general information purposes in respect of Swan Energy Limited ("Company/SEL") together with its Subsidiaries (together, with the Company, the "Group") only, without regard to any specific objectives, suitability, financial situations and needs of any particular person and does not constitute any recommendation or form part of any offer or invitation, directly or indirectly, in any manner, or inducement to sell or issue, or any solicitation of any offer to purchase or subscribe for, any securities of the Company in any jurisdiction, nor shall it or any part of it or the fact of its distribution form the basis of, or be relied on in connection with, any contract or commitment therefor. This presentation does not solicit any action based on the material contained herein. Nothing in this presentation is intended by the Group to be construed as legal, accounting or tax advice.

This presentation has not been approved and will not or may not be reviewed or approved by any statutory or regulatory authority in India or by any Stock Exchange in India.

This presentation contains certain forward-looking statements relating to the business, financial performance, strategy and results of the Group and/ or the industry in which it operates. Forward-looking statements are statements concerning future circumstances and results, and any other statements that are not historical facts, sometimes identified by the words including, without limitation "believes", "expects", "predicts", "intends", "projects", "plans", "estimates", "aims", "foresees", "anticipates", "targets", and similar expressions. The forward-looking statements, including those cited from third party sources, contained in this presentation are based on numerous assumptions and are uncertain and subject to risks. A multitude of factors including, but not limited to, changes in demand, competition and technology, can cause actual events, performance or results to differ significantly from any anticipated development. Neither the Group nor its affiliates or advisors or representatives nor any of its or their parent or subsidiary undertakings or any such person's officers or employees guarantees that the assumptions underlying such forward-looking statements are free from errors nor does either accept any responsibility for the future accuracy of the forward-looking statements contained in this presentation or the actual occurrence of the forecasted developments. Forward-looking statements speak only as of the date of this presentation and are not guarantees of future performance. As a result, the Group expressly disclaims any obligation or undertaking to release any update or revisions to any forward-looking statements in this presentation as a result of any change in expectations or any change in events, conditions, assumptions or circumstances on which these forward looking statements are based. Given these uncertainties and other factors, viewers of this presentation are cautioned not to place undue reliance on these forward-looking statements. Certain numbers in these presentations and materials have

The information contained in these presentations and materials are only current as of the dates specified herein and have not been independently verified. None of the Group, its directors, promoter or affiliates, nor any of its or their respective employees, advisers or representatives or any other person accepts any responsibility or liability whatsoever, whether arising in tort, contract or otherwise, for any errors, omissions or inaccuracies in such information or opinions or for any loss, cost or damage suffered or incurred howsoever arising, directly or indirectly, from any use of this presentation or its contents or otherwise in connection with this presentation, and makes no representation or warranty, express or implied, for the contents of this presentation including its accuracy, fairness, completeness or verification or for any other statement made or purported to be made by any of them, or on behalf of them, and nothing in this presentation or at this presentation shall be relied upon as a promise or representation in this respect, whether as to the past or the future. Past performance is not a guide for future performance. The information contained in this presentation is current, and if not stated otherwise, made as of the date of this presentation. The Group undertakes no obligation to update or revise any information in this presentation as a result of new information, future events or otherwise. Any person/ party intending to provide finance/ invest in the shares/ businesses of the Group shall do so after seeking their own professional advice and after carrying out their own due diligence procedure to ensure that they are making an informed decision.

Disclaimer (2/2)



This presentation includes certain industry data and projections that have been obtained from industry publications and surveys. Industry publications and surveys and forecasts generally state that the information contained therein has been obtained from sources believed to be reliable, but there is no assurance that the information is accurate or complete. Neither the Company nor any of its advisors or representatives have independently verified any of the data from third-party sources or ascertained the underlying economic assumptions relied upon therein. All industry data and projections contained in this presentation are based on data obtained from the sources cited and involve significant elements of subjective judgment and analysis, which may or may not be correct. For the reasons mentioned above, you should not rely in any way on any of the projections contained in this presentation for any purpose.

This presentation is not a prospectus, a statement in lieu of a prospectus, an offering circular, an advertisement or an offer document under the Companies Act, 2013, as amended, the Securities and Exchange Board of India (Issue of Capital and Disclosure Requirements) Regulations, 2018, as amended, or any other applicable law in India.

This presentation is strictly confidential and may not be copied or disseminated, re-circulated, re-distributed, published or advertised in any media, website or otherwise, in whole or in part, and in any manner or for any purpose. Any unauthorized use, disclosure or public dissemination of information contained herein is prohibited. No person is authorized to give any information or to make any representation not contained in or inconsistent with this presentation and if given or made, such information or representation must not be relied upon as having been authorized by any person. Failure to comply with this restriction may constitute a violation of the applicable securities laws. Neither this document nor any part or copy of it may be distributed, directly or indirectly, in the United States. The distribution of this document in certain jurisdictions may be restricted by law and persons in to whose possession this presentation comes should inform themselves about and observe any such restrictions. Accordingly, any persons in possession of the aforesaid should inform themselves about and observe any such restrictions. By reviewing this presentation, you agree to be bound by the foregoing limitations. You further represent and agree that you are located outside the United States and you are permitted under the laws of your jurisdiction to receive this presentation. You may not repackage or sell the presentation. Information contained in a presentation hosted or promoted by the Group is provided "as is" without warranty of any kind, either expressed or implied, including any warranty of fitness for a particular purpose.

This presentation is not an offer to sell or a solicitation of any offer to buy the securities of the Company in the United States or in any other jurisdiction where such offer or sale would be unlawful. Securities may not be offered, sold, resold, pledged, delivered, distributed or transferred in to or within the United States absent registration under the United States Securities Act of 1933, as amended (the "Securities Act"). Any public offering of securities to be made in the United States will be made by means of a prospectus that may be obtained from the issuer and that will contain detailed information about the issuer and management, as well as financial statements. The Company's securities have not been and will not be registered under the Securities Act and will not be offered to the public in the United States.

The distribution of these materials in certain jurisdictions may be restricted by law and persons into whose possession these materials comes should inform themselves about and observe any such restrictions.

By accessing this presentation, you accept this disclaimer and any claims arising out of or in connection with this presentation shall be governed by the laws of India and only the courts in Mumbai and no other courts shall have jurisdiction over the same.

Table of Contents



Section	Slide No.
Company Overview	1
Business Segments	
- Oil & Gas	7
- Defense & Shipyard	8
- Petrochemical Manufacturing & Trading	11
- Real Estate	12
- Textile	13
Key Financial Metrics	14
Appendix	18

Company Overview

- Incorporated in 1909 as textile company
- Business turnaround & discharged from BIFR in 1995 by present promoters; land monetized for developing real estate projects
- Diversified business interest in Oil & Gas, Real Estate & Textile

- Headquarters at Mumbai, India
- Consolidated Revenue for the FY 23 is INR 1,438.14 Cr
- Recently ventured into Defence & Shipyard and Petrochemical Manufacturing & Trading businesses through acquisition of Reliance Naval & Engineering Limited and Veritas India Limited



OIL & GAS

- One of India's first FSRU based LNG import port
- LNG regasification capacity of 5MMTA.



DEFENCE & SHIPYARD

- Largest shipbuilding capacity in India
- Shipbuilding, Heavy
 Engineering, Ship Repairing,
 Green Ship Breaking



PETROCHEMICALS

- Drumming, Distillation,
 Storage
- Blending, Throughput
- CMA
- Lab Accreditation



REAL ESTATE

- Residential
- Commercial
- Land Bank across Tamil Nadu, Karnataka, Maharashtra

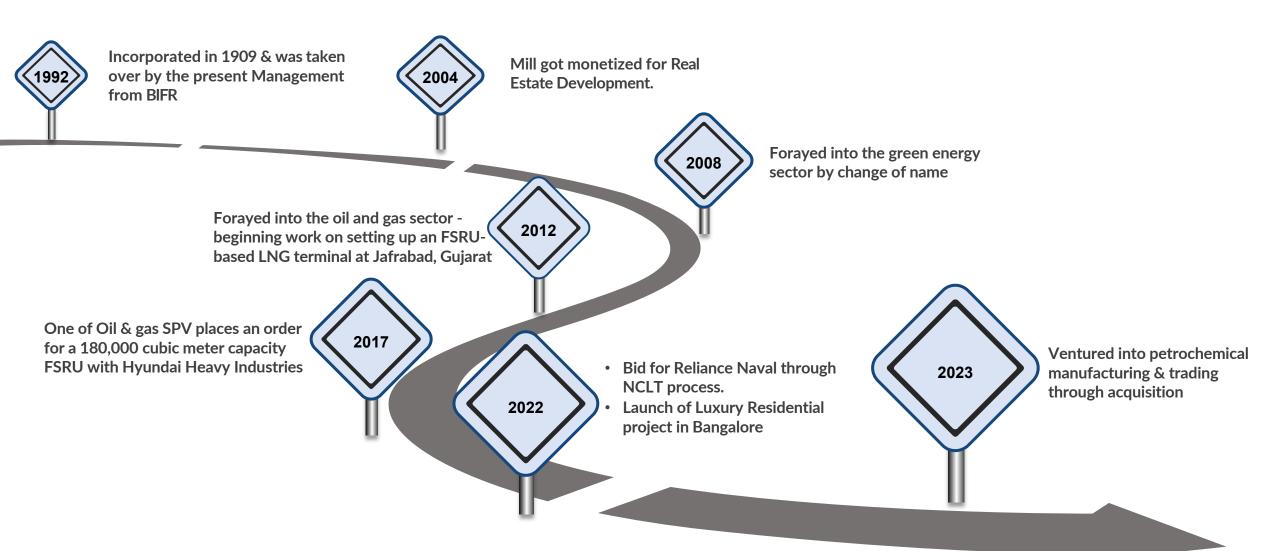


TEXTILE

- Prominent player in textile business
- Long Term reputation in domestic and international market

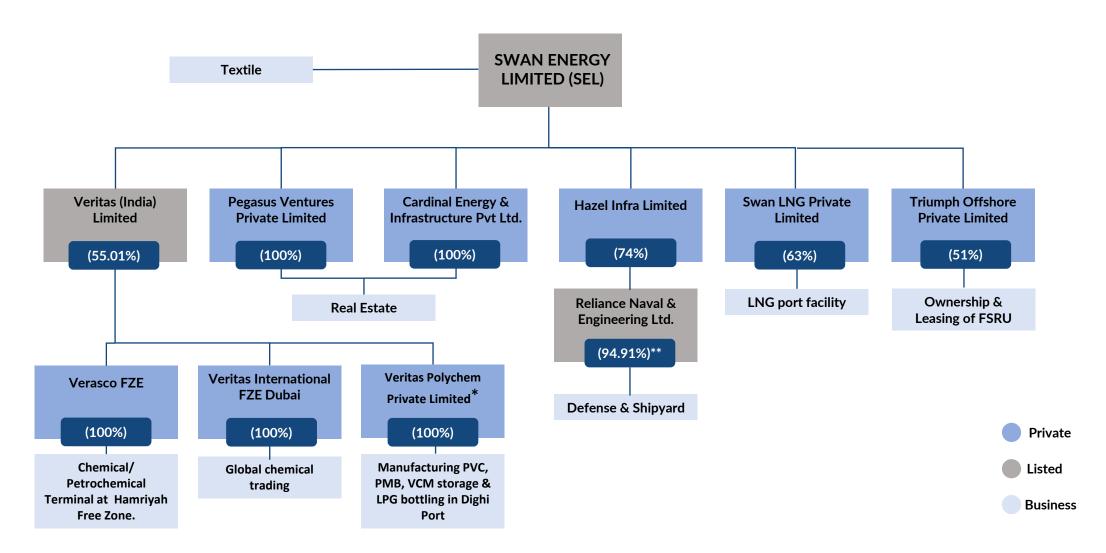
Journey So Far...





Swan Group & Business Structure



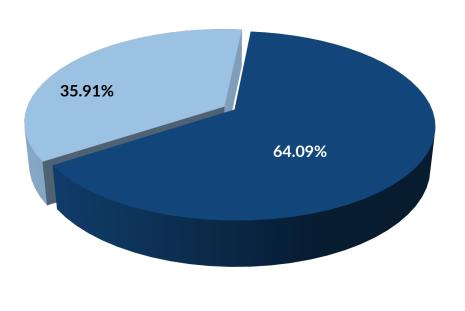


Shareholding Pattern



Swan Energy Limited

(As on 31st Dec, 2023)



Key Institutional Investors:

■ Promoter and Promoter Group

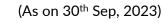
- LIC
- SBI Life Insurance
- Quant Mutual Fund
- Societe Generale

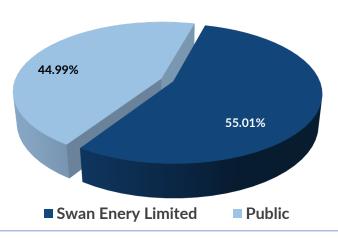
- Eos Multi Strategy Fund
- Samco Active Momentum

Public

- Barclays Wealth
- BNP Paribas

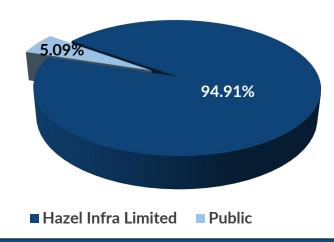
Veritas (India) Ltd





(Allotment under process)

Reliance Naval and Engineering Ltd



Group Management





Mr. Navinbhai C. Dave (Chairman / Non-executive Director - SEL)

A seasoned entrepreneur with an experience of more than 60 years in various areas of real estate & textiles.



Mr. Nikhil V. Merchant (Managing Director - SEL)

Has completed his B.S. in textile engineering from U.S.A and his M.E.P degree from IIM Ahmedabad, has a total experience of more than 35 years in all functional areas of textile, real estate, oil & gas sectors.



Mr. Paresh V. Merchant (Executive Director - SEL)

With more than 3 decades of experience in the textile, real estate, oil and gas sectors, He is responsible for company operations and strategies. He has an educational background in finance and has completed his M.E.P from IIM Ahmedabad.



Mr. Vivek Merchant

Having completed his Engineering from the University of Michigan, Ann Arbor, Vivek is involved in ongoing and day-to-day operations of the group. He is holding directorships in various group companies.



Mr. Bhavik Merchant

He has economics degree from the University of California, Los Angeles (UCLA). He directs and focuses on managing and overseeing the day-to-day operations of the group. He is holding directorships in various group companies.



Mrs. Vinita Patel

A chartered accountant herself with a flair for multitasking, She is involved in handling the day-to-day operations of the port business of the group. She is holding directorships in various group companies.



1. Oil & Gas



Swan LNG Pvt. Ltd.

&

Triumph Offshore Pvt. Ltd.

(51%)

(63%)

Phase I - The LNG project is being implemented by two SPVs:

- Swan LNG Developing Port Facilities
- Triumph Offshore Built new FSRU with 180k m3 storage and 1000 MMSCFD send-out
- In Phase I: LNG regasification capacity up to 5 MMTPA of LNG at Jafrabad in Amreli District, Gujarat which is under final stage of completion.
- Entered into Concession Agreement with GMB for 30 (+20) years
- Binding regasification Agreements for 20 years executed with India's Leading PSUs on Use-or-Pay basis.
- Equity Partners: Gujarat Maritime Board (15%), Gujarat State Petronet (11%), Mitsui OSK Lines (11%)

- We are implementing a Greenfield LNG Terminal utilizing a Floating Storage & Regasification Unit ("FSRU")
- Currently Services of the FSRU are utilised by outside parties and will be utilized for Swan LNG post completion of port construction.
- Equity Partners: IFFCO (49%)



2. Defense & Shipyard (1/3)



Reliance Naval & Engineering Ltd. (94.91% through Hazel Infra)



Business structure

Swan Energy's stake in the SPV (Hazel Infra Limited) is 74%; further SPV acquired 95% stake in Reliance Naval



Location advantage

Pipavav, Gujarat and has connectivity to rail, road, sea & air



Track record

Delivered large size ships such as Panamax Bulk carrier to Indian & Global clients



Facilities

- Drydock, goliath cranes, operates the only Indian modular shipbuilding facility.
- Can accommodate vessels up to 400,000 DWT

Company Offerings

Repairs & Upgradation

Naval Shipbuilding

Commercial Shipbuilding

Heavy Engineering

Current Inventory of Ships

CLIENT	ORDER	DESCRIPTION	AVERAGE PERCENTAGE OF COMPLETION
ONGC	5	Design and Construction of five Offshore Vessels (OSV's)	90%
Indian Navy	2	Design and construction of three Naval Offshore Patrol Vessels (NOPV)	83%
Coast Guard	1	Design and construction of a training ship	80%
Indian Navy	3	Design and construction of three Naval Offshore Patrol Vessels (NOPV)	50%

2. Defense & Shipyard (2/3)



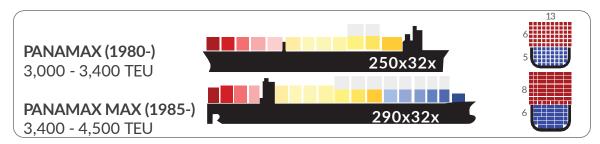


Green Ship Recycling

Recent EU regulations force European shipowners to scrap their old ships in European-certified facilities. So, now, there is an urgent demand for compliant recycling capacity, in order to avoid heavy fines and sanctions.

The Panamax-sized Problem:

There are few suitable locations for a Panamax-size scrapping facilities in the EU, and this is where RNEL's sprawling recycling yard can help.



Our Recycling Yard's Main Features


- Ample surplus land, degutting of blocks and storage of material
- Can recycle Panamax and larger ships on dry dock

Products Derived from Ship-breaking

- Furniture
- Used engines
- Ferrous metal
- Non-ferrous metal

2. Defense & Shipyard (3/3)





Ship Repair Business

- RNEL has a fully-developed offshore yard measuring 750 m x 265 m, which is capable of fabrication, erection, and loading out of offshore structures. This will soon expect a business boom due to ONGC's offshore expansion plan.
- The RNEL yard can support 50% of the estimated cost of the well and process platform projects by undertaking fabrication activities. In addition to the above, PSU's 6 rigs require repairs on periodic basis.
- The yard has dry dock which facilitates quick turn around of the repair works saving significant time and cost to the rig owners.







3. Petrochemicals Manufacturing & Trading



Veritas India Limited (VIL) (55%)

- Corporate headquarters at Mumbai, India
- Multi-faceted Organization with diversified business interests and dimensions

• 28 years in operations driven by experienced team members

 Globally integrated systems, processes, governance

- Trade, distribution & manufacturing of commodities like, Chemicals & Petrochemicals .etc.
- State-of-the-art logistics infrastructure across the globe

- Caters to petrochemical, paint, and oil refining industries.
- Offices and stock-points across India and the Globe through subsidiaries

Veritas Polychem Pvt. Ltd.

(100% subsidiary of VIL)

- Integrated industrial complex- Dighi Port,~60 acres land, substantial sea-front
- EC, CRZ & MPCB clearances received
- Ultra-Mega project status from Maharashtra govt

Verasco FZE

(100% subsidiary of VIL)

- Terminal located in Hamriyah, UAE is a first-of-its-kind facility
- 30 tanks ~172k m3 capacity Store all classes of petroleum products,
 crude oil & chemicals
- Integrated facility offering drumming, blending and distillation services
- Unit is Operational

4. Real Estate



- Engaged in development of real estate projects.
- Execution track record ~26.16 lakhs sq,ft. commercial & residential projects in Mumbai, Bangalore & Hyderabad.

COMPANY NAME	PROPERTY	TOTAL AREA ~('000 IN SQ FT)	LOCATION	STATUS
Swan Energy	Kurla IT Park	1,000	Mumbai	Completed & Delivered
Swan Energy	Ashok Gardens	840	Mumbai	Completed & Delivered
Cardinal Infrastructure	Sai Tech Park	296	Bangalore	Leased to Harman Connected Services Corporation
Cardinal Infrastructure	Technova	292	Hyderabad	Leased to Google Connected Services India
Cardinal Infrastructure	Cardinal One	188	Bangalore	Construction in Progress and partially sold



5. Textile





LEGACY OF MORE THAN 100 YRS

We have a legacy of over a 100 years in the Textile Industry and has been a household name for decades as its products catered to the needs of men, women and children. We manufacture various products from dress materials to suiting and shirting materials.

TEXTILE UNIT 2010

In 2010, we commenced textile processing unit in Ahmedabad, Gujarat, with the vision to leverage its successful brand image to cater to the booming demand from the garment sector.

1LAKH METRES PER DAY

The plant has an installed production capacity of 1 Lakh meters per day.

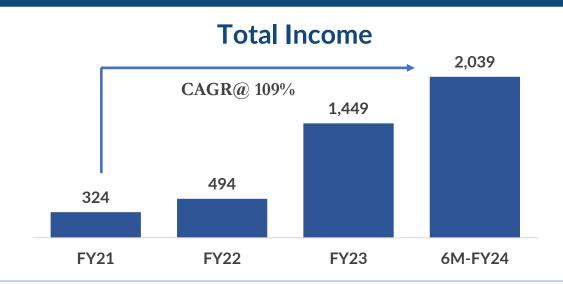
HIGH END FACILITY

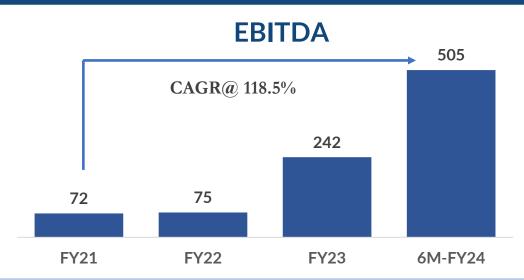
This facility comprises of imported continuous processing machines like singeing /desizing, continuous scouring and bleaching ranges, etc.



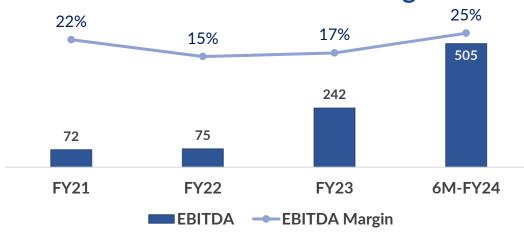
Key Financial Metrics (1/3)



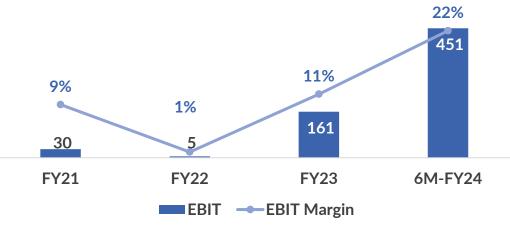




EBITDA and EBITDA Margin

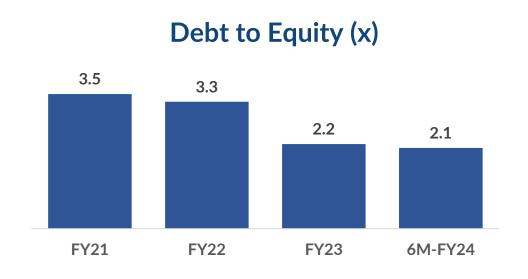


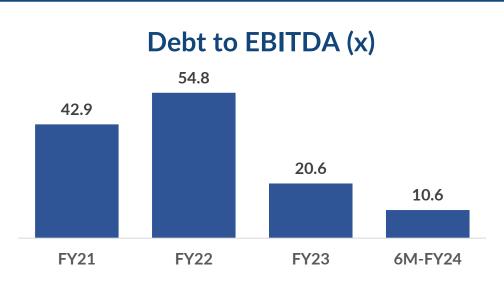




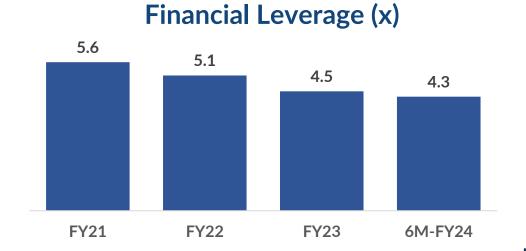
Key Financial Metrics (2/3)







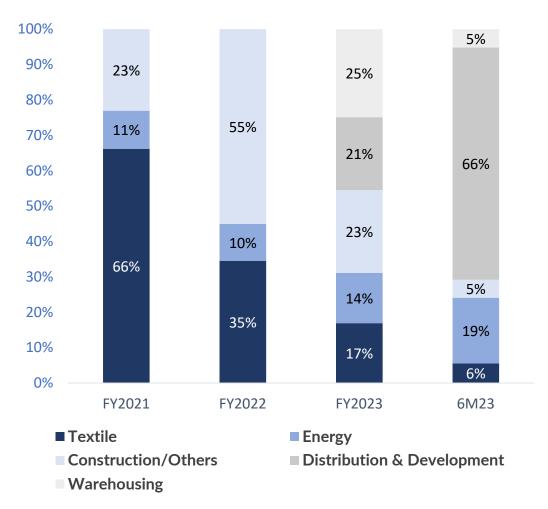




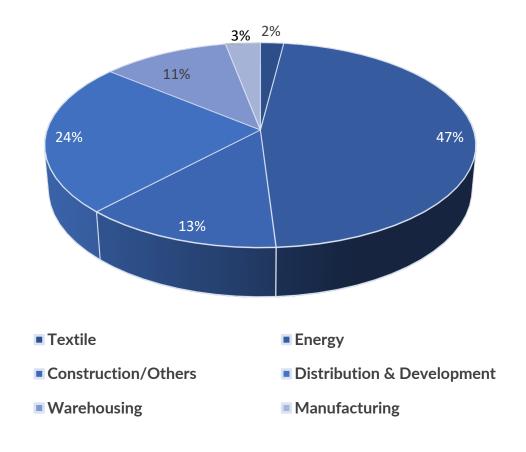
Key Financial Metrics (3/3)



SEGMENT-WISE REVENUE CONTRIBUTION



SEGMENT-WISE ASSETS ALLOCATION





Consolidated Financial Statement (1/2)



				(in link Lakns)
Years	Audited FY21	Audited FY22	Audited FY23	Unaudited 6M-FY24
Income Statement				
Sales	32,047	48,720	1,43,814	2,02,756
Other Income	394	689	1,077	1,099
Total Income	32,441	49,409	1,44,891	2,03,855
Income Growth	(7.24%)	52.30%	193.25%	40.70%
COGS	18,057	32,523	1,06,756	1,46,258
Employment related expenses	1,809	2,515	3,162	1,566
Other expense	5,410	6,852	10,782	5,501
EBITDA	7,165	7,519	24,191	50,531
EBITDA Growth	18.23%	4.94%	221.74%	108.88%
Depreciation and Amortization	4,166	7,027	8,135	5,388
EBIT	2,999	492	16,056	45,142
EBIT Margin	9.24%	1.00%	11.08%	22.14%
Financial Cost	10,804	18,915	22,280	11,576
EBT	(7,805)	(18,423)	(6,224)	33,567
EBT Margin	(24.06%)	(37.29%)	(4.30%)	16.47%
Тах	(944)	(2,634)	(119)	2,528
PAT Profit/(Loss)	(6,861)	(15,789)	(6,105)	31,039
PAT Margin	(21.15%)	(31.96%)	(4.21%)	15.23%

Consolidated Financial Statement (2/2)



				(III IINK Lak
Years	Audited FY21	Audited FY22	Audited FY23	Unaudited 6M-FY24
Balance Sheet				
Equity Share Capital	2,443	2,639	2,639	2,639
Reserves	84,985	1,21,893	2,25,729	2,50,075
Total Shareholder Equity	87,428	1,24,532	2,28,368	2,52,714
Borrowings	3,07,689	4,11,673	4,98,498	5,35,494
Other Liabilities	98,493	1,03,526	2,95,612	3,06,993
Total Liabilities	4,06,182	5,15,199	7,94,110	8,42,487
Total Equity and Liabilities	4,93,610	6,39,731	10,22,478	10,95,201
Fixed Assets (Net Block)	2,28,248	2,23,753	4,22,522	4,18,212
Capital Work in Progress	1,92,729	2,38,903	3,25,292	3,44,335
Investments	57	293	2,998	12,647
Other Assets	44,175	42,856	46,881	50,354
Total Non-Current Assets	4,65,209	5,05,805	7,97,693	8,25,547
Receivables	2,867	21,376	1,78,560	1,80,548
Inventory	14,472	17,144	26,057	31,286
Cash & Bank	11,062	95,406	20,168	57,820
Total Current Assets	28,401	1,33,926	2,24,785	2,69,654
Total Assets	4,93,610	6,39,731	10,22,478	10,95,201

Segment-Wise Performance



D :: 1	Audited	Audited	Audited	Unaudited
Particulars	FY21	FY22	FY23	6M-FY24
Revenue				
Textile	21,475	17,076	24,516	11,266
Energy	3,490	5,152	20,578	37,662
Construction/Others	7,476	7,182	33,928	10,259
Distribution & Development	-	-	29,864	1,33,077
Warehousing	-	-	36,034	10,533
Manufacturing	-	-	-	-
Power Generation	-	-	-	-
Total Revenue	32,441	49,410	1,44,890	2,02,757
D. 6 l. 1 1 1 1				
Earnings Before Interest and Tax				
Textile	492	435	2,133	1,452
Energy	(1,564)	(4,415)	7,728	34,910
Construction/Others	4,071	4,472	2,929	602
Distribution & Development	-	-	1,302	1,152
Warehousing	-	-	2,299	6,982
Manufacturing	-	-	-	-
Power Generation	-			(6)
al Earnings Before Interest and Tax	2,999	492	16,391	45,092

Segment-Wise Position



				(III II VIV Edicila)
Particulars Particulars	Audited	Audited	Audited	Unaudited
Particulars	FY21	FY22	FY23	6M-FY24
Assets				
Textile	15,508	17,920	18,028	18,900
Energy	3,72,944	4,93,811	4,62,365	5,11,704
Construction/Others	1,03,926	1,23,462	1,26,422	1,37,565
Distribution & Development	-	-	2,02,034	2,66,955
Warehousing	-	-	2,09,023	1,20,702
Manufacturing	-	-	(51)	35,983
Power Generation	-	-	134	118
Total Assets	4,92,379	6,35,193	10,17,955	10,91,926
Liabilities				
Textile	8,285	8,995	9,338	7,531
Energy	2,22,072	3,60,427	3,37,491	3,59,750
Construction/Others	1,23,485	1,00,468	1,20,385	1,35,679
Distribution & Development	-	-	33,569	1,02,313
Warehousing	-	-	1,44,518	72,876
Manufacturing	-	-	3,657	3,890
Power Generation		-	2	4
Total Liabilities	3,53,842	4,69,890	6,48,960	6,82,043

Details of Other Subsidiaries - SEL & VIL



Swan Energy Limited

Domestic Subsidiaries	
Name	Ownership
Swan Mills Private Limited	100%

International Subsidiaries		
Name	Ownership	Origin
Wilson Corporation FZE	100%	Dubai, UAE

Veritas (India) Limited

Domestic Subsidiaries		
Name	Ownership	
Veritas Infra & Logistics Pvt. Ltd.	100%	
Veritas Agro Ventures Pvt. Ltd.	100%	
Veritas Polychem Pvt. Ltd.	100%	

International	Subsidiaries	
Name	Ownership	Origin
Veritas International FZE	100%	Dubai, UAE
Verasco FZE	100%	Sharjah UAE
Veritas Global PTE Limited (Subsidiary of Veritas International FZE)	100%	Singapore

Abbreviations



Abbreviation	Meaning
BBC	Bareboat Charter
BIFR	Board for Industrial and Financial Reconstruction
CMA	Calcium Magnesium Acetate
CRZ	Coastal Regulation Zones
DWT	Deadweight tonnage
EC	Environmental Clearance
FSRU	Floating Storage Regasification Unit
FSU	Floating Storage Unit
На	Hectare
LNG	Liquefied Natural Gas
LPG	Liquefied petroleum gas
M3	Cubic Meter
MMSCFD	Million Standard Cubic Feet Per Day
MMTA/MMTPA	Million Metric Tonne Per Annum
МРСВ	Maharashtra Pollution Control Board
NOSV	Naval Offshore Vessel
O&M	Operation & Management
OSV	Offshore Vessels
SBC	Ship Building Contract
SPV	Special Purpose Vehicle
TEU	Twenty-Foot Equivalent Unit





Address:

Swan Energy Limited 6 Feltham House, 10, J N Heredia Marg, Ballard Estate, Mumbai, Maharashtra, 400001



Website:

www.swan.co.in



Contact Details:

Tel: 022-40587300

Email: info@swan.co.in