

VLL\SE\083\2023-24 Date: 31.01.2024

Listing Centre B S E Limited P J Towers, Dalal Street Mumbai: 400001 Scrip Code No.524394 Asst Vice President National Stock Exchange of India Limited "Exchange Plaza", Bandra Kurla Complex, Bandra (E) Mumbai – 400051 **Trading Symbol: VIMTALABS**

Dear Sirs,

Reg: Investor Presentation -Q3 results - FY 2023-24

Pursuant to provisions of Regulation 30 of the SEBI (Listing Obligations and Disclosure Requirements) Regulations, 2015 (the "Listing Regulations") we are attaching herewith the Investor Presentation.

Further, pursuant to Regulation 46 of the Listing Regulations, the aforesaid information will be available on the website of the Company i.e., <u>https://vimta.com/investor-presentation/</u>

This is for your information and necessary records.

Yours faithfully, for VIMTA LABS LIMITED

Sujani Vasireddi Company Secretary

Attachments: as above.



Vimta Labs Limited

Investor Presentation Q3 & 9M FY24 지말

· C

Innovation

 \bigcirc

Science

÷.

Technolog

Disclaimer



The Presentation is to provide the general background information about the Company's activities as at the date of the Presentation. The information contained herein is for general information purposes only and based on estimates and should not be considered as a recommendation that any investor should subscribe / purchase the company shares. The Company makes no representation or warranty, express or implied, as to, and does not accept any responsibility or liability with respect to, the fairness, accuracy, completeness or correctness of any information contained herein.

This presentation may include certain "forward looking statements". These statements are based on current expectations, forecasts and assumptions that are subject to risks and uncertainties which could cause actual outcomes and results to differ materially from these statements. Important factors that could cause actual results to differ materially from our expectations include, amongst others, general economic and business conditions in India and abroad, ability to successfully implement our strategy, our growth & expansion plans and technological changes, changes in the value of the Rupee and other currencies, changes in the Indian and international interest rates, change in laws and regulations that apply to the Indian and global industries that we serve, increasing competition, changes in political conditions in India or any other country and changes in the foreign exchange control regulations in India. Neither the company, nor its Directors and any of the affiliates or employees have any obligation to update or otherwise revise any forward-looking statements. The readers may use their own judgment and are advised to make their own calculations before deciding on any matter based on the information given herein.

No part of this presentation may be reproduced, quoted or circulated without prior written approval from Vimta Labs Ltd.

Contents



Q3 & 9M FY24 Earnings



Company Overview



Industry Landscape



Our Competitive Advantage



Way Forward







Q3 & 9M FY24

- Q3 & 9M FY24 Highlights
- Key Metrics: Q3 & 9M FY24
- Profit & Loss Statement
- Balance Sheet
- Financial Track Record
- Shareholding Pattern

Q3 & 9M FY24 Highlights



Q3FY24 Earnings Highlights

- > Total Income for Q3FY24 was at Rs. 826 Mn a growth of 5.2% YoY
- EBITDA for Q3FY24 was Rs. 227 Mn; EBITDA margin was at 27.5%
- > Q3FY24 PAT was at Rs. 101 Mn
- Basic EPS in Q3FY24 was Rs. 4.6

9MFY24 Earnings Highlights

- ➤ Total Income for 9MFY24 was at Rs. 2,421 Mn
- EBITDA for 9MFY24 was Rs. 659 Mn; EBITDA margins at 27.2%
- > 9MFY24 PAT was at Rs. 287 Mn
- Basic EPS was Rs. 12.9 in 9MFY24
- > Cash flow From Operations at Rs. 575 Mn for 9MFY24; 9MFY24 Capex at Rs. 628 Mn
- > Cash and Cash equivalents at Rs. 325 Mn as of 31st December 2023
- Debt to Equity ratio 0.05x

Key Metrics: Q3 & 9MFY24





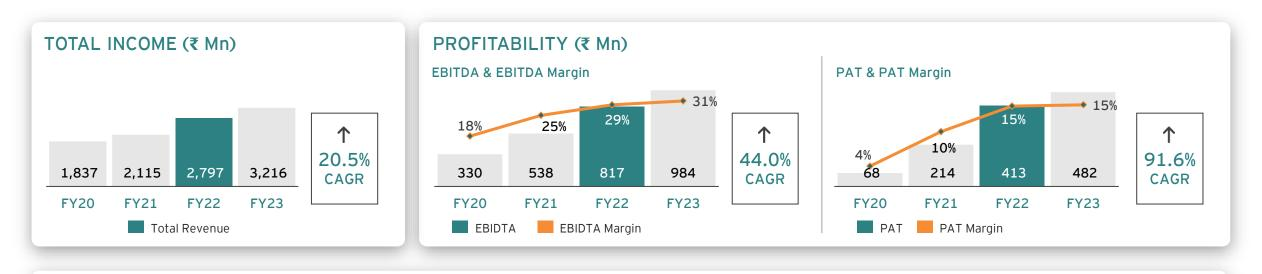
Profit & Loss Statement

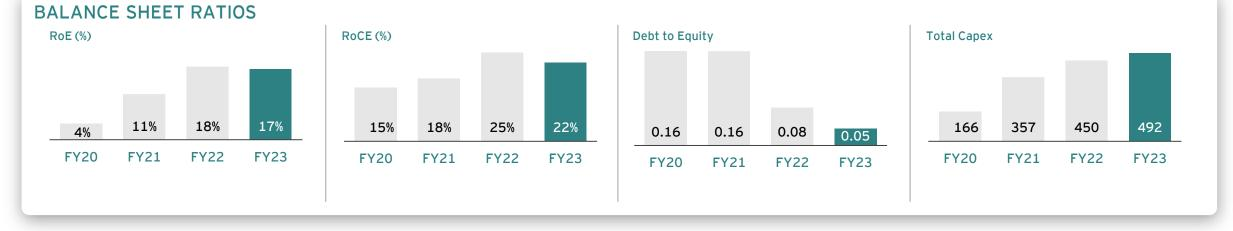


Particulars (₹ Mn)	Q3 FY24	Q3 FY23	YoY (%)	Q2 FY24	QoQ(%)	9M FY24	9M FY23	YoY (%)
Revenue from Operations	817	774	5.6%	734	11.3%	2,386	2,364	0.9%
Other Income	9	11		20		35	28	
Total Income	826	785	5.2%	754	9.4%	2,421	2,391	1.2%
Material and Testing Costs	197	173		182		583	529	
Cost of lab setup	0	15		0		2	19	
Changes in inventories of work-in-progress	0	0		0		0	0	
Employee benefits expense	255	231		253		755	691	
Other expenses	146	141		139		421	417	
Total Expenses	598	559		575		1,762	1,656	
EBIDTA	227	226	0.7%	179	26.9%	659	735	-10.4%
EBIDTA (%)	27.5%	28.8%		23.8%		27.2%	30.7%	
Finance costs	5	7		6		16	24	
Depreciation expense	87	78		89		261	227	
Profit before tax	135	141	-4.1%	84	61.0%	382	484	-21.2%
PBT (%)	16.4%	17.9%		11.1%		15.8%	20.3%	
Tax	34	38		21		95	130	
Profit for the year	101	102	-1.1%	63	60.1%	287	355	-19.2%
PAT (%)	12.3%	13.0%		8.4%		11.8%	14.8%	
Basic EPS (INR)	4.6	4.6	-1.2%	2.9	59.9%	12.9	16.0	-19.4%

Financial Track Record



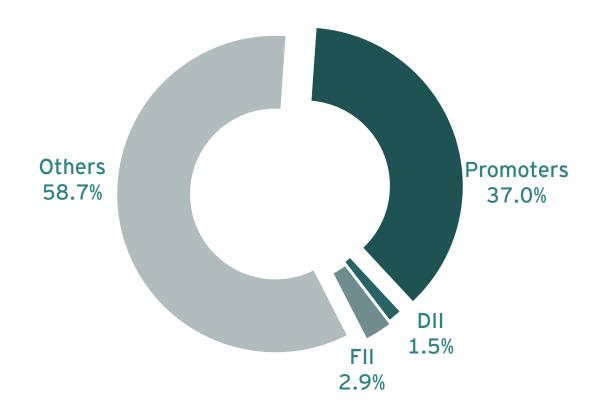




Shareholding Pattern



Shareholding as on 31st December 2023



Share Information as on 31st December 2023 **NSE** Ticker VIMTALABS **BSE** Ticker 524394 Market Cap (INR Cr) 895 % free-float 63.02% Free-float market cap (INR Cr) 564 Total Debt (INR Mn) 157 Cash & Cash Equivalents (INR Mn) 325 Shares Outstanding 2,21,65,365 3M ADTV (Shares)* 66,241 3.01 3M ADTV (INR Cr)* Industry TIC

*Source: NSE & BSE

#Cash and Cash equivalents includes other bank balances



Company Overview

- Vimta Labs at a Glance
- Our Journey
- Services
- Geographical Presence
- Management
- Accreditation

Vimta Labs at a Glance



Established in 1984, VIMTA is one of India's most renowned companies for contract research and testing, recognized for its high quality, cutting edge technology enabled wide spectrum, reliable services and vast experience. The company's broad capabilities span across biologics, small molecules, agro-chemicals, food & beverages, electronics, clinical diagnostics, medical devices, home and personal care products, and environment testing.

39+ Years Of experience in CRTO industry	400,000+ Sq.ft. of Ultra modern lab space	3,216 FY23 Total Revenue (In ₹ Mn)	e	14.9% YoY
1,400+ Dedicated Multi Disciplinary Team	75+ Successful Regulatory Audits	984 FY23 EBIDTA (In ₹ Mn)	30.6% EBIDTA MARGIN	20.3% YoY
19 Regional & Satellite labs across India	 #1 In India: > Pharma Analytical & Preclinical Services > Food Testing Services 	482 FY23 PAT (In ₹ Mn)	15.0% PAT MARGIN	16.6% YoY 11

Our Journey





• Investment & Revenues in INR

• Investments depicted may have spread across more than the denoted year

Our Offerings (1/3)



Drug discovery and development support to Lifesciences Industry	Food & Agriculture Services	Electronics & Electricals Testing	Clinical Diagr	ostics	Environment Testing & Consultancy	
Offerings Industry	Pharma Analytical Pharmaceuticals		Clinical Research Pharmaceuticals		Preclinical Support Pharmaceuticals, Biotech, Medical device, Agrochemicals	
Accreditations & Regulatory Approvals	DCGI, USFDA, WHO, NPRA, UK MHRA and other European countries			Good Laboratory Practices (GLP) - certified by NGCMA, and AAALAC accredited		
Services	 Leader in India for a wide range analytical services for the pharmaceutical, biopharmaceut and animal health industries. E&L studies Stability testing Method development Validations Genotoxic impurities Elemental analysis In vitro studies A statution Characterization Bioassays 	tical tical tical tion esting city reliable CROs Experience of over studies > Impressive track successful global from national ar regulatory authors	ver 2,000 clinical record of l regulatory audits d international	 Safety Develop Toxicol Immunities Compression drug m studies Wide gas support 	l and Genetic toxicology pharmacology pment and Reproductive ogy (DART) studies otoxicology chensive pharmacological and etabolism and pharmacokinetic amut of Toxicology services also t agrochemical and medical industries	

Our Offerings (2/3)



Drug discovery and development support to Lifesciences Industry	Food & Agriculture Services	Electronics & Electricals Testing	Clinical Diagnostics	Environment Testing & Consultancy	
Offerings	Food 1	Testing	Electronics & Electricals Testing		
No. of Laboratories	{	3	1		
Accreditations & Regulatory Approvals	FSSAI, NABL, BIS, APEDA, EIC, Spices Board		ISO 17025 accredited by NABL and approved by TEC		
Services	 VIMTA is a 'National Referral Lab' and a preferred laboratory partner for many MNCs, and also relied on by Government institutes for projects of national importance Routine as well as specialized testing services for food and agriculture products to assist with R&D, regulatory compliance, trade and internal quality requirements Support new product development, and offer multifarious analytical services for: The feed that sustains animal life Crops yielded by various soils All varieties of food and food products for consumption/export Milk, water and beverages Nutraceuticals 		 Newly launched EMI / EMC services cater to IT, automotive, aviation & defence, medical devices, telecom, home appliance / consumer electronics and allied industries Services provided are EMI / EMC TESTING, Radiated, Conducted, Environmental testing, Mechanical & electrical safety testing, Performance testing, Product certification The non EMI / EMC services are rendered through our wholly owned subsidiary, Emtac Laboratories Pvt. Ltd 		

Our Offerings (3/3)



Drug discovery and development support to Lifesciences Industry	Food & Agriculture Services	Electronics & Electricals Testing	Clinical Diagnostics	Environment Testing & Consultancy	
Offerings	Clinical Diagnostics		Environment Testing & Consultancy		
No. of Laboratories	2 (regional reference laboratories); 6 (branch laboratories)		NA		
Accreditations & Regulatory Approvals	ISO 15189 by NABL, CAP		MoEF, ISO 17025 by NABL, QCI/NABET, OSHAS 45000		
Services	 Strong brand equity and a pan India presence offering both routine and specialized diagnostic services The hallmarks of our clinical diagnostics services are stringent quality systems, latest technologies and committed customer care Clinical diagnostics range: Biochemistry Haematology Molecular biology Microbiology Histopathology / Cytopathology Serology Cytogenetics 		 > Environment Impact Assessments and Environment Testing since inception. Provide our services to various industries such as power, infrastructure, steel, cement, oil & gas, mining, pharmaceutical, food, chemical etc. > Our Services: > Testing of water, waste water, air, soil, noise > Post-project monitoring, environment compliance studies > EIA & social impact assessments > Deep-ocean studies, marine ecological studies > Forestry and ecological studies > Rejuvenation & clean-up consultancy > Mining plan preparation > EHS audits > Work space monitoring etc. > Green Audit 		

Geographical Presence



Headquartered in Hyderabad, VIMTA has 19 laboratories across India, with a total laboratory space of over 400,000 sq. ft.



Food

Ahmedabad Noida Mumbai (NFL) Pune Bengaluru Nellore Kolkata Environment
 Chennai
 Noida
 Kolkata

Clinical Diagnostics

Chennai Delhi Varanasi Kolkata

ai Bhubaneswar Visakhapatnam asi Vijayawada a Tirupati

Key Management Team



S P Vasireddi Executive Chairman



Harita Vasireddi Managing Director

Dr. S P Vasireddi is a Scientist - Technocrat -Entrepreneur having more than 45 years of experience in contract research and testing laboratory management. He is the founder and Chairman of VIMTA.

Dr. Vasireddi is reckoned as the pioneer of CRO industry in India. He led VIMTA from a single bench laboratory to a wide spectrum, globally recognized CRTO. In recognition of his eminence in CRO & Testing industry he is/has been nominated as a member on the Advisory/ Governing Boards of several apex scientific and regulatory bodies of the country such as FSSAI, NABL etc. Harita has close to 25 years of experience in the TIC/CRO industry with track record of growth and profitability.

Her Core competencies include management & driving organizational adaptabilty and development, quality management systems, and risk management.

She holds an MBA in Operations Management from Boston College, USA; and is a B.Pharm graduate from Mysore university, India



Sreenivas Neerukonda Executive Director

Sreenivas's core competencies include strategic planning and execution, new service opportunities development, communication and relationship building, competitive intelligence, and fostering strong team relations to deliver goal oriented performance.

He holds an MBA in Management Information Systems, University of Oklahoma, USA; B.Pharm, Nagpur University, India.



Key Management Team (Cont'd)







Suresh Kumar President

Harriman Vungal Executive Director - Operations

Harriman was inducted to the Board as one of the Promoter Directors in 1990 and was appointed as Technical Director of the Company in 1992. He has extensive lab operations management experience and is a go to senior resource on GXPs.

He has led the Company's effort in building state of the art IT infrastructure, systems and their compliance to applicable regulations.

He holds D. Tech in Electronics from Toronto, Canada.

Suresh have more than two decades of experience in Testing, Inspection, Certification and Contract Research Organization with diversified products and industries.

He was with TUV SUD South Asia as Chief Operating Officer and Member of Board of Management before Joining VIMTA

He holds B.Sc (Tech) from ICT Mumbai and B.Sc (Polymer Chemistry) from Kerala university .



Narahari Naidu D.R. Chief Financial Officer

Narahari has close to 15 years of experience in diversified industries.

His core competencies include Financial Planning, Corporate Strategy, Fund raising, Banking & Treasury, Taxation, Investor Relations, Enterprise Risk Management, Compliance & Governance, Financial Reporting & Audit, Procurement Strategies.

He is a Chartered Accountant (CA) and a Company Secretary (CS).



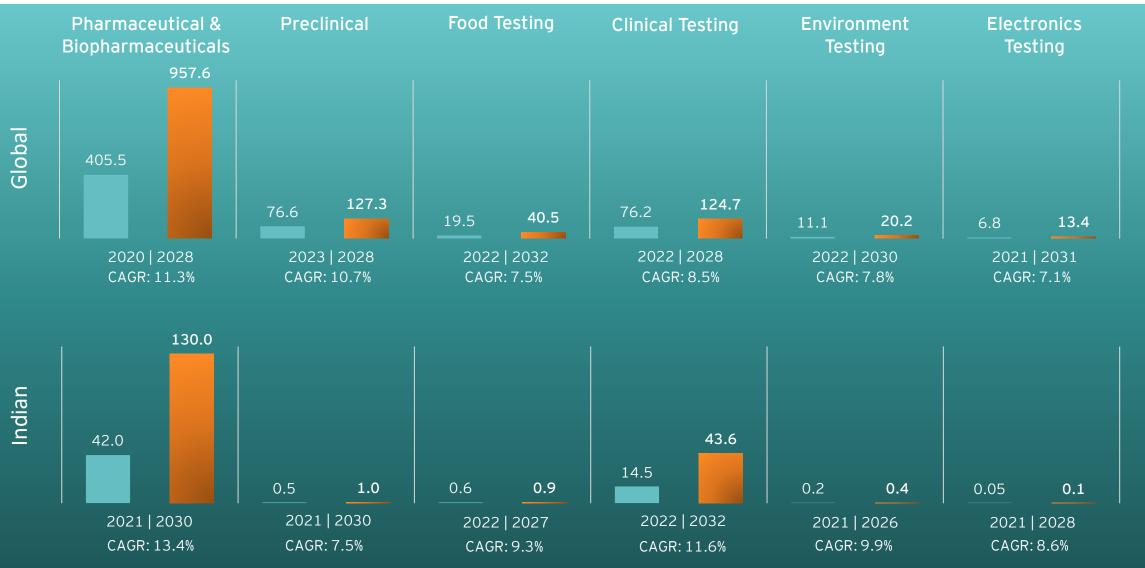
Industry Landscape

Market Opportunity

Factors Driving Industry Growth

Markets Opportunity





Factors Driving Industry Growth



Drug Discovery & Development

Increasing demand for new drug innovations, growth in biologics and vaccine products development, and increasing regulations in pharma and biotech industry

Specialized knowledge, skills and testing tools that CROs can provide Food Testing

Growing international food regulations, evolving Indian food safety regulations, growing world population, and increasing demand for independent thirdparty inspection & testing Electrical & Electronics Testing

Surge in demand for certification services of electrical & electronic products, growing defence budgets and make in India initiatives

Green push by Government for electrical vehicles Environment Testing

Increase in regulations to address the growing concerns of air, water and soil contamination

Diagnostics

Health risks from communicable diseases, life style diseases, growing population and urbanization is driving the demand for precise diagnostic testing

Growing demand in wellness segment



Our Competitive Advantage

Our Position in the CRTO Landscape

Our Strength

Our Position in the CRTO Landscape



Pharma Analytical & Preclinical

#1 in India

2

- Customers 90% of India top 20
- 30% revenues from overseas

Clinical Research

- Among the most reputed CROs in India 80% of revenues from overseas
- 3 Clinical Diagnostics
 - Among leading labs in TS, AP, UP states

Food Testing

#1 in India

Customers - 70% of India top 10

Environment

5

6

Among top 5 in India

Customers - PSUs, large corporations across industries

Electronics & Electricals

Start-up

Our Strengths

QUALITY

Long & successful regulatory track record - cGMP, GLP, GCP

CUSTOMER CENTRICITY Long term partnerships with customers

INFRASTRUCTURE

Unparalleled lab infrastructure in the country. Gold LEED certified Vivarium

KNOWLEDGE

Multi-disciplinary, knowledgeable, skilled and trained manpower

TECHNOLOGY

Wide range of current technologies with expandable capacities





Way Forward

Our Key Growth Drivers & Strategies

Our Key Growth Drivers & Strategies



Favourable markets	Core business strategies	Core operational strategies	Best practices
 Growth momentum in markets Growing demand for safe & quality - drugs, food, diagnostics, electronics & clean environment 	 Capacity expansions Service innovations Penetration into new markets Customer partnerships 	 Operational excellence Hiring right talent Quality & compliance culture Cutting edge technologies 	 ✓ Good corporate governance ✓ Risk management ✓ Listening to customers' needs ✓ Continuous learning
	+	of $\sum C = C = C + C + C + C + C + C + C + C +$	

We aspire to reach revenues of >Rs.500 cr by 2025/2026



Thank You

January 2024



VIMTA LABS LIMITED

Registered Office Plot Number 142, IDA Phase 2 Cherlapally, Hyderabad Telangana, India. 500051

NSE: VIMTALABS, BSE: 524394 ISIN: INE579C01029 Website: www.Vimta.com

INVESTOR RELATIONS AT



Vimta Labs Ltd. Narahai Naidu Dodda, CFO Narahai.Dodda@vimta.com



Rahul ThakurARahul.Thakur@in.ey.comA

Advait Bhadekar Advait.Bhadekar@in.ey.com