

November 19, 2019

National Stock Exchange of India Limited Exchange Plaza Bandra Kurla Complex, Bandra (East), Mumbai 400 051. Scrip Code: CHALET

BSE Limited

Corporate Relationship Department 1st Floor, New Trading Ring, Dalal Street, Fort, Mumbai 400 001. <u>Scrip Code: 542399</u>

Dear Sir / Madam,

Sub: Intimation of schedule of Institutional Investor Meeting under the SEBI (Listing Obligations and Disclosure Requirements) Regulations, 2015

Pursuant to the provisions of Regulation 30(6) read with Para A of Part A of Schedule III of the SEBI (Listing Obligations and Disclosure Requirements) Regulations, 2015, and in accordance therewith, given below are the details of the meeting /interaction with Institutional Investors and / or participation in Investor Conference / Non Deal Roadshow(NDR):

Date	Name of the Institutional Investor / Investor Conference/NDR	Venue	Type of Interaction
November 19, 2019	Tata Asset Management	Mumbai	Call
November 21, 2019	Non-Deal Roadshow (NDR)	Singapore	In Person
November 22, 2019	Morgan Stanley Eighteenth Annual	Singapore	In Person
	Asia Pacific Summit		

The above schedule is subject to change depending upon exigencies.

Attached herewith is the presentation which would be used during the aforesaid interactions.

You are requested to kindly take the same on record.

Thanking You.

Yours sincerely, For **Chalet Hotels Limited**

Christabelle Baptista Company Secretary & Compliance Officer

Encl.: a/a



CHALET HOTELS Corporate Presentation

November 2019

What Defines Us



Pedigree

K Raheja Corp Leading real estate developer in India for over Four Decades

Proficiency

Right Assets
Right Location
Right Partnership
Right Team



Performance

Robust Operating Performance



K Raheja Corp – A Group Overview


CHALLET



1. Chalet Hotels - 2,331 keys and others Including joint ownership assets

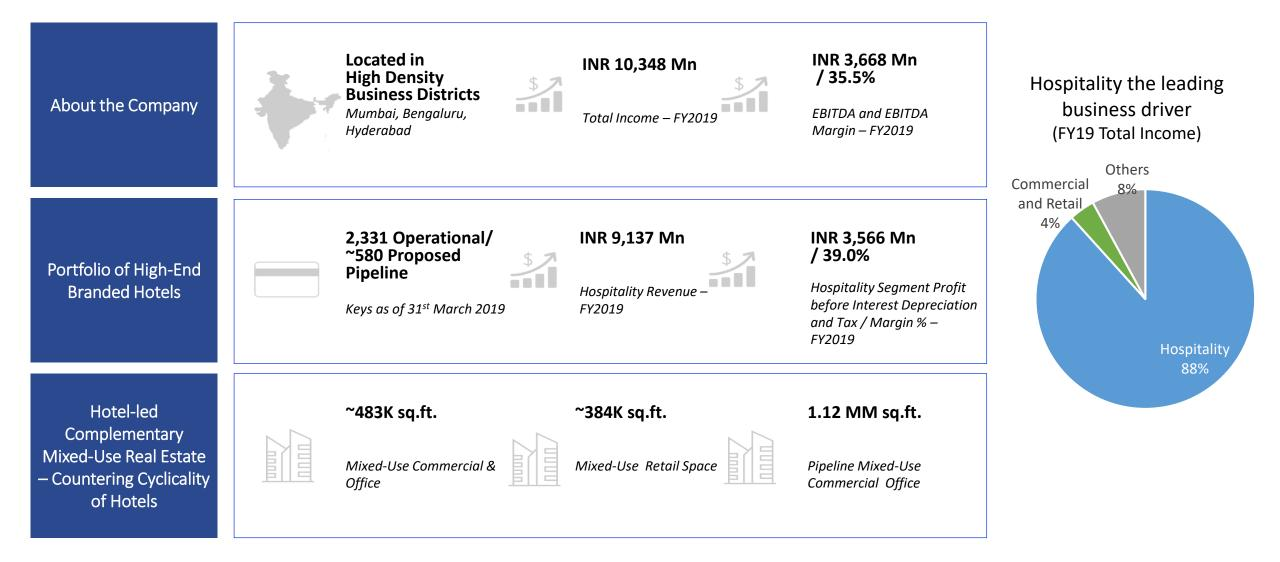
2. Marriot Hotels India Pvt. Ltd and its affiliates

About Chalet.. CHALET



Well Positioned to Benefit from Industry Trends





Our Hotel Portfolio



CHALET



THEWESTIN

HYDERABAD

MINDSPACE

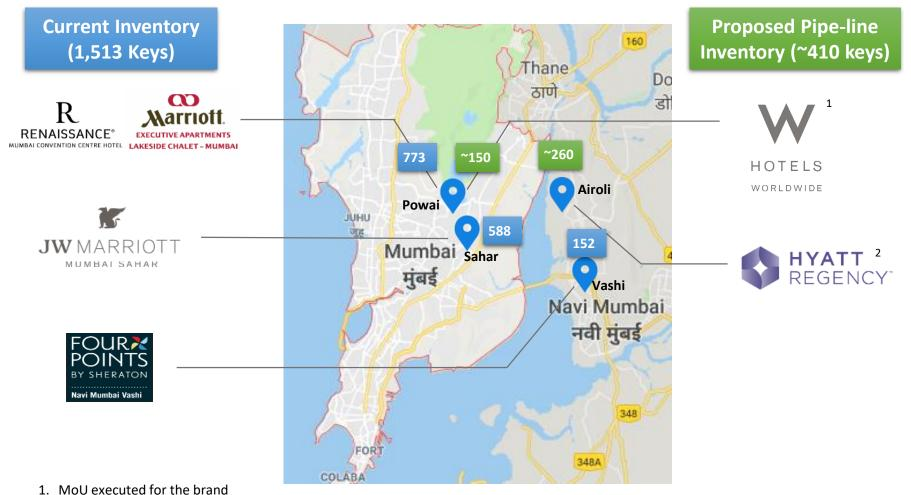
427

FΤ

HOTELS



Located in Central Business District and New Business Centers of Mumbai Metropolitan Region



Favorable Demand/Supply Dynamics +

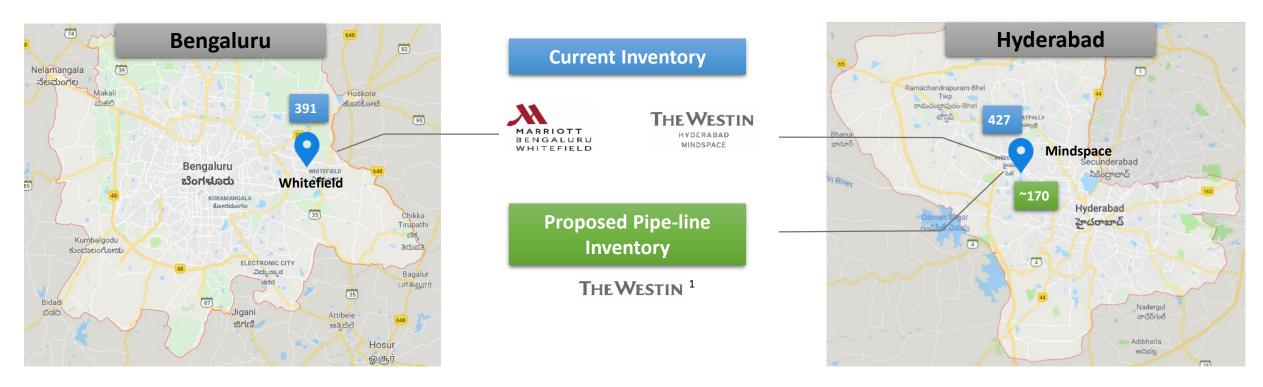
Infrastructure Opportunities augurs well for the City

- New Airport under-development in Navi Mumbai
- Metro Lines
- Mumbai Trans Harbor Project
- Coastal Road
- Expansion of JNPT terminals
- New Business District in Navi Mumbai

Strategically placed in Business Cities



Located in New Business Centers



Ongoing Infrastructure Developments in the Micro Markets

Bengaluru

Metro Line

1. MoU executed for the brand

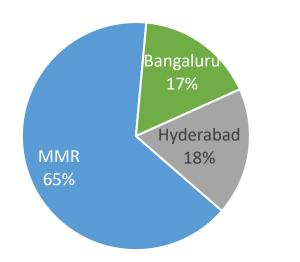
Hyderabad

- Metro Line
- Improved road infrastructure
- IT and Fintech development

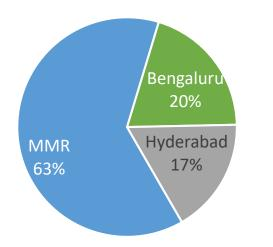
Hospitality City-wise performance



FY19 Segment Revenue Rs 9,137 Mn



FY19 Segment Profit* Rs 3,566 Mn



	FY19	FY18	FY17	CAGR
Total Keys	2,331	2,328	2,259	1.6%
ADR (Rs.)				
MMR	8,086	7,629	7,700	2.5%
Bengaluru	8,756	8,620	8,968 ¹	-1.2%
Hyderabad	8,205	7,896	7,792	2.6%
Combined	8,218	7,840	7,822	2.5% 🕇
Occupancy %				
MMR	76%	73%	67%	900 bps
Bengaluru	77%	75%	74% ¹	300 bps
Hyderabad	76%	72%	69%	700 bps
Combined	76%	73%	67%	900 bps
RevPAR (Rs.)				
MMR	6,178	5,543	5,126	9.8%
Bengaluru	6,757	6,447	6,665 ¹	0.7%
Hyderabad	6,234	5,694	5,349	8.0%
Combined	6,283	5,716	5,276	9.1% 🕇

MMR: Mumbai Metropolitan Region

¹ FY17 performance includes full year of Bengaluru Hotel, though statutory financials include Bengaluru Hotel revenues and expenses only from November 1, 2016 (effective date of merger)

*Segment Profit before Interest Depreciation and Tax

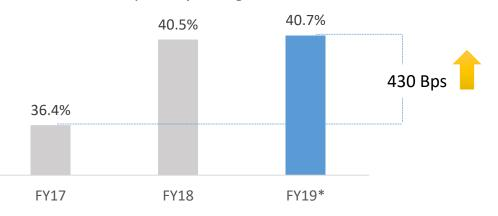


Actively engage with hotel management team at each hotel to set operational and financial targets Drive performance through structured monthly review of reports generated by each hotel Discuss and optimize pricing strategies to maximize room yield Conduct periodic meetings with hotel operator's leadership teams Review competitor set performance and penetration Review and execute renovation plans

Market Leading Operating Parameters

- 14%Employee Cost as a % of
Revenue (FY19)
Staff per room ratio at 1.2
- 7% Power & Fuel Cost as a % of Revenue (FY19)

Consistent improvement in Operating Performance Hospitality Margins%**



* Excludes impact of Forex Movement Rs 154 Mn

** Segment Profit before Interest Depreciation and Tax

Identification of Location, Land Acquisition

- Comprehensive market selection process
- Management's expertise and know-how plays a vital role in location selection

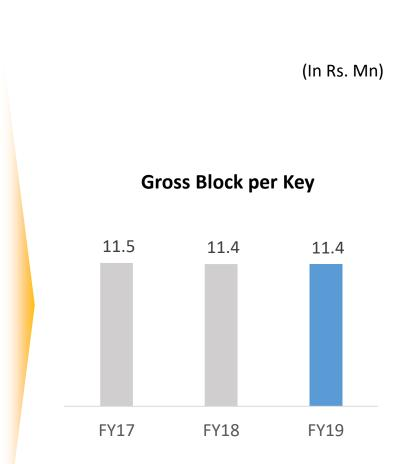
Project Planning

- In-house teams that cater to various facets of project planning
- Robust use of technologies and products to drive efficiencies

Execution and Construction

- Standardized designs and defined process → streamline cost and time
- Obtain the requisite approvals and clearances
- Monitor development process, costs and quality





*Excluding Revaluations



Strategy of **co-locating projects** augur well for **Business Demand**

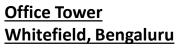
coupled with optimal utilization of available land

Office and Retail (0.9 Mn sqft)



<u>Office Tower</u> <u>Sahar, Mumbai</u>

374K sq ft in Prime Location



109K sq ft





Inorbit Mall Whitefield, Bengaluru

260K sq ft of Retail area

(Multiplex under construction)

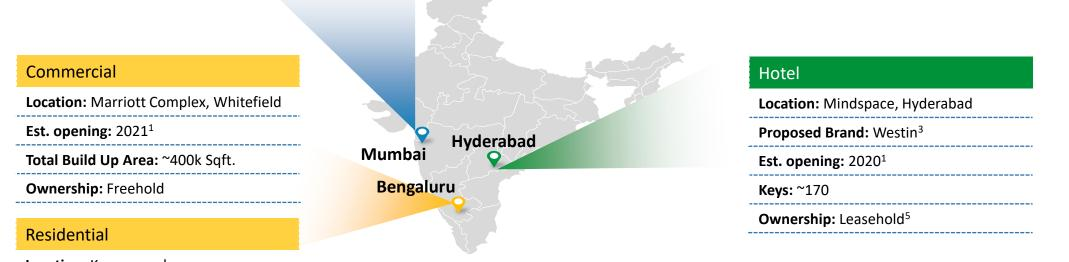
<u>The Orb</u> <u>Sahar, Mumbai</u>

123K sq ft Food & Beverage Hub in Prime Location



Proposed Development Pipeline in Key Business Districts

	Hotel and Convention Center	Hotel	Commercial
Location	Renaissance Complex, Powai	Airoli, Navi Mumbai	Renaissance Complex, Powai
Proposed Brand	'W' ³	Hyatt Regency ⁴	-
Est. opening	2022 ¹	2022 ¹	2021 ¹
Keys / Total Build Up Area	~150 Keys & ~40k Sqft Convention Center	~260	~750k Sqft
Ownership	Freehold	Leasehold ²	Freehold



Location: Koramangala

Note

1. Dates are based on management estimates, subject to approvals

2. MoU for lease executed

MoU executed for the brand
Lol executed for the brand
Lease deed Executed





Energy Initiatives

- ✓ 42% of electricity sourced from renewable energy sources (FY19)
- Power consumption down 9% per key (FY16 to FY19)



Water Management

- ✓ Rain-water harvesting
- ✓ Aerators for water taps & Showers



Minimizing Plastic Usage

- Shifting to Bio-degradable plastic wherever possible
- ✓ Single-use plastic usage being phased out



Waste Management

- ✓ Sewage Treatment Plants
- Organic Waste Composter
- ✓ Responsible disposal of e-waste
- ✓ Recycle used cooking oil

On going key Initiatives

 Installation of Water bottling plants at the Hotels – replacing plastic bottled water with glass bottles

Socially Responsible





Partnering with TRRAIN

Creating Livelihood and skilling Differently Abled People through an initiative called **Pankh** by TRRAIN

- Chalet Hotels Limited training 40 young people
- Targeting to train ~100 individuals by the end of FY20





TRRAIN is a public charitable trust formed in 2011, with the vision of empowering people in India through skills development.

Awards & Certifications



Loved By Guest Award Winner 2019 - Expedia

- Four Points by Sheraton, Vashi



Most Luxurious Spa Treatment 2019

– J W Marriott Mumbai Sahar

CHIEVERS

WORLDWIDE ACHIEVERS

Best Business Hotel in Maharashtra Business Leaders Award 2019 – Four Points by Sheraton, Vashi



Best Business Hotel South Region 2nd Quarter 2019 Awards – The Westin Hyderabad Mindspace



Hotel Manager of the Year National Award 2019 – J W Marriott Mumbai Sahar

Executive Chef of the Year (West Zone) PR Manager of the Year (West Zone)

- Renaissance Mumbai Convention Centre Hotel

USGB Gold Leed Certification

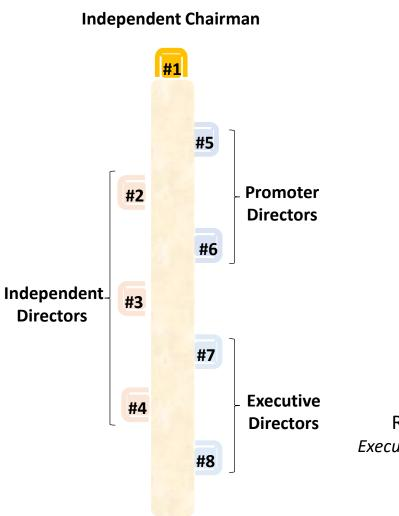
– JW Marriot Mumbai Sahar

- Marriott Whitefield Bengaluru



FT

The Board of Directors





In the order of Standing (Left to Right)

Rajeev NewarNeel RahejaHetal GandhiRavi RahejaJoseph Conrad D'SouzaExecutive Director & CFONon-Executive DirectorChairmanNon-Executive DirectorIndependent Director

In the order of Seating (Left to Right)

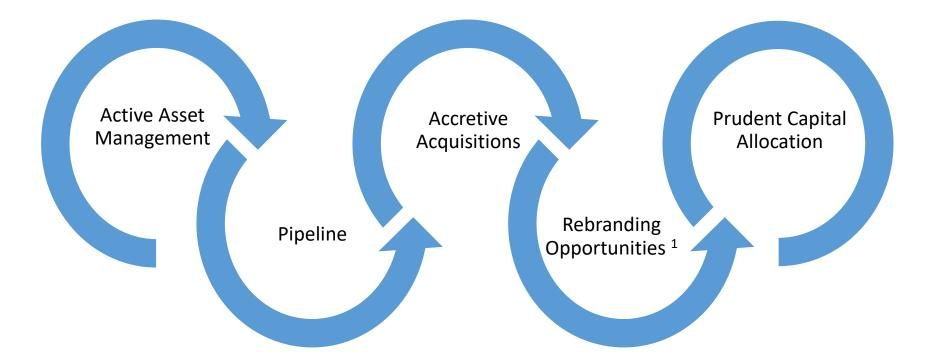
Arthur William De Haast Independent Director

Radhika Piramal Independent Director Sanjay Sethi Managing Director & CEO

CHALET

Clear Strategy to Drive Future Growth





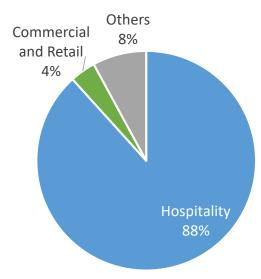
Business Performance



Consolidated Profit / Loss Statement

Particulars	H1FY20	FY19	FY18	FY17	(In Rs. Mn) CAGR FY17-FY19
Revenue from Operations	4,756	9,872	7,955	6,803	20.5% 🕇
Other income	110	476	557	2,187	
Total Income	4,867	10,348	8,513	8,990	7.3%
Total Expenditure	3,146	6,679^	5,508	4,907	16.7%
EBITDA	1,721	3,668	3,005	4,083	-5.2%
Margin %	35.4%	35.5%	35.3%	45.4%	
Operating EBITDA	1,611	3,192	2,447	1,896	29.8%
Margin %	33.9%	32.3%	30.8%	27.9%	
Depreciation and Amortisation	565	1,154	1,116	1,270	
Finance costs	726	2,657	2,119	2,180	
Exceptional items ¹	-25	-41	-1,218	0	
Profit/(Loss) before income tax	405	-183	-1,448	633	
Tax Expense	163	-107	-520	-758	
Profit/(Loss) for the period	242	-76	-929	1,391	
Other comprehensive (expense)/income	-4	-8	15	0	
Total Comprehensive Income for the period	238	-84	-914	1,391	
EPS (In Rs.)	*1.2	-0.4	-5.9	8.7	

Hospitality the leading business driver (Total Income FY19)



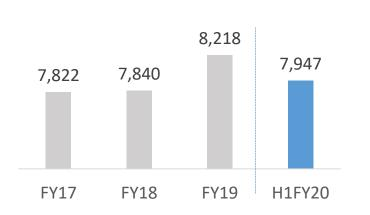
¹Exceptional Item on account of accounting adjustments for Residential Property at Koramangala Bangalore

*not annualized ^Includes Exchange loss of Rs 199 mn

Operating EBITDA is excluding other income

Hospitality Portfolio Performance

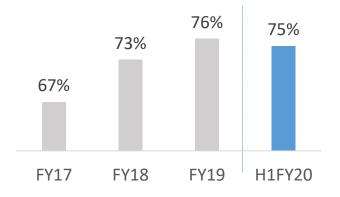




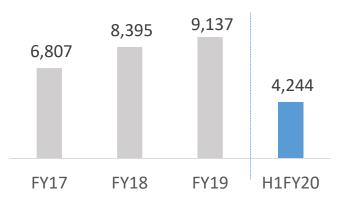
ADR (Rs.)



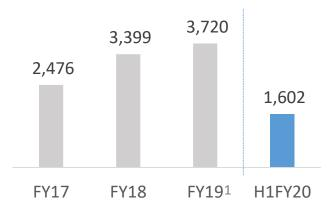
(In Rs. Mn)



Revenue



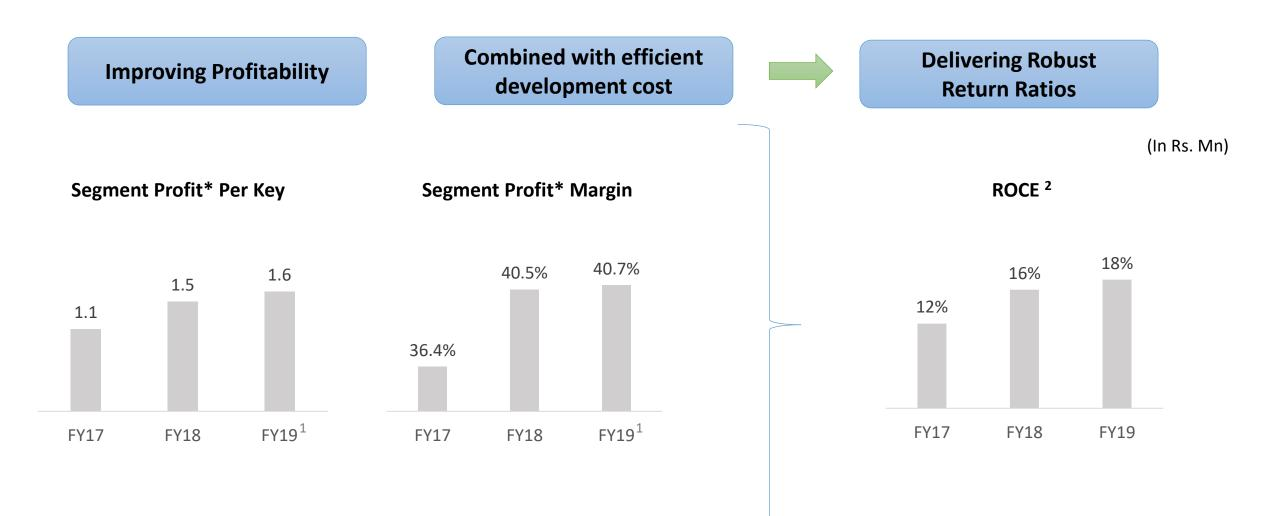




* Segment Profit before Interest Depreciation and Tax ¹ Excludes impact of Forex Movement Rs 154 Mn

Hospitality: Driving Returns

CHALLET



* Segment Profit before Interest Depreciation and Tax

¹ Excludes impact of Forex Movement Rs 154 Mn

² ROCE= Segment Profit/Capital Employed

Retail & Office Space

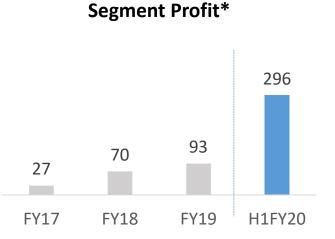
(In Rs. Mn)

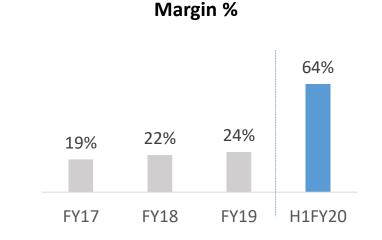
CHALET

HOTELS



Revenue





The Orb at Sahar



* Segment Profit before Interest Depreciation and Tax Includes Straight Line Impact on lease rentals of Rs. 270 mn in H1FY20, Rs.96 Mn FY19, Rs. 6 Mn FY18, Rs. 6 Mn FY17



(In Rs. Mn)

Particulars	Sep 30, 2019	March 31, 2019	March 31, 2018
Fixed Assets	20,131	20,492	21,211
Capital Work in-progress	498	342	218
Investment Property	6,951	6,810	6,737
Goodwill	226	226	226
Other Non-Current assets	1,828	1,735	1,711
Current Assets 1	5,923	5,994	7,057
TOTAL ASSETS	35,558	35,599	37,160
Total Equity	14,646	14,255	4,955
Total Gross Debt	14,494	14,942	27,093
Preference Capital	892	518	160
Other Non-Current Liabilities	652	701	854
Current Liabilities ¹	4,874	5,183	4,098
TOTAL EQUITY AND LIABILITIES	35,558	35,599	37,160

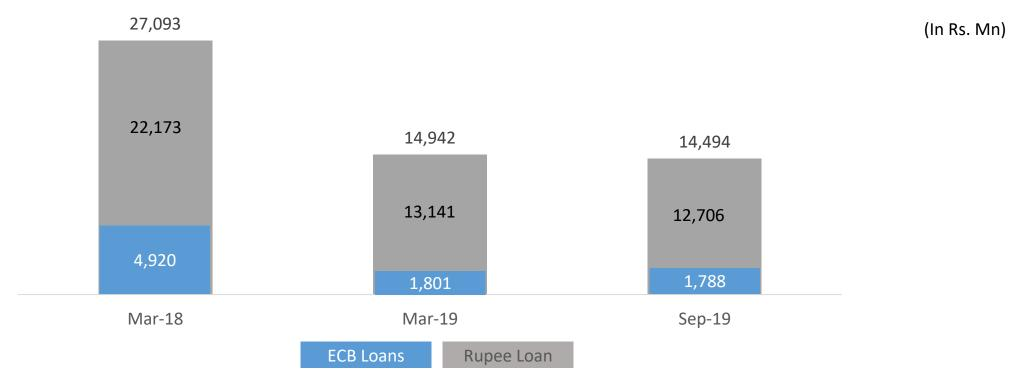
¹Bengaluru Residential Project:

• Inventory of Rs. 3,822 Mn (Sep 19), Rs. 3,814 Mn (March 19) and Rs. 2,756 Mn (March 18)

• Advances and Provisions of Rs. 2,822 Mn (Sep 19), Rs. 3,040 Mn (March 19) and Rs. 2,051 Mn (March 18)

Debt Position





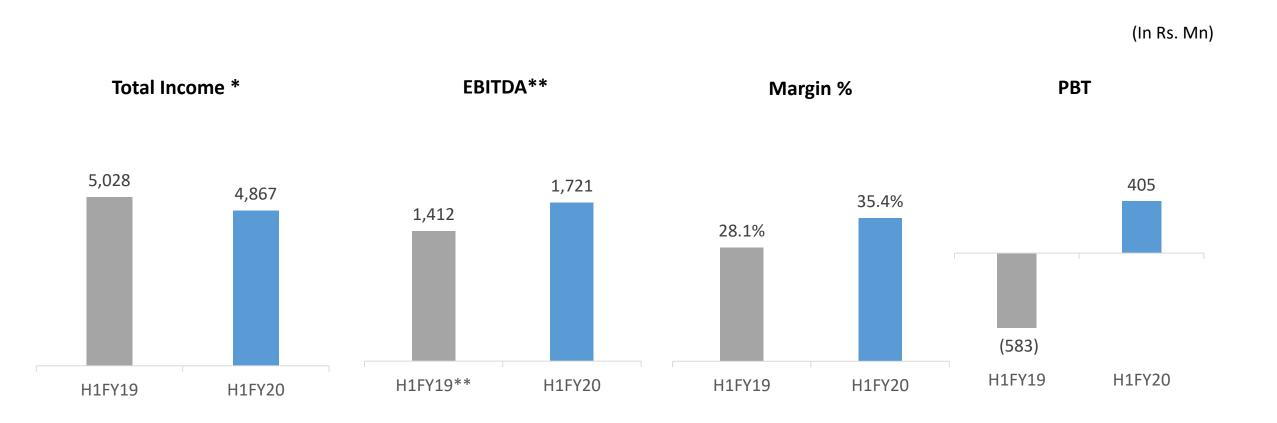
March 31, 2018	March 31, 2019	Sep 30, 2019
5.5	1.0	1.0
9.0	4.1	-
65.04	69.17	70.69
	5.5 9.0	9.0 4.1

Excluding Preference Share Capital

H1FY20 Performance



Consolidated H1FY19 Performance



* Treasury income lower by Rs 103 mn

**Includes Exchange loss of Rs 389 Mn (CY NIL)

Highlights of the April – September 2019



Industry

• Positive demand supply arbitrage

Chalet Hotels Limited

- ADR driven RevPAR growth
- Occupancy steady at 75%
- Effective cost management
- Improved Capital Structure

Industry

- Impact of Elections
- General economic slowdown
- Shutting down of a major airline
- Extended and disruptive Monsoon

Chalet Hotels Limited

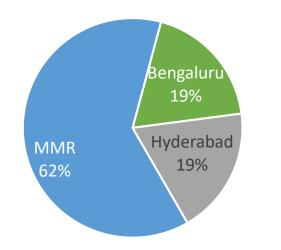
• Lower Banquet and MICE revenue

Chalet He

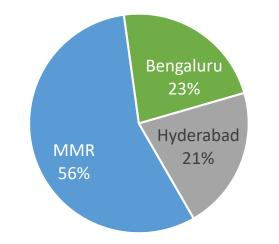
Hospitality City-wise performance



H1FY20 Revenue Rs 4,244 Mn



H1FY20 Segment Profit* Rs 1,602 Mn



	H1FY20	H1FY19	YoY%	FY19
ADR (Rs.)				
MMR	7,735	7,558	2%	8,086
Bengaluru	8,686	8,442	3%	8,756
Hyderabad	7,967	7,713	3%	8,205
Combined	7,947	7,742	3%	8,218
Occupancy %				
MMR	73.6%	73.7%	-10 bps	76%
Bengaluru	79.0%	78.1%	90 bps	77%
Hyderabad	74.7%	76.6%	-190 bps	76%
Combined	74.7%	75.0%	-30 bps	76%
RevPAR (Rs.)				
MMR	5,690	5,570	2%	6,178
Bengaluru	6,865	6,590	4%	6,757
Hyderabad	5,952	5 <i>,</i> 909	1%	6,234
Combined	5,935	5,804	1 2%	6,283

30

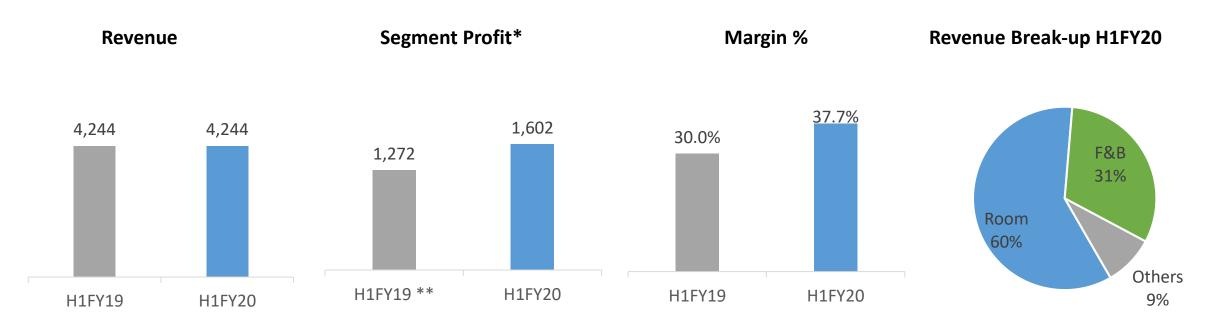
*Segment Profit before Interest Depreciation and Tax

Hospitality Segment H1FY20

(In Rs. Mn)

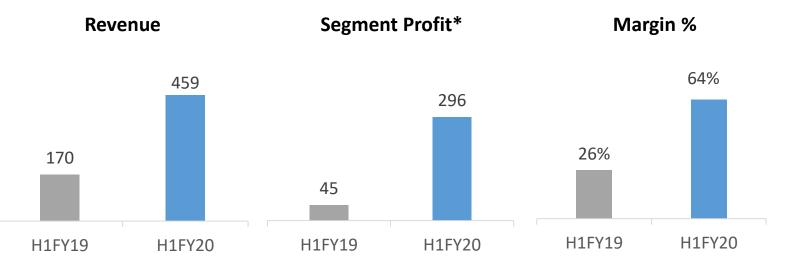
HOTELS

FΤ



** Includes Exchange loss of Rs 367 Mn (CY NIL)

Retail & Office Space H1FY20



Brands opened at The Orb

jumjoji	DRAGONFLY
	NASI and MEE
The Cheaters PLAY	RASSASY By Barcelos
THE CAFE	STARBUCKS

(In Rs. Mn)

Updates:

• SLM impact Rs 270 mn (PY: Rs. 31 mn)

• Sahar Office Tower

- Phase 1: Fit-outs completed and occupancy achieved
- Two-third occupied

• The Orb - Sahar Retail

• 15 Outlets opened

• Inorbit Mall Bengaluru

• Steady occupancy with improved rentals

Consolidated Profit / Loss Statement



				(In Rs. Mn)
Particulars	H1FY20	H1FY19	YoY%	FY19
Total Income	4,867	5,028	-3%	10,348
Total Expenditure	3,146	3,616^	-13%	6,679
EBITDA	1,721	1,412	22%	3,668
Margin %	35.4%	28.1%		35.5%
Depreciation and Amortisation	565	569		1,154
Finance costs	726	1,399	-48%	2,657
Exceptional items ¹	-25	-27		(41)
Profit/(Loss) before income tax	405	-583		(183)
Tax Expense	163	-232		(107)
Profit/(Loss) for the period	242	-352		(76)
Other comprehensive (expense)/income	-4	-4		(8)
Total Comprehensive Income for the period	238	-355		(84)
EPS (In Rs.)	*1.18	*(2.06)		(0.43)

N 4 .- \

¹Exceptional Item on account of accounting adjustments for Residential Property at Koramangala Bangalore *not annualized ^Includes Exchange loss of Rs 389 mn

CHALET

This release has been prepared by Chalet Hotels Ltd (CHL) and the information on which it has been based has been derived from sources that we believe to be reliable. Whilst all reasonable care has been taken to ensure the facts stated are accurate and the opinions given are fair and reasonable, neither CHL, nor any director or employee of CHL shall in any way be responsible for the contents.

Certain statements in this release concerning our future growth prospects are forward-looking statements within the meaning of applicable securities laws and regulations, and which involve a number of risks and uncertainties, beyond the control of the Company, that could cause actual results to differ materially from those in such forward-looking statements.

The risks and uncertainties relating to these statements include, but are not limited to, risks and uncertainties regarding fluctuations in earnings, our ability to manage growth, intense competition including those factors which may affect our cost advantage, wage increases, our ability to attract and retain highly skilled professionals, political instability, legal restrictions on raising capital or acquiring companies outside India, and unauthorized use of our intellectual property and general economic conditions affecting our industry.

Chalet Hotels Limited may, from time to time, make additional written and oral forward looking statements, including our reports to shareholders. The Company does not undertake to update any forward-looking statement that may be made from time to time by or on behalf of the company. The Company also expects the media to have access to all or parts of this release and the management's commentaries and opinions thereon, based on which the media may wish to comment and/or report on the same. Such comments and/or reporting maybe made only after taking due clearance and approval from the Company's authorized personnel. The Company does not take any responsibility for any interpretations/ views/commentaries/reports which may be published or expressed by any media agency, without the prior authorization of the Company's authorized personnel.

This release does not constitute a sale offer, or any invitation to subscribe for, or purchase of equity shares.

Thankyou

Investor Relations Contact:

Ruchi Rudra E-mail: <u>ruchi.rudra@chalethotels.com</u> / <u>investorrelations@chalethotels.com</u> Phone: 022 2656 4000 /4332 Chalet Hotels Limited Raheja Towers, 4th Floor, Block G, BKC, Mumbai 400 051

