



SPL/Stock Exchanges/2023-2024/32

The Manager, Listing Department, National Stock Exchange Limited, 'Exchange Plaza', C-1, Block-G Bandra Kurla Complex Bandra (E), Mumbai-400051. Scrip Code: SAH August 05, 2023

The Secretary, BSE Limited Phiroze Jeejeebhoy Towers, Dalal Street, Mumbai-400001. Scrip code: 543743

Subject: Regulation 30 of Securities and Exchange Board of India (Listing Obligations and Disclosure Requirements) Regulations, 2015 – Submission of Business Update/Earning Release.

Dear Sir/ Madam,

Pursuant to Regulation 30 of Securities Exchange Board of India (Listing Obligations and Disclosures Requirements), 2015, we hereby enclosed herewith the Business Update/Earning Release with respect to Unaudited Financial results of the Company for the First quarter ended on 30th June, 2023 which will be presented to our Investors.

The presentation is being made available on the Company's website <u>www.sahpolymers.com</u>. in accordance with Regulation 46 of the Listing Regulations.

You are requested to take the above information on your record.

Thanking you,

Yours faithfully, For **SAH POLYMERS LIMITED**

Hakim Sadiq Ali Tidiwala Whole time Director DIN:00119156

Encl; as above



AN ISO 9001:2015 Reg. No. RQ91/7969 Regd. Office& Factory: E 260-261, Mewar Industrial Area, Madri, Udaipur-313003 (Rajasthan) Tel : 0294-2490242, 9983349242, Tele/Fax : 0294-2490534 E-mail : info@sahpolymers.com



EARNINGS RELEASE Q1 - FY24 | AUGUST 04,2023

SAH POLYMERS LIMITED

Manufacturer & Exporter of Flexible Intermediate Bulk Containers (FIBCs), Polypropylene Woven Bags, BOPP Laminated Bags

> SAH POLYMERS LIMITED

> > SAH POLYMERS LIMITED

SAH POLYMERS LIMITED

SAH POLYMERS LIMITED

Moving forward. Achieving more.





Q1 FY24 : Earnings Update

Total Revenue reported at ₹ 2,382.89 Lakhs in Q1 FY24

EBITDA stands at ₹ 223.54 Lakhs in Q1 FY24

PAT at ₹ 61.11 Lakhs in Q1 FY24

Udaipur, 4th August 2023: Sah Polymers Limited (SAH) announced in its board meeting held on 4th August 2023 that the Company has inter-alia considered and approved the unaudited Financial Results of the Company for the quarter ended 30th June, 2023.

About Sah Polymers Limited:

Incorporated in 1992, Sah Polymers Limited (SAH) is engaged in the manufacturing of packaging bags which find application in diverse industries including Agro Pesticides, Basic Drugs, Cement, Chemicals, Fertilizers, Food Products, Textile, Ceramic, Steel, among others. SAH's manufacturing facility is located at Udaipur, Rajasthan with an installed capacity of 3,960 MT per annum. The Company has also started commercial production in a new manufacturing facility with a capacity of 3,960 MT per annum to manufacture new variants of FIBC bags on 25th January 2023. SAH's product portfolio includes Flexible Intermediate Bulk Containers (FIBCs), Polypropylene (PP) / High Density Polyethylene (HDPE) bags, PP/HDPE Woven Fabric and other technical textile products of various weights, size and colours.

SAH is a Del Credere Associate & Consignment Stockist of Indian Oil Corporation Limited (IOCL) and also operates a Dealer Operated Polymer Warehouse (DOPW) of IOCL for their polymer division. SAH holds 51.01% in Fibcorp Polyweave Private Limited as its subsidiary company.

SAH has domestic Presence across 8 states and 1 union territory with long term business relationships; Internationally SAH has supplied its products in 28+ countries covering regions of Africa, Middle East, Europe, USA, Australia and the Caribbean;

SAH is an ISO 9001:2015 Certified Company and a recognized Star Export House;

SAH is a proud member of the renowned FIBCA (FIBC Association of USA) and also a proud member of iFIBCA (Indian FIBC Association);

SAH got listed on NSE and BSE on 12th January 2023







Fibcorp Polyweave Private Limited - Subsidiary Company

- Involved in the business of Manufacturing and Exporting FIBC since July 2017
- Manufactures entire range of FIBC from Simple builder bags to complex C panel and circular baffle bags
- Strong export customer base in 18+ countries across the globe
- Recognized as Star Export House by the Government of India.
 Driven by a strong team of experienced and knowledgeable professionals and workers across critical production departments.

Fibcorp Polyweave Private Limited, a subsidiary of Sah Polymers post the acquisition of a controlling stake in January 2022, is in the process of amalgamation with the parent Company.

This strategic decision will further integrate the operations of both Companies.



- Allow for cost optimization
- Offer cross-selling opportunities within each other's clientele
- Fortify presence in global markets



Fibcorp

Business Updates

Exports Market	 Total countries exported till FY23 - 28+ Countries Addition of new countries during the quarter - 3 Countries (Israel, Netherlands, Chile) 			
Domestic Market	 Total States catered till FY23 - 8 States & 1 Union territory Total Customers till FY23 - 54 Customers Total Customers added during the quarter - 10 Customers 			
고 Production Capacity	 Total Capacity - 7,920 MTPA Utilized Capacity - 78% (Capacity utilisation on old capacity of 3,960 MTPA) New capacity commissioned in January 2023. 			
Strategic/Inorganic Growth Transactions	Actively seeking/evaluating companies, in India and abroad, to make a strategic investments and expand the footprint, presence, capacities, business, etc			
کو Research & Development	Products under development - 5+ Products			
Revenue Split	 % Revenue from Exports : 68.35% % Revenue from Domestic : 31.65% 			





Consolidated Financial Statement Highlights for Q1 FY24 v/s Q1 FY23

Particulars (₹ in lakhs)	Q1 FY24	Q4 FY23	QoQ (%)	Q1 FY23
Revenue from Operations	2329.2	1989.30	17.09%	2722.31
Other Income	53.69	51.60	4.05%	36.68
Total Income	2382.89	2040.90	16.76%	2758.99
EBITDA*	223.54	204.94	9.08%	236.03
EBITDA Margin (%)	9.38%	10.04%	-0.66%	8.55%
РВТ	87.34	78.46	11.32%	172.03
РАТ	61.11	49.73	22.88%	125.12
Net PAT Margin %	2.56%	2.44%	0.13%	4.53%
Diluted EPS	0.24	0.28	-14.29%	0.80

Standalone Financial Statement Highlights for Q1 FY24 v/s Q1 FY23

Particulars (₹ in lakhs)	Q1 FY24	Q4 FY23	QoQ (%)	Q1 FY23
Revenue from Operations	1959.69	1474.70	32.89%	2657.03
Other Income	46.05	43.45	5.98%	32.15
Total Income	2005.74	1518.15	32.12%	2689.18
EBITDA*	178.65	182.17	-1.93%	183.91
EBITDA Margin (%)	8.91%	12.00%	-3.09%	6.84%
РВТ	54.99	75.09	-26.77%	129.6
РАТ	42.59	57.97	-26.53%	93.6
Net PAT Margin %	2.12%	3.82%	-1.70%	3.48%
Diluted EPS	0.17	0.32	-46.88%	0.60

*EBITDA includes Other Income

Note: The most significant contributing factor to the decline in revenue in Q1 FY 24 vs Q1 FY 23 is due to the sharp decrease in the prices of the raw materials which resulted in the decrease in selling price. The decrease in profit was on account of an increase in depreciation and finance cost.

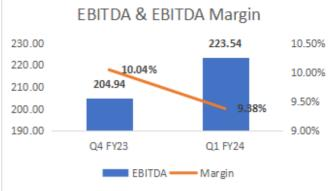
However, the total revenue grew by 16.76% to Rs 2,382.89 Lakhs in Q1 FY 24 as compared to Rs 2,040.90 Lakhs in Q4 FY 23

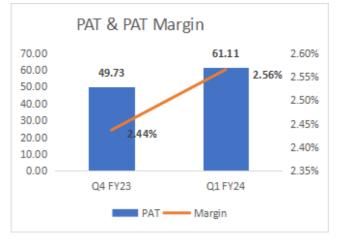




Key Performing Matrix - Consolidated

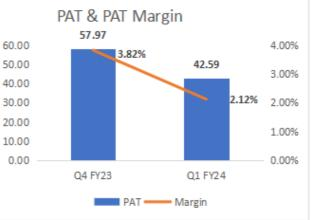






Key Performing Matrix - Standalone





*Figures in Lakhs





Management Comments:

Commenting on the performance of Q1 for the quarter ended 30th June 2023

Mr. Murtaza Ali Moti (Whole-time Director) said:

During the period we faced several challenges, primarily driven by a significant decrease & fluctuation in raw material prices across our industry. Since our selling price is significantly affected by the prices of raw material, the sharp decrease in raw material prices led to a significant decrease in our selling price which affected our profitability and margins.

Despite the bulk packaging industry facing significant external challenges during the last quarter, the Company achieved a total revenue on a consolidated basis of \gtrless 2,382.89 lakhs in Q1FY24 as compared to Rs 2,758.99 lakhs in Q1FY23. Our consolidated EBITDA stood at Rs 223.54 lakhs in Q1FY24 as compared to Rs 236.03 lakhs in Q1FY23. Our consolidated Profit After Tax (PAT) stood at Rs 61.11 lakhs in Q1FY24 as compared to Rs 125.12 lakhs in Q1FY23. The decrease in profit was due to an increase in depreciation and finance cost.

At Sah Polymers, we don't just provide packaging solutions; we empower our customers to make the right choices. In this exciting journey, we look forward to a future full of possibilities, opportunities, and growth. After all, as the old saying goes, 'the only constant in life is change', and we at Sah Polymers are always ready to embrace change with a heart full of determination.



As a part of our endeavour to expand our business, we are actively seeking and evaluating strategic organic and inorganic growth opportunities, both in India and abroad that will enable us to broaden our market presence, capacities, and business offerings. We are on a conscious lookout for such value accretive opportunities. We are also actively exploring strategic partnerships and collaborations to expand our global footprint and enter new markets.





Disclaimer:

Certain statements in this document may be forward looking statements. such forward-looking statements are subject to certain risks and uncertainties like government actions, local political or economic developments, technological risks, and many other factors that could cause our actual results to differ materially from those contemplated by the relevant forward-looking statements. sat industries limited will not be in any way responsible for any action taken based on such statements and undertakes no obligation to publicly update these forward-looking statements to reflect subsequent events or circumstances.

in https://www.linkedin.com/company/sahpolymers/