

Date: November 6, 2023

То

The Manager
Listing Department
BSE Limited
P.J. Towers, Dalal Street,

Scrip Code: 543283

Mumbai - 400001

The Manager

Listing & Compliance Department

National Stock Exchange of India Limited

Exchange Plaza, Bandra Kurla Complex,

Bandra East, Mumbai - 400051

Scrip Symbol: BARBEQUE

Dear Sirs,

Subject: Earnings Presentation on Unaudited Financial Results of the Company for the quarter and six months ended September 30, 2023

Ref.: Regulation 30 of the SEBI (Listing Obligations and Disclosure Requirements)

Regulations, 2015

Please find enclosed a copy of the Earnings Presentation on Unaudited Financial Results of the Company for the quarter and six months ended September 30, 2023, which will be circulated to the Investors/Analysts for the Earnings Conference Call scheduled today i.e. on Monday, November 6, 2023 at 6:00 PM (IST).

This is for your information and records.

Thanking you.

Yours faithfully,

For Barbeque-Nation Hospitality Limited

Nagamani C Y

Company Secretary and Compliance Officer

M. No.: A27475

Encl.: As above

E-mail: corporate@barbequenation.com, CIN: L55101KA2006PLC073031 www.barbequenation.com



BARBEQUE NATION HOSPITALITY LTD.



Disclaimer



This presentation contains statements that contain "forward looking statements" including, but without limitation, statements relating to the implementation of strategic initiatives, and other statements relating to Barbeque-Nation Hospitality Ltd ("Barbeque Nation" or the Company) future business developments and economic performance.

While these forward-looking statements indicate our assessment and future expectations concerning the development of our business, a number of risks, uncertainties and other unknown factors could cause actual developments and results to differ materially from our expectations.

These factors include, but are not limited to, general market, macro-economic, governmental and regulatory trends, movements in currency exchange and interest rates, competitive pressures, technological developments, changes in the financial conditions of third parties dealing with us, legislative developments, and other key factors that could affect our business and financial performance. Barbeque Nation undertakes no obligation to publicly revise any forward-looking statements to reflect future / likely events or circumstances.

All the number are on consolidated basis and without adjustment for the minority interest of 17.57% in Red Apple Kitchen, unless otherwise mentioned. All margin calculation are on Revenue from operations, unless otherwise mentioned.









Q2 FY24 key highlights



Reported **Delivery Revenue from** Dine-in **EBITDA** Revenue **Operations** Revenue ₹ 486 mn ₹ 437 mn ₹ 3,017 mn ₹ 2,575 mn (18.8)% y-o-y +11.3% y-o-y (2.8)% y-o-y (4.9)% y-o-y Margin: 16.1%

SSSG (%)

(10.7)%

Q2 FY23: 23.4%

Restaurant Network

212

Q2 FY23: 205

Revenue Mix (%)
(BN India dine-in/Others)

71.6% / 28.4%

Q2 FY23: 76.6% / 23.4% Own Digital Assets Contribution (%)

29.6%

Q2 FY23: 28.7%









H1 FY24 key highlights



Revenue from **Operations**

Dine-in Revenue

Delivery Revenue

Reported EBITDA

₹ 6,256 mn

₹ 5,330 mn

₹ 910 mn

₹ 994 mn

+0.0% y-o-y

(1.8)% y-o-y

+12.0% y-o-y

(25.5)% y-o-y Margin: 15.9%

SSSG (%)

Restaurant Network

Revenue Mix (%)
(BN India dine-in/Others)

Own Digital Assets Contribution (%)

(9.3)%

212

72.1% / 27.9%

27.5%

H1 FY23: 73.6%

H1 FY23: 205

H1 FY23: 76.2% / 23.8%

H1 FY23: 26.7%



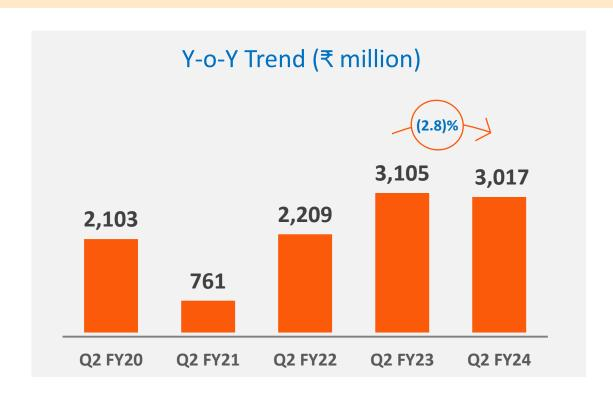


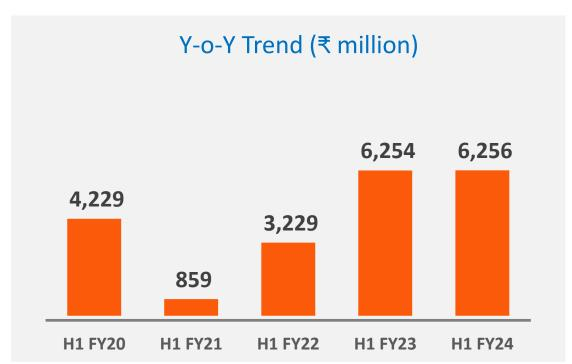


Y-o-Y Revenue growth: Flat in H1 FY24 & (2.8)% in Q2 FY24



Consolidated Revenue from Operations (₹ million)





- H1 FY24 revenues were flat; Q2 FY24 revenues declined by 2.8%
- SSSG: (10.7)% in Q2 FY24



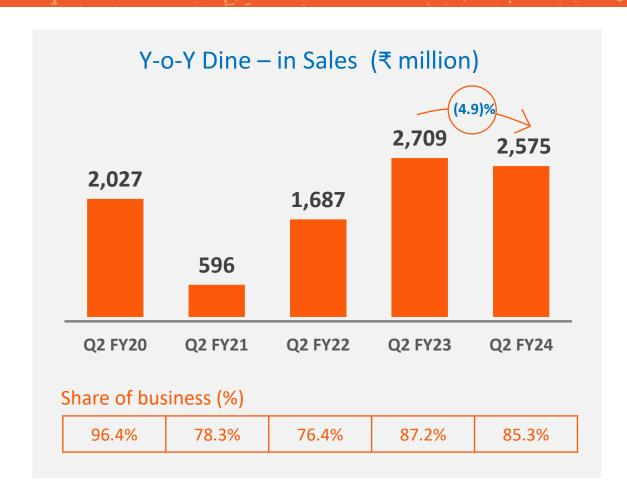


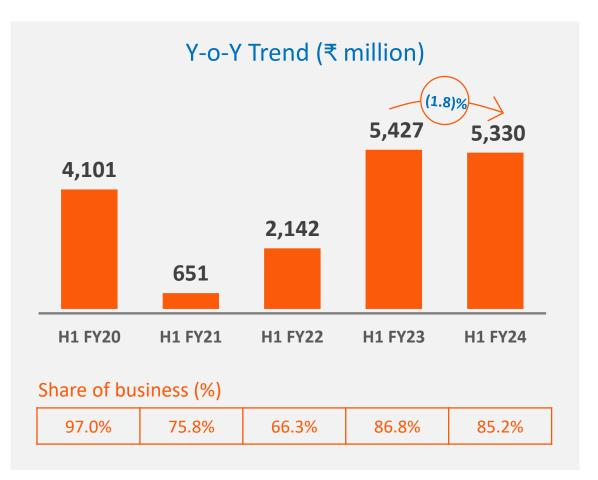




Dine-in: Y-o-Y revenue decline of 1.8% in H1 FY24 & 4.9% in Q2 FY24







- Seasonally weak quarter impacted by 'vegetarian only' days
- ~76% of the 4 month periods (Jul Oct 2023) were vegetarian days (normally, its ~50%)



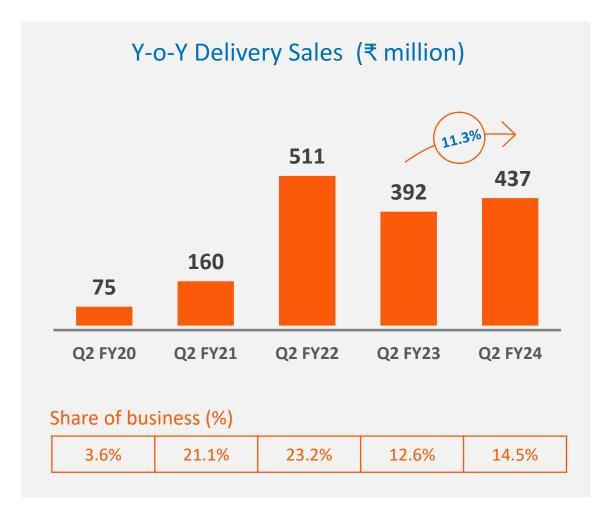


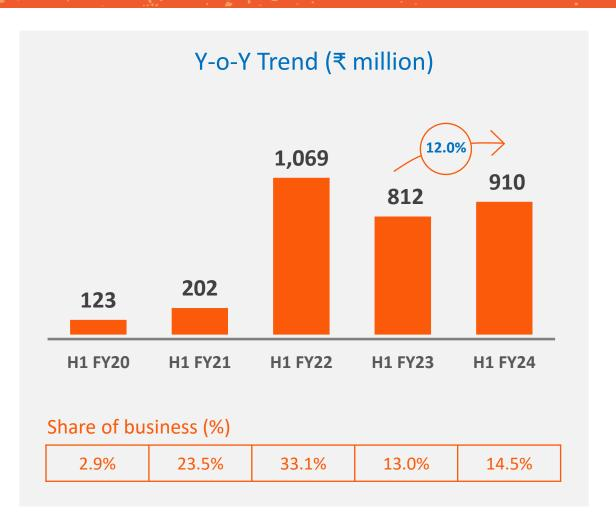




Delivery: Y-o-Y revenue growth of 12.0% in H1 FY24 & 11.3% in Q2 FY24







Higher volume and average realization led revenue growth









Selective marketing campaigns




Targeted promotions to drive sales



Occasion based Social media engagements










Flavours @ Toscano













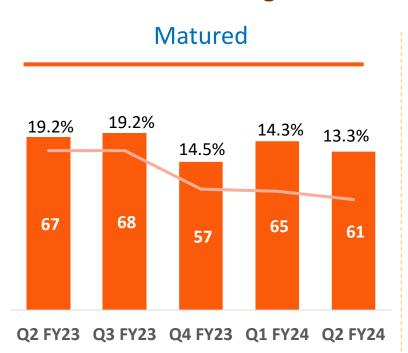


MEAL FOR

Seasonal impact across both matured and new portfolio



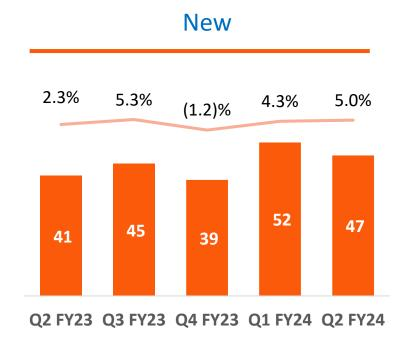
Average Annual Revenue/Outlet (₹ Mn) and Restaurant Operating Margin (%)



 Delivered Avg. Annual Revenue/Outlet run rate of ₹ 61 Mn

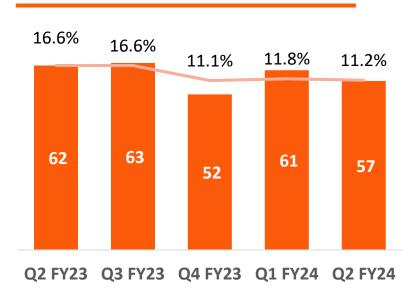
Note: Revenues are annualized basis the respective quarterly revenue

Delivered operating margins of 13.3%



- Revenue/Outlet grew ~17% on Y-o-Y basis in Q2 FY24
- Margins improved despite lower revenues vs. Q1FY24





- Avg. revenue/outlet of ₹57 Mn
- Maintained margins despite ~7% lower sequential revenue









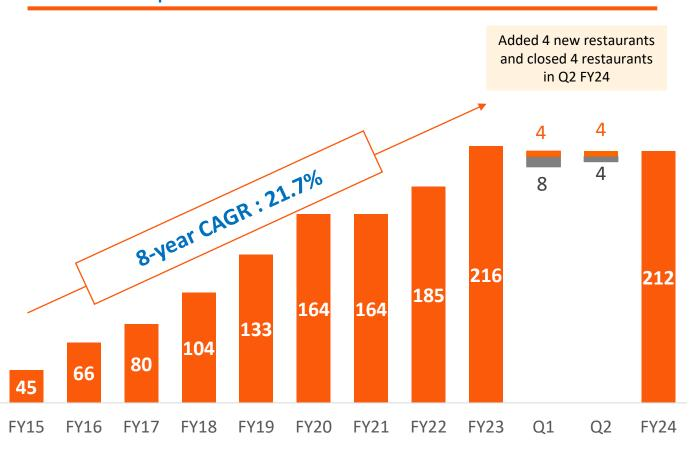


Calibrated restaurant network expansion



Added 4 new restaurants to the network in Q2

Expansion of Restaurant Network



Expected net network of 220 restaurants by FY24

Restaurant Composition



Distribution	FY23	H1 FY24
Metros & Tier I	162	162
Tier II & III Cities	54	50
Total Network	216	212

Renovated 6 restaurants in H1 FY24









4 new restaurants added in Q2FY24



Bahrain - Dana Mall



Hyderabad - Uppal



Jamshedpur-Bistupur



Bangalore - Manyata Tech Park











Launched 'Fiesta': Brand extension to capitalize on Barbeque Nation's strengths





- Differentiated **all you can eat** format
- **Multi-Cuisine** Buffet Restaurant
- Retains the core service focus of BN
- Vibrant and Youthful interiors
- Unique Service Style of Cloche
- Value offering











Fiesta: Vibrant and youthful interiors



Launched first restaurant in Kolkata

























Dum Safar: Launched first kiosk















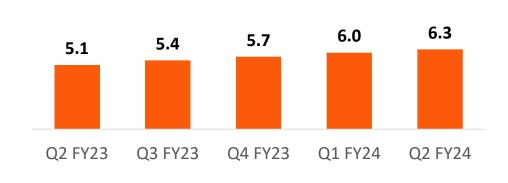


Own digital assets focus; app ratings of over 4.5

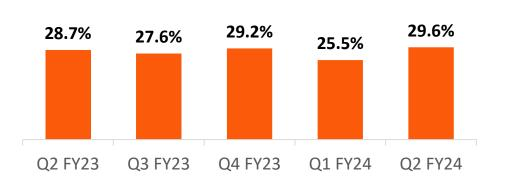




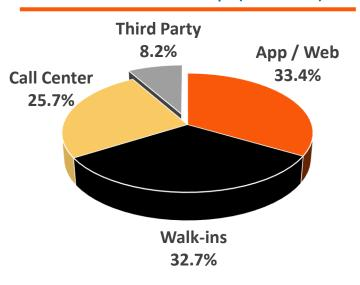
Cumulative App Downloads (In Mn)



Own Digital Assets Contribution¹ (%)



Guest Ownership (Dine-in)



Own over 90% of the dine-in guests via multiple touchpoints

¹⁾ Own Digital Assets Contribution is calculated as revenue generated through Barbeque nation app and web bookings. Represents data for BBQ India only





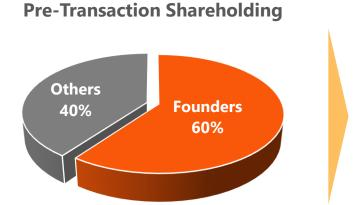




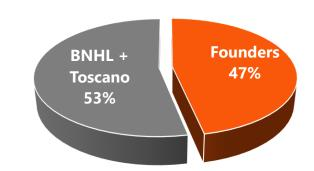
Completed 'Blue Planet Foods' acquisition



- Barbeque Nation Hospitality Limited (BNHL) and Red Apple Kitchen Consultancy Pvt. Ltd. (Toscano)
 have jointly acquired majority stake of 53.3% in Blue Planet Foods Private Ltd (Salt)
- Blue Planet Foods runs an a-la-carte pan Indian cuisine restaurant chain under the brand name 'Salt'
- Currently operates 6 restaurants and has 2 restaurants under construction / pipeline
- Salt delivered revenues of ₹32.8 crores in FY23 with 19.4% EBITDA margin (pre-IND AS) and 10.0% PAT margin



Post Transaction Shareholding















Strong Scalable Brand Portfolio



Concepts	Created	Acquired
All-you-can-eat	BARBEQUE NATION Indian cuisine focused Affordable casual dining	
Al-a-Carte / Delivery	-UBQ- DUMSAFAR	TOSCANO INDIAN RESTAURANT PIZZEÑA Premium casual dining
Strong brands to cap	ture broad spectrum of India	











Focus Areas



- Enhance guest experience
- Network rationalization
- Focus on SSSG & profitability
- Cost optimization
- Upgrade assets
- Drive digital assets growth

- UBQ Volume growth
- Dum Safar: Increase market penetration



- Toscano and Salt:
 - Expansion led growth
 - Maintain SSSG & profitability
- Barbeque Nation International :
 - Calibrated expansion
 - Maintain SSSG & profitability

- Expand brand portfolio
- Acquisitions

Maintain Casual Dining Restaurant Leadership





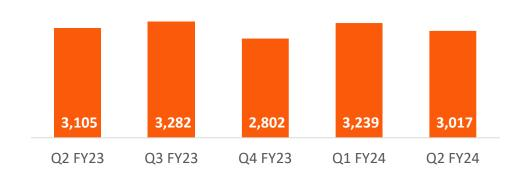




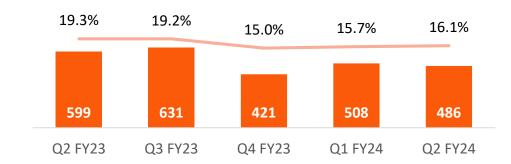
Revenue and margin trend (1/2)



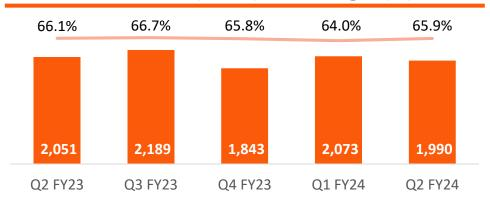
Revenue from Operations (₹ Mn)



Reported EBITDA (₹ Mn) and Margin (%)



Gross Profit (₹ Mn) and Margin (%)



Adjusted EBITDA* (₹ Mn) and Margin (%)







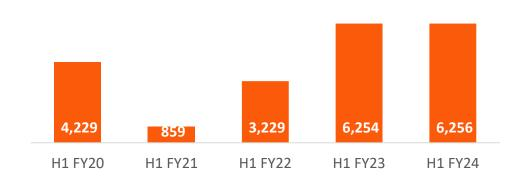




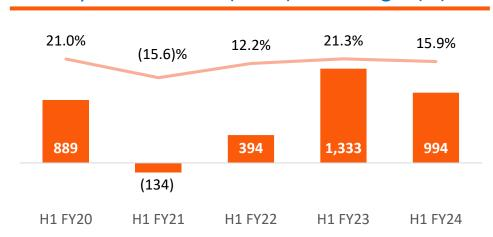
Revenue and margin trend (2/2)



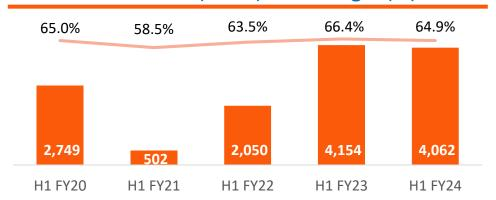
Revenue from Operations (₹ Mn)



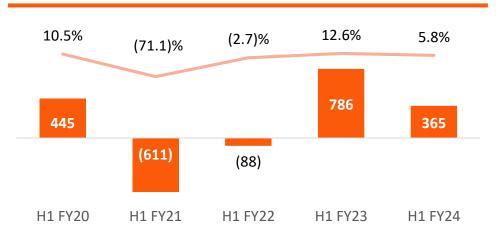
Reported EBITDA (₹ Mn) and Margin (%)



Gross Profit (₹ Mn) and Margin (%)



Adjusted EBITDA* (₹ Mn) and Margin (%)











Consolidated P&L



₹ Millions	Q2 FY24	Q2 FY23	Y-o-Y Gr%	H1 FY24	H1 FY23	Q-o-Q Gr%
Revenue from operations	3,017	3,105	(2.8)%	6,256	6,254	0.0%
Other Income	43	16	167.3%	83	46	80.0%
Total Revenue	3,060	3,121	(2.0)%	6,339	6,300	0.6%
Cost of food and beverages consumed	1,027	1,054	(2.5)%	2,194	2,099	4.5%
Employee related expenses	720	679	6.0%	1,437	1,320	8.9%
Occupancy and other expenses	826	789	4.7%	1,714	1,547	10.8%
EBITDA	486	599	(18.8)%	994	1,333	(25.5)%
EBITDA %	16.1%	19.3%		15.9%	21.3%	
Finance costs	195	180	8.5%	382	354	7.9%
Depreciation and amortisation	443	350	26.6%	818	702	16.6%
Exceptional items		(33)			(33)	
Profit before tax	(151)	102		(206)	310	
Tax expense	(32)	26		(46)	75	
Profit/(loss) after tax	(119)	75		(160)	236	
Profit/(loss) after tax %	(4.0)%	2.4%		(2.6)%	3.8%	
Adjusted profitability*						
Adjusted EBITDA	177	326	(45.6)%	365	786	(53.5)%

Adjusted EBITDA % Adjusted Profit/(loss) before tax

Adjusted Profit/(loss) before tax %

177	326	(45.6)%
5.9%	10.5%	
(78)	158	
(2.6)%	5.1%	

365	786	(53.5)%
5.8%	12.6%	
(101)	412	
(1.6)%	6.6%	

^{*}Adjusted EBITDA and PBT is calculated without the impact of IND AS 116 and excludes non cash ESOP related provisions and exceptional items. All margins are calculated as % of Revenue from operations.









BARBEQUE NATION HOSPITALITY LTD. HEAD OFFICE

Saket Callipolis,

Unit No 601 & 602,6th Floor,

Doddakannalli Village, Varthur Hobli, Sarjapur Road,

Bengaluru, Karnataka 560035 India.

E: feedback@barbequenation.com

W: www.barbequenation.com

For further information, please contact:

Bijay Sharma Head of Investor Relations Barbeque-Nation Hospitality Ltd. Investor@barbequenation.com