

KELLTON TECH SOLUTIONS LIMITED.

Hyderabad, August 14th, 2018

То

The General Manager,	The Manager,
Listing Department,	Listing Department,
Bombay Stock Exchange Limited,	National Stock Exchange of India Ltd,
1 st Floor, New Trading Wing,	Exchange Plaza,
Rotunda Building, P.J. Towers,	Bandra Kurla Complex, Bandra (East),
Dalal Street Fort,	Mumbai – 400051
Mumbai-400001	n er se negel dater guter

Dear Sir/Madam,

Sub:

1. Press Release on financial results for the quarter ended June 30th, 2018.

Ref: Symbol: KELLTONTEC Scrip Code: 519602

It is hereby informed that the Company has planned for press release about the financial results for the quarter ended June 30th, 2018.

The contents of the proposed press release are enclosed herewith.

Kindly take the above information on record and acknowledge.

Thanking you,

Yours faithfully,

For Kellton Tech Solutions Limited

Pawni Bhave Company Secretary Membership No. A48587

Encl: As above



Kellton Tech Q1FY19 Total Revenue at Rs 2,096.9 Million;

Up 19.6% on Y-o-Y basis

Hyderabad, India – 14th August, 2018: Kellton Tech Solutions Ltd. (BSE & NSE: KELLTONTEC), a global leader in digital transformation serving startups to Fortune 500 companies announced today its financial results for **First quarter FY19** ended on 30th June, 2018.

Review of financial performance for the quarter ended 30th June, 2018

On a year-on-year basis:

- EPS stood at Rs 2.05 for the quarter under review as compared to Rs 1.55 in the corresponding period of previous year, up by 32.3% on Y-o-Y basis.
- Total revenue was Rs 2,096.9 million during the quarter under review as compared to Rs 1,752.9 million during the corresponding period of previous year, reflecting a growth of 19.6% on Y-o-Y basis.
- The company reported an EBITDA of Rs 329.8 million in Q1FY19 as compared to Rs 254.1 million in Q1FY18, registering an increase of 29.8% on Y-o-Y basis.
- The EBITDA margin for the quarter under review was 15.7% as compared to 14.5% in Q1FY18.
- Net profit stood at Rs 196.4 million in Q1FY19 as compared to Rs 144.7 million in corresponding period of previous year, reflecting a growth of 35.7% on Y-o-Y basis.

On a quarter-on-quarter basis:

- EPS stood at Rs 2.05 for the quarter under review as compared to Rs 1.86 during the previous quarter, up by 10.2% on Q-o-Q basis.
- Total revenue was Rs 2,096.9 million during the quarter under review as compared to Rs 2,149.3 million during the previous quarter, reflecting a decline of 2.4% on Q-o-Q basis.
- The Company reported an EBITDA of Rs 329.8 million in Q1FY19 as compared to Rs 365.2 million in Q4FY18; registering a decrease of 9.7% on Q-o-Q basis.
- The EBITDA margin for the quarter under review was 15.7% as compared to 17.0% in Q4 FY18.
- Net profit stood at Rs 196.4 million in Q1FY19 as compared to Rs 223.1 million during the previous quarter, reflecting a decline of 12.0% on Q-o-Q basis.



Business Highlights of Q1 FY19

- Kellton Tech demonstrated a range of digital transformation solutions at ConnectTechAsia Singapore 2018 to help enterprises improve customer experience and create new levels of transparency.
- As an SAP Gold partner, we were a proud sponsor of this year's SAPPHIRE NOW and the Americas' SAP Users' Group (ASUG) annual conference in Orlando. We showcased our SAP qualified solution—Analytics Cloud for Professional Services— SAP Fiori UX/Mobile solutions for ECC, and much more.
- Hosted Drupal Delhi Meetup 2018 at our Gurgaon facilities for the community to come together and discuss the latest trends in Drupal 8 development

New Client Wins during Q1 FY19

Acquired 12 new clients during the quarter, some big wins are:

- Developing an end-to-end digital strategy roadmap for a large manufacturing firm
- Implementing a secure, high-capacity online payment platform for a US-based design and software development company
- Transforming customer engagement to drive profitable growth for a Leading Middle-East Fin Tech & Mobile Wallet company
- Accelerating the speed of innovation with an Omnichannel portal for the fastest-growing health and wellness organization
- Reinventing the loyalty program for a US-based worldwide leader in IT and networking

Commenting on the results, Mr. Niranjan Chintam, Chairman & Whole-time Director, Kellton Tech, said: "The strategic divestment of one of our subsidiaries and the successful completion of Phase 1 of the Mauritius Government Project has resulted in slower growth this quarter. However, we are confident of the future outlook with our strong pipeline and the onset of Phase 2 of the Mauritius project. At present, our expertise in enterprise integration platforms is driving traction in the APAC region. We are also aligning our investments with technology shifts and trends to strengthen our value proposition and stay ahead in our journey of disrupting businesses."

About Kellton Tech Solutions

Kellton Tech Solutions Limited is a publicly listed (BSE & NSE: KELLTONTEC), CMMi Level 5 and ISO 9001:2015 certified global IT services organization. It is headquartered in Hyderabad, India and has development centers in the United States and India. For two innovative decades, Kellton Tech has put into practice the vision upon which it was founded viz. "to offer infinite possibilities with technology". The company is committed to providing end-to-end IT solutions, strategic technology consulting, and offshore product development services. Kellton Tech serves the full gamut of customers including startups, SMBs, enterprises, and Fortune 500 businesses. The organization has serviced customers representing a wide range of verticals including retail, travel, e-commerce, education, hospitality,



advertising, market research, manufacturing, consumer goods, logistics, SCM, and non-profits. Kellton Tech is also a global leader in providing Enterprise Mobility Solutions, Mobile Application Development & Internet of Things. For more information and past results & conference call transcripts, please visit our web site <u>www.kelltontech.com</u>

Media Contact Anupam Kumari Kellton Tech Solutions Ltd +91-4044333005 anupam.kumari@kelltontech.com

<u>Note</u> Except for the historical information and discussion contained herein, statements included in this release may constitute forward looking statements. These statements involve a number of risks and uncertainties that could cause actual results to differ materially from those that be projected by these forward looking statements. These risks and uncertainties include, but not limited to such factors as competition, growth, pricing environment, recruitment and retention, technology, wage inflation, law and regulatory policies etc. Such risks and uncertainties are detailed in the Annual Report of the company which is available on the website <u>www.kelltontech.com</u>.Kellton Tech Solutions Ltd. undertakes no obligation to update forward looking statements to reflect events or circumstances after the date thereof.



"Infinite possibilities with technology"

Q1 FY19 Earnings Presentation - August 14, 2018

Internet of things

......

mmm

SAFE HARBOR



This presentation has been prepared by Kellton Tech Solutions Limited solely to provide information about the Company.

No representation or warranty, express or implied is made as to, and no reliance should be placed on, the fairness, accuracy, completeness or correctness of such information or opinions contained herein. None of the Company nor any of its respective affiliates, advisers or representatives, shall have any liability whatsoever (in negligence or otherwise) for any loss howsoever arising from any use of this presentation or its contents or otherwise arising in connection with this presentation.

The information contained in this presentation is only current as of its date. The Company may alter, modify or otherwise change in any manner the content of this presentation, without obligation to notify any person of such revision or changes. Certain statements made in this presentation may not be based on historical information or facts and may be "forward looking statements", including those relating to the Company's general business plans and strategy, its future financial condition and growth prospects, and future developments in its industry and its competitive and regulatory environment. Actual results may differ materially from these forward-looking statements due to a number of factors, including future changes or developments in the Company's business, its competitive environment, information technology and political, economic, legal and social conditions in India.

Please note that this presentation is based on the publicly available information on Kellton Tech including but not limited to Company's website and Annual Reports.

This communication is for general information purposes only, without regard to specific objectives, financial situations and needs of any particular person. Please note that investments in securities are subject to risks including loss of principal amount.

This presentation does not constitute an offer or invitation to purchase or subscribe for any shares in the Company and neither any part of it shall form the basis of or be relied upon in connection with any contract or commitment whatsoever.





• Performance Highlight

• Financial Performance



Q1 FY19 – HIGHLIGHTS



Financial Highlights:

✓ Total revenue of Rs 2,096.9 Million; up 19.6% YoY

≻Profit:

- ✓ EBITDA was at Rs 329.8 Million; up 29.8% YoY
- ✓ EBITDA Margin stood at 15.7%
- ✓ Net Profit stood at Rs 196.4 Million; up 35.7% YoY
- ✓ PAT Margin of 9.4%
- \checkmark EPS was at Rs. 2.05; up 10.2% QoQ and up 32.3% YoY

Business Performance Highlights – Q1FY19



➢Kellton Tech demonstrated a range of digital transformation solutions at ConnectTechAsia Singapore 2018 to help enterprises improve customer experience and create new levels of transparency.

➢As an SAP Gold partner, we were a proud sponsor of this year's SAPPHIRE NOW and the Americas' SAP Users' Group (ASUG) annual conference in Orlando. We showcased our SAP qualified solution—Analytics Cloud for Professional Services— SAP Fiori UX/Mobile solutions for ECC, and much more.

➢Hosted Drupal Delhi Meetup 2018 at our Gurgaon facilities for the community to come together and discuss the latest trends in Drupal 8 development

NEW CLIENT WINS – Q1 FY19

Acquired 12 new clients, some big wins are:









A large Manufacturing Firm

Developing an end-to-end digital strategy roadmap for a large manufacturing firm A Design & Software Development Company

Implementing a secure, high-capacity online payment platform for a USbased design and software development company A leading Fin-Tech & Mobile Wallet Company

Transforming customer engagement to drive profitable growth for a Leading Middle-East Fin Tech & Mobile Wallet company Fastest growing Health & Wellness Organization

Accelerating the speed of innovation with an Omnichannel portal for the fastest-growing health and wellness organization A Worldwide Leader in IT & Networking

Reinventing the loyalty program for a US-based worldwide leader in IT and networking







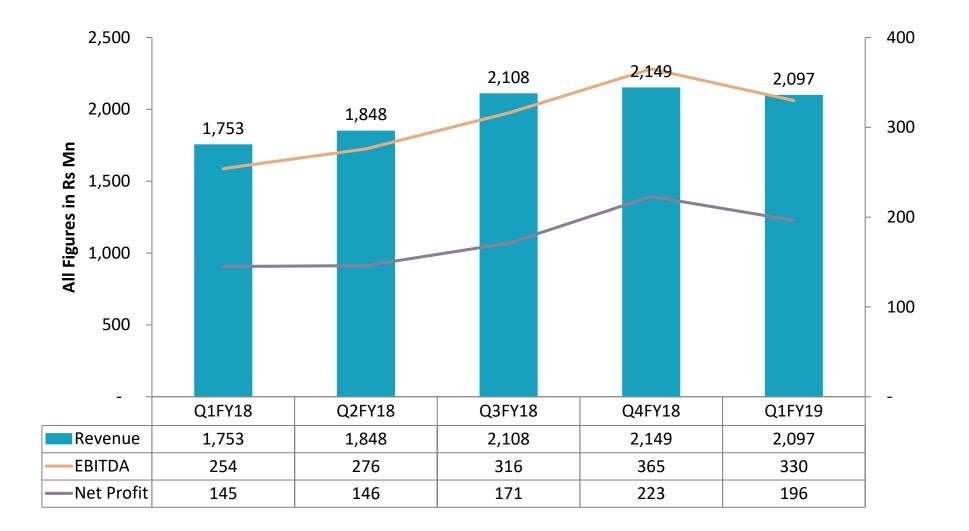
• Performance Highlight

• Financial Performance



FINANCIAL SUMMARY – Q1 FY19

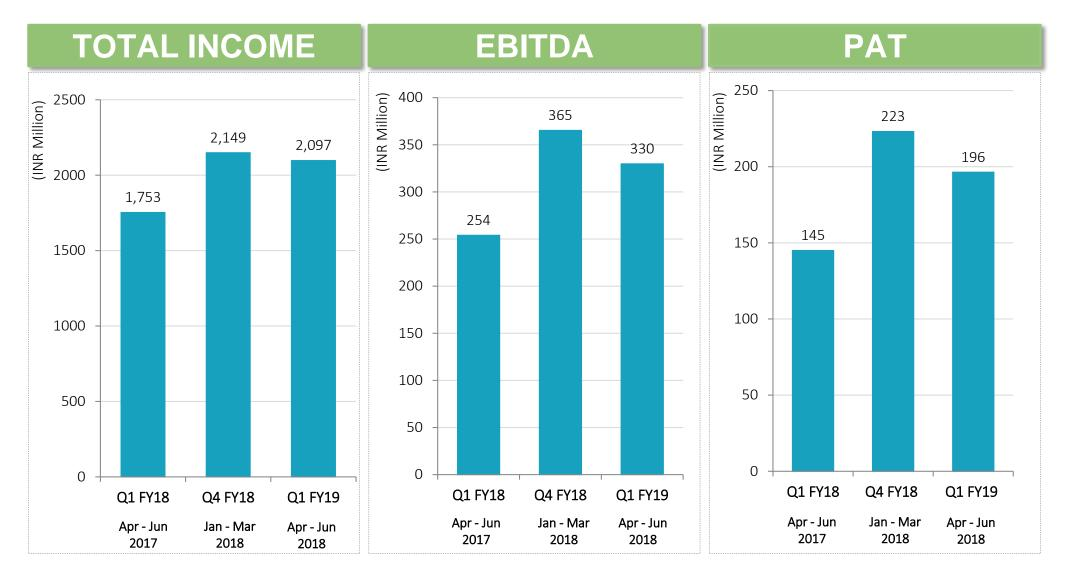




Note: 1. Financial performance Q1FY19, Q4FY18 and Q1FY18 are as per IND AS

FINANCIAL SUMMARY – Q1 FY19





Note: 1. Financial performance Q1FY19, Q4FY18 and Q1FY18 are as per IND AS

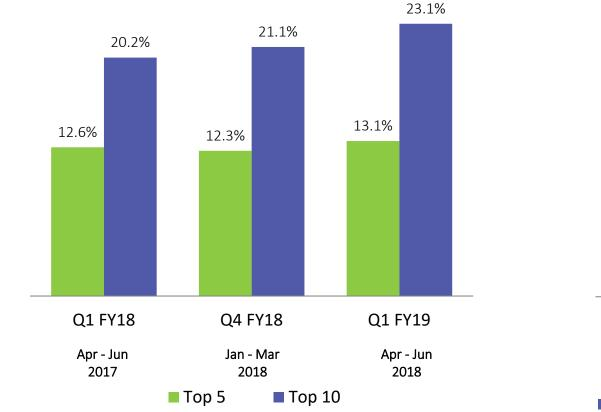
REVENUE BY INDUSTRY – Q1 FY19



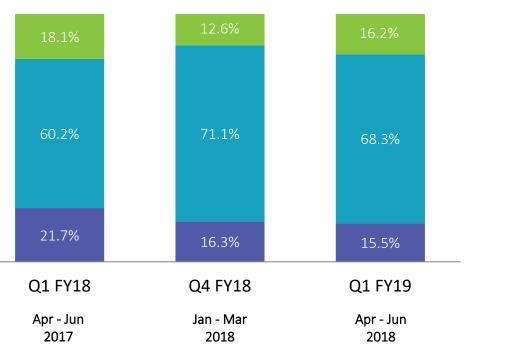
BFSI 9.6% 13.2% 14.2% Education 13.3% 14.5% 14.4% Energy & Utilities 5.8% Healthcare & Life Sciences 2.0% 2.5% 3.8% 7.7% Information Services & Technology Manufacturing Media & Entertainment Others, Aviation & NGO 6.8% Professional Services/Business 8.3% 6.8% 3.6% Services 0.7% 7.9% 8.0% 7.1% Retail Q1 FY18 Q4 FY18 Q1 FY19

11

REVENUE ANALYSIS – Q1 FY19



By Clients



■ Enterprise Applications ■ Digital Transformation ■ Others

By Business

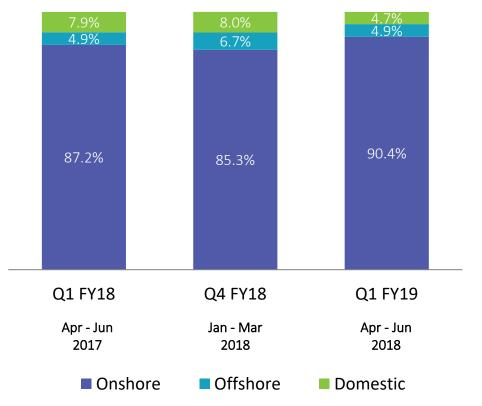


REVENUE ANALYSIS – Q1 FY19



By Geography 1.7% 1.7% 1.8% 3.5% 3.2% 7.7% 10.5% 12.2% 87.1% 84.6% 82.4% Q1 FY18 Q4 FY18 Q1 FY19 Jan - Mar Apr - Jun Apr - Jun 2017 2018 2018 USA India & APAC Europe Others

By Delivery Location







© 2018 Kellton Tech Solutions Limited, All Rights Reserved. Kellton Tech Solutions Limited Logo is trademarks of Kellton Tech Solutions Limited

In addition to Company data, data from market research agencies, Stock Exchanges and industry publications has been used for this presentation. This material was used during an oral presentation; it is not a complete record of the discussion. This work may not be used, sold, transferred, adapted, abridged, copied or reproduced in whole on or in part in any manner or form or in any media without the prior written consent. All product names and company names and logos mentioned herein are the trademarks or registered trademarks of their respective owners.