ABANS

February 14, 2024

To, BSE Limited ("BSE") Phiroze Jeejeebhoy Towers Dalal Street, Mumbai 400 001

BSE Script Code: 543712

To National Stock Exchange of India Limited ("NSE") The Listing Department, Exchange Plaza, Bandra - Kurla Complex, Bandra (East), Mumbai – 400051 NSE Symbol: AHL

Sub : <u>Intimation under Regulation 30 of Securities and Exchange Board of</u> <u>India (Listing Obligations and Disclosure Requirements) Regulations, 2015</u>

Dear Sir/Madam,

We enclose herewith Investor's presentation on the Unaudited Financial Results for the quarter & nine months ended December 31, 2023.

This is also being uploaded on the Company's website at https://abansholdings.com.

Kindly take the same on your record.

For Abans Holdings Limited (Formerly known as Abans Holdings Private Limited)

Abhishek Bansal Director DIN: 01445730

Encl.: As above

Abans Holdings Ltd.

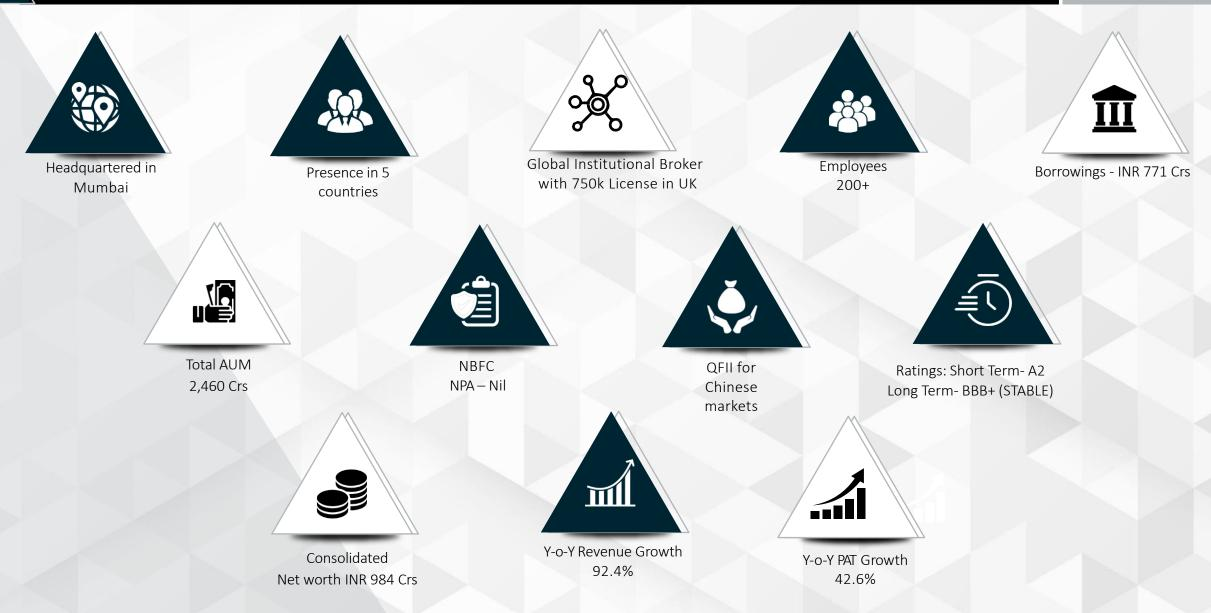
BABANS

ABANS HOLDINGS LIMITED

Q3/9M-FY24 EARNINGS PRESENTATION

Snapshot





- Numbers as of 9M-FY24
- Ratings of group companies

Company Overview

٠

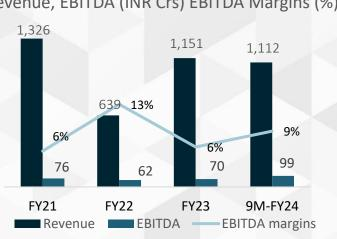
٠

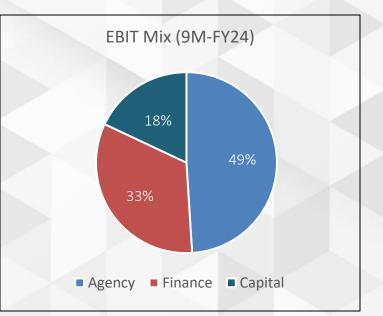
٠

٠

٠

- Abans Holdings Ltd. (AHL) is the diversified financial services company that caters to whole gamut of financial businesses such as Institutional Broking, Asset Management, Financial Lending, Treasury operations and Remittance Services.
- The company was founded by the young and dynamic Mr. Abhishek Bansal, whose visionary thought process has helped in creating one of the ٠ fastest growing Financial Services companies in India over a very short period of time. AHL was incorporated in the year 2009 and got listed on BSE and NSE in the year 2022.
- The company has a strong leadership team comprising of experienced professionals and domain experts. AHL also has a distinguished board ٠ comprising of Ex SEBI professionals and other celebrated names.
- Today, AHL has global presence with established operations in countries including India, United Kingdom, Dubai, Shanghai, Hongkong and ٠ Mauritius.
- AHL has grown from being a commodities trading company into a diversified multi-asset and multi-national financial services company having ٠ varied financial services businesses, which are mainly segmented under – Agency Business, Finance Business, and Capital Business.
- Under the Agency Business vertical, AHL runs a Global Arbitrage Fund with an AUM of ~ INR 668 Crs that has delivered a consistent & average ٠ 8%+ USD return in the last 5 years.
- Through its Agency business, AHL also offers opportunities in multi-asset global institutional trading in equities, commodities and currency. ٠ Besides, it also offer private client broking, asset management and investment advisory services, wealth management services to corporate, institutions and high net worth individuals.
- AHL through its subsidiaries is a SEBI registered Stock and Commodity Exchange Brokers with memberships across all the major stock exchanges in India, including BSE, NSE, MSEI, MCX, NCDEX, ICEX and IIEL. It is also a SEBI Registered Portfolio Management company, SEBI Registered Category-I FPI and holds a Category-II & Category-III AIF license.
- AHL through its subsidiary Abans Global Limited (AGL) is a Broker Member on the Dubai Gold and Commodities Exchange (DGCX), an Associate Trade Member on the London Metal Exchange (LME), Trader Member on Dalian Commodity Exchange (DCE), International Energy Exchange (INE-Shanghai), Singapore Exchange (SGX), Shanghai International Gold Exchange (SGEI). AGL is also the only registered Qualified Foreign Institutional Investor (QFII) for Chinese Markets.
- AHL operates a finance business through which it offers lending services primarily focused on providing secured and unsecured term financing to individuals and small and medium enterprise (SME) across India
- Capital business vertical comprises mainly of internal treasury operations including physical commodities trading combined with exchangebased trading in foreign exchange, equities and commodities along with its investments and dividend incomes.





Revenue, EBITDA (INR Crs) EBITDA Margins (%)

ABANS

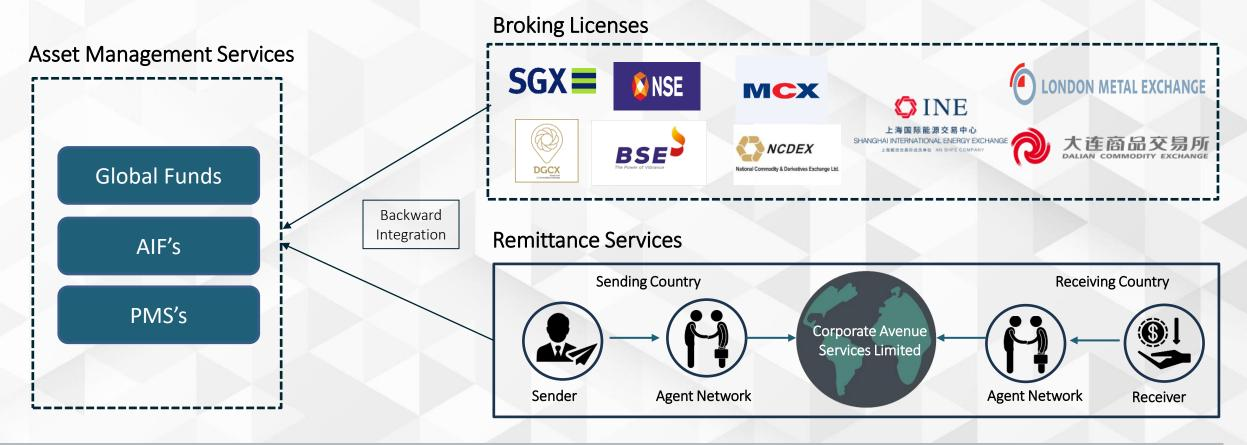
nvestor Presentation IABANS HOLDINGS LTD.

Business Segments



An Emerging Global Asset Manager with strong backward integration

- AHL aspires to emerge and become a dominant player in global asset management space. With this view they have established operations in all the key financial markets around the world for customer acquisition and growth.
- The company offers global market access on a single platform through its membership and licenses across all the leading exchanges of the world. It is one of the few Indian players to have an IFPRU 750k license in UK as well as the only Indian players who has a QFII license for Chinese Markets.
- AHL also caters to an important need of its global customer, which is fund mobilization across the markets through its remittance services. Under the remittance business services, the company receives funds from its clients to execute foreign exchange transactions and make payments to trading partners on behalf of its client.
- The company also provides high net-worth individuals with financial planning and asset management services across asset classes through instruments (both proprietary and third party) like Mutual Funds, PMS, Debt, Equities, Structured Products and Commodities. AHL acquired the portfolio management services (PMS) business of SATCO Capital Markets Ltd which has an AUM of INR 102 crores. This acquisition further consolidates the offerings basket of AHL



Asset Management - Global Arbitrage Opportunities Fund

- Global Arbitrage Opportunities Fund is the flagship fund under the Asset Management business of Abans Holdings.
- It's a closed ended arbitrage fund with an AUM of INR 668 Crs as on 31st December, 2023.
- The fund explores arbitrage transactions across commodities and currencies derivatives trades on global market places. The open ended fund's objective is to offer stable returns in \$ currency with monthly liquidity.
- The fund has a strong track record of delivering strong returns since inception.

Year	USD Returns	Date	USD/ INR
2016	1.82%	1 st September	66.9539
2016	1.82%	30 th December	67.9547
2017	5.80%	2 nd January	68.0225
2017	3.0070	29 th December	63.9273
2018	8.68%	1 st January	63.6697
2018	0.0070	31 st December	69.7923
2019	8.94%	1 st January	69.7131
2019 8.94%	0.3470	31 st December	71.274
2020	9.46%	1 st January	71.3717
2020	3.4070	31 st December	73.0536
2021	8.24%	1 st January	73.0328
2021		31 st December	74.3025
2022	7.85%	3 rd January	74.3115
2022		31 st December	82.7862
2023	8.49%	2 nd January	82.6287
		29 th December	83.1164

Remittance Services

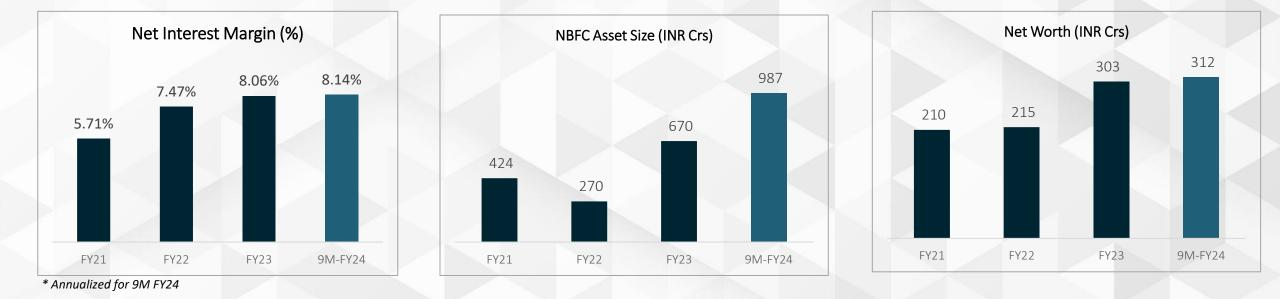
- To complement AHL's global operations, the company has developed a treasury payment service for institutional clients by providing a range of services including the basic money transfer across exchange rates to enabling global trade counter-party payments.
- Under the remittance business services, the company receives funds from its clients to execute foreign exchange transactions and make payments to trading partners on behalf of its client.
- The remittance mechanism is an account transfer between the parties and does not include issuing any credit card/ debit cards or any online platform to clients for sending and receiving funds.
- This business is carried through a Financial Conduct Authority (UK) regulated entity in London called Corporate Avenue Services Limited (CASL)
- Abans Finance Pvt. Ltd. (a Subsidiary of AHL) acquired 100% of CASL to promote efficient use and fungibility for its customers and facilitate payment and remittance services. This acquisition was made with a strategy to expand its global footprint and transaction in financial products in international market.
- This business also assists companies in reducing the time period to complete the transaction undertaken by its clients and maximizing client trust.
- This acquisition has helped diversification of revenue stream, Increased Customer Base, Cross-border payments, High transaction volumes and Customer loyalty.



Source: https://www.livemint.com/economy/remittances-to-india-fall-in-2023-on-us-tech-layoffs-11686937043396.html; https://www.ifad.org/en/web/latest/-/13-reasons-why-remittances-are important#:~:text=About%2075%20per%20cent%20of,crop%20losses%20or%20family%20emergencies

Finance Business

- Abans Finance Pvt. Ltd. (AFPL), the lending arm of Abans Holdings Limited is a RBI registered, non deposit taking NBFC since 2013.
- The NBFC business is primarily focused on providing secured and unsecured term financing to individuals and small and medium enterprise (SME) across India.
- The company has a strong track record of lending towards high asset quality with negligible delinquency.
- NBFC business enjoys an average net interest margins of ~8.14% and has a CRAR of 40.40% (As on 31st December, 23).
- As on 31st December 2023 the Net worth of the NBFC stands at INR 312 Crs
- The lending book has a portfolio mix at Agri Commodity (61%), Financial services (10%) and Other industries (29%).
- AFPL was awarded with "Outstanding Achievement in Business & Social Service" by Indian Achievers Forum in 2018.





Onboard more distributors to grow AUM.

Recently partnered with leading institutions like SMC Global Securities, Choice Broking, Taurus Wealth for marketing its wealth products.

Looking to get Global Arbitrage Fund registered with SCA (capital market regulator in Dubai) which will help increase AUM in GCC market.

AHL has distribution tie-ups in East Africa and GCC region which has plenty of NRI/OCI population and have accepted Abans' products over last 3 years

Q3/9M-FY24 Financial Overview



Q3-FY24 Co	nsolidated Financ	ial Performance	9M-FY24 Co	nsolidated Finan	cial Performance
INR 501 Crs Revenue from Operations	INR 33 Crs EBITDA	6.59% EBITDA Margin	INR 1,112 Crs Revenue from Operations	INR 99 Crs EBITDA	8.90% EBITDA Margin
INR 24 Crs Net Profit	4.79% PAT Margin	INR 4.74/share Diluted EPS	INR 68 Crs Net Profit	6.12% PAT Margin	INR 13.53/share

Quarterly Consolidated Income Statement



Particulars (INR Crs)	Q3-FY24	Q3-FY23	Y-o-Y	Q2-FY24	Q-o-Q
Revenue from Operations	501	259	93.4%	359	39.6%
Total Expenses	468	243	92.6%	326	43.6%
EBITDA	33	16	NA	33	0.0%
EBITDA Margins (%)	6.59%	6.18%	41 Bps	9.19%	(260) Bps
Other Income	6	7	(14.3)%	6	0.0%
Depreciation	0	0	0.0%	0	0.0%
Interest	13	5	NA	14	(7.1)%
Profit before exceptional items	26	18	44.4%	25	4.0%
Exceptional Items	-	-	NA	-	NA
РВТ	26	18	44.4%	25	4.0%
Тах	2	3	(33.3)%	2	0.0%
PAT	24	15	60.0%	23	4.3%
PAT Margins (%)	4.79%	5.79%	(100) Bps	6.41%	(162) Bps
Other comprehensive income	1	7	(85.7)%	6	(83.3)%
Total comprehensive income	25	22	13.6%	29	(13.8)%
Diluted EPS	4.74	3.25	45.8%	4.65	1.9%

Nine Monthly Consolidated Income Statement



Particulars (INR Crs)	9M-FY24	9M-FY23	Ү-о-Ү
Revenue from Operations	1,112	578	92.4%
Total Expenses	1,013	533	90.1%
EBITDA	99	45	NA
EBITDA Margins (%)	8.90%	7.79%	111 Bps
Other Income	16	13	23.1%
Depreciation	0	0	0.0%
nterest	40	7	NA
Profit before exceptional items	75	51	47.1%
Exceptional Items	-	0	NA
PBT	75	51	47.1%
Тах	7	3	NA
РАТ	68	48	42.7%
PAT Margins (%)	6.12%	8.30%	(218) Bps
Other comprehensive income	6	43	(86.0)%
Total comprehensive income	74	91	(18.7)%
Diluted EPS	13.53	10.27	31.7%

Historical Financial Overview

Historical Consolidated Income Statement



Particulars (INR Crs)	FY21	FY22	FY23	9M-FY24
Revenue from Operations	1,326	639	1,151	1,112
Total Expenses	1,250	555	1,078	1,013
EBITDA	76	84	73	99
EBITDA Margins (%)	5.73%	13.15%	6.34%	8.90%
Other Income	5	7	13	16
Depreciation	1	1	0	C
Interest	31	26	10	40
Profit before exceptional items	49	66	76	75
Exceptional Items	0	0	0	
РВТ	49	66	76	75
Tax	3	4	6	7
PAT	46	62	70	68
PAT Margins (%)	3.47%	9.70%	6.08%	6.12%
Other comprehensive income	(5)	16	35	6
Total comprehensive income	41	78	105	74
Diluted EPS	9.88	13.44	14.81	13.53

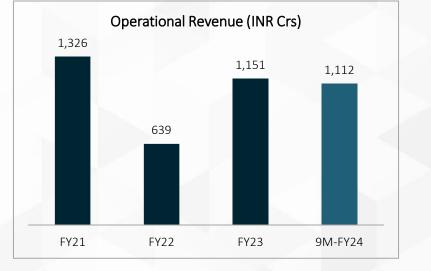
Historical Consolidated Balance Sheet

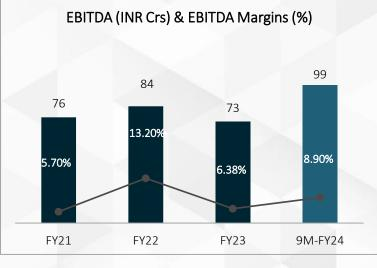
Particulars (INR Crs)	FY22	FY23	H1-FY24	Particulars (INR Crs)	FY22	FY23	H1-FY24
Assets				Equity and Liabilities			_
Non-Current Assets	111	248	256	Share Capital	9	10	10
Property, plant & equipment	13	13	13	Other Equity	622	817	865
Right to use asset	0	0	0	Non-controlling interest	105	78	78
Other intangible asset	1	0	1	Total Equity	736	905	953
Goodwill on consolidation	6	6	6	Non-Current Liabilities			
Financial Assets				Loans & Borrowings	34	106	134
Investments	88	225	230	Other financial liabilities	0	-	-
• Loans	-	0	0	Lease liabilities	-	0	0
Other financial assets	3	4	5	Provisions	2	1	2
Other non-current assets	0	0	1	Deferred tax liabilities (Net)	3	3	1
Current Assets	1,099	1,615	2,103	Total Non-Current liabilities	39	110	137
Inventories	60	61	62	Current Liabilities			
Financial Assets				Borrowings	52	335	583
Trade receivables	311	249	206	Trade Payables	138	80	120
Cash and cash equivalents & Bank	142	351	263	Leases liabilities	-	0	0
Derivative & Investments	19	391	591	Other financial liabilities	244	421	558
Short Terms Loans & Advances	149	168	300	Provisions	0	1	2
Other financial assets	411	390	675	Other Current Liabilities	0	9	1
Current Tax Assets (net)	1	1	1	Current Tax Liabilities (net)	1	2	5
Other current assets	6	4	5	Total Current liabilities	435	848	1.,269
TOTALASSETS	1,210	1,863	2,359	TOTAL EQUITY AND LIABILITIES	1,210	1,863	2,359

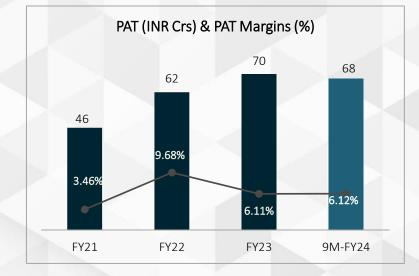


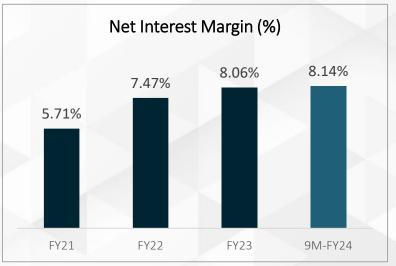
ABANS

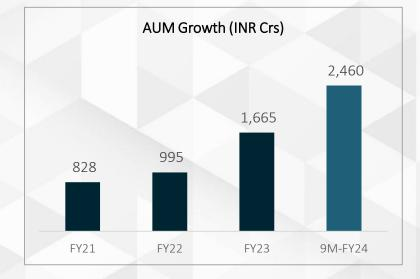
Key Consolidated Financial Highlights

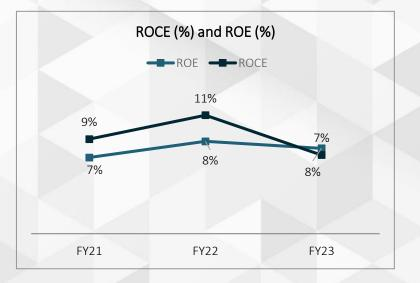












* Annualized for 9M FY24

vestor Presentation **JABANS HOLDINGS LTD**.

Capital Market Information



Market Data (INR) (As on	31 st December, 2023)	Shareholding Pattern (As on 31st December, 2023)		
Face Value	2.0	16.48%		
СМР	317.5			
52 Week H/L	354.9/180.1	11.58%		
Market Cap (INR Crs)	1,592.1		- 71.94%	
Shares O/S (Crs)	5.0			
Avg. Vol. ('000)	393.6	■ Promoters ■ FII ■ Public		



Abans Holdings Ltd.

No representation or warranty, express or implied, is made as to, and no reliance should be placed on, the fairness, accuracy, completeness or correctness of the information or opinions contained in this presentation. Such information and opinions are in all events not current after the date of this presentation. Certain statements made in this presentation may not be based on historical information or facts and may be "forward looking statements" based on the currently held beliefs and assumptions of the management of Abans Holdings Ltd. (hereinafter referred to as "Company" or "Abans"), which are expressed in good faith and in their opinion reasonable, including those relating to the Company's general business plans and strategy, its future financial condition and growth prospects and future developments in its industry and its competitive and regulatory environment.

Forward-looking statements involve known and unknown risks, uncertainties and other factors, which may cause the actual results, financial condition, performance or achievements of the Company or industry results to differ materially from the results, financial condition, performance or achievements expressed or implied by such forward-looking statements, including future changes or developments in the Company's business, its competitive environment and political, economic, legal and social conditions. Further, past performance is not necessarily indicative of future results. Given these risks, uncertainties and other factors, viewers of this presentation are cautioned not to place undue reliance on these forward-looking statements. The Company disclaims any obligation to update these forward-looking statements to reflect future events or developments.

This presentation is for general information purposes only, without regard to any specific objectives, financial situations or informational needs of any particular person. This presentation does not constitute an offer or invitation to purchase or subscribe for any securities in any jurisdiction, including the United States. No part of it should form the basis of or be relied upon in connection with any investment decision or any contract or commitment to purchase or subscribe for any securities. None of our securities may be offered or sold in the United States, without registration under the U.S. Securities Act of 1933, as amended, or pursuant to an exemption from registration there from.

This presentation is confidential and may not be copied or disseminated, in whole or in part, and in any manner.

Valorem Advisors Disclaimer:

Valorem Advisors is an Independent Investor Relations Management Service company. This Presentation has been prepared by Valorem Advisors based on information and data which the Company considers reliable, but Valorem Advisors and the Company makes no representation or warranty, express or implied, whatsoever, and no reliance shall be placed on, the truth, accuracy, completeness, fairness and reasonableness of the contents of this Presentation. This Presentation may not be all inclusive and may not contain all of the information that you may consider material. Any liability in respect of the contents of, or any omission from, this Presentation is expressly excluded.

Valorem Advisors also hereby certifies that the directors or employees of Valorem Advisors do not own any stock in personal or company capacity of the Company under review.



Mr. Anuj Sonpal Valorem Advisors Tel: +91-22-4903 9500 Email: <u>abans@valoremadvisors.com</u> Investor Kit-link: www.valoremadvisors.com/abans