#### Avenue Supermarts Limited

Plot No. B-72 & B-72A, Wagle Industrial Estate, Thane (West), Maharashtra, India - 400 604

Tel.: 91 22 33400500 • e-mail: info@dmartindia.com • Website: www.dmartindia.com

4<sup>th</sup> May, 2024

To,

**BSE Limited** 

Corporate Services Department Phiroze Jeejeebhoy Towers, Dalal Street, Mumbai – 400 001

BSE Scrip Code: 540376

The National Stock Exchange of India Ltd.

Corporate Communications Department "Exchange Plaza", 5<sup>th</sup> Floor, Bandra – Kurla Complex, Bandra (East), Mumbai – 400 051

**NSE Scrip Symbol: DMART** 

Sub: Investor Presentation for the year ended 31st March, 2024

Dear Sir/ Madam,

Please find enclosed herewith Investor Presentation of the Company for the year ended 31<sup>st</sup> March, 2024.

Kindly take the same on your record.

Thanking you.

Yours faithfully,
For **Avenue Supermarts Limited** 

Ashu Gupta
Company Secretary & Compliance Officer

Encl: As above



**Corporate Presentation** 





Fiscal 2024

#### **Table of Contents**



- 1. Business Overview
- 2. Operating & Financial Summary

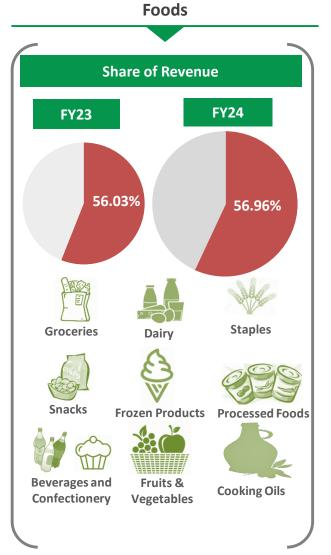


# **Business Overview**

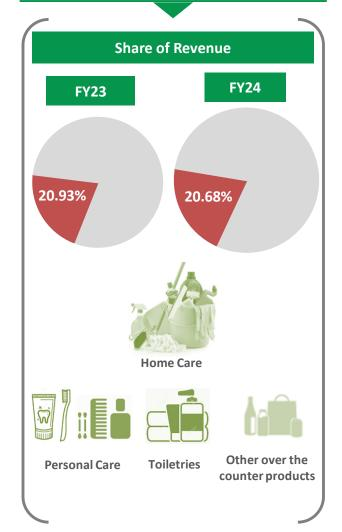


### **Key Product Categories**

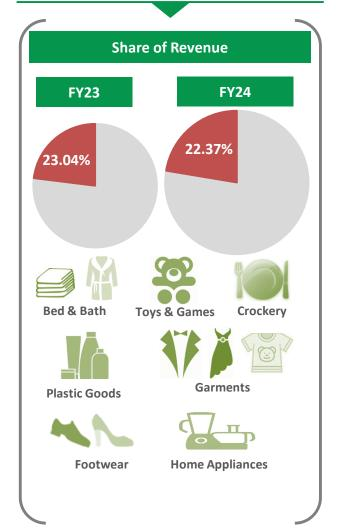




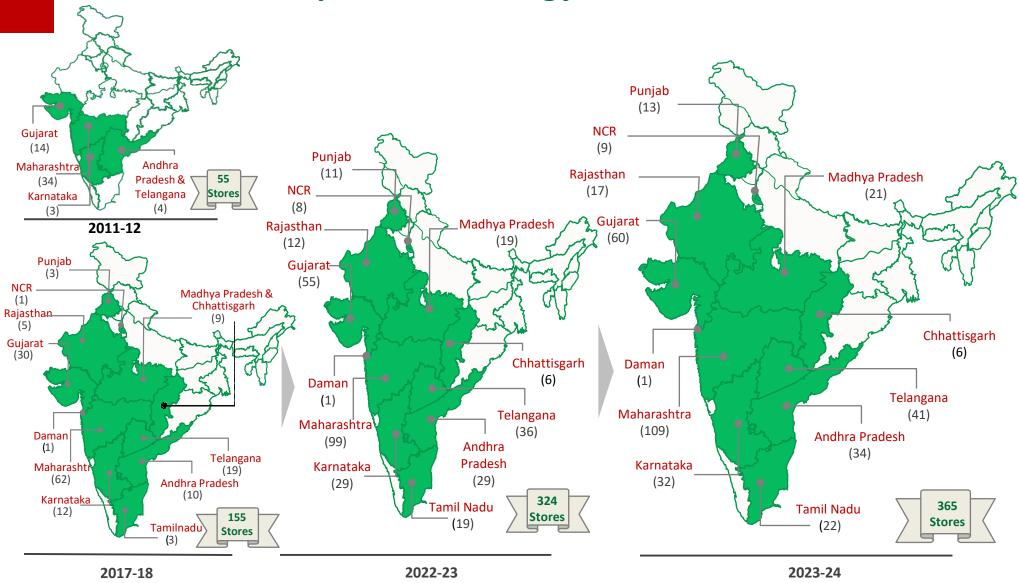
#### Non-Foods (FMCG)



#### **General Merchandise & Apparel**

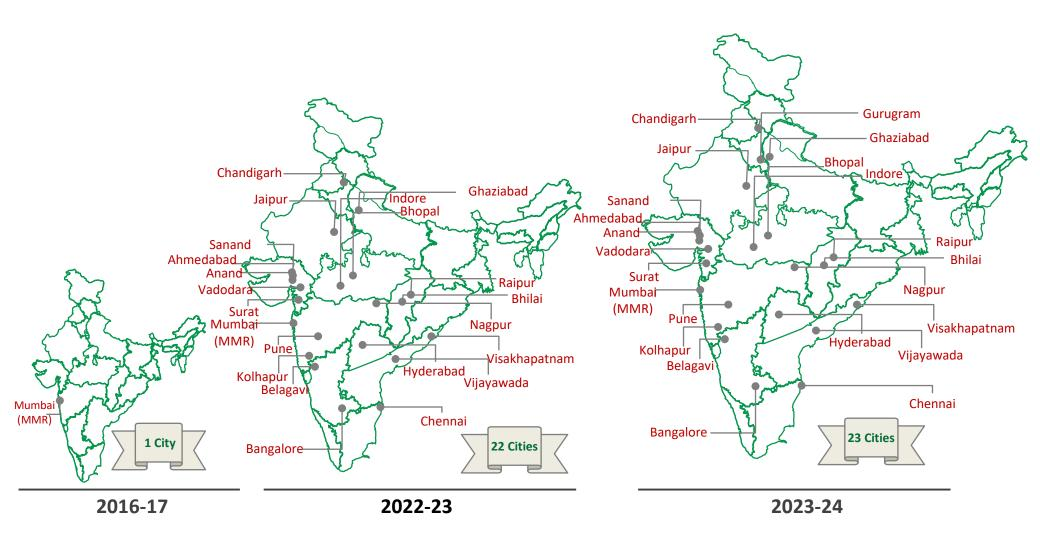


## **Cluster Based Expansion Strategy Continues**



Numbers in bracket represent stores in that particular state

## **DMart Ready – Gradual Expansion in Large Towns**



#### **Year Wise Store Additions**



<sup>\*</sup> During FY21, we opened 22 new stores and converted 2 stores into Fulfilment Centers for Avenue E-Commerce Limited

<sup>\*\*</sup> During FY23, 1 location was reconverted from Fulfilment Center to DMart Store



# **Operating & Financial Summary**

## **Operating & Financial Summary**

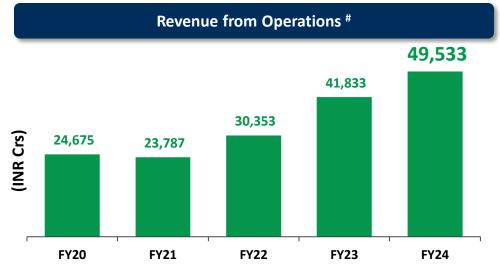


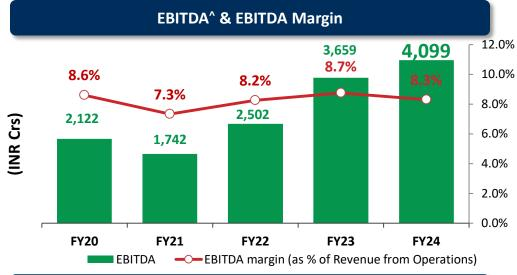
<sup>\*:</sup> LFL growth means the growth in revenue from sales of same stores which have been operational for at least 24 months at the end of a Fiscal Year #: Annualized revenue from sales calculated on the basis of 366 days in a year (on standalone basis) divided by Retail Business Area at the end of Fiscal Year

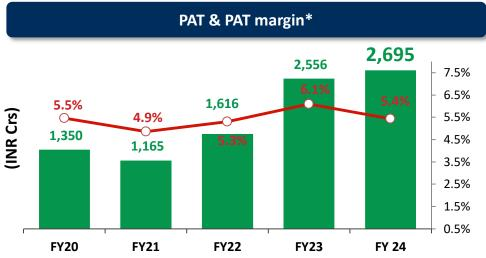
Corporate Presentation

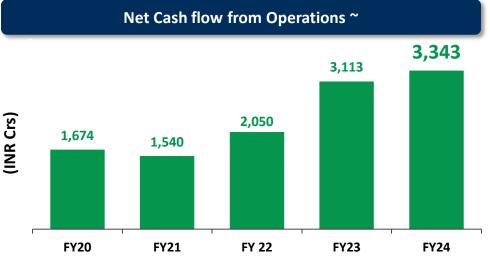
9

## **Operating & Financial Summary (Cont'd.)**









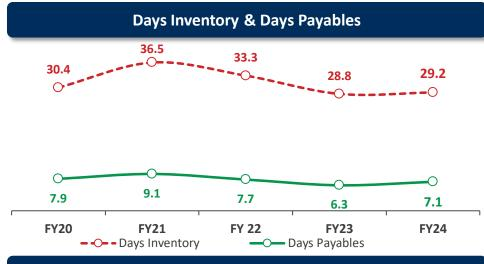
<sup>^</sup> EBITDA = Profit / (Loss) pre Tax + Depr and Amortisation + Finance Costs - Other Income

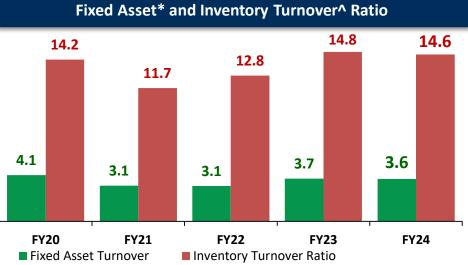
<sup>#</sup> Revenue from operations is including other operating income and excluding other income

<sup>\*</sup>PAT and PAT margin for FY23 not comparable with prior periods & FY24 due to one-off tax benefit of Rs 138.8 Crs

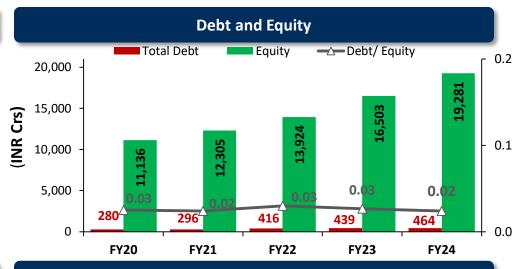
<sup>~</sup> Net Cash Flow from Operations = PAT+ Depreciation + Deferred Tax

## **Operating & Financial Summary (Cont'd.)**









#### Return on Net Worth # and Return on Capital Employed





Debt = Short + Long Term borrowings + Current portion of LT Debt + Lease Liab (per Ind AS 116)

Return on Net Worth = Net profit after tax / Average Net Worth

Return on Capital Employed = EBIT / (Avg Debt + Avg Equity – Avg Cash – Avg Current Investment)

# RoNW for FY23 not comparable with prior periods & FY24 due to one-off tax benefit of Rs. 138.8 Crs

Thank you!