

### బిఇఎంఎలా లమిటడా बीईएमएल लिमिटेड BEML LIMITED



Schedule 'A' Company under Ministry of Defence, Govt. of India

Defence & Aerospace | Mining & Construction | Rail & Metro

Ref: CS/SEs/220

10.06.2022

National Stock Exchange of India Ltd. Listing Compliance Department Exchange Plaza, Bandra - Kurla Complex, Bandra (East), MUMBAI – 400 051

The BSE Limited
Listing Compliance Department
P.J. Towers, 26<sup>th</sup> Floor,
Dalal Street,
MUMBAI – 400 001

Dear Sir / Madam,

Sub:Presentation of Investors meet - under Regulation 30 of SEBI (LODR) Regulations 2015-Reg

Ref:Our letter CS/SEs/217 dt. 07.06.2022

Please find enclosed a copy of Presentation made at the Investors meet held on 10.06.2022 at Mumbai for your reference and records.

Yours faithfully

For BEML LIMITED

S V Ravisekhar Rao

Company Secretary & Compliance officer

Encl: As above







## **BEML Limited**

**Investors Meet** 

10 June, 2022





#### **DISCLAIMER**

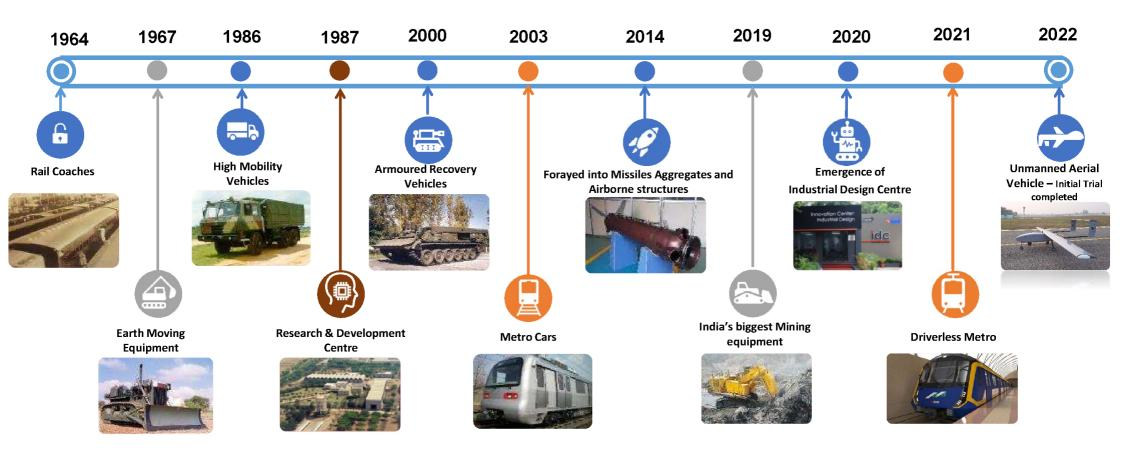


Statements in this presentation describing the Company's performance may be "forward looking statements" within the meaning of applicable securities laws and regulations. Actual results may differ materially from those directly or indirectly expressed, inferred or implied. Important factors that could make a difference to the Company's operations include, among others, economic conditions affecting demand/supply and price conditions in the domestic and overseas markets in which the Company operates, changes in or due to the environment, Government regulations, laws, statutes, judicial pronouncements and/or other incidental factors.





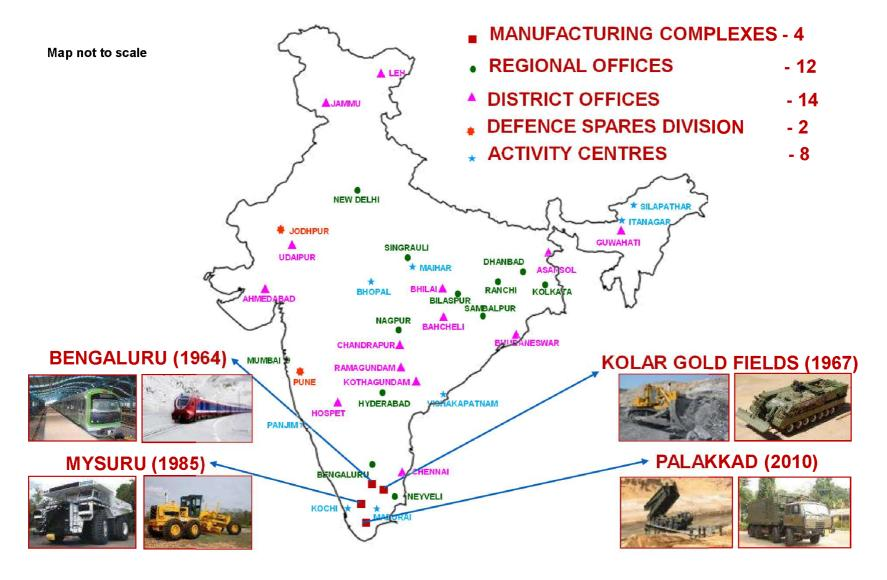
### **EVOLUTION**





### **BEML - PAN INDIA**

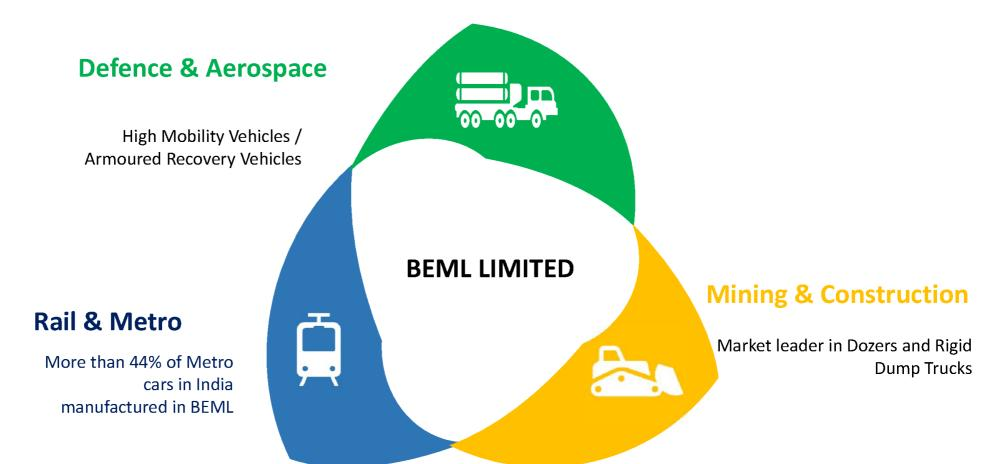








### **BUSINESS GROUPS**





### **PRODUCT PROFILE - MINING & CONSTRUCTION**

















# PRODUCT PROFILE - RAIL & METRO













# PRODUCT PROFILE - DEFENCE & AEROSPACE

















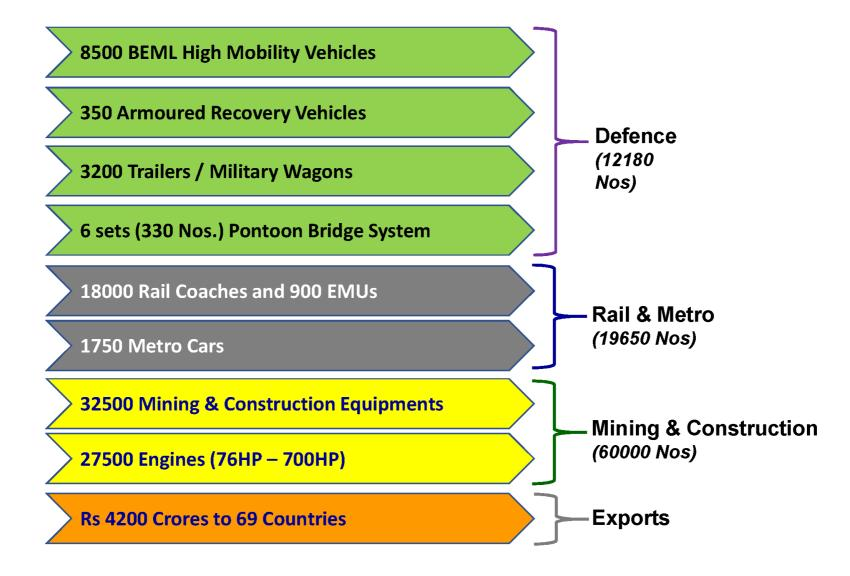






### **MAJOR ACCOMPLISHMENTS**







# GLOBAL MARKET

#### **Latin America**

No. of Equipment: **71** 

No. of Countries: 04

#### **North America**

No. of Equipment: 02

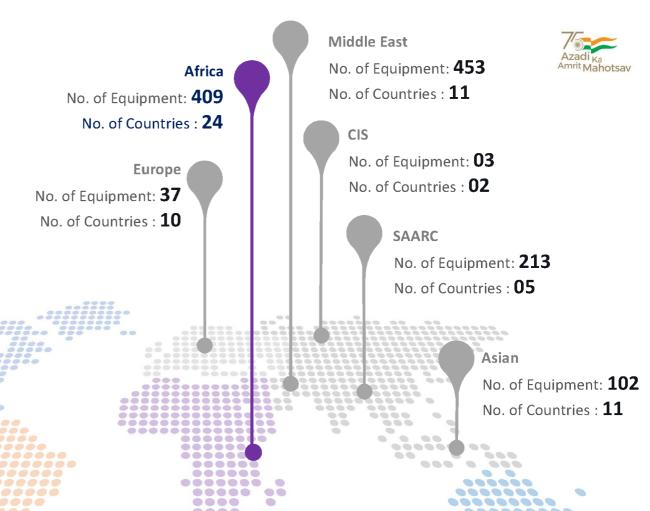
No. of Countries: 02

▼ Exported over
 ■

**1200** Equipment to **69** countries

- → Defence products exported to Israel, Suriname, Honduras & Bhutan
- ✓ Mining & Construction products

  Across the Globe
- ✓ MoD identified BEML to set-up office in Kenya Registered during January 2021



Export Turnover (Incl. Deemed) in Rs.Cr.

2019-20	2020-21	2021-22	
62	463	565	



#### **INDIGENISATION**



Sl. No.	Business group	Type of equipment	Indigenisation %
1 Mining & Construction		Water Sprinklers	97%
		Dumpers	95%
	Excavators	92%	
	Motor Graders	90%	
		Dozers	90%
		Pipe Layers	79%
		Wheel Loaders	78%
2	Defence	High Mobility Truck (8x8)	84%
3	Rail & Metro	Metro cars	66%

### **Artificial Intelligence Projects**

- 1. Sleep/Fatigue operator alert system on Dump Trucks Completed
- 2. Predictive maintenance of Mining equipment Completed
- 3. Mobile Medical Health Diagnostic System Completed
- 4. Al based Automation of Water Sprinkling System Completed
- 5. Design & Development of AI Based 360° Surrounding View Monitoring System Completed



#### **ATMANIRBHAR PRODUCTS**



Indigenously Designed & Developed Products	190 Ton and 150 Ton Dump Truck	
	180 Ton Electrical / Hydraulic Excavator	
	117 hp Heliportable Dozer, Dozer with PAT	
	Medium Bullet Proof Vehicle "Gaur"	
	Unmanned Train Operation (Driverless) Metro Rolling Stock	
	Mechanical Minefield Marking Equipment (MMME – MKII)	

**Medical Oxygen Plant** 

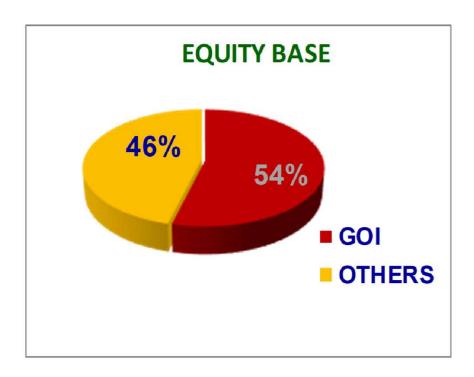
- BEML has taken up for Manufacturing and Supply of Medical Oxygen Plant (GO 960) during 2<sup>nd</sup> wave of the Pandemic.
- Manufactured and supplied 81 nos. Medical Oxygen Plant (GO 960) in record time through ToT from M/s. Defence Bio-Engineering & Electro Medical Laboratory (DEBEL), DRDO.





### **SHARE HOLDING PATTERN**





Category	As on 31.03.2022	As on 03.06.2022
Government of India	54.03%	54.03%
Mutual Funds	17.17%	16.70%
Resident Individuals	15.32%	15.70%
Foreign Portfolio - CORP	6.15%	6.08%
Bodies Corporates	3.14%	3.01%
Qualified Institutional Buyer	1.89%	2.10%
Non-Resident Indians	0.81%	0.87%
H U F	0.53%	0.57%
Clearing Members	0.24%	0.12%
Non-Resident Indian Non Repatriable	0.29%	0.32%
Alternative Investment Fund	0.25%	0.27%
Others	0.18%	0.23%
Total	100.00%	100.00%



### **KEY HIGHLIGHTS – 2021-22**

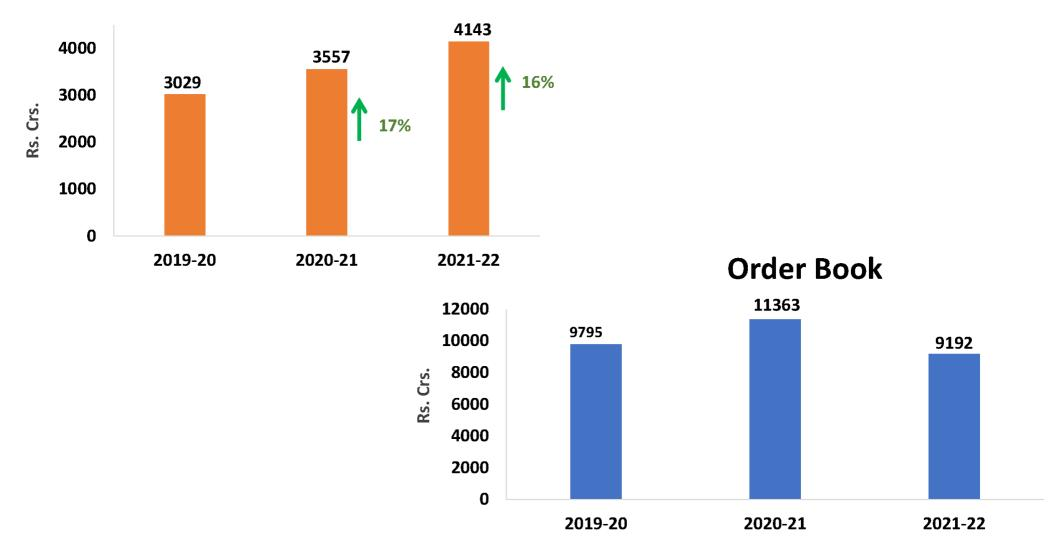


Highest ever Sales	Rs. 4143 Crores
Highest ever Value of Production	Rs. 3993 Crores
Sales on Competition Mode	71%
VoP per Employee	Rs. 72 Lakhs
Gross margin %	7.75%
R&D Expenditure as % of Sales	2.4%
Sales From R&D Developed Products	88%
Outsourcing as % of VoP	51%
Procurement from MSME to total domestic procurement	32%
Green Energy for Captive Consumption	85%





### **Sale of Products & Services**

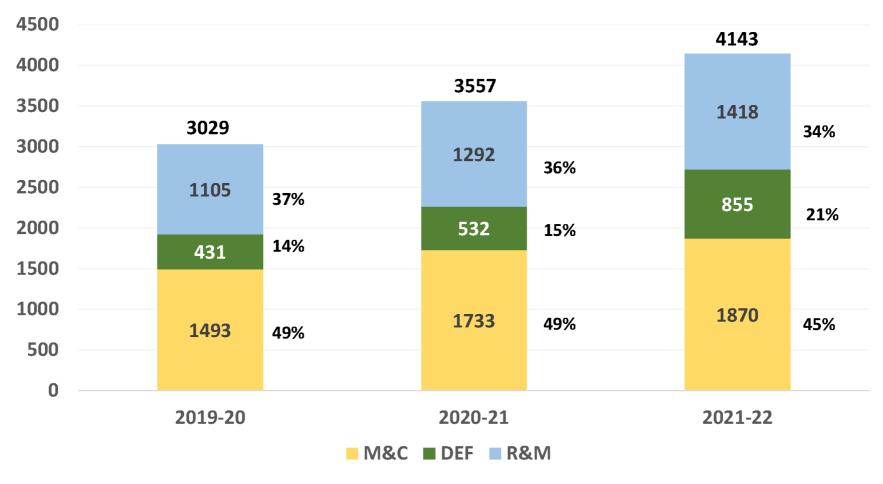




### **SALES OF PRODUCTS AND SERVICES**



Rs. Crs.



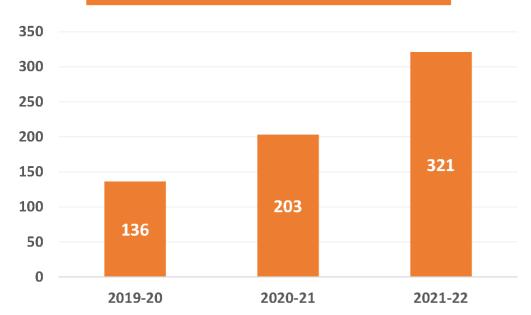


### **GROSS MARGIN & PAT**

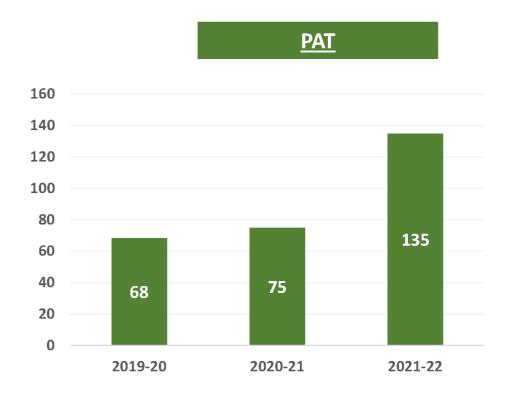


Rs. Crs





- Gross Margin up by 59% in 2021-22
- PAT up by 80% in 2021-22

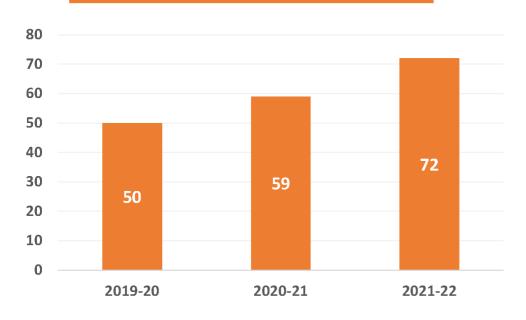




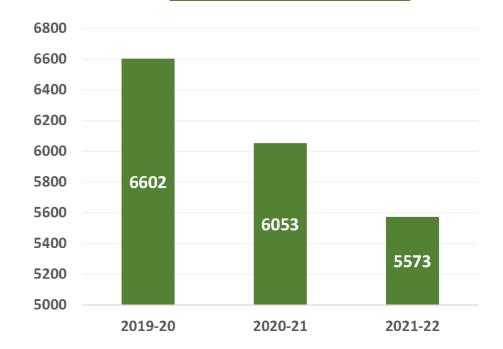
### **VoP per Employee & Manpower Strength**



### **VoP per Employee (Rs in lakhs)**



### Manpower Strength





# **Inventory, Employee Cost & Finance Cost**



Rs. Crs

Inventory	2019-20	2020-21	2021-22
Total Value	2003	1971	2073
No of days to VoP	220	202	189
<b>Employee Cost</b>	2019-20	2020-21	2021-22
Total Cost	844	849	858
% to VoP	25%	24%	21%
Finance Cost	2019-20	2020-21	2021-22
Value	41	39	49







THE RESERVED THE

O Dami

minimumini

