

August 12, 2021

BSE Limited

Phiroze Jeejeebhoy Towers, Dalal Street, Mumbai – 400 001.

Tel: 022 - 2272 1233 / 34

Fax: 022 - 2272 2131 / 1072/ 2037 / 2061 / 41

Scrip Code: 532345

<u>ISIN No.: INE152B01027</u>

Re.: Gati Limited

National Stock Exchange of India Limited

Exchange Plaza, Bandra Kurla Complex,

Bandra (E), Mumbai - 400 051 Tel: 022 - 2659 8235 / 36 / 452

Fax: 022 - 2659 8237/38

Symbol: GATI

ISIN No.: INE152B01027

Re.: Gati Limited

Dear Sir/Ma'am,

Sub: Investor Presentation

Pursuant to Regulation 30 of the Securities and Exchange Board of India (Listing Obligations and Disclosures Requirements) Regulations, 2015 (the "Listing Regulations"), we are enclosing herewith a copy of Investor Presentation on financial results of the Company for the quarter ended June 30, 2021.

The aforesaid Investor Presentation will also be uploaded on the website of the Company i.e. www.gati.com.

Kindly take the above on your record.

Thanking you,

Yours faithfully, For **Gati Limited**

T.S. Maharani

Company Secretary & Compliance Officer

M. No.: F8069





an allcargo company

India's Premier Express Logistics Company

Earnings Presentation **Q1FY22**



Safe Harbor

This presentation and the accompanying slides (the "Presentation"), which have been prepared by **Gati Limited** (the "Company"), have been prepared solely for information purposes and do not constitute any offer, recommendation or invitation to purchase or subscribe for any securities, and shall not form the basis or be relied on in connection with any contract or binding commitment whatsoever. No offering of securities of the Company will be made except by means of a statutory offering document containing detailed information about the Company.

This Presentation has been prepared by the Company based on information and data which the Company considers reliable, but the Company makes no representation or warranty, express or implied, whatsoever, and no reliance shall be placed on, the truth, accuracy, completeness, fairness and reasonableness of the contents of this Presentation. This Presentation may not be all inclusive and may not contain all of the information that you may consider material. Any liability in respect of the contents of, or any omission from, this Presentation is expressly excluded

Certain matters discussed in this Presentation may contain statements regarding the Company's market opportunity and business prospects that are individually and collectively forward-looking statements. Such forward-looking statements are not guarantees of future performance and are subject to known and unknown risks, uncertainties and assumptions that are difficult to predict. These risks and uncertainties include, but are not limited to, the performance of the Indian economy and of the economies of various international markets, the performance of the industry in India and world-wide, competition, the company's ability to successfully implement its strategy, the Company's future levels of growth and expansion, technological implementation, changes and advancements, changes in revenue, income or cash flows, the Company's market preferences and its exposure to market risks, as well as other risks. The Company's actual results, levels of activity, performance or achievements could differ materially and adversely from results expressed in or implied by this Presentation. The Company assumes no obligation to update any forward-looking information contained in this Presentation. Any forward-looking statements and projections made by third parties included in this Presentation are not adopted by the Company and the Company is not responsible for such third-party statements and projections.

Pioneer in Express Logistics

In a nutshell



Network Leader in Logistics

Pan India

668

offices across India

Global Offices across more than

180

Countries

99%

735

out of 739

Indian Districts Covered

GOI approved Pin-codes coverage

Reach Widest in Industry



4.1 Mn sq. ft.

Warehousing space across multiple Locations

Area Coverage



31 Hubs

Total Hubs



300Group offices in more than **180** countries

Global Access

DeeperCustomer engagements



8 out of Top 10
Auto Companies



8 out of Top 10
Pharma Companies



7 out of Top 10
Retail/Textile Companies



Major E-Com Companies

Key Consolidated Highlights for Q1 FY22





Revenue

Revenue at Rs. 291 Crores up by 78.7% Y-o-Y and down by 27.1% Q-o-Q



Gross Margins

Gross margins at 23.6%. Excluding May, gross margins were back to 30%



EBITDA

EBITDA at Rs. 1 Crore. EBITDA margins at 0.4% compared to EBITDA loss of Rs. 22 Crores



PAT

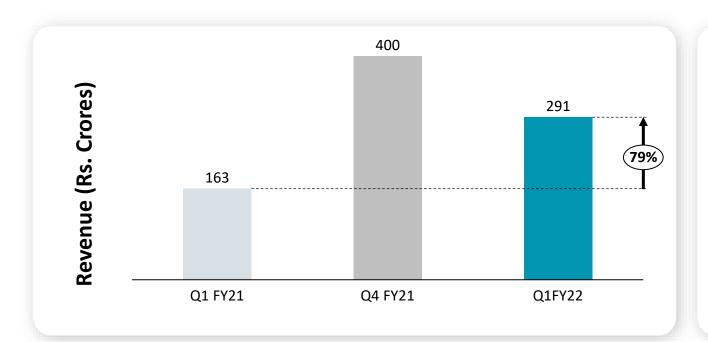
Reported PAT at Rs. -21 Crores. Adjusted PAT at Rs. -8 Crores

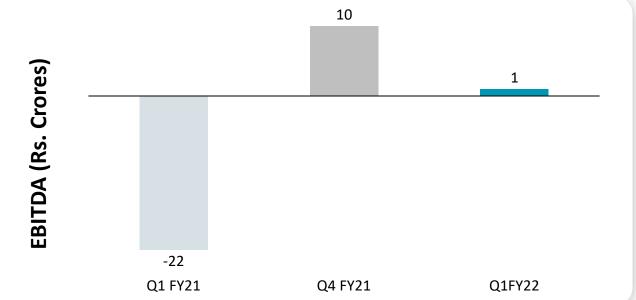
Key Highlights:

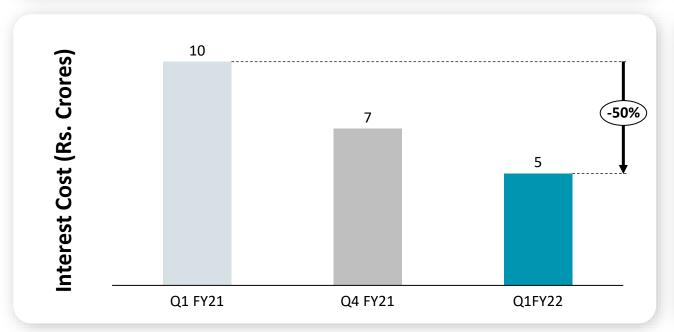
- ✓ Signed 200+ new contracts across KEA and SME's. Added 7 new franchisee and 42 GA's.
- ✓ Implementation Digital payment system on bookings, deliveries and Freight. More than 30% of cash collections are now coming through digital payment
- ✓ Headcount rationalization continues with GKEPL lower by another 153 employees QoQ (400 employees lower on YoY basis)
- ✓ Improving working capital: DSO days improved by 53 days YoY. Efforts to further improve the same by another 15-20 days.
- ✓ Continued deleveraging of debt by ~Rs 11 Crores in Q1FY22. Rationalization of interest costs by 10-60 bps. Post Kausar deal consolidated debt now at Rs 176 Crores

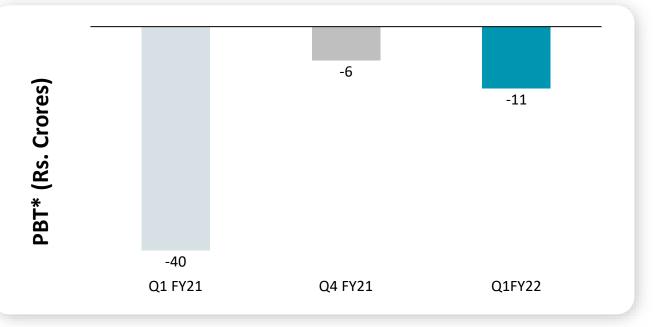
Consolidated Financial Performance (Adjusted)





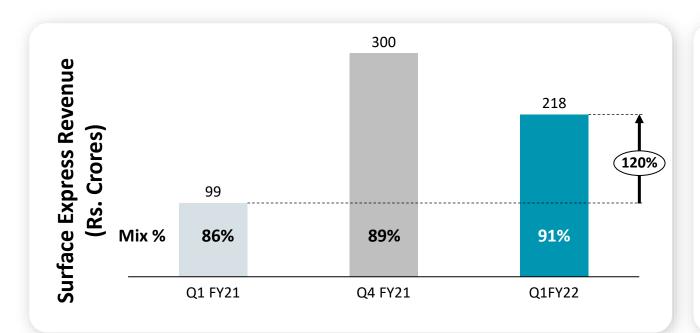


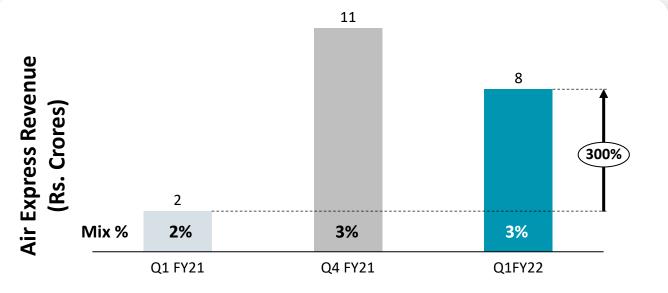


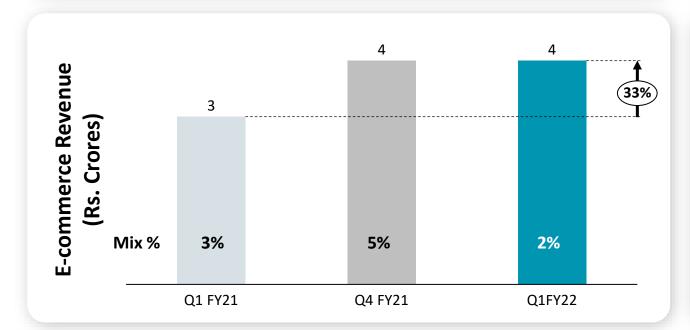


Segmental Performance







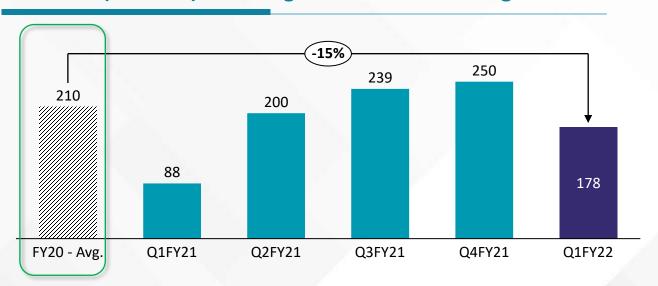




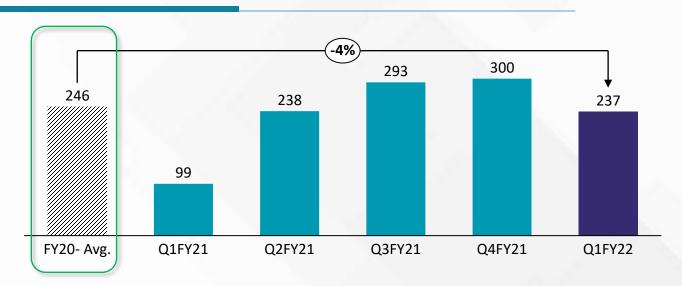
Express business – Key Highlights



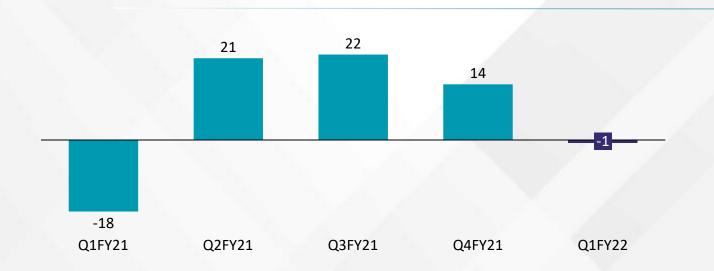
Volumes ('000 MT) 15% de-growth vs. FY20 average



Revenue (Rs. Crores) 4% de-growth vs. FY20 average



EBITDA (Rs. Crores)



No. of Employee (Consolidated)



Surface Express Distribution





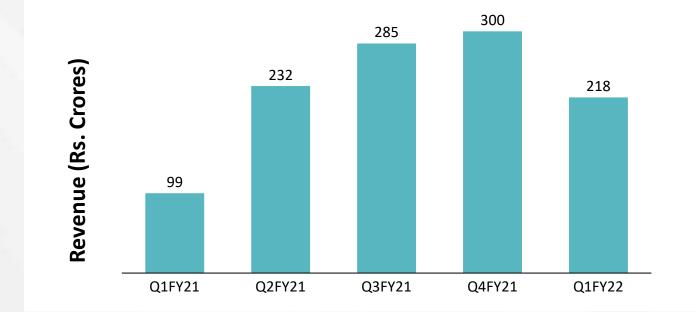
Complete range of Express Distribution Services



Multi-modal delivery to **99%** of Government of India approved pincodes



Provision to move **time-sensitive parcels**, **freight or special cargo**





Customised end-to-end logistics solutions



Unparalleled reach to over 99% of India's districts



State-of-the-art tracking services



Quick and trusted claim process



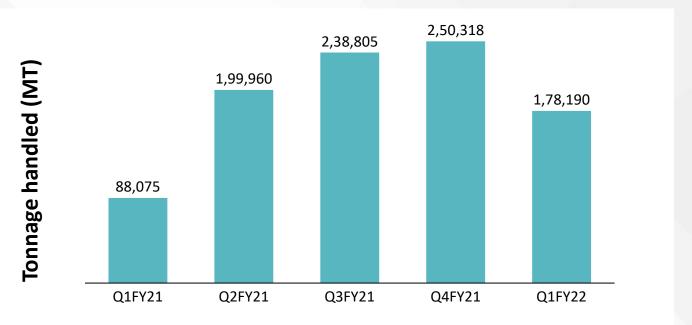
Over 5,000 trucks and rail services



Reverse logistics expertise



Guaranteed on-time deliveries



Air Express





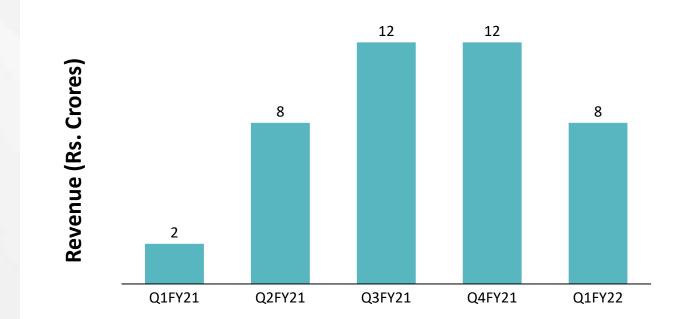
Customized Air Freight solutions and **Guaranteed air deliveries** across the country in Tier 1 and 2 cities



Direct connection to 34 commercial airports across the country ensuring **deliveries within 24 to 48 hours**



Truly end-to-end Air freight solutions





Direct connectivity to India's major commercial airports



Customized solutions for customer's requirement



Unmatched convenience – multiple cut-offs, late pickups. Next Day delivery

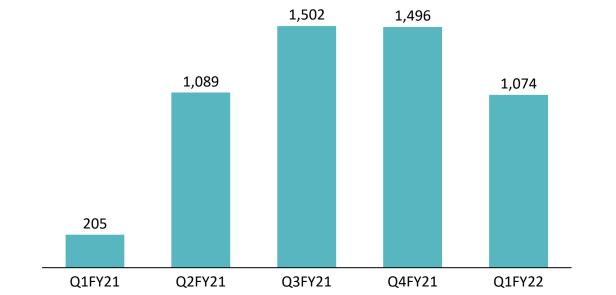


Trained staff for Dangerous Goods



Tie-up with India's Leading commercial airline





E-Commerce Logistics





One of the India's first **integrated e-Commerce logistics solutions** provider



Expertise in **last-mile** deliveries



Services to cover the needs of both, individuals and enterprises



Value-added service like COD, Card Payments and more



Return to origin and Return to vendor services



Order consolidation and one-ship services



API-enabled – Real-time tracking and update



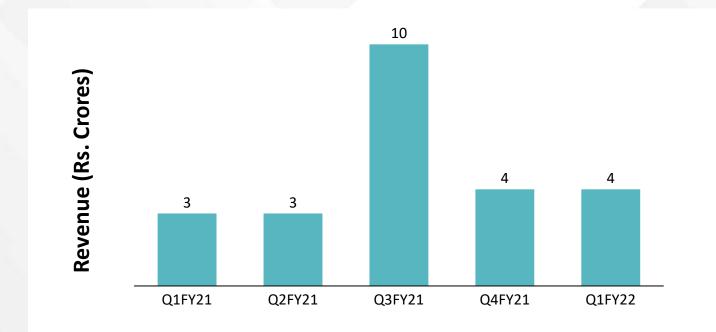
Fulfilment centers -Shared and dedicated

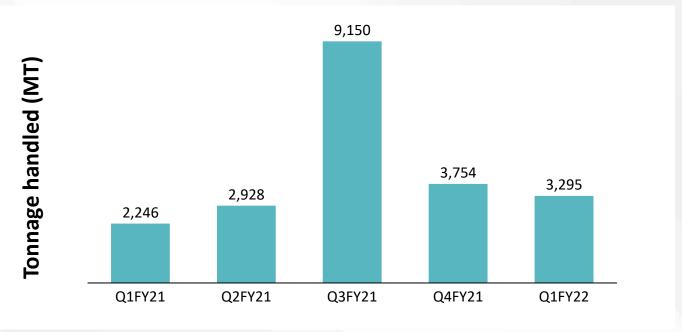


Unparalleled reach to over 19,800 pincodes



24x7 support





Supply Chain Management Solutions





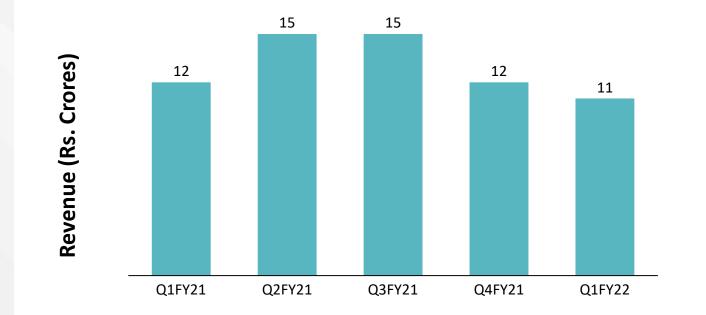
Seamless management of the customers' entire supply chain



Value-added Services for greater convenience for the customer



Strong infrastructure with support that offers: **Shop Floor** automation, Material Handling, tech enabled warehousing and Ranking & conveyor belts





Best-in-class Warehouse Management System



Integrated Warehousing and Distribution



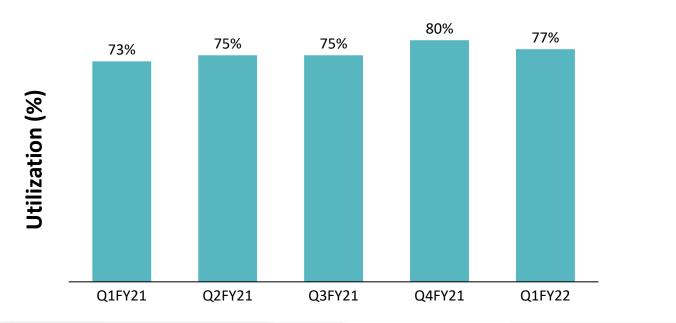
Option of order and inventory-based models



Inventory and purchase order management



Customized solutions for multiple industries



Debt Focused

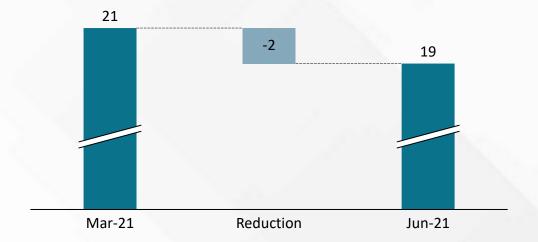


Average Cost of Funds





Debt Repayment (Rs. Crores)

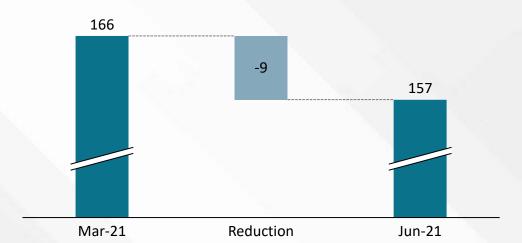


Average Cost of Funds





Debt Repayment (Rs. Crores)



Project Avvashya – Redefining Gati



Pillars of Transformation

Process

Result till date

Sales Acceleration

Accelerating Sales growth, especially in retail and KEA



- HOZO Workshops for sales acceleration kicked off; West / South / North zones completed (SME / KEA NBD)
- E-Commerce MoM growth of 89% driven by volumes increase from major ecom companies. Accelerated addition of new customers during the quarter

Operational Excellence

Building Capacity and becoming asset light



- Line Haul tool & process for vehicle selection and rate negotiation finalized and implemented
- Tool and process for franchisee commercial finalization & monetary support has been finalized and is being implemented for franchisee onboarding; 11 Franchisees finalized 5 approved

Technology & Processes

Setting digital strategy roadmap and critical decision on CRM



- Salesforce go live for sales and service modules including contact center by Oct 2021
- · Payment gateway for digitizing cash collections rolled out in last week of May
- Customer portal (website, mobile app) project to be taken up for implementation

Talent and Organization

Revised organization sizing, new structure, for key functions and talent infusion



- · Organization resizing target achieved within targeted period
- Selection and implementation of new HRMS DarwinBox for improved processes and efficiency in HR function

Overhead & Finance

Optimizing Fixed costs, budgeting processes and improved order-to-cash cycle control



- Chennai, Kolkata and Ahmedabad identified as the next locations for Solar panel implementation to be completed by Nov 2021
- Rationalization of distribution space 4 GDW locations finalized with cumulative reduction of INR 1.4 Cr.

Consolidated Profit & Loss



Particulars (Rs. Crores)	Q1FY22^	Q1FY21^	Y-o-Y	Q4FY21^	Q-o-Q	FY21^	FY20**	FY19**
Revenue from Operations	290	158		398		1,283	1,712	1,863
Other Income	1	5		2		10	13	16
Total Revenue	291	163	78.7%	400	-27.1%	1293	1,725	1,879
Direct Overheads	223	118		298		966	1,323	1,427
Gross Margin	69	45	53.8%	101	-32.1%	328	402	452
Gross Margin (%)	23.6%	27.4%		25.4%		25.3%	23.3%	24.1%
Employee Expenses	35	33		48		159	188	186
Other Expenses	32	34		44		134	164	156
EBITDA	1	-22	NM	10	-87.3%	35	50	110
EBITDA Margin (%)	0.4%	-13.5%		2.4%		2.7%	2.9%	5.9%
Depreciation	7	8		9		33	44	30
EBIT	-6	-30	NM	1	NM	1	6	80
Finance Cost	5	10		7		33	54	45
Pre-Exceptional PBT	-11	-40		-6		-31	-48	35
Exceptional Items*	13	-		173		205	0	0
Post Exceptional PBT	-24	-40	NM	-179	NM	-236	-48	35
Тах	-2	-8		-10		-7	36	12
Profit After Tax	-21	-32	NM	-169	NM	-229	-84	23

^{*}Exception item of Rs 13.05 Crores represents obligation towards the severance fees payable to subsidiary company "Gati Kausar India limited"

^{**} Reported; ^ - Adjusted

Consolidated Balance Sheet



ASSETS (Rs. Crores)	FY21*	FY20*	FY19*
Non-current assets	764	1,149	1,112
Property, Plant and Equipment	144	523	567
Capital work-in-progress	0	0	5
Right to Use	73	85	0
Intangible Assets	6	4	3
Intangible Assets Under Development	0	2	0
Goodwill	426	426	426
Financial Assets			
(i) Investments	0	0	2
(ii) Loans	5	6	12
Deferred Tax Assets(net)	24	6	4
Non Current tax assets (net)	83	96	71
Other non-current assets	3	3	22
Current assets	473	444	377
Inventories	4	10	12
Financial Assets			
(i) Investments	0	78	0
(ii) Trade receivables	195	205	239
(iii) Cash and cash equivalents	42	34	17
(iv) Bank balances other than (iii)	14	15	30
(v) Loans	20	21	12
(vi) Other Financial Assets	2	29	33
Other Current Assets	35	23	32
Assets held for sale	160	30	2
TOTAL	1,237	1,594	1,490

EQUITY AND LIABILITIES (Rs. Crores)	FY21*	FY20*	FY19*
EQUITY	610	847	846
Equity Share Capital	24	24	22
Other Equity	585	822	825
Non-Current Liabilities	98	175	184
Financial Liabilities			
(i) Borrowings	26	97	169
(ii) Other Financial Liabilities	0	1	7
(iii) Lease Liability	60	69	0
Provisions	11	8	8
Current liabilities	530	572	459
Financial Liabilities			
(i) Borrowings	145	154	114
(ii) Trade Payables	89	116	149
(iii) Lease Liability	11	10	0
(iv) Other Financial Liabilities	206	222	160
Other Current Liabilities	51	32	35
Provisions	4	2	2
Current tax liabilities (net)	23	36	0
TOTAL	1,237	1,594	1,490

* - Reported

Consolidated Cash Flow Statement



Cash Flow Statement for the year ended (Rs. Crores)	FY21*	FY20*	FY19*
PBT	-253	-48	35
Adjustments	298	108	67
Operating profit before working capital changes	45	59	103
Changes in working capital	12	-4	20
Cash generated from operations	57	55	122
Direct taxes paid (net of refund)	-8	-27	-24
Net Cash from Operating Activities	49	28	99
Net Cash from Investing Activities	135	-83	-42
Net Cash from Financing Activities	-173	71	-58
Net Change in cash and cash equivalents	10	16	-2
Opening Cash Balance	34	17	19
Closing Cash Balance	44	34	17

* - Reported

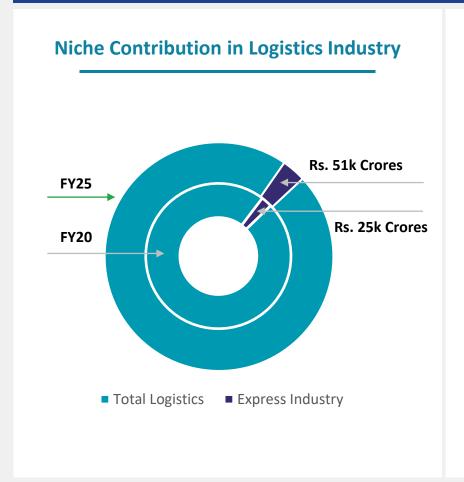
Industry with limitless opportunities

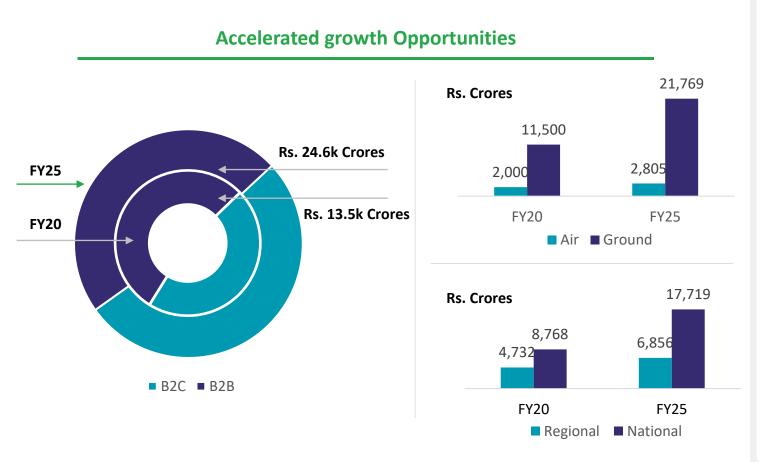
fastest growing segment in the industry



Surface + Air + Ecommerce + Contract Logistics

Total Available Market is ~Rs 52,500 Crores





Short Term
ACHIEVED

Medium Term Launchpad FY21

Long Term



Grow > Market + Improve margins based on Q4FY21

> Market Leadership Opportunity Potential

Management speak

Express contributes 2.5% (approx.) to Indian Logistics Sector. Logistics sector poised to grow 10-12% CAGR by 2025, mere 100 bps market share could double market opportunity for Express Industry

Market share gains in growing industry

National players would grow at a faster pace of ~20% CAGR compared to regional players. Exciting growth in B2C segment however profitable growth remain would remain key focus

Integrated service offerings





Global Presence Local Network Leadership*

Integrated Solutions

Providing **integrated Solutions** across Entire Value
Chain

Basket of Offerings

Provide **Basket of offerings** to existing clients thus increase our wallet share

Increased Reach

in domestic as well internationally with the help of established network of Allcargo

Cost Side benefits

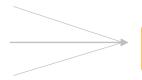
Merging departments across
Allcargo and Gati enables
cost saving synergies

Now GATI with Allcargo can offer end to end value chain services in a single rate/contract





















Consumer/ Retailer

Ports

Allcargo ICD/CFS

Hubs

Hubs

Branches

Poised for Growth through Transformation

foundation for sustainable growth





Key Focus Areas: Reduction in subsidiaries, addressing contingent liabilities, sale of non-core assets

Target: Asset light model focusing on express and ecommerce

Reduction in Debt

Key Focus Areas: Reduction of debt through proceeds from sale of noncore assets. Interest rate rationalization.

Target: Interest savings resulting higher PAT margin and improved RoCE

Profitability

Key Focus Areas: Transformation program rigorously targeting fixed & variable costs. Attain industry level margins.

Target: Market share growth, cost optimization and attain industry level margins. RoCE benchmarking



Digital

Key Focus Areas: Enhance customer experience. Data driven decision making.

Target: Customer delight, ease of doing business.

Governance

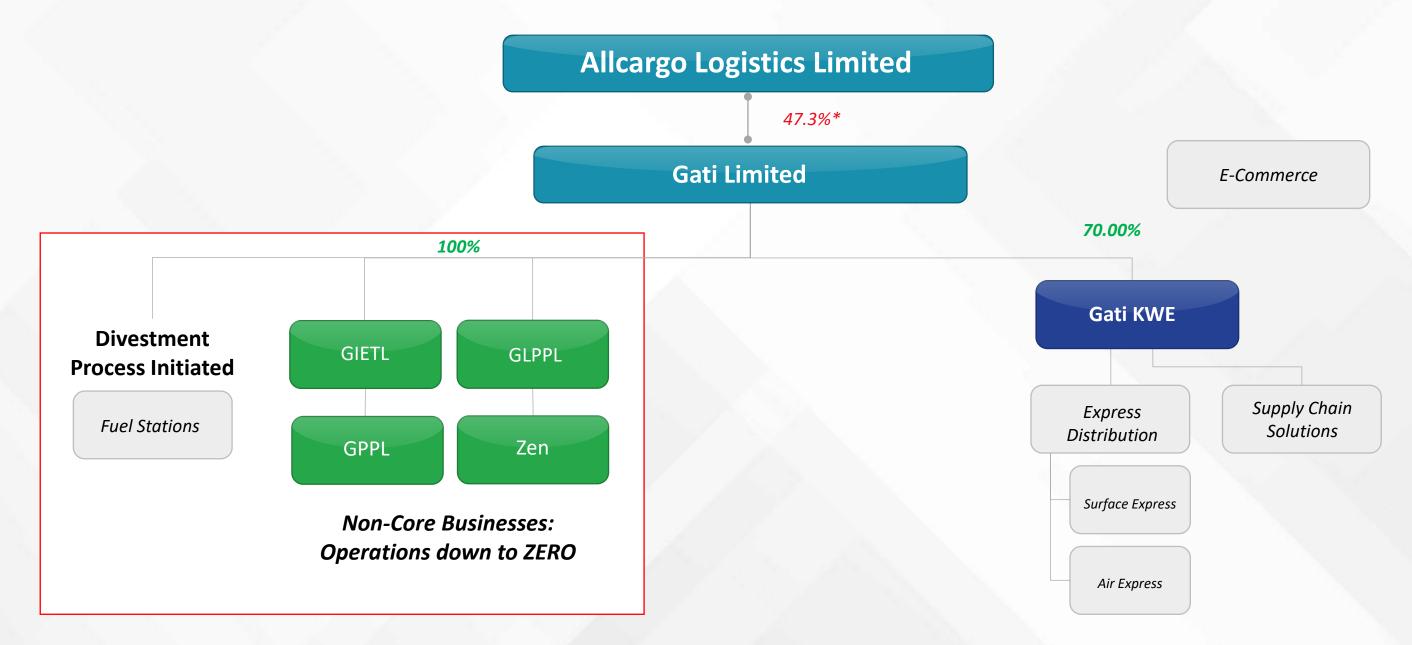
Key Focus Areas: Strengthen Internal governance through processes and people.

Target: Attracting & retaining top talent enabling best practices



Re-alignment of Corporate Structure





GIETL: Gati Import Export Trading Ltd | GLPPL: Gati Logistics Parks Pvt. Ltd | Zen Cargo: Zen Cargo Mover Pvt. Ltd | GPPL: Gati Projects Pvt. Ltd.

Opportunities & Aspirations



ulars	Opportunities	
CAGR	Higher Revenue CAGR through various initiatives	
argin	Enhance margins through increased productivity	
AGR	Duite Coat Outiningtion	
argin	Drive Cost Optimization	
GR	Asset light, low debt strategy would lead to	
gin	higher EBITDA to PAT conversion	
%)	Capital Efficiencies through higher profitability	
6)		



Focus to gain new customers and increase our wallet share

Be the preferred Logistics partner

Transformation Program

constantly innovate and achieve revenue enhancement with cost efficiencies

Synergies with Allcargo

Provide integrated end-to-end logistics solutions to customers

Higher Growth in Surface Express Logistics

Attain formidable position in the fastest growing segment of the logistics pie, maximizing stakeholder wealth



The growth stage is typically characterized by a strong growth in sales and profits, and restructuring of Balance sheet will benefit the company at large and reap fruits of market share gain

Thank You







CIN: L63011TG1995PLC020121 Mr. Ankit Panchmatia – Investor Relations ankit.panchmatia@allcargologistics.com +91 99870 71049

www.gati.com | www.gatikwe.com



CIN: U74140MH2010PTC204285 Mr. Jigar Kavaiya / Mr. Vinit Vora jigar.kavaiya@sgapl.net / vinit.vora@sgapl.net +91 9920602034 / +91 9819068322

www.sgapl.net