

CIN - L29130HR1986PLC081555

Corporate Office: Millennium Plaza, Tower-B, Sushant Lok-1, Sector-27, Gurugram -122009,

Haryana, INDIA Tel.: +91(124) 4715100 E-mail: secretarial@thehitechgears.com

February 15, 2024

The Manager,
Listing Department,
National Stock Exchange of India Limited,
"Exchange Plaza", C-1, Block – G
Bandra – Kurla Complex,
Bandra (E), Mumbai – 400051,
Symbol: HITECHGEAR

The Manager, Listing Department, BSE Limited Phiroze Jeejeebhoy Towers, Dalal Street, Fort, Mumbai – 400001, Scrip Code: 522073

Subject: <u>Intimation pursuant to Regulation 30 of SEBI (Listing Obligations and Disclosure Requirements) Regulations, 2015 - Earnings Presentation</u>

Dear Sir/Ma'am,

Pursuant to Regulation 30 of SEBI (Listing Obligations and Disclosure Requirements) Regulations, 2015, we are enclosing herewith, the earnings presentation of Company for the 3rd Quarter & Nine months ended December 31,2023 of Financial Year 2023-24.

The above information is received on February 15, 2024 at 09:52 A.M. (IST).

You are kindly requested to take the above information on record and oblige.

Thanking You,

Yours Faithfully, For The Hi-Tech Gears Limited

Naveen Jain Company Secretary & Compliance Officer M. No: A15237

Encl: as above





EARNING PRESENTATION Q3/9M-FY24























- The Hi-Tech Gears Ltd. (THGL) was incorporated in 1986 and has grown to be an auto component manufacturer of high repute, supplying engine and transmission components to diverse marquee customers across the globe.
- The company is led by a highly experienced and professional team and governed by a strong Board of Directors, including eight independent directors of eminent industry leaders.
- It 5 state-of-the-art manufacturing plants across the world, with 3 plants in India and 1 each in Canada and USA.
- The product portfolio of the company comprises best-in-class precision gears, shafts, transmission components, and engine components catering to diverse segments of Two Wheeler, Passenger Vehicles, Commercial Vehicles, and Agri and Off-Road vehicles.
- THGL are key strategic suppliers to various OEMs in the automotive industry, specializing in producing components that meet the highest quality standards in the industry.

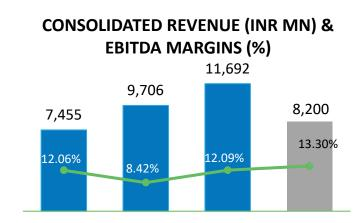
The Hi-Tech Gears Vision

"Be A Global Footprint Company and A Benchmark For World Class Manufacturing Systems"

The Hi-Tech Gears Mission

We will be the preferred partner in delivering engineering products and design solutions through lean philosophy with a focus on:

- Building a customer centric organization
- Rapid development of products and innovative solutions
- Ensuring cost effectiveness
- Developing competent and committed people

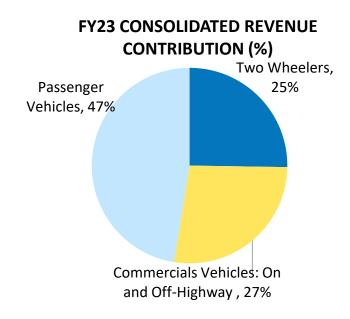


FY23

9M-FY24

FY22

FY21







One of the **leading manufacturers** of critical high-precision gears, shafts and Transmission components



One of the very few component manufacturers catering to diverse segments of automobiles and engines



Strategically located state-of-theart manufacturing facilities in India, Canada and USA



Long-standing strong relationships with customers and suppliers



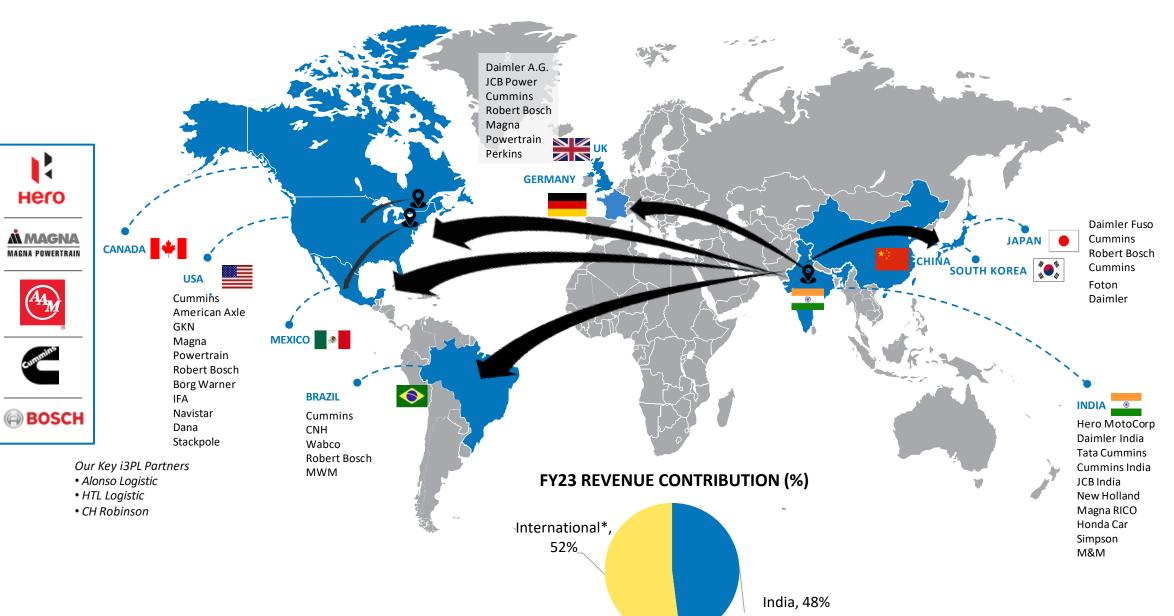
Operational excellence drive through 'Lean' manufacturing principles and TPM practices



Entrepreneurial, Empowered, loyal & committed team

GLOBAL FOOTPRINT AND MARQUEE CUSTOMERS





* Exports + North America Sub

DIVERSIFIED BUSINESS PRESENCE



TWO-WHEELER







MEDIUM & HEAVY COMMERCIAL VEHICLES

DAIMLER









PASSENGER CARS















AGRI, ENGINES AND OFF-HIGHWAY







PLANTS ACROSS INDIA AND NORTH AMERICA





















Plant-I, Bhiwadi

Plant-II, Manesar

Plant-III, Bhiwadi

Plant-I, Guelph, Canada

Plant-II, Emporium USA

Est. 1986

Est. 2005

Est. 2011

Acquired 2017

Acquired 2017

DUAL SHORE PRESENCE

















PROCESS INFRASTRUCTURE



Forging

- Hot Forging
- Warm Forging
- Cold Forging
- Cold Extrusion
- Coining



Machining

- CNC Turning
- Gear Cutting (Wet & Dry Hobbing / Broaching / Shaping / Shaving)
- Spline Rolling
- Auto Shaft straightening
- Deep Hole Drilling etc.

Heat Treatment

- Normalizing
- Case Carburizing,
- · Carbo-nitriding,
- Nitro Carburizing,
- Induction Hardening
- Nitriding
- Tempering etc.
- Shot Blasting/ Shot Peening





Finishing

- Gear Grinder
- · Honing,
- · Gear Honing,
- · Hard Turning,
- Grinding, etc.



Tool Room & Die Manufacturing

• Vertical Machining Center EDM.



Assembly

- Shaft with cone assy
- Steering linkage assy
- 2W Main & Counter shaft assy
- Anti-backlash Gear assy
- Gears with bush/pin assy
- Driveline shafts with slinger assy





THRUST ON EV AND NEW TECHNOLOGIES



Electric Vehicle Components

EV-Differential Assembly – EV deliver higher torque and power curve with fewer gear with higher rotational speed.

THGL Initiatives:

TW: Gear Component Final Assembly & Counter Assembly and

Gear Drive

PC: Helical Gear Components























Advance Technology Components


Automatic Transmission Gear – Single speed transmission consist of single reduction gear, reverted gear or a compound gear train works on principle of reduction of RPM and increasing torque

THGL Initiatives:

Engineering Capability are being enhanced to design and manufacture advance technology components and Gear Box











FINANCIAL OVERVIEW



Q3/9M-FY24 FINANCIAL HIGHLIGHTS



Q3-FY24 Consolidated Highlights

INR 2,729 Mn Operational Income	INR 408 Mn EBITDA	INR 149 Mn Net Profit
-1.6% YoY*	+7.9% YoY	+473% YoY
INR 7.93	14.95%	5.46%
Diluted EPS	EBITDA Margins	PAT Margins

9M-FY24 Consolidated Highlights

INR 8,200 Mn Operational Income	INR 1,091 Mn EBITDA	INR 964 Mn ** Net Profit
-7.1% YoY	+0.9% YoY	+1,383% YoY
INR 51.29	13.30%	11.76%
Diluted EPS	EBITDA Margins	PAT Margins
stor * Vosus on Vosus Cusruth		

Q3-FY24 Standalone Highlights

INR 1,936 Mn	INR 288 Mn	INR 127 Mn
Operational Income	EBITDA	Net Profit
+5.3% YoY	+5.5% YoY	+5.8% YoY
INR 6.74	14.88%	6.56%
Diluted EPS	EBITDA Margins	PAT Margins

9M-FY24 Standalone Highlights

INR 5,770 Mn	INR 780 Mn	INR 331 Mn
Operational Income	EBITDA	Net Profit
-2.7% YoY	-7.6% YoY	-11.7% YoY
INR 17.58 Diluted EPS	13.52% EBITDA Margins	5.74% PAT Margins

Note: * Year on Year Growth

^{**} Higher Net Profit due to one time income of INR 770 Mn in the overseas subsidiary in Q2 FY24

Q3-FY24 OPERATIONAL HIGHLIGHTS



- Standalone India business revenues increased YoY on account of higher take-off in Commercial Vehicle and Two-Wheeler customers.
- Standalone India business profitability has improved compared to pervious year and last quarter on account of reduction in fixed costs, decrease in export costs and control of overheads
- North American business revenues declined due to lower offtake by one of the customers.
- Despite low sales, profitability improved significantly in the Overseas operations on account of:
 - Productivity improvements through automation, layout changes and reduction in head count resulting in lower break-even
 - Internal efficiency improvements on power costs, repair and maintenance expenses, rejection, insurance cost, consumables and tools
- Consolidated revenue share of Two-Wheeler (TW) was ~ 27%; Commercial Vehicle (CV), Agriculture and Off-road was ~ 31% and Passenger Car (PC) was ~ 41%.
- As on 31st December 2023, the company has reduced its long-term debt further, and the Net Debt to Equity ratio stood at 0.37x versus 0.99x as on 31st March 2023.
- The company is focused on improving asset utilizations through targeted selling of existing capacities.



New business won ~ ₹ 1,754 Mn annualized

Current Customer ₹ 1,081 Mn

EV Business **₹ 360 Mn**

New Customer ₹ 673 Mn

ICE Business ₹ 1,394 Mn

9M-FY24

New business won ~ ₹ 509 Mn annualized

Current Customer ₹ 187 Mn

New Customer ₹ 322 Mn

Entry into Indian Passenger Car customers





QUARTERLY CONSOLIDATED FINANCIAL PERFORMANCE THE HI-TECH GEARS



PARTICULARS (INR MN)	Q3-FY24	Q3-FY23	Y-O-Y	Q2-FY24	Q-0-Q
Operational Revenue	2,729	2,772	(1.6)%	2,836	(3.8)%
Total Expenses	2,321	2,394	(3.0)%	2,485	(6.6)%
EBITDA	408	378	7.9%	351	16.2%
EBITDA Margin (%)	14.95%	13.64%	131 Bps	12.38%	257 Bps
Depreciation and amortisation	149	237	(37.1)%	150	(0.7)%
Finance costs	82	85	(3.5)%	139	(41.0)%
Other Income	22	22	0.0%	13	69.2%
PBT before exceptional items	199	78	NA	75	NA
Exceptional Items	(2)	-	NA	772	NA
PBT	197	78	NA	847	(76.7)%
Tax Expense	48	52	(7.7)%	125	(61.6)%
PAT	149	26	NA	722	(79.4)%
PAT Margin (%)	5.46%	0.94%	452 Bps	25.46%	NA
Other Comprehensive Income	20	16	25.0%	12	66.7%
Total Comprehensive Income	169	42	NA	734	(77.0)%
Diluted EPS	7.93	1.37	NA	38.38	NA

QUARTERLY STANDALONE FINANCIAL PERFORMANCE THE HI-TECH GEARS



PARTICULARS (INR MN)	Q3-FY24	Q3-FY23	Y-O-Y	Q2-FY24	Q-0-Q
Operational Revenue	1,936	1,839	5.3%	2,033	(4.8)%
Total Expenses	1,648	1,566	5.2%	1,778	(7.3)%
EBITDA	288	273	5.5%	255	12.9%
EBITDA Margin (%)	14.88%	14.85%	3 Bps	12.54%	234 Bps
Depreciation and amortisation	79	77	2.6%	80	(1.3)%
Finance costs	50	43	16.3%	47	6.4%
Other Income	17	20	(15.0)%	10	70.0%
РВТ	176	173	1.7%	138	27.5%
Tax Expense	49	53	(7.5)%	37	32.4%
PAT	127	120	5.8%	101	25.7%
PAT Margin (%)	6.56%	6.53%	3 Bps	4.97%	159 Bps
Other Comprehensive Income	(4)	(17)	76.5%	0	NA
Total Comprehensive Income	123	103	19.4%	101	21.8%
Diluted EPS	6.74	6.38	5.6%	5.35	26.0%

YTD CONSOLIDATED FINANCIAL PERFORMANCE



PARTICULARS (INR MN)	9M-FY24	9M-FY23	Y-O-Y
Operational Revenue	8,200	8,827	(7.1)%
Total Expenses	7,109	7,746	(8.2)%
EBITDA	1,091	1,081	0.9%
EBITDA Margin (%)	13.30%	12.25%	105 Bps
Depreciation and amortisation	449	670	(33.0)%
Finance costs	311	244	27.5%
Other Income	66	70	(5.7)%
PBT before exceptional items	397	237	67.5%
Exceptional Items	770	-	NA
PBT	1,167	237	NA
Tax Expense	203	172	18.0%
PAT	964	65	NA
PAT Margin (%)	11.76%	0.74%	NA
Other Comprehensive Income	51	34	50.0%
Total Comprehensive Income	1,015	99	NA
Diluted EPS	51.29	3.45	NA

YTD STANDALONE FINANCIAL PERFORMANCE



PARTICULARS (INR MN)	9M-FY24	9M-FY23	Y-O-Y
Operational Revenue	5,770	5,933	(2.7)%
Total Expenses	4,990	5,088	(1.9)%
EBITDA	780	845	(7.7)%
EBITDA Margin (%)	13.52%	14.24%	(72) Bps
Depreciation and amortisation	239	232	3.0%
Finance costs	145	127	14.2%
Other Income	55	71	(22.5)%
РВТ	451	557	(19.0)%
Tax Expense	120	181	(33.7)%
PAT	331	376	(12.0)%
PAT Margin (%)	5.74%	6.34%	(60) Bps
Other Comprehensive Income	(4)	(1)	NA
Total Comprehensive Income	327	375	(12.3)%
Diluted EPS	17.58	20.00	(12.1)%

HISTORICAL CONSOLIDATED INCOME STATEMENT



Particulars (INR Mn)	FY21	FY22	FY23	9M-FY24
Revenue from Operations	7,455	9,706	11,692	8,200
Expenses	6,556	8,889	10,278	7,109
EBITDA	899	817	1,414	1,091
EBITDA Margins (%)	12.06%	8.42%	12.09%	13.30%
Depreciation and amortisation	431	523	822	449
Finance costs	233	264	332	311
Other Income	105	79	79	66
PBT before exceptional items	340	109	339	397
Exceptional Items	-	-	-	770
Profit before tax	340	109	339	1,167
Tax expense	52	120	108	203
PAT	288	(11)	231	964
PAT Margins (%)	3.86%	NA	1.98%	11.76%
Other Comprehensive income	157	149	30	51
Total Comprehensive income	445	138	261	1,015
Diluted EPS (INR)	15.34	(0.59)	12.30	51.29

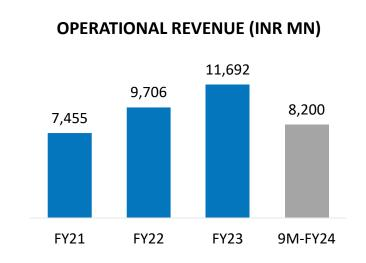
HISTORICAL STANDALONE INCOME STATEMENT

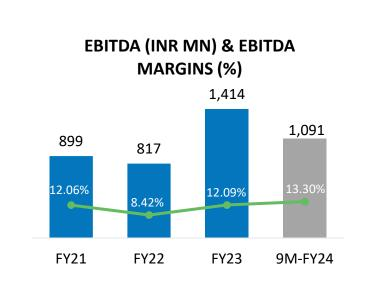


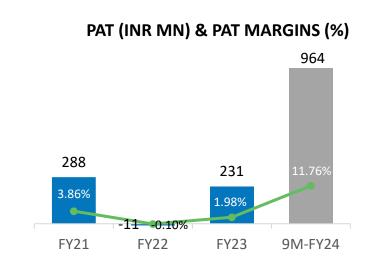
PARTICULARS (INR MN)	FY21	FY22	FY23	9M-FY24
Revenue from Operations	5,224	6,446	7,818	5,770
Expenses	4,400	5,497	6,725	4,990
EBITDA	824	949	1,093	780
EBITDA Margins (%)	15.77%	14.72%	13.98%	13.52%
Depreciation and amortisation	252	304	316	239
Finance costs	179	179	171	145
Other Income	103	71	88	55
Profit before tax	496	537	694	451
Tax expense	123	152	191	120
PAT	373	385	503	331
PAT Margins (%)	7.14%	5.97%	6.43%	5.74%
Other Comprehensive income	38	68	4	(4)
Total Comprehensive income	411	453	507	327
Diluted EPS (INR)	19.87	20.52	26.79	17.58

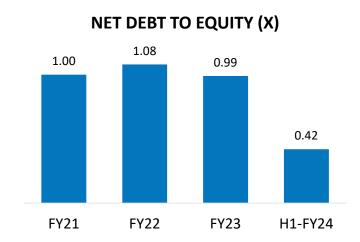
HISTORICAL CONSOLIDATED FINANCIAL HIGHLIGHTS

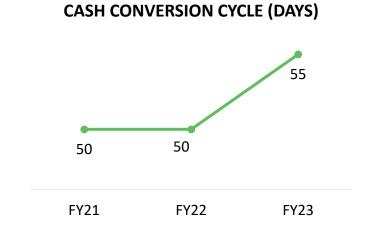


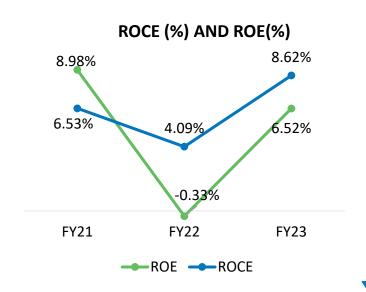






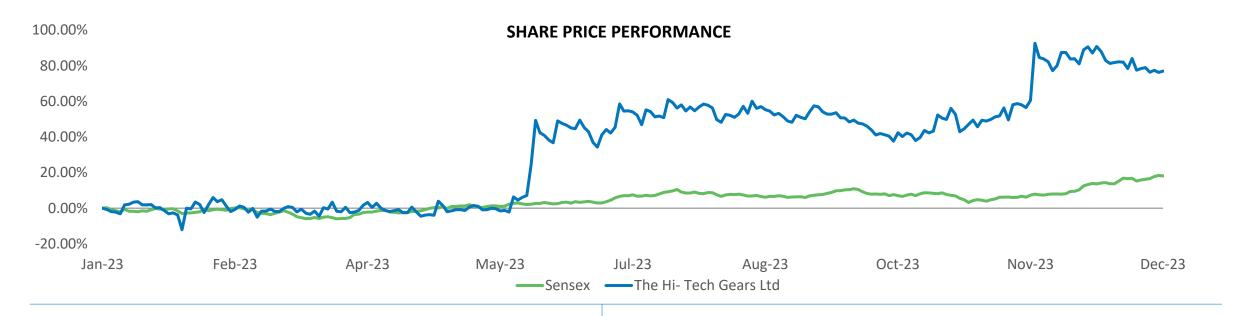






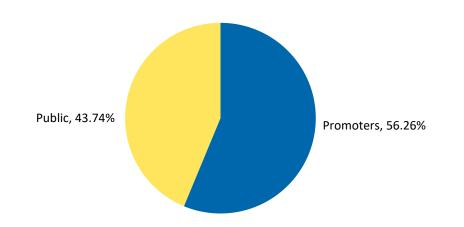
CAPITAL MARKET INFORMATION





MARKET DATA (INR) AS ON 31 st December, 2023		
Face Value	10.0	
СМР	457.00	
52 Week H/L	518.3/226.1	
Market Cap (INR Mn)	8576.97	
Shares O/S (Mn)	18.77	
Avg. Volume ('000) 37.25		

SHAREHOLDING PATTERN AS ON 31ST DECEMBER, 2023



DISCLAIMER



The Hi Tech Gears Limited Disclaimer:

No representation or warranty, express or implied, is made as to, and no reliance should be placed on, the fairness, accuracy, completeness or correctness of the information or opinions contained in this presentation. Such information and opinions are in all events not current after the date of this presentation. Certain statements made in this presentation may not be based on historical information or facts and may be "forward looking statements" based on the currently held beliefs and assumptions of the management of The Hi-Tech Gears Limited (hereinafter referred to as "Company"), which are expressed in good faith and in their opinion reasonable, including those relating to the Company's general business plans and strategy, its future financial condition and growth prospects and future developments in its industry and its competitive and regulatory environment.

Forward-looking statements involve known and unknown risks, uncertainties and other factors, which may cause the actual results, financial condition, performance or achievements of the Company or industry results to differ materially from the results, financial condition, performance or achievements expressed or implied by such forward-looking statements, including future changes or developments in the Company's business, its competitive environment and political, economic, legal and social conditions. Further, past performance is not necessarily indicative of future results. Given these risks, uncertainties and other factors, viewers of this presentation are cautioned not to place undue reliance on these forward-looking statements. The Company disclaims any obligation to update these forward-looking statements to reflect future events or developments.

This presentation is for general information purposes only, without regard to any specific objectives, financial situations or informational needs of any particular person. This presentation does not constitute an offer or invitation to purchase or subscribe for any securities in any jurisdiction, including the United States. No part of it should form the basis of or be relied upon in connection with any investment decision or any contract or commitment to purchase or subscribe for any securities. This presentation is confidential and may not be copied or disseminated, in whole or in part, and in any manner.

Valorem Advisors Disclaimer:

Valorem Advisors is an Independent Investor Relations Management Service company. This Presentation has been prepared by Valorem Advisors based on information and data which the Company considers reliable, but Valorem Advisors and the Company makes no representation or warranty, express or implied, whatsoever, and no reliance shall be placed on, the truth, accuracy, completeness, fairness and reasonableness of the contents of this Presentation. This Presentation may not be all inclusive and may not contain all of the information that you may consider material. Any liability in respect of the contents of, or any omission from, this Presentation is expressly excluded. Valorem Advisors also hereby certifies that the directors or employees of Valorem Advisors do not own any stock in personal or company capacity of the Company under review.

For further details, please feel free to contact our Investor Relations Representatives:



Mr. Anuj Sonpal Valorem Advisors

Tel: +91-22-4903-9500

Email: hitech@valoremadvisors.com



The Hi-Tech Gears Limited Internal Investor Relations Team

Email: investor.relations@thehitechgears.com



THANK YOU

