

REGISTERED OFFICE

GRANULES INDIA LTD., 2nd Floor, 3rd Block, My Home Hub, Madhapur, Hyderabad - 500 081, Telangana, India. Tel: +91 40 69043500, Fax: +91 40 23115145, mail@granulesindia.com, www.granulesindia.com CIN: L24110TG1991PLC012471

Date: January 23, 2024

To, National Stock Exchange of India Limited BSE Limited Symbol: NSE: GRANULES: BSE: 532482

Dear Sir,

Sub: Presentation to the Analysts/Investors

We refer to the unaudited financial results for the third quarter and nine months ended on December 31, 2023, submitted to you today i.e., on January 23, 2024. We are now enclosing the presentation in this regard to the Analysts/Investors.

This is pursuant to Regulation 30 of the SEBI (Listing Obligations and Disclosure Requirements) Regulations, 2015.

Kindly take the above information on record.

For GRANULES INDIA LIMITED CHAITANYA TUMMALA CHAITANYA TUMMALA CHAITANYA TUMMALA COMPANY SECRETARY & COMPLIANCE OFFICER



Granules India Limited

Earnings Presentation Q3FY24



Transforming Healthcare through Innovation and Sustainability

Safe harbour

The Presentation is to provide the general background information about the Company's activities as at the date of the Presentation. The information contained herein is for general information purposes only and based on estimates and should not be considered as a recommendation that any investor should subscribe / purchase the company shares. The Company makes no representation or warranty, express or implied, as to, and does not accept any responsibility or liability with respect to, the fairness, accuracy, completeness or correctness of any information contained herein.

This presentation may include certain "forward looking statements". These statements are based on current expectations, forecasts and assumptions that are subject to risks and uncertainties which could cause actual outcomes and results to differ materially from these statements. Important factors that could cause actual results to differ materially from our expectations include, amongst others general economic and business conditions in India, ability to successfully implement our strategy, our research and development efforts, our growth and expansion plans and technological changes, changes in the value of the Rupee and other currencies, changes in the Indian and international interest rates, change in laws and regulations that apply to the Indian and global pharmaceuticals industries, increasing competition, changes in political conditions in India or any other country and changes in the foreign exchange control regulations in India. Neither the company, nor its directors and any of the affiliates or employee have any obligation to update or otherwise revise any forward-looking statements. The readers may use their own judgment and are advised to make their own calculations before deciding on any matter based on the information given herein.

No part of this presentation may be reproduced, quoted or circulated without prior written approval from Granules India Limited.

Key Business Updates

Performance	 Strong performance in the quarter which is reflected in the improved EBITDA margin US formulations volumes have grown, led by both existing and new products LATAM business has shown some recovery as compared to the previous quarter
Product Approvals	 ANDA Approval for Sildenafil PFOS ANDA Approval for Pantoprazole DR Capsules ANDA Approval for Esomeprazole Magnesium DR Capsules
Capacity and Capability building	 Inaugurated the pilot plant at Granules Life Sciences R&D spend momentum continued this quarter as well with focused spend on certain new product developments



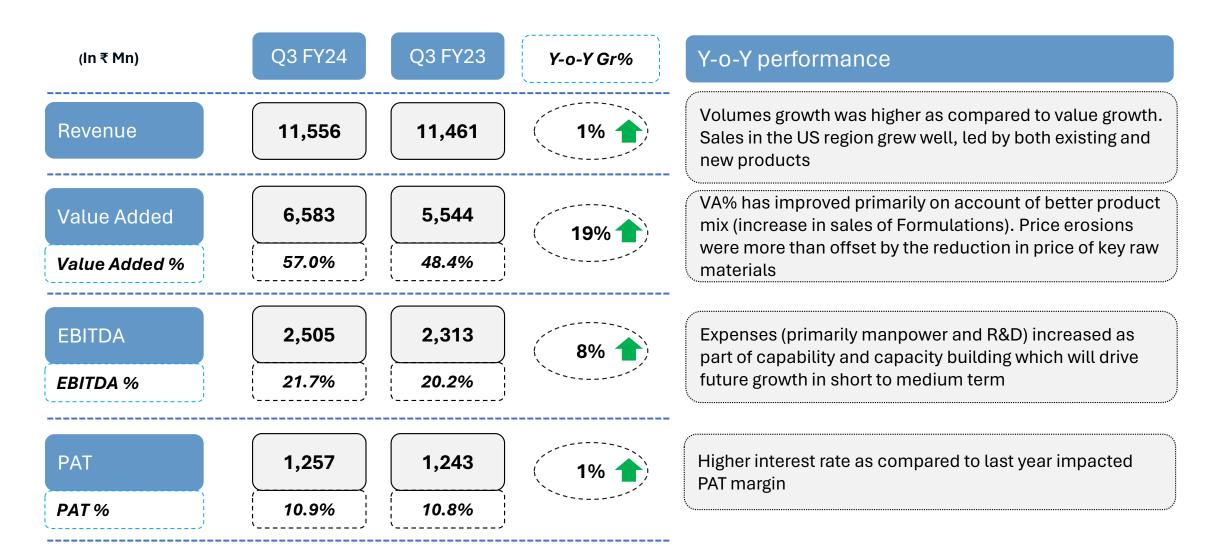
Commitment towards Net Zero

Medicine with *near Net Zero* Carbon footprint

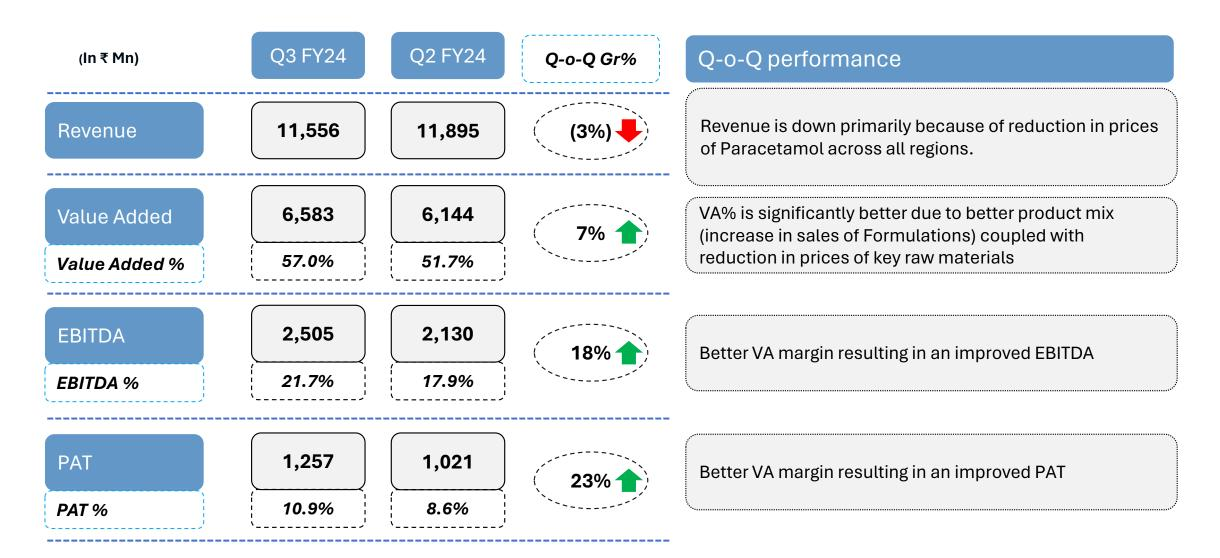


- Identified and finalized two sites at Vizag (12 Acres) and at Kakinada (100 Acres)
- Phase I at Vizag:
 - DCDA pilot plant Projected completion: Q4 FY24
 - PAP Projected completion: End of FY25
- Phase II at Kakinada: Project work expected to start in Kakinada in FY 25.
- Ongoing collaboration with multiple partners on technological know-how for molecules envisaged under CZRO for Kakinada.

Q3FY24: Y-o-Y performance highlights – P&L

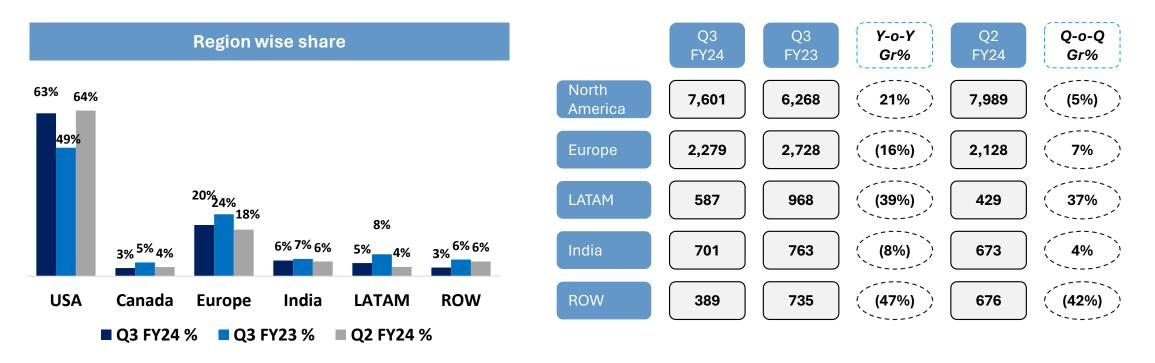


Q3FY24: Q-o-Q performance highlights – P&L



Q3FY24: Revenue split by market

(In ₹ Mn)



- Significant Volume growth in North America YoY, partially offset by price erosion
- > Paracetamol Price erosion in Europe leading to the decline in sales YoY
- > Volume decline continued in Latin America YoY, primarily on account of inventory correction by customers in these regions

Q3FY24: Revenue split by division

Q3 FY24 %

Y-0-Y Q-0-Q Q3 Q3 Q2 **Division wise share** FY23 FY24 FY24 Gr% Gr% 66% 62% (27%) API 2,212 4,106 (46%) 3,021 46% 36% 2,130 (21%) 1,457 PFI 1,686 16% 25% 19% 19% 15% 12% 5,224 47% 7,417 7,658 3% FD API PFI FD Q3 FY23 %

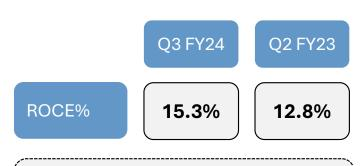
> Y-o-Y decline in API segment was led primarily by reduction in Paracetamol prices which were reduced in-line with the reduction in the key raw material prices (no impact on margins)

- Share of PFI business has reduced y-o-y as more customers are converting into FD from PFI, coupled with correction in \geq inventories in the LATAM markets
- FD volumes increased significantly in the US across all major products especially controlled substances \geq

Q2 FY24 %

(In ₹ Mn)

Q3FY24: Cashflow metrics and Ratios



ROCE% improved QoQ because of improvement in EBIT due to increase in better product mix.

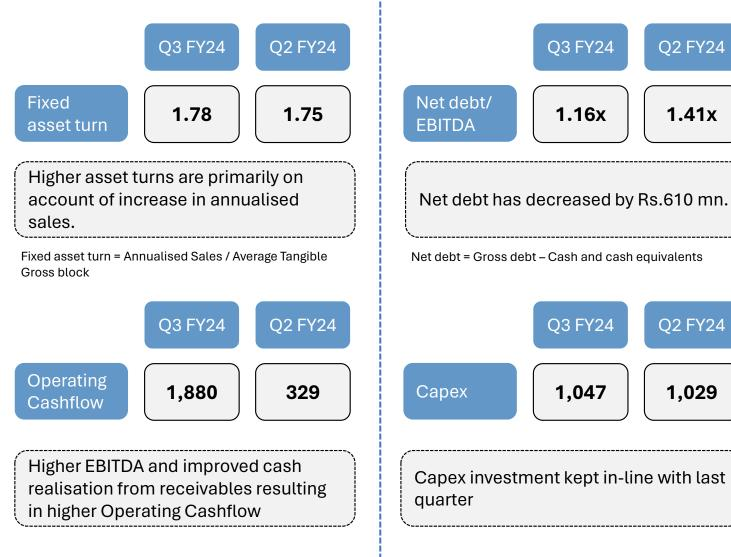
ROCE = Annualised EBIT / Average capital employed Capital employed = Equity + Total Borrowings + LT liabilities - Cash

O3 FY24 O2 FY24 CCC 162 162

Maintained similar CCC as compared to the previous quarter.

CCC = DIO + DSO - DPO

DIO and DPO are calculated using Material Cost consumed and DSO is calculated using Sales



(In ₹ Mn)

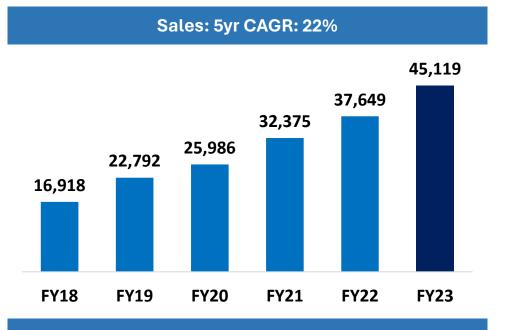
1.41x

ex	1,047	1,029
	Q3 FY24	Q2 FY24

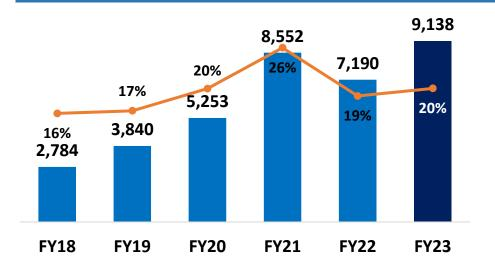
Capex investment kept in-line with last

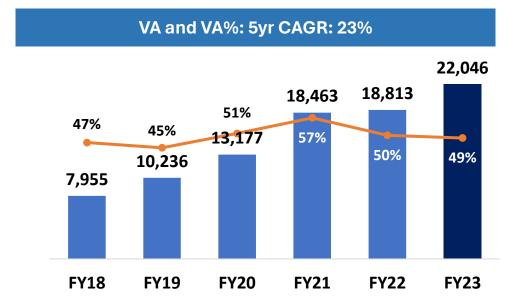
Last 5 years performance: Sales and profitability

(In ₹ Mn)

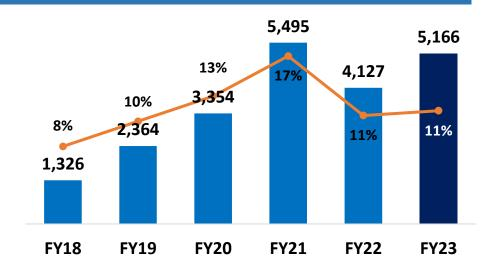


EBITDA and EBITDA%: 5yr CAGR: 27%





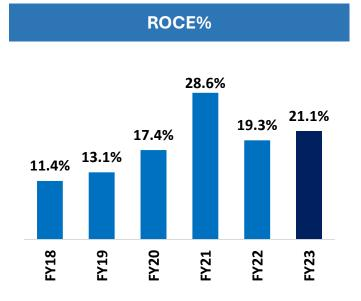
PAT and PAT%: 5yr CAGR: 31%



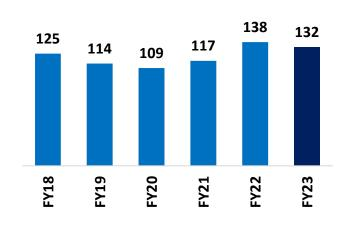
10

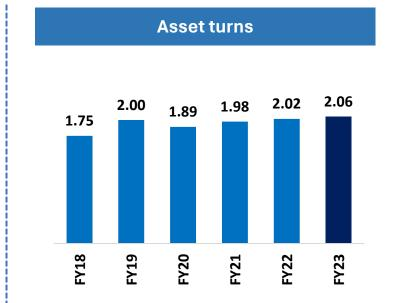
Last 5 years performance: Cashflow and ratios

(In ₹ Mn)

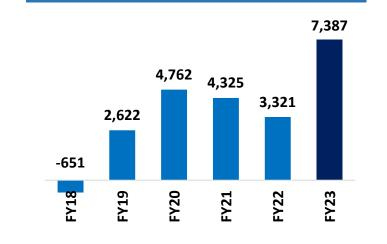


Cash to Cash cycle

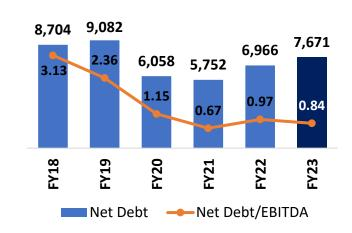


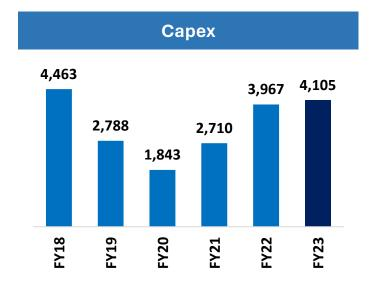


Operating Cash flow



Net debt and Net debt/EBITDA

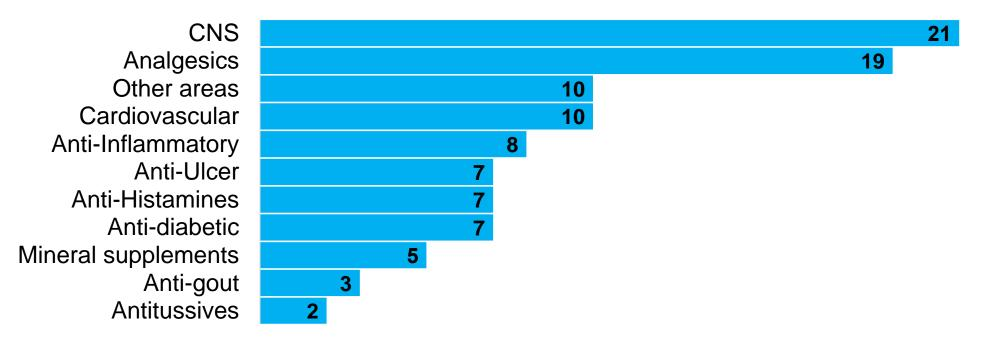




ANDA and Dossier Filing status

Filing Status	GPI IP	GIL IP					
	USA	USA	Europe	Canada	Others (SA, Belarus, Isreal & India)	UK	Total
Approved	26	62	8	6	3	2	81
Tentatively Approved	1	2	-	-	-	-	2
To be approved	3	8	1	0	7	-	16
Total Products	30	72	9	6	10	2	99

ANDA/Dossier filed - Therapeutic area wise



Strategic Priorities and Organizational Transformation

Our Purpose, Vision & Values

Purpose **Healing lives** responsibly through pioneering green science

Vision


To establish ourselves as a world leader in green chemical and pharmaceutical industry by harnessing cutting-edge technologies to enhance quality of life.

Values

Challenging Limits



Empowering Employees 3)



Customer Driven

Quality Everywhere 5)

6) Environmental Stewardship

Strategic Priorities



Strengthening the core Building & sustaining our competitive advantage

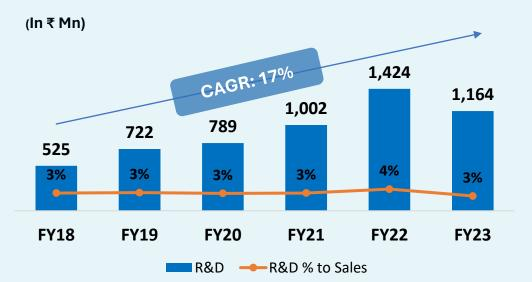


Strengthening the core Our manufacturing network & capabilities



R&D and Innovation: Expanding capabilities

Strengthened headcount to ~300 across spectrum of R&D centers with complementary capabilities





Integrated Product Development **Genome Valley – MN Park** R&D facility for Integrated Product Development ~170 scientists across API & FD R&D Fast tracking product development through seamless coordination & shared analytical resource **Controlled Substances New Technologies** Pragathi Nagar R&D **Bio Lab at Pragathi Nagar Enzyme & Fermentation** CoE for CII API Development Select KSMs **GPI R&D** Pune R&D CII Finished Dosage New technologies Complex technologies FD KSM & Backward Integration

Sustainability at Granules

One Planet. One Purpose. Embracing green science.



GRANULES

The Granules Commitment



*(At Kakinada, AP, India)

R&D and Innovation: Becoming an innovation and science-led enterprise

Enzyme & Bio Transformation

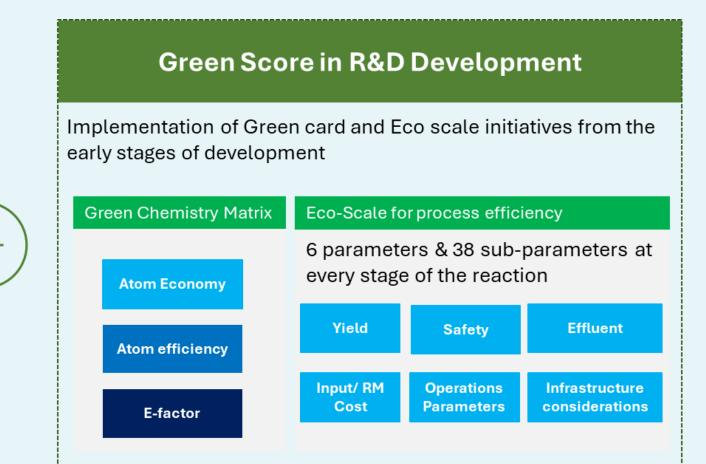
Eco friendly substitute to metallocatalysis

Continuous Manufacturing/ Flow Technology Platform

Excellence in identified chemistries

Formulation Technology & Processes

To drive efficiency & cost leadership



One Planet. One Purpose.

Demonstrating action against a shared commitment



Granules India Limited



GRANULES

Mr. Puneet Varshney GM Business Finance and Head Investor Relations

Email: puneet.varshney@granulesindia.com

www.granulesindia.com

Ms. Payal Dave



Mr. Irfan Raeen +91 97737 78669 Irfan.raeen@linkintime.co.in

payal.dave@linkintime.co.in

www.orientcap.com

Corporate address:

Floor 2 Block 3 My Home Hub Madhapur Hyderabad 500081 CIN: L24110TG1991PLC012471

Voice: +91 40 69043600 www.granulesindia.com

thank you!







REUTERS GRAN:NS